

Amended as of May 31, 2017

oregonmetro.gov

Metro 600 NE Grand Ave. Portland, OR 97232-2736 503-797-1700 As the metropolitan planning organization for the Portland region, Metro is required to prepare the MTIP, documenting funded projects scheduled for the next four years.

The MTIP is incorporated without change into the <u>State Transportation Improvement Program</u>, Oregon's statewide four-year transportation capital improvement program. Like the MTIP, Oregon's STIP covers a four-year construction period, and is updated every two to three years.

The MTIP (and STIP) are "living" documents, subject to updates through an amendment process. The project programming tables in this report have been updated to include the MTIP amendments approved and processed prior to the date of this report. The adopted version of the 2015-18 MTIP can be found in its entirety here: 2015-18 MTIP

#### MTIP Content and Timeline

The 2015-2018 MTIP represents an overall capital expenditure program for the regional transportation system in a four-year timeframe. The transportation investments identified in the MTIP serves as a snapshot of the transportation expenditures for the Portland urbanized area during the four-year period beginning October 1, 2014 and ending September 30, 2018 (federal fiscal years 2015 through 2018). Context within the MTIP includes: the amount and type of federal funding being allocated to a specific transportation project, the amount of local dollars provided as match, and how much is estimated to be spent in each year. All transportation investments (i.e. projects) in the MTIP must address federally funded highway, public transit, and state or locally funded projects which have measurable affects to the region's air quality. The most detailed information is required for federally funded projects. For federal projects, the MTIP must:

- describe the projects sufficiently to determine their air quality effects;
- identify the type of federal funding that will be used, and the amount of local matching funds;
- schedule the anticipated year in which money will be committed to a particular project; and specify the phases of work to be supported by identified funds (e.g., construction, right-ofway acquisition or design);
- include total project cost; and
- show prior allocations.

#### **MTIP Programming**

Programming of funds refers to the assignment of transportation investments by phase (planning, project development, preliminary engineering, final design, right-of-way and construction) to the types of federal funds and expected years of expenditure. Metro works in cooperation with all of the region's local agencies, the regional transportation agencies, and ODOT to incorporate all the federally funded and regionally significant projects into the MTIP. Metro staff coordinates with sponsoring agencies to determine the expected timing of project phases and seeks to schedule expected revenue to planned work phases in each year of the program. The goal is to assure that all regionally funded projects are able to advance in a timely, logical fashion. Typically, this involves transportation funding being split into different fiscal years with preliminary engineering in year one, right-of-way acquisition in year two and construction in year three. It is very rare that a project can execute more than one phase of work in a single year.

#### **MTIP Amendments**

#### **Background: The Need for MTIP Amendments**

23 CFR 450.324 identifies MTIP requirements when the MTIP updated. In between MTIP Updates, US DOT authorizes modifications to the MTIP that do not result or contribute to increases mobile emissions and negatively regional air conformity, or negatively impact the fiscal constraint to the degree that the MTIP fiscal constraint finding would be invalidated. From initial federal award/allocation through programming and fund obligation to implementation and final project delivery, the federal transportation process could be described as living and ever changing. 23 CFR 450.326 acknowledges that periodic project modifications in scope, funding, work elements, etc.

will need to occur and modifications to projects programmed in the MTIP via amendments will have to be completed.

Projects programmed in the MTIP are to be maintained as accurately as currently approved. Therefore, if a required change to a project emerges during project development, or other implementation phases, the project in the MTIP also needs to be amended to reflect the change. However, USDOT has placed limits on the degree and types of changes allowed through an MTIP amendment process. Generally, the MTIP amendment process is governed under the following basic rules for project changes:

- Any and all changes must result in the project still being consistent with the original approved project in the RTP.
- The changes result in a project that still supports the goals and strategies of the RTP.
- The impact of the changes does not negatively result in higher emissions or negatively impact air conformity.
- The changes do not negatively impact the fiscal constraint finding for the RTP and/or MTIP.
- The changes will be made in a transparent and open process allowing necessary public review/and comment for major and significant project changes that are allowed through an MTIP amendment.
- The changes are necessary to ensure the MTIP and the draft environmental document match.

#### **Objectives of the MTIP Amendment Process**

Developing, implementing, and managing MTIP amendments must adhere to the above basic rules and meet seven key objectives. The objectives are:

- 1. Ensure that federal requirements are properly met for use of available federal funds, including the requirement that projects using federal funds, and all projects of regional significance are included in the TIP and that the projects are consistent with the financially constrained element of the RTP.
- 2. Ensure regional consideration of proposed amendments having an impact on the priority for use of limited available resources or having an effect on other parts of the transportation system, other modes of transportation or other jurisdictions.
- 3. Ensure that the responsibilities for project management and cost control remain with the agency sponsoring the project.
- 4. Authorize routine amendments to the MTIP to proceed expeditiously to avoid unnecessary delays and committee activity.
- 5. Provide for dealing with emergency situations.
- 6. Ensure projects are progressing to fully obligate annual funding in order to avoid a lapse of funds.
- 7. The changes required through the amendment do not violate any of the six core amendment rules stated on the previous page.

## Frequently Used Terms in the MTIP Programming Table

r	<del>,</del>
ODOT Key	This is a unique identification number assigned to a program or a project
	by the ODOT to organize all transportation projects within the State
NAMES AND	Transportation Improvement Program (STIP).
MTIP ID	This is a unique identification number assigned to a program or project by
	the MPO (Metro) to organize all transportation projects within the
DTD ID	Metropolitan Transportation Improvement Program (MTIP).
RTP ID	This is a unique identification number assigned to a program or project by
	the MPO (Metro) to organize all transportation projects within the long range Regional Transportation Plan.
Project Type	This is the primary mode for the project.
Lead Agency	The agency that is contractually responsible for managing and delivering
Phase	the project.  The type of work being completed on the project with funds programmed
Phase	for the fiscal year identified. Includes:
	<b>Planning:</b> activities associated with preparing for projects for
	implementation, from broad systems planning to project development
	activities.
	Preliminary engineering: work to create construction and
	environmental documents.
	<b>Right of way:</b> activities associated with investigating needs for use of land
	for the construction or operation of a project.
	<b>Construction:</b> activities associated with the physical construction of a
	project.
	<b>Other:</b> Activities for programs or projects not defined by one of the other
**	phase activities defined above.
Year	The programming year is the federal fiscal year funds are expected to be
	available for the project. The federal fiscal year begins October 1st of the year prior to the identified year (FFY 2018 is October 1, 2017 through
	September 30, 2018).
Fund Type	Description of the federal, state or local funds assigned to a project phase
Federal	Federal funding authority made available to a project to reimburse eligible
Amount	project related expenses.
Minimum	Funding required to be provided by the lead agency to qualify for the
Local Match	federal funding authority programmed to the project.
Other	Additional funding from non-federal sources identified as available to the
Amount	project.
<b>Total Amount</b>	The amount of funding programmed as available to the project within the
	timeframe of the 2015-2018 Metropolitan Transportation Improvement
	Program.
Estimated	This includes cost of the project spent prior to 2015 and costs that may be
Total Project	necessary to complete the project after 2018.
Cost	
YOE\$	All funds programmed in the FY15-18 MTIP are represented in year of
	expenditure (YOE) dollars.

#### List of Acronyms

**AC** Advance Construct (State Fund Type)

**ADA** Americans with Disabilities Act

**AQMA** Air Quality Maintenance Area

**ARTS** All Roads Transportation Safety

**ATMS** Advanced Traffic Management System

**CAAA** Clean Air Act Amendments of 1990 (Federal)

**CMAQ** Congestion Mitigation and Air Quality (Federal Program/Fund Type)

**CONS** Construction (Project Phase)

**DEIS** Draft Environmental Impact Statement

**DEQ** Department of Environmental Quality (State)

**DOA** Design Option Alternatives (Project Phase)

**EPA** Environmental Protection Agency

**FAST** Fixing America's Surface Transportation (Federal Authorization Bill)

**FDE** Final Design and Engineering (Project Phase)

**FEIS** Final Environmental Impact Statement

**FFO** Full Federal Oversight

FHWA Federal Highway Administration

FTA Federal Transit Administration

**HCT** High-Capacity Transit

**HOV** High-Occupancy Vehicle

**HSIP** Highway Safety Improvement Program (Federal Program/Fund Type)

**IOF** Immediate Opportunity Fund (State Fund Type)

**ISTEA** Intermodal Surface Transportation Efficiency Act of 1991 (Federal Authorization Bill)

**ITS** Intelligent Transportation System

**JPACT** Joint Policy Advisory Committee on Transportation

JTA Jobs and Transportation Act (State Program and Fund Type)

**LCDC** Land Conservation and Development Commission (State)

LOS Level of Service

**LRT** Light Rail Transit (MAX)

**MAP-21** Moving Ahead Towards Progress in the 21st Century (Federal Authorization Bill)

MAX Metropolitan Area Express (TriMet's Light Rail System)

MIS Major Investment Study

**MPO** Metropolitan Planning Organization (Metro)

**MSTIP** Major Streets Improvement Program

MTIP Metropolitan Transportation

Improvement Program

**NAAQS** National Ambient Air Quality Standards

(Federal)

**NEPA** National Environmental Protection Act (Federal)

**NHFP** National Highway Freight Program (Federal Program/Fund Type)

**NHPP** National Highway Performance Program (Federal Program/Fund Type)

**NHS** National Highway System

**OAR** Oregon Administrative Rules

**ODOT** Oregon Department of Transportation (State)

**ORS** Oregon Revised Statutes (State)

**OTC** Oregon Transportation Commission (State)

PD Project Development (Project Phase)

**PE** Preliminary Engineering (Project Phase)

**PERC** Public Engagement Review Committee

**RFP** Regional Framework Plan (Metro)

**ROW** Right-of-Way (Project Phase)

**RTC** Regional Transportation Council (MPO for Southwest Washington)

RTO Regional Travel Options (Metro Program)

**RTP** Regional Transportation Plan (Metro)

**RUGGO** Regional Urban Growth Goals and Objectives (Metro)

**SIP** Oregon State (Air Quality) Implementation Plan

**SMART** South Metro Area Regional Transit (Wilsonville)

**SOV** Single-Occupancy Vehicle

**SPR** State Planning and Research (Federal Program/Fund Type)

**STBG** Surface Transportation Block Grant (Federal Program/Fund Type)

**STIP** Statewide Transportation Improvement Program

**STP** Surface Transportation Program (Federal Fund Type)

**TA** Transportation Alternatives (Federal Program/Fund Type)

**TAZ** Transportation Analysis Zones

**TCM** Transportation Control Measures

**TDM** Transportation Demand Management

**TMA** Transportation Management Area (Federal)

**TMA** Transportation Management Association (Local)

**TOD** Transit-Oriented Development **TPAC** Transportation Policy Alternatives Committee (Regional)

**TPR** Transportation Planning Rule (State)

**TRILOC** TriMet Local Funds

**TriMet** Tri-County Metropolitan Transportation District

**TSM** Transportation System Management

**TSMO** Transportation System Management and

Operations (Metro Program)

**USDOT** United States Department of

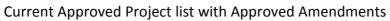
Transportation

**VMT** Vehicle Miles Traveled

 $\textbf{WSDOT} \ \textbf{Washington} \ \textbf{State} \ \textbf{Department} \ \textbf{of}$ 

Transportation

YOE Year of Expenditure (dollars)





LEAD A	AGENCY	Amtr	ak						
PROJEC	T NAME	AMTI	RAK CASCADES PASSENGER RA	IL OPERATION 2	2015-2018				
Proje	ect IDs		Projec	t Description			Project Type		
ODOT KEY	19633		perations and maintenance costs for Amtrak Cascades passenger rail service in						
MTIP ID	70837	tne Por	ne Portland Metro area						
RTP ID									
Ph	ase	Year	Fund Type	Federal	Minimum	Other	Total Amount		
				Amount	Local Match	Amount			
Other (expla	ain)	2016	CMAQ - State	\$8,588,799	\$983,026	\$0	\$9,571,825		
			FY 15-18 Totals	\$8,588,799	\$983,026	\$0	\$9,571,825		
		E	Estimated Project Cost (YOE\$)	\$8,588,799	\$983,026	\$0	\$9,571,825		

LEAD A	AGENCY	Beav	erton						
PROJEC	CT NAME	Cresc	ent Connection: Cedar Hills Bl	vd Lombard					
Proje	ect IDs		Projec	t Description			Project Type		
ODOT KEY	18173	Bike ar	nd Pedestrian Facilities		Bike				
MTIP ID	70601								
RTP ID									
Ph	nase	Year	Fund Type	Federal	Minimum	Other	Total Amount		
				Amount	Local Match	Amount			
Purchase rig	ght of way	2015	State STP (L240)	\$441,619	\$50,545	\$0	\$492,164		
Constructio	n	2015	OTHER	\$0	\$0	\$2,162,837	\$2,162,837		
Constructio	n	2015	State STP (L240)	\$160,763	\$18,400	\$0	\$179,163		
			FY 15-18 Totals	\$602,382	\$68,945	\$2,162,837	\$2,834,164		
			Prior Years' Totals	\$597,618	\$68,400	\$0	\$666,018		
		Е	stimated Project Cost (YOE\$)	\$1,200,000	\$137,345	\$2,162,837	\$3,500,182		

LEAD /	AGENCY	Beav	erton						
PROJEC	CT NAME	OR8:	OR8: Canyon Road Streetscape and Safety Project						
Proje	ect IDs		Projec	t Description			Project Type		
ODOT KEY	19275	-	oject will design and construct	Pedestrian					
MTIP ID	70687		hort bike connection to parallel regional bike routes along Canyon Road (OR 8) tween SW 117th Avenue to the east and SW Hocken Avenue to the west.						
RTP ID									
Ph	nase	Year	Fund Type	Federal	Minimum	Other	Total Amount		
				Amount	Local Match	Amount			
Preliminary	engineering	2016	STP	\$494,000	\$56,541	\$0	\$550,541		
Purchase rig	ght of way	2017	STP	\$79,000	\$9,042	\$0	\$88,042		
Constructio	n	2018	STP	\$2,962,000	\$339,014	\$0	\$3,301,014		
	FY 15-18 Totals			\$3,535,000	\$404,597	\$0	\$3,939,597		
					-	•	_		
	Estimated Project Cost (YOE\$)				\$404,597	\$0	\$3,939,597		

Monday, June 05, 2017 Page 1 of 99

Current Approved Project list with Approved Amendments



LEAD AGENCY		Clack	camas County						
PROJEC	CT NAME	Clack	Clackamas County Regional Freight ITS Project						
Proje	ect IDs		Projec	t Description			Project Type		
ODOT KEY	18001	Improv	es the reliability of the regiona	l freight system	by reducing fre	eight vehicle	Roadway and		
MTIP ID	70478	delay ir	n known congested areas thoug	h a variety of IT	S system enhar	ncements.	bridge		
RTP ID									
Ph	nase	Year	Fund Type	Federal	Minimum	Other	Total Amount		
				Amount	Local Match	Amount			
Preliminary	engineering	2017	STP	\$311,542	\$35,657	\$0	\$347,199		
Constructio	n	2018	STP	\$1,524,620	\$174,500	\$0	\$1,699,120		
			FY 15-18 Totals	\$1,836,162	\$210,157	\$0	\$2,046,319		
	Prior Years' Totals				\$21,041	\$0	\$204,879		
		E	stimated Project Cost (YOE\$)	\$2,020,000	\$231,198	\$0	\$2,251,198		

LEAD A	AGENCY	Clack	kamas County						
PROJEC	CT NAME	Jenni	ngs Ave: OR 99E to Oatfield Rd						
Proje	ect IDs		Projec	t Description			Project Type		
ODOT KEY	19276		The project will construct curb tight sidewalks and bike lanes along				Pedestrian		
MTIP ID	70674	betwee	en OR 99E (McLoughlin Blvd) an	d Oatfield Rd.					
RTP ID									
Ph	nase	Year	Fund Type	Federal	Minimum	Other	Total Amount		
				Amount	Local Match	Amount			
Preliminary	engineering	2017	STP	\$583,245	\$66,755	\$0	\$650,000		
Purchase rig	ght of way	2018	STP	\$403,785	\$46,215	\$0	\$450,000		
Constructio	n	2018	STP	\$2,638,253	\$301,960	\$0	\$2,940,213		
FY 15-18 Totals			\$3,625,283	\$414,930	\$0	\$4,040,213			
		Е	Stimated Project Cost (YOE\$)	\$3,625,283	\$414,930	\$0	\$4,040,213		

LEAD A	AGENCY	Clack	amas County						
PROJEC	T NAME	SE 12	SE 120th Ave Extension: S of SE Capps Rd.						
Proje	ect IDs		Projec	t Description			Project Type		
ODOT KEY	18414	Constr	uct new section of public road v	nd utilities	Roadway and				
MTIP ID	70633		bridge						
RTP ID									
Ph	iase	Year	Fund Type	Federal	Minimum	Other	Total Amount		
				Amount	Local Match	Amount			
Construction	n	2016	IOF (S600)	\$0	\$0	\$500,000	\$500,000		
			FY 15-18 Totals	\$0	\$0	\$500,000	\$500,000		
						<u> </u>			
		E	stimated Project Cost (YOE\$)	\$0	\$0	\$500,000	\$500,000		

Monday, June 05, 2017 Page 2 of 99

Current Approved Project list with Approved Amendments



LEAD /	AGENCY	Clack	kamas County						
PROJEC	CT NAME	SE 12	SE 122nd Ave & 132nd Avenue: Sidewalk Connections						
Proje	ect IDs		Projec	t Description			Project Type		
ODOT KEY	17881	Add si	dewalks		Pedestrian				
MTIP ID	70469								
RTP ID									
Ph	nase	Year	Fund Type	Federal	Minimum	Other	Total Amount		
				Amount	Local Match	Amount			
Purchase rig	ght of way	2015	TAP Metro	\$233,298	\$26,702	\$0	\$260,000		
Constructio	n	2015	STP	\$304,000	\$34,794	\$0	\$338,794		
Constructio	n	2015	TAP - State	\$219,014	\$25,067	\$0	\$244,081		
Constructio	n	2015	TAP Metro	\$10,695	\$1,224	\$0	\$11,919		
			FY 15-18 Totals	\$767,007	\$87,787	\$0	\$854,794		
Prior Years' Totals				\$200,239	\$22,918	\$17,927	\$241,084		
	Estimated Project Cost (YOE\$) \$967,246 \$110,705 \$17,927						\$1,095,878		

LEAD A	AGENCY	Clack	kamas County					
PROJEC	T NAME	Sunn	Sunnyside Rd Adaptive Signal System					
Proje	ect IDs		Projec	t Description			Project Type	
ODOT KEY	18305	Design	adaptive traffic signal system a	and transit signa	al priority on Su	nnyside Rd.	Transportation	
MTIP ID	70645						System	
IVIIII ID	70043						Management	
RTP ID							Operations	
Ph	ase	Year	Fund Type	Federal	Minimum	Other	Total Amount	
				Amount	Local Match	Amount		
Construction	n	2017	STP	\$1,021,623	\$116,929	\$0	\$1,138,552	
			FY 15-18 Totals	\$1,021,623	\$116,929	\$0	\$1,138,552	
			Prior Years' Totals	\$227,507	\$26,039	\$0	\$253,546	
		Е	Stimated Project Cost (YOE\$)	\$1,249,130	\$142,968	\$0	\$1,392,098	

LEAD A	AGENCY	Clack	Clackamas County							
PROJEC	T NAME	Sunri	Sunrise System: Industrial Area Freight Access							
Proje	ect IDs		Projec	t Description			Project Type			
ODOT KEY	19354	The pr	he project will construct a new two-lane state highway to provide freight access Road							
MTIP ID	70681		b the Clackamas Industrial Area and a multi-use path connecting to the I-205 bridge bulti-use path.							
RTP ID		1								
Ph	ase	Year	Fund Type	Federal	Minimum	Other	Total Amount			
				Amount	Local Match	Amount				
Construction	n	2018	STP	\$8,267,000	\$946,195	\$0	\$9,213,195			
			FY 15-18 Totals	\$8,267,000	\$946,195	\$0	\$9,213,195			
		E	stimated Project Cost (YOE\$)	\$8,267,000	\$946,195	\$0	\$9,213,195			

Monday, June 05, 2017 Page 3 of 99

Current Approved Project list with Approved Amendments



LEAD /	AGENCY	Fore	st Grove				
PROJEC	T NAME	B Str	eet: 23rd Ave - Primrose Ln (Fo	rest Grove)			
Proje	ect IDs		Projec	t Description			Project Type
ODOT KEY	16063	Install	sidewalks		Pedestrian		
MTIP ID	70580						
RTP ID							
Ph	iase	Year	Fund Type	Federal	Minimum	Other	Total Amount
				Amount	Local Match	Amount	
Purchase rig	ght of way	2015	TAP - State	\$897	\$103	\$0	\$1,000
Constructio	n	2015	OTHER	\$0	\$0	\$20,484	\$20,484
Constructio	n	2015	TAP - State	\$258,665	\$29,605	\$0	\$288,270
Constructio	n	2015	TAP Metro	\$35,000	\$4,006	\$0	\$39,006
			FY 15-18 Totals	\$294,562	\$33,714	\$20,484	\$348,760
		_	Prior Years' Totals	\$121,438	\$0	\$0	\$121,438
	_	E	Estimated Project Cost (YOE\$)	\$416,000	\$33,714	\$20,484	\$470,198

LEAD A	AGENCY	Fore	st Grove						
PROJEC	T NAME	OR8 a	at Quince St. (Forest Grove) Se	С					
Proje	ect IDs		Projec	t Description			Project Type		
ODOT KEY	18003		oject will reduce freight vehicle		•		Roadway and		
MTIP ID	70486		ersection of two freight routes and improves pedestrian safety by adding a bridge destrian crossing where currently none exist.						
RTP ID	10780								
Phase Year F			Fund Type	Federal Amount	Minimum Local Match	Other Amount	Total Amount		
Preliminary	engineering	2015	STP	\$321,882	\$36,841	\$0	\$358,723		
Preliminary	engineering	2015	State STP (M240)	\$247,006	\$28,271	\$0	\$275,277		
Other (expla	ain)	2015	State STP (M240)	\$291,374	\$33,349	\$0	\$324,723		
Other (expla	ain)	2015	STP	\$89,730	\$10,270	\$0	\$100,000		
Purchase rig	ght of way	2016	State STP (M240)	\$61,374	\$7,025	\$0	\$68,399		
Purchase rig	ght of way	2016	STP	\$701,331	\$80,270	\$0	\$781,601		
Constructio	n	2016	OTHER	\$0	\$0	\$99,853	\$99,853		
Construction		2016	State STP (M240)	\$1,741,628	\$199,337	\$0	\$1,940,965		
FY 15-18 Totals				\$3,454,325	\$395,363	\$99,853	\$3,949,541		
			Prior Years' Totals	\$199,058	\$22,783	\$0	\$221,841		
	<u> </u>	E	stimated Project Cost (YOE\$)	\$3,653,383	\$418,146	\$99,853	\$4,171,382		

Monday, June 05, 2017 Page 4 of 99

Current Approved Project list with Approved Amendments

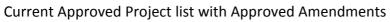


LEAD A	AGENCY	Glad	Gladstone						
PROJEC	T NAME	Trolley Trail Bridge: Gladstone to Oregon City							
Proje	ect IDs		Projec	t Description			Project Type		
ODOT KEY	19278			rehabilitating the Portland Avenue Historic Trail					
MTIP ID	70682	,	Bridge as an extension of the T destrians.	rolley Trall a sha	ared-use path t	or bicyclists			
RTP ID	10151								
Ph	iase	Year	Fund Type	Federal	Minimum	Other	Total Amount		
				Amount	Local Match	Amount			
Design option	on alternative	2017	STP	\$201,892	\$23,107	\$0	\$224,999		
			FY 15-18 Totals	\$201,892	\$23,107	\$0	\$224,999		
		E	Estimated Project Cost (YOE\$)	\$201,892	\$23,107	\$0	\$224,999		

LEAD A	AGENCY	Gres	nam							
PROJEC	CT NAME	Cleve	Cleveland St: NE Stark to SE Powell							
Proje	ect IDs		Projec	t Description			Project Type			
ODOT KEY	14393	This pr	oject will reconstruct and stand	lardize 1.5 mile	s of Cleveland A	Avenue	Roadway and			
MTIP ID	70086	through	n the Gresham Regional Center.				bridge			
RTP ID		1								
Pł	nase	Year	Fund Type	Federal	Minimum	Other	Total Amount			
				Amount	Local Match	Amount				
Purchase rig	ght of way	2015	STP	\$157,028	\$17,973	\$0	\$175,001			
Constructio	n	2016	STP	\$563,014	\$64,439	\$770,546	\$1,397,999			
			FY 15-18 Totals	\$720,042	\$82,412	\$770,546	\$1,573,000			
			Prior Years' Totals	\$279,958	\$32,042	\$0	\$312,000			
	-	E	stimated Project Cost (YOE\$)	\$1,000,000	\$114,454	\$770,546	\$1,885,000			

LEAD A	AGENCY	Gres	nam						
PROJEC	CT NAME	Divisi	Division Street Corridor Improvements (Gresham)						
Proje	ect IDs		Projec	t Description			Project Type		
ODOT KEY	16986		ete Street construction includes	s multi-use path	sidewalk and p	oedestrian	Trail		
MTIP ID	70542	crossin	gs.						
RTP ID									
Ph	nase	Year	Fund Type	Federal	Minimum	Other	Total Amount		
				Amount	Local Match	Amount			
Purchase rig	ght of way	2017	TCSP	\$211,020	\$24,152	\$14,828	\$250,000		
Constructio	n	2017	TCSP	\$460,600	\$52,718	\$347,282	\$860,600		
			FY 15-18 Totals	\$671,620	\$76,870	\$362,110	\$1,110,600		
			Prior Years' Totals	\$161,020	\$18,429	\$20,551	\$200,000		
	·	E	stimated Project Cost (YOE\$)	\$832,640	\$95,299	\$382,661	\$1,310,600		

Monday, June 05, 2017 Page 5 of 99





LEAD A	AGENCY	Gres	ham							
PROJEC	T NAME	East I	East Metro Connections ITS							
Proje	ect IDs			Project Type						
ODOT KEY	18306	Update	Transportation							
MTIP ID	70609	sign.					System			
WITH ID	70003	<u> </u>					Management			
RTP ID							Operations			
Ph	iase	Year	Fund Type	Federal	Minimum	Other	Total Amount			
				Amount	Local Match	Amount				
Preliminary	engineering	2015	State STP (M240)	\$157,028	\$17,973	\$0	\$175,001			
Preliminary	engineering	2015	NHS	\$161,514	\$18,486	\$0	\$180,000			
Other (expla	ain)	2017	State STP (M240)	\$56,379	\$6,453	\$0	\$62,832			
Other (expla	ain)	2017	NHS	\$10,918	\$1,250	\$0	\$12,168			
Construction	n	2017	CMAQ	\$200,000	\$22,891	\$0	\$222,891			
Construction	n	2017	State STP (M240)	\$264,161	\$30,234	\$0	\$294,395			
Construction	n	2017	OTHER	\$0	\$0	\$127,714	\$127,714			
FY 15-18 Totals			\$850,000	\$97,287	\$127,714	\$1,075,001				
		E	Estimated Project Cost (YOE\$)	\$850,000	\$97,287	\$127,714	\$1,075,001			

LEAD /	AGENCY	Gres	ham						
PROJEC	T NAME	Hood Ave Extension (Gresham)							
Proje	ect IDs		Projec	t Description			Project Type		
ODOT KEY	18724	Extend	Hood Ave to provide economic	development	access		Roadway and		
MTIP ID	70640						bridge		
RTP ID									
Ph	iase	Year	Fund Type	Federal	Minimum	Other	Total Amount		
				Amount	Local Match	Amount			
Constructio	n	2015	IOF (S600)	\$0	\$0	\$280,374	\$280,374		
FY 15-18 Totals				\$0	\$0	\$280,374	\$280,374		
	-	Е	stimated Project Cost (YOE\$)	\$0	\$0	\$280,374	\$280,374		

Monday, June 05, 2017 Page 6 of 99

Current Approved Project list with Approved Amendments



LEAD /	AGENCY	Gres	ham						
PROJEC	CT NAME	NE Ka	NE Kane Drive at Kelly Creek Culvert						
Proje	ect IDs		Projec	t Description			Project Type		
ODOT KEY	19787		re existing temporary culvert. Ir			•	Roads and Bridges		
MTIP ID	70850	repair r mitigat	oadway. Work includes upstreation.	am restoration	and downstreai	m pond			
RTP ID									
Ph	nase	Year	Fund Type	Federal	Minimum	Other	Total Amount		
				Amount	Local Match	Amount			
Preliminary	engineering	2016	Emergency Relief	\$1,070,479	\$122,521	\$0	\$1,193,000		
Purchase rig	ght of way	2017	Emergency Relief	\$246,758	\$28,243	\$0	\$275,001		
Constructio	n	2018	Emergency Relief	\$3,864,671	\$442,329	\$0	\$4,307,000		
FY 15-18 Totals			\$5,181,908	\$593,093	\$0	\$5,775,001			
	Estimated Project Cost (YOE\$)			\$5,181,908	\$593,093	\$0	\$5,775,001		

LEAD /	AGENCY	Gres	Gresham						
PROJEC	CT NAME	Sand	Sandy Blvd: NE 181st Avenue to East Gresham City Limit						
Proje	ect IDs		Projec	t Description			Project Type		
ODOT KEY 19279 The project will construction multim			=	_		-	Roadway and		
MTIP ID	70684	along S	andy Boulevard between 181st	: Avenue and ea	st Gresham city	limits.	bridge		
RTP ID	10443								
Ph	nase	Year	Fund Type	Federal	Minimum	Other	Total Amount		
				Amount	Local Match	Amount			
Preliminary	engineering	2015	STP	\$596,350	\$68,255	\$0	\$664,605		
Purchase rig	ght of way	2017	STP	\$895,750	\$102,523	\$0	\$998,273		
Constructio	n	2018	STP	\$2,091,000	\$239,324	\$0	\$2,330,324		
FY 15-18 Total		FY 15-18 Totals	\$3,583,100	\$410,102	\$0	\$3,993,202			
	·	Е	stimated Project Cost (YOE\$)	\$3,583,100	\$410,102	\$0	\$3,993,202		

LEAD A	AGENCY	Gresh	nam							
PROJEC	CT NAME	SE 190	SE 190th Dr: Pleasant View/Highland Willow Parkway							
Proje	ect IDs		Projec	t Description			Project Type			
ODOT KEY	15601	Project	to widen SE 190th Drive and p	rovide intersec	tion improveme	ents at	Roadway and			
MTIP ID	70048	Highlan	d and Pleasant View Drive.				bridge			
RTP ID										
Ph	nase	Year	Fund Type	Federal	Minimum	Other	Total Amount			
				Amount	Local Match	Amount				
Constructio	n	2015	LOCAL	\$0	\$0	\$867,706	\$867,706			
Constructio	n	2015	STP	\$442,973	\$50,700	\$0	\$493,673			
			FY 15-18 Totals	\$442,973	\$50,700	\$867,706	\$1,361,379			
	<u> </u>	·	Prior Years' Totals	\$157,028	\$17,973	\$0	\$175,001			
		E:	stimated Project Cost (YOE\$)	\$600,001	\$68,673	\$867,706	\$1,536,380			

Monday, June 05, 2017 Page 7 of 99

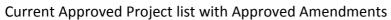
Current Approved Project list with Approved Amendments



LEAD /	AGENCY	Нарр	oy Valley						
PROJEC	CT NAME	SE 129th Avenue - Bike Lane and Sidewalk Project							
Proje	ect IDs		Project Description						
ODOT KEY	19280	The pr	oject will build a sidewalk and a	venue.	Roadway and				
MTIP ID	70683						bridge		
RTP ID	10081								
Ph	nase	Year	Fund Type	Federal	Minimum	Other	Total Amount		
				Amount	Local Match	Amount			
Preliminary	engineering	2016	TAP Metro	\$803,084	\$91,917	\$0	\$895,001		
Purchase rig	ght of way	2017	TAP Metro	\$89,730	\$10,270	\$0	\$100,000		
Constructio	n	2018	TAP Metro	\$474,104	\$54,263	\$0	\$528,367		
Constructio	n	2018	OTHER	\$0	\$0	\$339,901	\$339,901		
Constructio	n	2018	STP	\$1,738,727	\$199,005	\$0	\$1,937,732		
FY 15-18 Totals				\$3,105,645	\$355,455	\$339,901	\$3,801,001		
		E	Estimated Project Cost (YOE\$)	\$3,105,645	\$355,455	\$339,901	\$3,801,001		

LEAD /	AGENCY	Hillsbo	oro						
PROJEC	T NAME	Hillsbo	Hillsboro Bike and Ride (Orenco Station) 2011						
Proje	ect IDs		Projec	t Description			Project Type		
ODOT KEY	17905	Bike & F	Ride at the MAX light-rail Oren	co Station in Hi	llsboro		Other		
MTIP ID	70467	7							
RTP ID		1							
Ph	nase	Year	Fund Type	Federal	Minimum	Other	Total Amount		
				Amount	Local Match	Amount			
Other (expla	ain)	2015	State STP (M240)	\$80,000	\$9,156	\$0	\$89,156		
			FY 15-18 Totals	\$80,000	\$9,156	\$0	\$89,156		
		Es	stimated Project Cost (YOE\$)	\$80,000	\$9,156	\$0	\$89,156		

Monday, June 05, 2017 Page 8 of 99






LEAD A	AGENCY	Hillsk	ooro							
PROJEC	CT NAME	NW Huffman St and 253rd Ave (Hillsboro)								
Proje	ect IDs		Project Type							
ODOT KEY	19465		uct roadway on NW Huffman S	od Pkwy and	Roadway and					
MTIP ID	70812	on NW	253rd Ave to Meek Rd to Everg	reen Rd			bridge			
RTP ID										
Ph	nase	Year	Fund Type	Federal	Minimum	Other	Total Amount			
				Amount	Local Match	Amount				
Preliminary	engineering	2015	OTHER	\$0	\$0	\$243,000	\$243,000			
Preliminary	engineering	2015	JTA	\$0	\$0	\$1,377,000	\$1,377,000			
Purchase rig	ght of way	2016	OTHER	\$0	\$0	\$673,500	\$673,500			
Purchase rig	ght of way	2016	JTA	\$0	\$0	\$3,816,500	\$3,816,500			
Constructio	n	2017	JTA	\$0	\$0	\$5,076,500	\$5,076,500			
Constructio	n	2017	OTHER	\$0	\$0	\$883,500	\$883,500			
FY 15-18 Totals				\$0	\$0	\$12,070,000	\$12,070,000			
	<u> </u>	-			_					
	-	E	stimated Project Cost (YOE\$)	\$0	\$0	\$12,070,000	\$12,070,000			

LEAD A	AGENCY	Hillsk	ooro						
PROJEC	T NAME	Oak a	Oak and Baseline: S 1st @ SE 10th (Hillsboro)						
Proje	ect IDs		Projec	t Description			Project Type		
ODOT KEY	18004	The Oa	ak/Baseline road diet will enhar	ice safety by pro	oviding traffic c	alming	Pedestrian		
MTIP ID	70497		es reducing vehicle speeds possi to 2 lanes (on each street) and						
RTP ID			(	P - 0P	,				
Pł	iase	Year	Fund Type	Federal	Minimum	Other	Total Amount		
				Amount	Local Match	Amount			
Planning		2017	STP	\$500,000	\$57,227	\$0	\$557,227		
FY 15-18 Totals				\$500,000	\$57,227	\$0	\$557,227		
	-	·							
Estimated Project Cost (YOE\$)				\$500,000	\$57,227	\$0	\$557,227		

Monday, June 05, 2017 Page 9 of 99





LEAD A	AGENCY	King	City						
PROJEC	CT NAME	OR99W: SW Beef Bend Rd - SW Durham Rd							
Proje	Project IDs		Project Description						
ODOT KEY	18807	Install	sidewalk on the west side of OF	Pedestrian					
MTIP ID	70769								
RTP ID									
Ph	nase	Year	Fund Type	Federal	Minimum	Other	Total Amount		
				Amount	Local Match	Amount			
Preliminary	engineering	2015	State STP (M240)	\$133,787	\$15,313	\$0	\$149,100		
Preliminary	engineering	2015	OTHER	\$0	\$0	\$15,313	\$15,313		
Purchase rig	ght of way	2018	State STP (M240)	\$26,919	\$3,081	\$0	\$30,000		
Constructio	n	2018	OTHER	\$0	\$0	\$107,275	\$107,275		
Constructio	n	2018	State STP (M240)	\$753,133	\$86,199	\$0	\$839,332		
FY 15-18 Totals			\$913,839	\$104,593	\$122,588	\$1,141,020			
		E	stimated Project Cost (YOE\$)	\$913,839	\$104,593	\$122,588	\$1,141,020		

LEAD /	AGENCY	Lake	Oswego						
PROJEC	T NAME	Boones Ferry Rd: Oakridge/Reese-Madrona St							
Proje	ect IDs		Project Type						
ODOT KEY	18809	Bicycle	e and pedestrian improvements		Bike				
MTIP ID	70770								
RTP ID		İ							
Pł	iase	Year	Fund Type	Federal	Minimum	Other	Total Amount		
				Amount	Local Match	Amount			
Preliminary	engineering	2015	OTHER	\$0	\$0	\$1,418,082	\$1,418,082		
Preliminary	engineering	2015	Equity Bonus (89.73%)	\$2,900,000	\$331,918	\$0	\$3,231,918		
Purchase rig	ght of way	2016	OTHER	\$0	\$0	\$4,074,100	\$4,074,100		
Purchase rig	ght of way	2016	State STP (M240)	\$1,100,000	\$125,900	\$0	\$1,225,900		
Construction		2017	OTHER	\$0	\$0	\$19,690,000	\$19,690,000		
FY 15-18 Totals			\$4,000,000	\$457,818	\$25,182,182	\$29,640,000			
		E	Estimated Project Cost (YOE\$)	\$4,000,000	\$457,818	\$25,182,182	\$29,640,000		

Monday, June 05, 2017 Page 10 of 99

Current Approved Project list with Approved Amendments



LEAD A	AGENCY	Metr	·o						
PROJEC	TNAME	Corri	Corridor & Systems Planning						
Proje	ect IDs		Projec	t Description			Project Type		
ODOT KEY	19293		ors and Systems Planning Progr		_		System/corridor		
MTIP ID	70673		rs. Emphasizes the integration of a system needs functions desire		•		planning		
RTP ID		investn	nent strategies.	•					
Ph	ase	Year	Fund Type	Federal Amount	Minimum Local Match	Other Amount	Total Amount		
Planning		2016	STP	\$507,427	\$58,077	\$0	\$565,504		
FY 15-18 Totals				\$507,427	\$58,077	\$0	\$565,504		
Estimated Project Cost (YOES				\$507,427	\$58,077	\$0	\$565,504		

LEAD A	AGENCY	Metr	·o						
PROJEC	T NAME	Corri	Corridor & Systems Planning						
Proje	ect IDs		Projec	t Description			Project Type		
ODOT KEY	19294		ors and Systems Planning Progr	•	_		System/corridor		
MTIP ID	70673		rs. Emphasizes the integration of al system needs functions desire		•		planning		
RTP ID		7 -	nent strategies.	•					
Ph	ase	Year	Fund Type	Federal	Minimum	Other	Total Amount		
				Amount	Local Match	Amount			
Planning		2017	STP	\$514,963	\$58,940	\$0	\$573,903		
FY 15-18 Totals				\$514,963	\$58,940	\$0	\$573,903		
	<u> </u>								
		E	Estimated Project Cost (YOE\$)	\$514,963	\$58,940	\$0	\$573,903		

LEAD A	AGENCY	Metr	·o						
PROJEC	T NAME	Corri	Corridor & Systems Planning						
Proje	ect IDs		Projec	t Description			Project Type		
ODOT KEY	19295		ors and Systems Planning Progr	•	_		System/corridor		
MTIP ID	70673		rs. Emphasizes the integration of Il system needs functions desire		-		planning		
RTP ID		_	vestment strategies.						
Ph	ase	Year	Fund Type	Federal Amount	Minimum Local Match	Other Amount	Total Amount		
Planning		2018	STP	\$522,610	\$59,815	\$0	\$582,425		
FY 15-18 Totals				\$522,610	\$59,815	\$0	\$582,425		
Estimated Project Cost (YOE				\$522,610	\$59,815	\$0	\$582,425		

Monday, June 05, 2017 Page 11 of 99

Current Approved Project list with Approved Amendments



LEAD A	AGENCY	Metr	0							
PROJEC	T NAME	ECONOMIC VALUE ATLAS PLANNING STUDY (UPWP)								
Proje	Project IDs		Projec	t Description			Project Type			
ODOT KEY	19902	Study	to develop a geographic picture	of the region's	value economy	y to provide	Other			
MTIP ID	70862	an ecoi	nomic lens to regional developn	nent.						
RTP ID										
Ph	ase	Year	Fund Type	Federal	Minimum	Other	Total Amount			
				Amount	Local Match	Amount				
Planning		2017	STP	\$325,000	\$37,198	\$27,111	\$389,309			
FY 15-18 Totals				\$325,000	\$37,198	\$27,111	\$389,309			
	<u> </u>	<u>-</u>								
		E	Estimated Project Cost (YOE\$)	\$325,000	\$37,198	\$27,111	\$389,309			

LEAD A	AGENCY	Metr	0					
PROJEC	T NAME	I-84 Multimodal Integrated Corridor Mgmt Project						
Proje	ect IDs		Projec	t Description			Project Type	
ODOT KEY	19529	Region	al concept of transportation op	erations for I-8	4 from downto	wn Portland	Transportation	
MTIP ID	70818		passing over 45 square miles. W	ill include light/	rail street car r	outes local	System	
		streets	bus and bikes routes.				Management	
RTP ID							Operations	
Ph	ase	Year	Fund Type	Federal	Minimum	Other	Total Amount	
				Amount	Local Match	Amount		
Planning		2015	MT20	\$191,680	\$47,920	\$0	\$239,600	
			FY 15-18 Totals	\$191,680	\$47,920	\$0	\$239,600	
		E	stimated Project Cost (YOE\$)	\$191,680	\$47,920	\$0	\$239,600	

LEAD A	AGENCY	Metr	·o							
PROJEC	T NAME	Livab	Livable Streets Policy & Guidebook Update							
Proje	ect IDs		Projec	t Description			Project Type			
ODOT KEY	19843	-	e and provide new design guida	Other						
MTIP ID	70855	suppor	t achieving regional land use an	d transportatio	n goals and pol	icies.				
RTP ID										
Ph	iase	Year	Fund Type	Federal	Minimum	Other	Total Amount			
				Amount	Local Match	Amount				
Planning		2017	STP	\$250,000	\$28,614	\$0	\$278,614			
			FY 15-18 Totals	\$250,000	\$28,614	\$0	\$278,614			
		Е	Estimated Project Cost (YOE\$)	\$250,000	\$28,614	\$0	\$278,614			

Monday, June 05, 2017 Page 12 of 99

Current Approved Project list with Approved Amendments



LEAD A	AGENCY	Metr	·o							
PROJEC	T NAME	LO-Po	LO-Portland Trail: Tryon Cr - Elk Rock Tunnel							
Proje	Project IDs		Projec	t Description			Project Type			
ODOT KEY	17466	Study	to select a preferred trail alignn	Trail						
MTIP ID	70436									
RTP ID										
Ph	iase	Year	Fund Type	Federal	Minimum	Other	Total Amount			
				Amount	Local Match	Amount				
Planning		2016	STP	\$100,000	\$11,445	\$0	\$111,445			
FY 15-18 Totals				\$100,000	\$11,445	\$0	\$111,445			
							-			
		E	Estimated Project Cost (YOE\$)	\$100,000	\$11,445	\$0	\$111,445			

LEAD A	AGENCY	Metr	0					
PROJEC	CT NAME	Metro Central Transfer Station: CNG Fueling						
Proje	ect IDs		Projec	t Description			Project Type	
ODOT KEY 19188 Construct a Compressed Natural Gas fue				ueling station t	o dispense ren	ewable	Other	
MTIP ID	70815	natural	gas					
RTP ID								
Ph	nase	Year	Fund Type	Federal	Minimum	Other	Total Amount	
				Amount	Local Match	Amount		
Other (expla	ain)	2017	OTHER	\$0	\$0	\$860,143	\$860,143	
Other (expla	ain)	2017	CMAQ - State	\$891,381	\$102,023	\$0	\$993,404	
			FY 15-18 Totals	\$891,381	\$102,023	\$860,143	\$1,853,547	
		E	Estimated Project Cost (YOE\$)	\$891,381	\$102,023	\$860,143	\$1,853,547	

LEAD A	AGENCY	Metr	0					
PROJEC	T NAME	Metro Drive Less Connect Outreach Program (15-17)						
Proje	ect IDs		Projec	t Description			Project Type	
ODOT KEY	19551	Promo	te & encourage the use of carp	ools vanpools t	ransit bicycling	walking and	Transportation	
MTIP ID	70823	telewo	rking. Continues existing carpoo	ol matching regi	onal vanpool se	ervices and	System	
IVIIII ID	70023	commu	ınity				Management	
RTP ID							Operations	
Ph	ase	Year	Fund Type	Federal	Minimum	Other	Total Amount	
				Amount	Local Match	Amount		
Other (expla	ain)	2015	State STP (M240)	\$318,000	\$36,397	\$0	\$354,397	
			FY 15-18 Totals	\$318,000	\$36,397	\$0	\$354,397	
		<u> </u>						
		E	stimated Project Cost (YOE\$)	\$318,000	\$36,397	\$0	\$354,397	

Monday, June 05, 2017 Page 13 of 99

Current Approved Project list with Approved Amendments



LEAD A	AGENCY	Metr	0						
PROJEC	T NAME	Metr	Metropolitan Mobility Funding Preparedness						
Proje	ect IDs		Projec	t Description			Project Type		
ODOT KEY	18017		funds would be used to prepare		-	•.	System/corridor		
MTIP ID	70496	_	g applications to more successfunctions to more successfunctions to more successfunctions to more successfunctions.			-	planning		
RTP ID		areas.				·			
Ph	ase	Year	Fund Type	Federal Amount	Minimum Local Match	Other Amount	Total Amount		
Other (expla	ain)	2017	STP	\$1,000,000	\$114,454	\$0	\$1,114,454		
FY 15-18 Totals				\$1,000,000	\$114,454	\$0	\$1,114,454		
Estimated Project Cost (YOE\$)				\$1,000,000	\$114,454	\$0	\$1,114,454		

LEAD A	AGENCY	Metr	0							
PROJEC	TNAME	Portland Metro 5303 Funding 2017								
Proje	ect IDs		Projec	t Description			Project Type			
ODOT KEY	19801	5303 F	unding for the Portland Metro	Region for 2017	7		System/corridor			
MTIP ID	70853						planning			
RTP ID										
Ph	ase	Year	Fund Type	Federal	Minimum	Other	Total Amount			
				Amount	Local Match	Amount				
Other (expla	ain)	2017	5303	\$568,191	\$65,032	\$0	\$633,223			
FY 15-18 Tota			FY 15-18 Totals	\$568,191	\$65,032	\$0	\$633,223			
			stimated Project Cost (YOE\$)	\$568,191	\$65,032	\$0	\$633,223			

LEAD AGENCY		Metr	0							
PROJEC	T NAME	Portla	Portland Metro Planning 2017							
Proje	Project IDs		Projec	t Description			Project Type			
ODOT KEY	19800	2017 P	lanning for Portland Metro are	a.			Other			
MTIP ID	70854									
RTP ID										
Ph	iase	Year	Fund Type	Federal	Minimum	Other	Total Amount			
				Amount	Local Match	Amount				
Planning		2017	Metro Planning (Z450)	\$1,787,113	\$204,543	\$0	\$1,991,656			
			FY 15-18 Totals	\$1,787,113	\$204,543	\$0	\$1,991,656			
		E	stimated Project Cost (YOE\$)	\$1,787,113	\$204,543	\$0	\$1,991,656			

Monday, June 05, 2017 Page 14 of 99

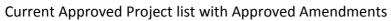
Current Approved Project list with Approved Amendments



LEAD A	AGENCY	Metr	·o							
PROJEC	T NAME	Regio	Regional Freight Analysis and Project Development							
Proje	ect IDs		Projec	t Description			Project Type			
ODOT KEY	19296		a bucket that may fund various		•	nalysis tools	System/corridor			
MTIP ID	70695	and pro	oject strategies that support fre	ignt movement	in the region.		planning			
RTP ID										
Ph	iase	Year	Fund Type	Federal	Minimum	Other	Total Amount			
				Amount	Local Match	Amount				
Planning		2017	STP	\$150,000	\$17,168	\$0	\$167,168			
FY 15-18 Totals			FY 15-18 Totals	\$150,000	\$17,168	\$0	\$167,168			
		E	Estimated Project Cost (YOE\$)	\$150,000	\$17,168	\$0	\$167,168			

LEAD A	AGENCY	Metr	0					
PROJEC	T NAME	Regional ITS Architectural Update						
Proje	ect IDs		Projec	t Description			Project Type	
ODOT KEY	18314	Update	e Regional ITS Architecture to m	neet latest FHW	A standards		Transportation	
MTIP ID	70651						System	
WITH 1D	70031						Management	
RTP ID							Operations	
Ph	ase	Year	Fund Type	Federal	Minimum	Other	Total Amount	
				Amount	Local Match	Amount		
Planning		2015	STP	\$50,000	\$5,723	\$0	\$55,723	
FY 15-18 Totals				\$50,000	\$5,723	\$0	\$55,723	
		Е	stimated Project Cost (YOE\$)	\$50,000	\$5,723	\$0	\$55,723	

Monday, June 05, 2017 Page 15 of 99





LEAD A	AGENCY	Metr	·o						
PROJEC	T NAME	Regio	Regional Planning						
Proje	ect IDs		Projec	t Description			Project Type		
ODOT KEY	19281		PO Planning program contribut		_		System/corridor		
MTIP ID	70669	ivietro	that are linked to regional polic	y making and ic	ocai pianning su	pport	planning		
RTP ID	11103								
Ph	ase	Year	Fund Type	Federal	Minimum	Other	Total Amount		
				Amount	Local Match	Amount			
Planning		2016	STP	\$1,173,042	\$134,260	\$0	\$1,307,302		
FY 15-18 Totals			FY 15-18 Totals	\$1,173,042	\$134,260	\$0	\$1,307,302		
							_		
		E	Estimated Project Cost (YOE\$)	\$1,173,042	\$134,260	\$0	\$1,307,302		

LEAD A	AGENCY	Metr	0						
PROJEC	T NAME	Regional Planning							
Proje	ect IDs		Projec	t Description			Project Type		
ODOT KEY	19282		PO Planning program contribut		•		System/corridor		
MTIP ID	70669	Metro	that are linked to regional polic	y making and lo	ocal planning su	pport	planning		
RTP ID	11103								
Ph	ase	Year	Fund Type	Federal	Minimum	Other	Total Amount		
				Amount	Local Match	Amount			
Planning		2017	STP	\$1,208,234	\$138,288	\$0	\$1,346,522		
FY 15-18 Totals			\$1,208,234	\$138,288	\$0	\$1,346,522			
Estimated Pr			stimated Project Cost (YOE\$)	\$1,208,234	\$138,288	\$0	\$1,346,522		

LEAD A	AGENCY	Metr	o .							
PROJEC	T NAME	Regio	Regional Planning							
Proje	ect IDs		Projec	t Description			Project Type			
ODOT KEY	19283		PO Planning program contribut		•		System/corridor			
MTIP ID	70669	Metro	that are linked to regional polic	y making and lo	ocal planning su	pport	planning			
RTP ID	11103									
Ph	iase	Year	Fund Type	Federal	Minimum	Other	Total Amount			
				Amount	Local Match	Amount				
Planning		2018	STP	\$1,244,481	\$142,436	\$0	\$1,386,917			
FY 15-18 Total			FY 15-18 Totals	\$1,244,481	\$142,436	\$0	\$1,386,917			
		Е	stimated Project Cost (YOE\$)	\$1,244,481	\$142,436	\$0	\$1,386,917			

Monday, June 05, 2017 Page 16 of 99

Current Approved Project list with Approved Amendments



LEAD AGENCY		Metr	·o						
PROJEC	T NAME	Regio	Regional Planning 2015						
Proje	ect IDs		Projec	t Description			Project Type		
ODOT KEY	18008	Metro	s work to meet federally mand	ated Metropoli	tan Planning Or	ganization	System/corridor		
MTIP ID	70490		es. Among these requirements a TP) and the Metropolitan Trans	•	•	•	planning		
RTP ID	11103	1	,		J	, ,			
Ph	iase	Year	Fund Type	Federal	Minimum	Other	Total Amount		
				Amount	Local Match	Amount			
Planning		2015	STP	\$1,138,500	\$130,306	\$0	\$1,268,806		
FY 15-18 Totals			\$1,138,500	\$130,306	\$0	\$1,268,806			
	<u> </u>	_							
Estimated Project Cost (YOE\$)				\$1,138,500	\$130,306	\$0	\$1,268,806		

Monday, June 05, 2017 Page 17 of 99

Current Approved Project list with Approved Amendments



LEAD A	AGENCY	Metr	·o						
PROJEC	T NAME	Regio	Regional Travel Options Program						
Proje	ect IDs		Projec	t Description			Project Type		
ODOT KEY	19290		egional Travel Options (RTO) pro	•	•	•	Regional travel		
MTIP ID	70672	aiversii	y people's trip choices redu	ce pollution and	a improve mob	ility.	options		
RTP ID	11054								
Ph	iase	Year	Fund Type	Federal	Minimum	Other	Total Amount		
				Amount	Local Match	Amount			
Other (expla	ain)	2016	STP	\$1,752,348	\$200,564	\$0	\$1,952,912		
FY 15-18 Totals			\$1,752,348	\$200,564	\$0	\$1,952,912			
			Estimated Project Cost (YOE\$)	\$1,752,348	\$200,564	\$0	\$1,952,912		

LEAD A	AGENCY	Metr	0						
PROJEC	T NAME	Regio	Regional Travel Options Program						
Proje	ect IDs		Projec	t Description			Project Type		
ODOT KEY	19291		egional Travel Options (RTO) pro	•	_	•	Regional travel		
MTIP ID	70672	diversif	y people's trip choices redu	ce pollution and	d improve mob	ility.	options		
RTP ID	11054								
Ph	iase	Year	Fund Type	Federal	Minimum	Other	Total Amount		
				Amount	Local Match	Amount			
Other (expla	ain)	2017	STP	\$2,336,500	\$267,423	\$0	\$2,603,923		
FY 15-18 Totals			\$2,336,500	\$267,423	\$0	\$2,603,923			
	<u> </u>	_							
	·	E	Estimated Project Cost (YOE\$)	\$2,336,500	\$267,423	\$0	\$2,603,923		

LEAD A	AGENCY	Metr	·o						
PROJEC	T NAME	Regio	Regional Travel Options Program						
Proje	ect IDs		Projec	t Description			Project Type		
ODOT KEY	19292		gional Travel Options (RTO) pro		_	· · · · · · · · · · · · · · · · · · ·	Regional travel		
MTIP ID	70672	diversit	fy people's trip choices redu	ce pollution and	d improve mob	ility.	options		
RTP ID	11054								
Ph	iase	Year	Fund Type	Federal	Minimum	Other	Total Amount		
				Amount	Local Match	Amount			
Other (expla	ain)	2018	STP	\$2,370,740	\$271,342	\$0	\$2,642,082		
FY 15-18 Totals			\$2,370,740	\$271,342	\$0	\$2,642,082			
		Е	Stimated Project Cost (YOE\$)	\$2,370,740	\$271,342	\$0	\$2,642,082		

Monday, June 05, 2017 Page 18 of 99

Current Approved Project list with Approved Amendments



LEAD A	AGENCY	Metr	·o						
PROJEC	T NAME	Regio	Regional Travel Options Program 2015						
Proje	ect IDs		Projec	t Description			Project Type		
ODOT KEY	18014		the region's tool to manage co	-	•		Transportation		
MTIP ID	70494	-	nents transportation demand m parking to help employees cho	_	_	-	System Management		
RTP ID	11054			·			Operations		
Ph	iase	Year	Fund Type	Federal	Minimum	Other	Total Amount		
				Amount	Local Match	Amount			
Other (expla	ain)	2015	STP	\$1,735,120	\$198,592	\$0	\$1,933,712		
FY 15-18 Totals				\$1,735,120	\$198,592	\$0	\$1,933,712		
Estimated Project Cost (YOE\$)				\$1,735,120	\$198,592	\$0	\$1,933,712		

LEAD /	AGENCY	Metr	<sup>*</sup> 0						
PROJEC	T NAME	Regio	Regional TSMO Program (2016)						
Proje	ect IDs		Projec	t Description			Project Type		
ODOT KEY	21039	Facilita	ate implementation of Regional	TSMO Plan; gra	ant coordination	n and	Transportation		
MTIP ID	71008	manag	ement; performance data deve	lopment and tra	acking		System		
IVIIII ID	71008						Management		
RTP ID							Operations		
Ph	iase	Year	Fund Type	Federal	Minimum	Other	Total Amount		
				Amount	Local Match	Amount			
Other (expla	ain)	2016	STP	\$60,000	\$6,867	\$0	\$66,867		
FY 15-18 Totals				\$60,000	\$6,867	\$0	\$66,867		
Estimated Project Cost (YOE\$				\$60,000	\$6,867	\$0	\$66,867		

LEAD A	AGENCY	Metr	·o						
PROJEC	T NAME	Regio	Regional TSMO Program (2017)						
Proje	ect IDs		Projec	t Description			Project Type		
ODOT KEY	21038		ate implementation of Regional			n and	Transportation		
MTIP ID	71010	manag	ement; performance data devel	opment and tra	acking		System Management		
RTP ID							Operations		
Ph	iase	Year	Fund Type	Federal	Minimum	Other	Total Amount		
				Amount	Local Match	Amount			
Other (expla	ain)	2017	STP	\$65,454	\$7,492	\$0	\$72,946		
FY 15-18 Tot				\$65,454	\$7,492	\$0	\$72,946		
	<u> </u>	-				<u> </u>			
	·	E	Estimated Project Cost (YOE\$)	\$65,454	\$7,492	\$0	\$72,946		

Monday, June 05, 2017 Page 19 of 99

Current Approved Project list with Approved Amendments



LEAD A	AGENCY	Metr	·o						
PROJEC	T NAME	Regio	Regional TSMO Program 2015						
Proje	ect IDs		Projec	t Description			Project Type		
ODOT KEY	18313		ate implementation of Regional	. •		n and	Transportation		
MTIP ID	70650	manag	ement; performace data develo	pment and trac	cking.		System Management		
RTP ID							Operations		
Ph	iase	Year	Fund Type	Federal	Minimum	Other	Total Amount		
				Amount	Local Match	Amount			
Other (expla	ain)	2015	STP	\$60,000	\$6,867	\$0	\$66,867		
FY 15-18 Totals				\$60,000	\$6,867	\$0	\$66,867		
		Е	Estimated Project Cost (YOE\$)	\$60,000	\$6,867	\$0	\$66,867		

LEAD A	AGENCY	Metr	·0					
PROJEC	T NAME	Regional TSMO Program 2018						
Proje	ect IDs		Projec	t Description			Project Type	
ODOT KEY	21041	Facilita	ate implementation of Regional	TSMO Plan; gra	ınt coordinatior	n and	Transportation	
MTIP ID	71012	manag	ement; performance data deve	lopment and tra	acking		System Management	
RTP ID							Operations	
Ph	iase	Year	Fund Type	Federal	Minimum	Other	Total Amount	
				Amount	Local Match	Amount		
Other (expla	ain)	2018	STP	\$65,564	\$7,504	\$0	\$73,068	
FY 15-18 Totals				\$65,564	\$7,504	\$0	\$73,068	
		E	Estimated Project Cost (YOE\$)	\$65,564	\$7,504	\$0	\$73,068	

Monday, June 05, 2017 Page 20 of 99

Current Approved Project list with Approved Amendments



LEAD A	AGENCY	Metr	0						
PROJEC	T NAME	Trans	Transit Oriented Development Program (TOD)						
Proje	ect IDs		Projec	t Description			Project Type		
ODOT KEY	19284		DD program works directly with		-		Transit oriented		
MTIP ID	70670		downtowns main streets and sales near transit.	tation areas by	helping to char	nge land use	development		
RTP ID		]							
Ph	ase	Year	Fund Type	Federal	Minimum	Other	Total Amount		
				Amount	Local Match	Amount			
Other (expla	ain)	2016	STP	\$3,021,148	\$345,784	\$0	\$3,366,932		
FY 15-18 Totals				\$3,021,148	\$345,784	\$0	\$3,366,932		
		_				<u> </u>			
Estimated Project Cost (YOE				\$3,021,148	\$345,784	\$0	\$3,366,932		

LEAD A	AGENCY	Metr	0						
PROJEC	T NAME	Trans	Transit Oriented Development Program (TOD)						
Proje	ect IDs		Projec	t Description			Project Type		
ODOT KEY	19285	The TC	DD program works directly with	developers and	l local jurisdiction	ons to create	Transit oriented		
MTIP ID	70670		downtowns main streets and sales near transit.	tation areas by	helping to char	nge land use	development		
RTP ID		<u> </u>							
Ph	ase	Year	Fund Type	Federal	Minimum	Other	Total Amount		
				Amount	Local Match	Amount			
Other (expla	nin)	2017	STP	\$3,063,139	\$350,590	\$0	\$3,413,729		
FY 15-18 Totals			FY 15-18 Totals	\$3,063,139	\$350,590	\$0	\$3,413,729		
		_							
Estimated Project Cost (YOE				\$3,063,139	\$350,590	\$0	\$3,413,729		

LEAD A	AGENCY	Metr	0						
PROJEC	T NAME	Trans	Transit Oriented Development Program (TOD)						
Proje	ect IDs		Projec	t Description			Project Type		
ODOT KEY	19286		D program works directly with	•	•		Transit oriented		
MTIP ID	70670		downtowns main streets and sals near transit.	tation areas by	helping to char	nge land use	development		
RTP ID		]							
Ph	nase	Year	Fund Type	Federal	Minimum	Other	Total Amount		
				Amount	Local Match	Amount			
Other (expla	ain)	2018	STP	\$3,105,713	\$355,463	\$0	\$3,461,176		
			FY 15-18 Totals	\$3,105,713	\$355,463	\$0	\$3,461,176		
Estimated Project Cost (YC				\$3,105,713	\$355,463	\$0	\$3,461,176		

Monday, June 05, 2017 Page 21 of 99

Current Approved Project list with Approved Amendments



LEAD A	AGENCY	Metr	·o						
PROJEC	T NAME	Trans	Transportation System Management & Operations (TSMO) Program						
Proje	ect IDs		Projec	t Description			Project Type		
ODOT KEY	19287		ansportation System Managem	•	. ,. •		Transportation		
MTIP ID	70671		nates both the planning and impement and operations strategie		• .		System Management		
RTP ID	11104		and goods.			·	Operations		
Ph	nase	Year	Fund Type	Federal	Minimum	Other	Total Amount		
				Amount	Local Match	Amount			
Other (expla	ain)	2016	STP	\$454,799	\$52,054	\$0	\$506,853		
FY 15-18 Totals				\$454,799	\$52,054	\$0	\$506,853		
		Е	Estimated Project Cost (YOE\$)	\$454,799	\$52,054	\$0	\$506,853		

LEAD A	AGENCY	Metr	0						
PROJEC	T NAME	Trans	Transportation System Management & Operations (TSMO) Program						
Proje	ect IDs		Projec	t Description			Project Type		
ODOT KEY	19288	The Tra	ansportation System Managem	ent & Operation	ns (TSMO) prog	ram	Transportation		
MTIP ID	70671		lates both the planning and implement and operations strategie		•	•	System Management		
RTP ID	11104		and goods.			•	Operations		
Ph	iase	Year	Fund Type	Federal	Minimum	Other	Total Amount		
				Amount	Local Match	Amount			
Other (expla	ain)	2017	STP	\$1,035,838	\$118,556	\$0	\$1,154,394		
FY 15-18 Totals			\$1,035,838	\$118,556	\$0	\$1,154,394			
		E	stimated Project Cost (YOE\$)	\$1,035,838	\$118,556	\$0	\$1,154,394		

LEAD A	AGENCY	Metr	·o						
PROJEC	T NAME	Trans	Transportation System Management & Operations (TSMO) Program						
Proje	ect IDs		Projec	t Description			Project Type		
ODOT KEY 19289 The Transportation System Manager				•			Transportation		
MTIP ID	70671		nates both the planning and implement and operations strategie		_	•	System Management		
RTP ID	11104	people	and goods.			•	Operations		
Ph	nase	Year	Fund Type	Federal	Minimum	Other	Total Amount		
				Amount	Local Match	Amount			
Other (expla	ain)	2018	STP	\$1,281,091	\$146,627	\$0	\$1,427,718		
FY 15-18 Totals				\$1,281,091	\$146,627	\$0	\$1,427,718		
		_				<u> </u>			
	-	Е	stimated Project Cost (YOE\$)	\$1,281,091	\$146,627	\$0	\$1,427,718		

Monday, June 05, 2017 Page 22 of 99

Current Approved Project list with Approved Amendments



LEAD /	AGENCY	Metr	0						
PROJEC	T NAME	Vehic	Vehicle Electrification						
Proje	ect IDs		Projec	t Description			Project Type		
ODOT KEY	18006		ne set aside of \$500000 for elec				Other		
MTIP ID	70489		oment. Efforts will focus on sup ing outreach.	port of fleet pu	rchases and ed	ucation and			
RTP ID									
Ph	nase	Year	Fund Type	Federal	Minimum	Other	Total Amount		
				Amount	Local Match	Amount			
Planning		2016	STP	\$200,000	\$22,891	\$0	\$222,891		
Other (expla	ain)	2017	CMAQ	\$300,000	\$34,336	\$0	\$334,336		
FY 15-1			FY 15-18 Totals	\$500,000	\$57,227	\$0	\$557,227		
Esti			stimated Project Cost (YOE\$)	\$500,000	\$57,227	\$0	\$557,227		

LEAD /	AGENCY	Metr	0					
PROJEC	CT NAME	Willamette Greenway Trail: Columbia Blvd Bridge						
Proje	ect IDs		Projec	t Description			Project Type	
ODOT KEY	18832	Constr	uct a bicycle and pedestrian bri	dge			Trail	
MTIP ID	70774							
RTP ID								
Ph	nase	Year	Fund Type	Federal	Minimum	Other	Total Amount	
				Amount	Local Match	Amount		
Preliminary	engineering	2015	State STP (M240)	\$448,650	\$51,350	\$0	\$500,000	
Purchase rig	ght of way	2018	OTHER	\$0	\$0	\$20,000	\$20,000	
Constructio	n	2018	State STP (M240)	\$1,131,861	\$129,547	\$830,973	\$2,092,381	
FY 15-18 Totals			\$1,580,511	\$180,897	\$850,973	\$2,612,381		
	Estimated Project Cost (YOE\$)				\$180,897	\$850,973	\$2,612,381	

LEAD A	AGENCY	Milw	aukie						
PROJEC	T NAME	17th	17th Avenue Multi-use Trail: SE Ochoco - SE McLoughlin						
Proje	ect IDs		Projec	t Description			Project Type		
ODOT KEY	18018	Trail or	n west side of SE 17th Avenue b	etween Ochoco	Street and Mo	Loughlin	Trail		
MTIP ID	70479		ard and possibly on-street bike ls; the Trolley Trail and the Spr			ional multi-			
RTP ID			, ,	J					
Ph	nase	Year	Fund Type	Federal	Minimum	Other	Total Amount		
				Amount	Local Match	Amount			
Purchase rig	ght of way	2015	STP	\$143,568	\$16,432	\$0	\$160,000		
Constructio	n	2016	STP	\$2,635,046	\$301,593	\$0	\$2,936,639		
FY 15-18 T			FY 15-18 Totals	\$2,778,614	\$318,025	\$0	\$3,096,639		
		<u> </u>	Prior Years' Totals	\$1,245,384	\$142,540	\$0	\$1,387,924		
		E	stimated Project Cost (YOE\$)	\$4,023,998	\$460,565	\$0	\$4,484,563		

Monday, June 05, 2017 Page 23 of 99

Current Approved Project list with Approved Amendments




LEAD A	AGENCY	Mult	Multnomah County						
PROJEC	CT NAME	Arata Rd - 223rd - 238th (Fairview/Wood Village)							
Proje	ect IDs		Projec	t Description			Project Type		
ODOT KEY	18019	-	ves pedestrian and bike safety a	long Arata Roa	d with the addi	tion of	Pedestrian		
MTIP ID	70484	sidewa	lks lighting and landscaping.						
RTP ID	10387								
Ph	nase	Year	Fund Type	Federal	Minimum	Other	Total Amount		
				Amount	Local Match	Amount			
Purchase rig	ght of way	2015	State STP (L240)	\$502,488	\$57,512	\$0	\$560,000		
Constructio	n	2017	CMAQ	\$1,869,000	\$213,915	\$0	\$2,082,915		
Constructio	n	2017	OTHER	\$0	\$0	\$267,823	\$267,823		
Constructio	n	2017	State STP (L240)	\$636,727	\$72,876	\$0	\$709,603		
FY 15-18 Totals				\$3,008,215	\$344,303	\$267,823	\$3,620,341		
	Prior Years' Totals			\$760,785	\$87,075	\$0	\$847,860		
		E	Estimated Project Cost (YOE\$)	\$3,769,000	\$431,378	\$267,823	\$4,468,201		

LEAD AGENCY		Mult	Multnomah County						
PROJEC	T NAME	Broad	Broadway Bridge - Willamette River						
Proje	ect IDs		Projec	ct Description			Project Type		
ODOT KEY	ODOT KEY 17410 Repair Bridge #06757				Roadway and				
MTIP ID	70416	_					bridge		
RTP ID									
Ph	nase	Year	Fund Type	Federal	Minimum	Other	Total Amount		
				Amount	Local Match	Amount			
Other (expla	ain)	2016	HBRR -85% ON/OFF	\$4,935,150	\$564,850	\$0	\$5,500,000		
Constructio	n	2016	State STP (L240)	\$260,217	\$29,783	\$0	\$290,000		
Constructio	n	2016	HBRR -85% ON/OFF	\$5,482,503	\$627,497	\$0	\$6,110,000		
FY 15-18 Totals			\$10,677,870	\$1,222,130	\$0	\$11,900,000			
Prior Years' Totals			Prior Years' Totals	\$1,435,680	\$164,320	\$0	\$1,600,000		
		Е	stimated Project Cost (YOE\$)	\$12,113,550	\$1,386,450	\$0	\$13,500,000		

LEAD AGENCY		Multi	nomah County						
PROJEC	CT NAME	Burns	Burnside St: Willamette River Br Painting & Rehabilitation						
Proje	ect IDs		Projec	ct Description			Project Type		
ODOT KEY	18383	Paint a	nd & rehab bridge #00511				Roadway and		
MTIP ID	70667						bridge		
RTP ID									
Pł	nase	Year	Fund Type	Federal	Minimum	Other	Total Amount		
				Amount	Local Match	Amount			
Purchase rig	ght of way	2015	State STP (M240)	\$560,812	\$64,187	\$0	\$624,999		
Other (expla	ain)	2016	State STP (M240)	\$445,643	\$51,006	\$0	\$496,649		
Constructio	n	2016	State STP (M240)	\$21,859,440	\$2,501,911	\$0	\$24,361,351		
			FY 15-18 Totals	\$22,865,895	\$2,617,104	\$0	\$25,482,999		
			Prior Years' Totals	\$4,037,850	\$462,150	\$0	\$4,500,000		
		Е	stimated Project Cost (YOE\$)	\$26,903,745	\$3,079,254	\$0	\$29,982,999		

Monday, June 05, 2017 Page 24 of 99





LEAD /	AGENCY	Mult	nomah County						
PROJEC	T NAME	Morr	Morrison Bridge Deck Lift Replacement						
Proje	ect IDs		Project Description						
ODOT KEY	19149	Replac	e Lift Deck bridge #08589				Roadway and		
MTIP ID	70822						bridge		
RTP ID									
Ph	nase	Year	Fund Type	Federal	Minimum	Other	Total Amount		
				Amount	Local Match	Amount			
Preliminary	engineering	2015	ACP0 - Advance CN	\$753,732	\$86,268	\$0	\$840,000		
Preliminary	engineering	2015	NHPP (Z001)	\$80,757	\$9,243	\$0	\$90,000		
Other (expla	ain)	2016	NHPP (Z001)	\$257,647	\$29,489	\$32,864	\$320,000		
Constructio	n	2016	NHPP (Z001)	\$7,741,007	\$885,993	\$0	\$8,627,000		
Constructio	Construction		OTHER	\$0	\$0	\$561,585	\$561,585		
FY 15-18 Totals			\$8,833,143	\$1,010,993	\$594,449	\$10,438,585			
							<u> </u>		
		E	Estimated Project Cost (YOE\$)	\$8,833,143	\$1,010,993	\$594,449	\$10,438,585		

LEAD AGENCY		Mult	nomah County						
PROJEC	CT NAME	NE 23	NE 238th Dr: NE Halsey St - NE Glisan St						
Proje	ect IDs		Project Description						
ODOT KEY	18833	Multimodal roadway improvements							
MTIP ID	70775						bridge		
RTP ID									
Ph	nase	Year	Fund Type	Federal	Minimum	Other	Total Amount		
				Amount	Local Match	Amount			
Preliminary	engineering	2016	STP	\$1,000,000	\$114,454	\$0	\$1,114,454		
Purchase rig	ght of way	2017	State STP (M240)	\$669,449	\$76,621	\$891	\$746,961		
Constructio	n	2018	State STP (M240)	\$5,879,738	\$672,962	\$7,829	\$6,560,529		
FY 15-18 Totals			\$7,549,187	\$864,037	\$8,720	\$8,421,944			
				_					
	Estimated Project Cost (YOE\$)				\$864,037	\$8,720	\$8,421,944		

LEAD AGENCY		Mult	nomah County						
PROJEC	T NAME	NE 24	NE 244th Ave Rail Crossing						
Proje	ect IDs		Projec	t Description			Project Type		
ODOT KEY	ODOT KEY 19043 Install railroad automatic gate and place guardrail around the railroad devices						Other		
MTIP ID	70699								
RTP ID									
Ph	iase	Year	Fund Type	Federal	Minimum	Other	Total Amount		
				Amount	Local Match	Amount			
Construction	n	2015	STATE-GEN	\$0	\$0	\$60,000	\$60,000		
			FY 15-18 Totals	\$0	\$0	\$60,000	\$60,000		
			Prior Years' Totals	\$0	\$0	\$350,000	\$350,000		
		E	stimated Project Cost (YOE\$)	\$0	\$0	\$410,000	\$410,000		

Monday, June 05, 2017 Page 25 of 99

Current Approved Project list with Approved Amendments



LEAD /	AGENCY	Mult	nomah County						
PROJEC	T NAME	Sand	Sandy Blvd: NE 230th Ave - NE 238th Dr (Wood Village)						
Proje	ect IDs		Projec	t Description			Project Type		
ODOT KEY	18020		oject addresses the substandar				Roadway and		
MTIP ID	70485		existing freight access between ial lands and I-84 via Exit 16 at 2		oriented busin	esses and	bridge		
RTP ID									
Ph	nase	Year	Fund Type	Federal	Minimum	Other	Total Amount		
				Amount	Local Match	Amount			
Purchase rig	ght of way	2017	OTHER	\$0	\$0	\$575,000	\$575,000		
Constructio	n	2017	LOCAL	\$0	\$0	\$640,426	\$640,426		
Constructio	n	2017	STP	\$501,297	\$57,376	\$0	\$558,673		
			FY 15-18 Totals	\$501,297	\$57,376	\$1,215,426	\$1,774,099		
			Prior Years' Totals	\$157,702	\$18,050	\$0	\$175,752		
		Е	stimated Project Cost (YOE\$)	\$658,999	\$75,426	\$1,215,426	\$1,949,851		

LEAD A	AGENCY	Mult	nomah County						
PROJEC	CT NAME	Stark	Stark St Beaver Creek Culvert						
Proje	ect IDs		Projec	t Description			Project Type		
ODOT KEY	14438	The pr	oject calls for the replacement	of 1 culvert alor	ng Beaver Creek	Rd.	Roadway and		
MTIP ID	70096						bridge		
RTP ID									
Ph	nase	Year	Fund Type	Federal	Minimum	Other	Total Amount		
				Amount	Local Match	Amount			
Purchase rig	ght of way	2016	OTHER	\$0	\$0	\$100,000	\$100,000		
Constructio	n	2017	STP	\$811,567	\$92,887	\$0	\$904,454		
			FY 15-18 Totals	\$811,567	\$92,887	\$100,000	\$1,004,454		
			Prior Years' Totals	\$188,433	\$21,567	\$10,000	\$220,000		
	-	Е	stimated Project Cost (YOE\$)	\$1,000,000	\$114,454	\$110,000	\$1,224,454		

LEAD AGENCY		ODO	Т	ODOT							
PROJEC	CT NAME	2015	2015 Region 1 Curve Warning Sign Project								
Proje	ect IDs		Projec	t Description			Project Type				
ODOT KEY	19464	Install	enhanced curve warning signs	Roadway and							
MTIP ID	70811						bridge				
RTP ID											
Ph	nase	Year	Fund Type	Federal	Minimum	Other	Total Amount				
				Amount	Local Match	Amount					
Preliminary	engineering	2015	TSP	\$162,047	\$0	\$0	\$162,047				
Constructio	n	2015	HSIP (100%)	\$556,790	\$0	\$0	\$556,790				
			FY 15-18 Totals	\$718,837	\$0	\$0	\$718,837				
				·			-				
		E	Estimated Project Cost (YOE\$)	\$718,837	\$0	\$0	\$718,837				

Monday, June 05, 2017 Page 26 of 99

Current Approved Project list with Approved Amendments



LEAD /	AGENCY	ODO	Т						
PROJEC	T NAME	2016 Interstate Sign Replacement							
Proje	ect IDs		Project Description						
ODOT KEY	19201	FUNDI	NG TO REPLACE SIGNS ON INTE	RSTATE HWYS			Transportation		
MTIP ID	70821	1					System		
WITTE ID	70021						Management		
RTP ID							Operations		
Ph	iase	Year	Fund Type	Federal	Minimum	Other	Total Amount		
				Amount	Local Match	Amount			
Preliminary	engineering	2015	NHPP (Z001)	\$179,460	\$20,540	\$0	\$200,000		
Preliminary	engineering	2015	IM (L010)	\$737,760	\$62,240	\$0	\$800,000		
Constructio	n	2017	IM (L010)	\$230,069	\$19,409	\$0	\$249,478		
Constructio	n	2017	NHPP (92.22%)	\$3,319,921	\$280,080	\$0	\$3,600,001		
FY 15-18 Totals				\$4,467,210	\$382,269	\$0	\$4,849,479		
	Estimated Project Cost (YOE\$)				\$382,269	\$0	\$4,849,479		

LEAD A	AGENCY	ODO	Т						
PROJEC	CT NAME	2016	2016 Region 1 Curve Warning Signs						
Proje	ect IDs		Projec	t Description			Project Type		
ODOT KEY	19812	Install	curve warning signs				Other		
MTIP ID	70863								
RTP ID									
Ph	nase	Year	Fund Type	Federal Amount	Minimum Local Match	Other Amount	Total Amount		
Preliminary	engineering	2016	HSIP (100%)	\$119,277	\$0	\$0	\$119,277		
Constructio	n	2018	HSIP (100%)	\$795,178	\$0	\$0	\$795,178		
FY 15-			FY 15-18 Totals	\$914,455	\$0	\$0	\$914,455		
			<u> </u>	_					
		E	stimated Project Cost (YOE\$)	\$914,455	\$0	\$0	\$914,455		

LEAD AGENCY		ODO.	Т						
PROJECT NAME		2016 Region 1 Local Roads Signal Upgrades							
Project IDs			Project Type						
ODOT KEY	19528	Signal	safety enhancements and upgra	ades.			Transportation		
MTIP ID	70824	1					System		
IVITIF ID	70024	<u> </u>					Management		
RTP ID									
Pł	Phase		Fund Type	Federal	Minimum	Other	Total Amount		
				Amount	Local Match	Amount			
Preliminary	engineering	2015	HSIP	\$327,842	\$27,658	\$0	\$355,500		
Constructio	n	2016	HSIP	\$1,150,142	\$97,030	\$0	\$1,247,172		
			FY 15-18 Totals	\$1,477,984	\$124,688	\$0	\$1,602,672		
		E	stimated Project Cost (YOE\$)	\$1,477,984	\$124,688	\$0	\$1,602,672		

Monday, June 05, 2017 Page 27 of 99

Current Approved Project list with Approved Amendments



LEAD AGENCY		ODO	Т						
PROJECT NAME		FFO - I-5: Interstate Bridge - Hassalo St							
Proje	ect IDs		Project Description						
ODOT KEY	17516	Pavem	ent preservation project				Roadway and bridge		
MTIP ID	70445								
RTP ID									
Ph	nase	Year	Fund Type	Federal	Minimum	Other	Total Amount		
				Amount	Local Match	Amount			
Purchase rig	ght of way	2016	State STP - Interstate (92.22)	\$110,664	\$9,336	\$0	\$120,000		
Other (expla	ain)	2017	State STP - Interstate (92.22)	\$431,893	\$36,436	\$0	\$468,329		
Constructio	n	2018	State STP - Interstate (92.22)	\$14,109,660	\$1,190,340	\$0	\$15,300,000		
Constructio	n	2018	NHPP (92.22%)	\$900,989	\$76,011	\$0	\$977,000		
			FY 15-18 Totals	\$15,553,206	\$1,312,123	\$0	\$16,865,329		
Prior Years' Totals \$88					\$74,818	\$0	\$961,671		
	Estimated Project Cost (YOE\$) \$16,440,059 \$1,386,941 \$0						\$17,827,000		

LEAD AGENCY		ODO	Т						
PROJEC	T NAME	FFO -	FFO - Sunrise Project - Industrial Way						
Proje	ect IDs		Projec	t Description			Project Type		
ODOT KEY	16602	Design	& acquire RW for extension of	Industrial Way	south to Lawnf	ield Rd	Roadway and		
MTIP ID	70455		bridge						
RTP ID									
Ph	iase	Year	Fund Type	Federal	Minimum	Other	Total Amount		
				Amount	Local Match	Amount			
Purchase right of way		2015	OTIA3	\$0	\$0	\$6,187	\$6,187		
			FY 15-18 Totals	\$0	\$0	\$6,187	\$6,187		
Prior Years' Totals				\$0	\$0	\$709,187	\$709,187		
		Е	stimated Project Cost (YOE\$)	\$0	\$0	\$715,374	\$715,374		

LEAD AGENCY		ODO	Т							
PROJECT NAME		FFO C	FFO OR99W: Tualatin River Bridge #01417S Rehab							
Proje	ect IDs		Projec	t Description			Project Type			
ODOT KEY	17521	Rehab	Bridge #01417S				Roadway and			
MTIP ID	70472									
RTP ID										
Ph	nase	Year	Fund Type	Federal	Minimum	Other	Total Amount			
				Amount	Local Match	Amount				
Construction		2015	HBRR -85% ON/OFF	\$2,502,570	\$286,430	\$0	\$2,789,000			
			FY 15-18 Totals	\$2,502,570	\$286,430	\$0	\$2,789,000			
	<u> </u>	_	Prior Years' Totals	\$301,493	\$34,507	\$0	\$336,000			
Estimated Project Cost (YOE\$) \$2,804,063 \$320,937						\$0	\$3,125,000			

Monday, June 05, 2017 Page 28 of 99

Current Approved Project list with Approved Amendments



LEAD AGENCY		ODO	Т							
PROJECT NAME		Great	Greater Portland TIM TEAM - TIM and TSMO							
Proje	ect IDs		Projec	t Description			Project Type			
ODOT KEY	20682		p & implement an Outreach/Ed	•	TSMO/TDM					
MTIP ID	71013		esponder community elected officials and agency leadership and motorists for the Traffic Incident Management (TIM) and Traffic System Management &							
RTP ID			Operations (TSMO) teams.							
Ph	ase	Year	Fund Type	Federal	Minimum	Other	Total Amount			
				Amount	Local Match	Amount				
Other (explain)		2017	STBG - STATE	\$97,874	\$11,202	\$0	\$109,076			
FY 15-18 Totals				\$97,874	\$11,202	\$0	\$109,076			
		·			-					
Estimated Project Cost (YOE\$)				\$97,874	\$11,202	\$0	\$109,076			

LEAD AGENCY		ODO	Т						
PROJECT NAME		I-205	I-205 NB: MP13.3 - Sunnybrook Exit						
Proje	ect IDs		Project Description						
ODOT KEY	19721	Add a	northbound auxiliary lane from	westbound Sur	nrise entrance r	amp to	Roads and Bridges		
MTIP ID	70844	Sunnyb	unnybrook exit ramp.						
RTP ID		1							
Ph	nase	Year	Fund Type	Federal	Minimum	Other	Total Amount		
				Amount	Local Match	Amount			
Preliminary engineering		2016	JTA	\$0	\$0	\$500,000	\$500,000		
FY 15-18 Totals				\$0	\$0	\$500,000	\$500,000		
Estimated Project Cost (YOE\$)				\$0	\$0	\$500,000	\$500,000		

LEAD AGENCY		ODOT							
PROJEC	PROJECT NAME		I-205 Pacific Hwy - Abernathy Bridge						
Proje	ect IDs		Project Type						
ODOT KEY	19204		h Premix Polymer Concrete ove	•	•	_	Roadway and		
MTIP ID	70800		09735A 09738 09738A. Inlet an ed ramp meter loops on Staffor	-		•	bridge		
RTP ID									
Ph	iase	Year	Fund Type	Federal	Minimum	Other	Total Amount		
				Amount	Local Match	Amount			
Preliminary	engineering	2015	State STP - Interstate (92.22)	\$131,060	\$11,057	\$0	\$142,117		
Preliminary	engineering	2015	Equity Bonus (92.22%)	\$625,200	\$52,744	\$0	\$677,944		
Purchase rig	ght of way	2017	State STP - Interstate (92.22)	\$4,611	\$389	\$0	\$5,000		
Construction	n	2017	ACP0 (92.22%)	\$6,455,400	\$544,600	\$0	\$7,000,000		
Construction		2017	NHPP (92.22%)	\$3,370,880	\$284,379	\$0	\$3,655,259		
FY 15-18 Totals			\$10,587,151	\$893,169	\$0	\$11,480,320			
		E	Estimated Project Cost (YOE\$)	\$10,587,151	\$893,169	\$0	\$11,480,320		

Monday, June 05, 2017 Page 29 of 99

Current Approved Project list with Approved Amendments



LEAD A	AGENCY	ODO	Т						
PROJEC	T NAME	I-205	I-205: I-84 - SE Stark/Washington Street						
Proje	ect IDs		Projec	t Description			Project Type		
ODOT KEY	19070	Design	for an auxiliary lane project				Roadway and		
MTIP ID	70783						bridge		
RTP ID									
Ph	nase	Year	Fund Type	Federal Amount	Minimum Local Match	Other Amount	Total Amount		
Preliminary	engineering	2015	State STP (M240)	\$681,099	\$77,955	\$0	\$759,054		
FY 15-18 Totals			FY 15-18 Totals	\$681,099	\$77,955	\$0	\$759,054		
							-		
		E	Estimated Project Cost (YOE\$)	\$681,099	\$77,955	\$0	\$759,054		

LEAD A	AGENCY	ODO	Т						
PROJEC	T NAME	I-205: Johnson Creek - Glenn Jackson Bridge							
Project IDs			Projec	t Description			Project Type		
ODOT KEY	18804	Pavem	ent preservation/Single lift inla	У			Roadway and		
MTIP ID	70767						bridge		
RTP ID									
Ph	iase	Year	Fund Type	Federal	Minimum	Other	Total Amount		
				Amount	Local Match	Amount			
Preliminary	engineering	2015	IM (L020)	\$557,931	\$47,069	\$0	\$605,000		
Preliminary	engineering	2015	NHPP (92.22%)	\$41,499	\$3,501	\$0	\$45,000		
Purchase rig	ght of way	2017	NHPP (92.22%)	\$55,332	\$4,668	\$0	\$60,000		
Constructio	n	2017	NHPP (92.22%)	\$11,863,056	\$1,000,809	\$0	\$12,863,865		
Constructio	Construction		State STP - Interstate (92.22)	\$291,415	\$24,585	\$0	\$316,000		
FY 15-18 Tota		FY 15-18 Totals	\$12,809,233	\$1,080,632	\$0	\$13,889,865			
						·			
		E	Estimated Project Cost (YOE\$)	\$12,809,233	\$1,080,632	\$0	\$13,889,865		

LEAD A	AGENCY	ODO	Т							
PROJEC	T NAME	I-205	I-205: Stafford Rd - OR99E							
Proje	ect IDs		Projec	t Description			Project Type			
ODOT KEY	19786		ng activities to add a third lane				Freight			
MTIP ID	70859	and OR traffic.	d OR43 and a forth lane on the Abernethy Bridge to help separate through							
RTP ID										
Ph	iase	Year	Fund Type	Federal	Minimum	Other	Total Amount			
				Amount	Local Match	Amount				
Planning		2016	NHFP (Z460) 92.22%	\$2,305,500	\$194,500	\$0	\$2,500,000			
FY 15-18 Totals				\$2,305,500	\$194,500	\$0	\$2,500,000			
		Е	Stimated Project Cost (YOE\$)	\$2,305,500	\$194,500	\$0	\$2,500,000			

Monday, June 05, 2017 Page 30 of 99

Current Approved Project list with Approved Amendments



LEAD /	AGENCY	ODO	Т						
PROJEC	CT NAME	I-405	I-405: FREMONT BRIDGE APPROACH RAMPS						
Proje	ect IDs		Projec	ct Description			Project Type		
ODOT KEY	19533	Replac	e modular joints and repair de	cks.			Roadway and		
MTIP ID	70836	1					bridge		
RTP ID									
Ph	nase	Year	Fund Type	Federal	Minimum	Other	Total Amount		
				Amount	Local Match	Amount			
Preliminary	engineering	2016	NHPP (92.22%)	\$1,890,510	\$159,490	\$0	\$2,050,000		
Constructio	n	2018	NHPP (92.22%)	\$17,660,130	\$1,489,870	\$0	\$19,150,000		
FY 15-18 Totals			FY 15-18 Totals	\$19,550,640	\$1,649,360	\$0	\$21,200,000		
Estimated Project Cost (YOE\$)			\$19,550,640	\$1,649,360	\$0	\$21,200,000			

LEAD /	AGENCY	ODO.	Т						
PROJEC	CT NAME	I-5 &	I-5 & I-205 Shared Use Paths						
Proje	Project IDs		Projec	t Description			Project Type		
ODOT KEY 19265 Repave ADA drainage and address tr			e roots with str	ucture		Bike			
MTIP ID	70804	+							
RTP ID									
Pł	nase	Year	Fund Type	Federal Amount	Minimum Local Match	Other Amount	Total Amount		
Preliminary	engineering	2015	State STP (L240)	\$134,595	\$15,405	\$0	\$150,000		
Constructio	n	2018	State STP (M240)	\$533,894	\$61,107	\$0	\$595,001		
			FY 15-18 Totals	\$668,489	\$76,512	\$0	\$745,001		
				·			-		
		Е	stimated Project Cost (YOE\$)	\$668,489	\$76,512	\$0	\$745,001		

LEAD A	AGENCY	ODO	Т					
PROJEC	CT NAME	I-5 Broadway/Weidler Interchange Improvements						
Proje	ect IDs		Projec	t Description			Project Type	
ODOT KEY	19071	Develo	p a project for future construct	ion funding			Roadway and	
MTIP ID	70784	-					bridge	
RTP ID								
Ph	nase	Year	Fund Type	Federal	Minimum	Other	Total Amount	
				Amount	Local Match	Amount		
Preliminary	engineering	2016	ACP0 (92.22%)	\$1,500,000	\$126,545	\$0	\$1,626,545	
Preliminary	engineering	2016	NHPP (92.22%)	\$2,305,500	\$194,500	\$0	\$2,500,000	
			FY 15-18 Totals	\$3,805,500	\$321,045	\$0	\$4,126,545	
						_		
		Е	Estimated Project Cost (YOE\$) \$3,805,500 \$321,045 \$0				\$4,126,545	

Monday, June 05, 2017 Page 31 of 99

Current Approved Project list with Approved Amendments



LEAD A	AGENCY	ODO	Т						
PROJECT NAME		I-5 SE	I-5 SB: Broadway - Weidler Exit Ramp						
Proje	ect IDs		Projec	t Description			Project Type		
ODOT KEY	18262	Realig	nment of ramp intersection at B	roadway			Roadway and		
MTIP ID	70607						bridge		
RTP ID									
Pł	nase	Year	Fund Type	Federal	Minimum	Other	Total Amount		
				Amount	Local Match	Amount			
Purchase rig	ght of way	2015	State STP - Interstate (92.22)	\$36,888	\$3,112	\$0	\$40,000		
Other (expl	ain)	2015	State STP (M240)	\$41,276	\$4,724	\$0	\$46,000		
Constructio	n	2015	State STP (M240)	\$1,579,944	\$180,832	\$0	\$1,760,776		
FY 15-18 Totals			FY 15-18 Totals	\$1,658,108	\$188,668	\$0	\$1,846,776		
	Prior Years' Totals			\$441,355	\$39,415	\$0	\$480,770		
		Е	Estimated Project Cost (YOE\$)	\$2,099,463	\$228,083	\$0	\$2,327,546		

LEAD /	AGENCY	ODO:	Т					
PROJEC	CT NAME	I-5/OR217: BRIDGE DECK OVERLAYS						
Proje	Project IDs		Projec	t Description			Project Type	
ODOT KEY 19535 Deck overlays bridges 18480 & 0951						Roadway and		
MTIP ID	70830	1					bridge	
RTP ID								
Ph	nase	Year	Fund Type	Federal Amount	Minimum Local Match	Other Amount	Total Amount	
Preliminary	engineering	2015	NHPP (Z001)	\$517,652	\$59,248	\$0	\$576,900	
Constructio	n	2016	NHPP (Z001)	\$2,358,104	\$269,896	\$0	\$2,628,000	
			FY 15-18 Totals	\$2,875,756	\$329,144	\$0	\$3,204,900	
		<u>'</u>					_	
		Е	stimated Project Cost (YOE\$)	\$2,875,756	\$329,144	\$0	\$3,204,900	

LEAD A	AGENCY	ODO	Т					
PROJEC	CT NAME	I-5: Bridge Deck Rehab (MP 301.00 to MP 302.00)						
Proje	ect IDs		Projec	t Description			Project Type	
ODOT KEY	18564	Deck o	verlay/joints/end panels - Bridg	ge 08583			Roads and Bridges	
MTIP ID	70754							
RTP ID								
Ph	nase	Year	Fund Type	Federal	Minimum	Other	Total Amount	
				Amount	Local Match	Amount		
Preliminary	engineering	2015	NHPP (92.22%)	\$521,642	\$44,008	\$0	\$565,650	
Constructio	n	2017	NHPP (92.22%)	\$3,485,492	\$294,048	\$0	\$3,779,540	
FY 15-18			FY 15-18 Totals	\$4,007,134	\$338,056	\$0	\$4,345,190	
		E	stimated Project Cost (YOE\$)	\$4,007,134	\$338,056	\$0	\$4,345,190	

Monday, June 05, 2017 Page 32 of 99

Current Approved Project list with Approved Amendments




LEAD A	AGENCY	ODO	Т					
PROJECT NAME		I-5: Interstate BR (NB) Trunnion Shaft Replacement						
Proje	ect IDs		Projec	t Description			Project Type	
ODOT KEY	19651	Replac	e trunnion shaft; bridge #01377	7A. ODOT is lead	d on project wit	h WSDOT	Roads and Bridges	
MTIP ID	70832	paying	50% of total.					
RTP ID								
Ph	nase	Year	Fund Type	Federal	Minimum	Other	Total Amount	
				Amount	Local Match	Amount		
Preliminary	engineering	2015	OTHER	\$0	\$0	\$669,000	\$669,000	
Preliminary	engineering	2015	NHPP (Z001)	\$627,213	\$71,787	\$0	\$699,000	
			FY 15-18 Totals	\$627,213	\$71,787	\$669,000	\$1,368,000	
	-	E	Estimated Project Cost (YOE\$)	\$627,213	\$71,787	\$669,000	\$1,368,000	

LEAD /	AGENCY	ODO	Т						
PROJEC	CT NAME	I-5: Lo	I-5: Lower Boones Ferry Ramps and SB Aux Lane to I-205						
Proje	ect IDs		Projec	t Description			Project Type		
ODOT KEY	18836	Auxilla	ry lane between SB exit ramp a	nd SB entrance	ramp		Roadway and		
MTIP ID	70777						bridge		
RTP ID									
Ph	nase	Year	Fund Type	Federal Amount	Minimum Local Match	Other Amount	Total Amount		
Constructio	n	2017	NHPP (92.22%)	\$11,988,600	\$1,011,400	\$0	\$13,000,000		
Constructio	n	2017	State STP - Interstate (92.22)	\$5,192,175	\$438,030	\$0	\$5,630,205		
			FY 15-18 Totals	\$17,180,775	\$1,449,430	\$0	\$18,630,205		
	<u> </u>	_	Prior Years' Totals	\$1,844,400	\$155,600	\$0	\$2,000,000		
		E	Estimated Project Cost (YOE\$)	\$19,025,175	\$1,605,030	\$0	\$20,630,205		

LEAD A	AGENCY	ODO	Т					
PROJEC	CT NAME	I-5: MARQUAM BR ELECTRIC & LIGHTING SYSTEM REPLACE						
Proje	ect IDs		Projec	t Description			Project Type	
ODOT KEY	19652	Replac	e electrical & lighting system; b			Roadway and		
MTIP ID	70833	1					bridge	
RTP ID								
Ph	nase	Year	Fund Type	Federal	Minimum	Other	Total Amount	
				Amount	Local Match	Amount		
Preliminary	engineering	2016	NHPP (92.22%)	\$224,602	\$18,948	\$0	\$243,550	
Constructio	n	2018	NHPP (Z001)	\$1,439,741	\$164,785	\$0	\$1,604,526	
FY 15-			FY 15-18 Totals	\$1,664,343	\$183,733	\$0	\$1,848,076	
		E	Estimated Project Cost (YOE\$) \$1,664,343 \$183,733				\$1,848,076	

Monday, June 05, 2017 Page 33 of 99





LEAD A	AGENCY	ODO	Т						
PROJEC	T NAME	I-5: N	I-5: MP 303.27 - MP 308.63						
Proje	ect IDs		Projec	t Description			Project Type		
ODOT KEY	20430		variable speed advisory signs of	n I-5 northboun	d and southbo	und from the	Other		
MTIP ID	70972	Fremor	nt Bridge to Marine Drive						
RTP ID									
Ph	nase	Year	Fund Type	Federal Amount	Minimum Local Match	Other Amount	Total Amount		
Preliminary	engineering	2017	HSIP (100%)	\$1,386,500	\$0	\$0	\$1,386,500		
E,			FY 15-18 Totals	\$1,386,500	\$0	\$0	\$1,386,500		
		E	stimated Project Cost (YOE\$)	\$1,386,500	\$0	\$0	\$1,386,500		

LEAD A	AGENCY	ODO	Т						
PROJEC	CT NAME	I-5: N	I-5: N Denver Ave NB Tunnel Illumination						
Proje	ect IDs		Projec	t Description			Project Type		
ODOT KEY	18760	Ilumina	ation upgrades				Roadway and		
MTIP ID	70759	1					bridge		
RTP ID									
Ph	nase	Year	Fund Type	Federal Amount	Minimum Local Match	Other Amount	Total Amount		
Preliminary	engineering	2016	State STP (M240)	\$69,165	\$7,916	\$0	\$77,081		
Constructio	n	2018	State STP (M240)	\$226,861	\$25,965	\$0	\$252,826		
FY 15-18 Totals			\$296,026	\$33,881	\$0	\$329,907			
		E	stimated Project Cost (YOE\$)	\$296,026	\$33,881	\$0	\$329,907		

LEAD /	AGENCY	ODO.	Γ						
PROJEC	CT NAME	I-84 AND I-205 BARRIER INSTALLATION							
Proje	ect IDs		Projec	t Description			Project Type		
ODOT KEY	19691	Install	median barriers on I-84 and I-2	Roads and Bridges					
MTIP ID	70839								
RTP ID									
Ph	nase	Year	Fund Type	Federal	Minimum	Other	Total Amount		
				Amount	Local Match	Amount			
Preliminary	engineering	2016	ACP0 (92.22%)	\$553,320	\$46,680	\$0	\$600,000		
Preliminary	engineering	2016	HSIP (100%)	\$100,000	\$0	\$0	\$100,000		
Constructio	n	2016	ACP0 (92.22%)	\$4,611,000	\$389,000	\$0	\$5,000,000		
			FY 15-18 Totals	\$5,264,320	\$435,680	\$0	\$5,700,000		
Esti			stimated Project Cost (YOE\$)	\$5,264,320	\$435,680	\$0	\$5,700,000		

Monday, June 05, 2017 Page 34 of 99

Current Approved Project list with Approved Amendments



LEAD A	AGENCY	ODO	Т						
PROJEC	TNAME	I-84 J	I-84 Jordan Rd - Multnomah Falls						
Proje	ect IDs		Projec	ct Description			Project Type		
ODOT KEY	18802	Pavem	ent preservation. Single lift inla	ау			Roadway and		
MTIP ID	70787						bridge		
RTP ID									
Ph	ase	Year	Fund Type	Federal Amount	Minimum Local Match	Other Amount	Total Amount		
Construction	n	2016	IM (L010)	\$12,121,397	\$1,022,603	\$0	\$13,144,000		
			FY 15-18 Totals	\$12,121,397	\$1,022,603	\$0	\$13,144,000		
			Prior Years' Totals	\$1,019,953	\$86,047	\$0	\$1,106,000		
		E	stimated Project Cost (YOE\$)	\$13,141,350	\$1,108,650	\$0	\$14,250,000		

LEAD A	AGENCY		ODOT						
PROJEC	T NAME	I-84/I-5: BANFIELD INTERCHANGE DECK OVERLAY & BRIDGE RAIL RETROFIT							
Proje	ect IDs		Projec	t Description			Project Type		
ODOT KEY	19531	Concre	ete deck overlay & bridge rail re	trofit; br #0858	8A & 08588C		Roadway and		
MTIP ID	70835						bridge		
RTP ID									
Ph	nase	Year	Fund Type	Federal Amount	Minimum Local Match	Other Amount	Total Amount		
Preliminary	engineering	2016	NHPP (92.22%)	\$1,018,109	\$85,891	\$0	\$1,104,000		
Construction	n	2018	NHPP (92.22%)	\$6,939,555	\$585,445	\$0	\$7,525,000		
FY 15-18 Totals			\$7,957,664	\$671,336	\$0	\$8,629,000			
		<u>'</u>		_					
		E	stimated Project Cost (YOE\$)	\$7,957,664	\$671,336	\$0	\$8,629,000		

LEAD A	LEAD AGENCY		ODOT							
PROJEC	T NAME	I-84: Graham Road Bridge Replacements								
Proje	ect IDs		Project Description							
ODOT KEY	19763	Replac	e bridges #07046 & 07046A				Roads and Bridges			
MTIP ID	70858									
RTP ID										
Ph	nase	Year	Fund Type	Federal	Minimum	Other	Total Amount			
				Amount	Local Match	Amount				
Preliminary	engineering	2016	NHPP (92.22%)	\$2,766,600	\$233,400	\$0	\$3,000,000			
Preliminary	engineering	2016	JTA	\$0	\$0	\$400,000	\$400,000			
Constructio	n	2018	NHFP (Z460) 92.22%	\$7,838,700	\$661,300	\$0	\$8,500,000			
Constructio	n	2018	JTA	\$0	\$0	\$3,494,714	\$3,494,714			
FY 15-18 Totals			\$10,605,300	\$894,700	\$3,894,714	\$15,394,714				
	<u> </u>									
	Estimated Project Cost (YOE\$)				\$894,700	\$3,894,714	\$15,394,714			

Monday, June 05, 2017 Page 35 of 99

Current Approved Project list with Approved Amendments



LEAD /	AGENCY	ODO.	Т							
PROJEC	CT NAME	ITS No	ITS Network Equipment							
Proje	ect IDs		Projec	t Description			Project Type			
ODOT KEY	17458	Upgrad	les to Intelligent Transportatior	n Systems (ITS)	network equipr	ment at	Transportation			
MTIP ID	70410	various	locations.				System Management			
RTP ID							Operations			
Ph	nase	Year	Fund Type	Federal	Minimum	Other	Total Amount			
				Amount	Local Match	Amount				
Other (expla	ain)	2016	STP	\$5,000	\$572	\$0	\$5,572			
Other (expla	ain)	2016	CMAQ	\$60,000	\$6,867	\$0	\$66,867			
FY 15-18 Totals				\$65,000	\$7,439	\$0	\$72,439			
Estimated Project Cost (YOE\$)				\$65,000	\$7,439	\$0	\$72,439			

LEAD A	AGENCY	ODO	Т						
PROJEC	T NAME	OR 23	OR 213 (82nd Ave): Sandy Blvd						
Proje	ect IDs		Projec	t Description			Project Type		
ODOT KEY	17707	Improv	e Intersection Include Advance	Signal Head/Co	ountdown Ped :	Signals & Imp	Pedestrian		
MTIP ID	70560	Signing	ning						
RTP ID									
Ph	nase	Year	Fund Type	Federal	Minimum	Other	Total Amount		
				Amount	Local Match	Amount			
Construction	n	2015	HSIP	\$698,056	\$58,890	\$0	\$756,946		
FY 15-18 Tota			FY 15-18 Totals	\$698,056	\$58,890	\$0	\$756,946		
		_	Prior Years' Totals	\$375,335	\$31,665	\$0	\$407,000		
		E	stimated Project Cost (YOE\$)	\$1,073,391	\$90,555	\$0	\$1,163,946		

LEAD A	AGENCY	ODO	Т						
PROJEC	T NAME	OR 23	OR 213 (82nd Ave): SE Duke Street						
Proje	ect IDs		Projec	t Description			Project Type		
ODOT KEY	17708		ve Intersection Signal Upgrade/	Ped & Sidewalk	Improvements	/Install Bus	Roadway and		
MTIP ID	70561	Pull Ou	ι				bridge		
RTP ID									
Ph	nase	Year	Fund Type	Federal	Minimum	Other	Total Amount		
				Amount	Local Match	Amount			
Purchase rig	ght of way	2015	HSIP	\$165,996	\$14,004	\$0	\$180,000		
Other (expla	ain)	2015	HSIP	\$15,309	\$1,292	\$0	\$16,601		
Constructio	n	2015	BIKEWAYS	\$0	\$0	\$15,300	\$15,300		
Constructio	n	2015	HSIP	\$688,053	\$58,047	\$0	\$746,100		
FY 15-18 Totals				\$869,358	\$73,343	\$15,300	\$958,001		
	Prior Years' Totals				\$21,006	\$0	\$270,000		
	Estimated Project Cost (YOE\$)				\$94,349	\$15,300	\$1,228,001		

Monday, June 05, 2017 Page 36 of 99

Current Approved Project list with Approved Amendments



LEAD /	AGENCY	ODO	Т						
PROJEC	PROJECT NAME		OR10: SW 103rd/SW Western Ave						
Proje	Project IDs		Projec	t Description			Project Type		
ODOT KEY	17706	Install	Traffic Separators/Ped Improve	Pedestrian					
MTIP ID	70559								
RTP ID									
Ph	iase	Year	Fund Type	Federal	Minimum	Other	Total Amount		
				Amount	Local Match	Amount			
Constructio	n	2015	BIKEWAYS	\$12,870	\$0	\$0	\$12,870		
Constructio	n	2015	HSIP	\$383,755	\$32,375	\$0	\$416,130		
			FY 15-18 Totals	\$396,625	\$32,375	\$0	\$429,000		
Est			stimated Project Cost (YOE\$)	\$396,625	\$32,375	\$0	\$429,000		

LEAD /	AGENCY	ODO	Т						
PROJEC	CT NAME	OR141 (SW Hall Blvd): Scholls Ferry Rd - Hemlock St							
Proje	ect IDs		Projec	t Description			Project Type		
ODOT KEY	19267	ADA R	amps				Pedestrian		
MTIP ID	70806								
RTP ID									
Ph	nase	Year	Fund Type	Federal	Minimum	Other	Total Amount		
				Amount	Local Match	Amount			
Preliminary	engineering	2015	State STP (M240)	\$278,163	\$31,837	\$0	\$310,000		
Purchase rig	ght of way	2017	State STP (M240)	\$134,595	\$15,405	\$0	\$150,000		
Constructio	n	2018	State STP (M240)	\$113,694	\$13,013	\$0	\$126,707		
FY 15-18 Totals			\$526,452	\$60,255	\$0	\$586,707			
				·			_		
	Estimated Project Cost (YOE\$)				\$60,255	\$0	\$586,707		

LEAD A	AGENCY	ODO	Т					
PROJEC	T NAME	OR212/214 Sunrise Corridor: 122nd Ave - 172nd Ave						
Proje	ect IDs		Projec	t Description			Project Type	
ODOT KEY	19719	Fundin	g for RW protective purchases				Roadway and	
MTIP ID	70846	-					bridge	
RTP ID								
Ph	iase	Year	Fund Type	Federal	Minimum	Other	Total Amount	
				Amount	Local Match	Amount		
Preliminary	engineering	2016	JTA	\$0	\$0	\$5,000,000	\$5,000,000	
			FY 15-18 Totals	\$0	\$0	\$5,000,000	\$5,000,000	
		E	stimated Project Cost (YOE\$)	\$0	\$0	\$5,000,000	\$5,000,000	

Monday, June 05, 2017 Page 37 of 99

Current Approved Project list with Approved Amendments

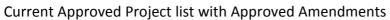


LEAD A	AGENCY	ODO	Т						
PROJEC	T NAME	OR21	OR212: Rock Creek @ Richey Rd						
Proje	Project IDs		Projec	t Description			Project Type		
ODOT KEY	19355	Pavem	ent Preservation				Roadway and		
MTIP ID	70807						bridge		
RTP ID									
Ph	nase	Year	Fund Type	Federal Amount	Minimum Local Match	Other Amount	Total Amount		
Preliminary	engineering	2016	NHPP (Z001)	\$448,650	\$51,350	\$0	\$500,000		
FY 15-18 Totals			FY 15-18 Totals	\$448,650	\$51,350	\$0	\$500,000		
		E	stimated Project Cost (YOE\$)	\$448,650	\$51,350	\$0	\$500,000		

LEAD /	AGENCY	ODO:	Т							
PROJEC	CT NAME	OR21	OR212: SE Richey Rd - US26							
Proje	Project IDs		Projec	t Description			Project Type			
ODOT KEY	18772	3R Pav	ement preservation				Roadway and			
MTIP ID	70761						bridge			
RTP ID										
Ph	nase	Year	Fund Type	Federal	Minimum	Other	Total Amount			
				Amount	Local Match	Amount				
Preliminary	engineering	2015	NHPP (Z001)	\$241,374	\$27,626	\$0	\$269,000			
Purchase rig	ght of way	2017	NHPP (Z001)	\$143,568	\$16,432	\$0	\$160,000			
Constructio	n	2018	NHPP (Z001)	\$2,007,260	\$229,740	\$0	\$2,237,000			
FY 1		FY 15-18 Totals	\$2,392,202	\$273,798	\$0	\$2,666,000				
		<u>'</u>		·			-			
	Estimated Project Cost (YOE\$)				\$273,798	\$0	\$2,666,000			

LEAD A	LEAD AGENCY		Т						
PROJEC	CT NAME	OR21	OR212: UPRR Structure - Rock Creek						
Proje	ect IDs		Projec	t Description			Project Type		
ODOT KEY	19356	Pavem	ent Preservation	Roadway and					
MTIP ID	70808	1					bridge		
RTP ID									
Ph	nase	Year	Fund Type	Federal	Minimum	Other	Total Amount		
				Amount	Local Match	Amount			
Preliminary	engineering	2016	NHS	\$131,006	\$14,994	\$0	\$146,000		
Preliminary	engineering	2016	NHPP (Z001)	\$672,975	\$77,025	\$0	\$750,000		
FY 15-18 To			FY 15-18 Totals	\$803,981	\$92,019	\$0	\$896,000		
	Estimated Project Cost (YOE\$)				\$92,019	\$0	\$896,000		

Monday, June 05, 2017 Page 38 of 99





LEAD A	AGENCY	ODO	Т						
PROJEC	CT NAME	OR213 Operational Improvements							
Proje	ect IDs		Projec	t Description			Project Type		
ODOT KEY	18757		amps signal replacement audib	•	•	rainage at	Roadway and		
MTIP ID	70756	the inte	ersections of Foster Rd. Woodst	ock Blvd and Fl	avel St.		bridge		
RTP ID									
Ph	nase	Year	Fund Type	Federal	Minimum	Other	Total Amount		
				Amount	Local Match	Amount			
Preliminary	engineering	2015	State STP (M240)	\$945,754	\$108,246	\$0	\$1,054,000		
Purchase rig	ght of way	2016	ACP0 - Advance CN	\$315,330	\$36,091	\$0	\$351,421		
Purchase rig	ght of way	2016	State STP (M240)	\$199,025	\$22,779	\$0	\$221,804		
Purchase rig	ght of way	2016	Equity B (LZ2E)	\$24,025	\$2,750	\$0	\$26,775		
Other (expla	ain)	2016	NHPP (Z001)	\$57,427	\$6,573	\$0	\$64,000		
Construction	Construction 2		State STP (M240)	\$2,279,142	\$260,858	\$0	\$2,540,000		
FY 15-18 Totals			\$3,820,703	\$437,297	\$0	\$4,258,000			
	Estimated Project Cost (YOE\$)				\$437,297	\$0	\$4,258,000		

LEAD A	AGENCY	ODO <sup>-</sup>	Τ						
PROJEC	CT NAME	OR21	OR213: Intersection Improvements Couch - Division						
Proje	ect IDs		Projec	t Description			Project Type		
ODOT KEY	16150	Interse	ction/signal upgrade; access m	anagement; ins	tall median cur	bs on Stark	Roadway and		
MTIP ID	70380	and Wa	shington				bridge		
RTP ID									
Ph	nase	Year	Fund Type	Federal	Minimum	Other	Total Amount		
				Amount	Local Match	Amount			
Other (expla	ain)	2015	HSIP	\$153,283	\$12,931	\$0	\$166,214		
Constructio	n	2015	State STP (M240)	\$2,291,976	\$262,327	\$5,500	\$2,559,803		
Constructio	n	2015	HSIP	\$2,169,879	\$183,059	\$0	\$2,352,938		
FY 15-18 Totals				\$4,615,138	\$458,317	\$5,500	\$5,078,955		
Prior Ye			Prior Years' Totals	\$2,490,287	\$224,427	\$0	\$2,714,714		
		Е	stimated Project Cost (YOE\$)	\$7,105,425	\$682,744	\$5,500	\$7,793,669		

Monday, June 05, 2017 Page 39 of 99

Current Approved Project list with Approved Amendments



LEAD /	AGENCY	ODO	Т						
PROJEC	CT NAME	OR213: King Rd - Mt Scott Creek Bridge and ADA Ramps							
Proje	ect IDs		Projec	t Description			Project Type		
ODOT KEY	19141	Constr	ruct ADA Ramps	Pedestrian					
MTIP ID	70794								
RTP ID									
Ph	nase	Year	Fund Type	Federal	Minimum	Other	Total Amount		
				Amount	Local Match	Amount			
Purchase rig	ght of way	2015	State STP (M240)	\$476,466	\$54,534	\$0	\$531,000		
Preliminary	engineering	2015	State STP (M240)	\$179,460	\$20,540	\$0	\$200,000		
Preliminary	engineering	2015	BIKEWAYS	\$0	\$0	\$100,000	\$100,000		
Constructio	n	2016	State STP (M240)	\$538,380	\$61,620	\$0	\$600,000		
	FY 15-18 Totals			\$1,194,306	\$136,694	\$100,000	\$1,431,000		
	Estimated Project Cost (YOE\$)				\$136,694	\$100,000	\$1,431,000		

LEAD /	AGENCY	ODO	Т							
PROJEC	T NAME	OR21	OR213: SE Lindy St - SE King Rd							
Proje	ect IDs		Projec	t Description			Project Type			
ODOT KEY	18779	3R Pav	ement Preservation				Roadway and			
MTIP ID	70709						bridge			
RTP ID		1								
Ph	nase	Year	Fund Type	Federal	Minimum	Other	Total Amount			
				Amount	Local Match	Amount				
Purchase rig	ght of way	2016	BIKEWAYS	\$0	\$0	\$527,335	\$527,335			
Purchase rig	ght of way	2016	State STP (M240)	\$297,006	\$33,994	\$0	\$331,000			
Purchase rig	ght of way	2016	NHPP (Z001)	\$532,996	\$61,004	\$0	\$594,000			
Constructio	n	2017	State STP (M240)	\$412,758	\$47,242	\$0	\$460,000			
Constructio	Construction		NHPP (Z001)	\$1,413,248	\$161,753	\$0	\$1,575,001			
FY 15-18 Totals			\$2,656,008	\$303,993	\$527,335	\$3,487,336				
	Prior Years' Totals			\$269,190	\$30,810	\$0	\$300,000			
	-	E	stimated Project Cost (YOE\$)	\$2,925,198	\$334,803	\$527,335	\$3,787,336			

LEAD A	AGENCY	ODO	Т						
PROJEC	T NAME	OR21	OR217 at Greenburg Rd						
Proje	ect IDs		Projec	t Description			Project Type		
ODOT KEY	19905	Develo	p an ASCE 38-02 Quality Level I	3 demonstration	n site. The work	will include	Roadway and		
MTIP ID	70861		designation 3D Quality level des GPR) or similar equipment and 3	•	_		bridge		
RTP ID		use in I		J	•				
Ph	iase	Year	Fund Type	Federal Amount	Minimum Local Match	Other Amount	Total Amount		
Other (expla	ain)	2016	HPSB (5L2E) 100%	\$41,431	\$0	\$0	\$41,431		
FY 15-18 Totals				\$41,431	\$0	\$0	\$41,431		
						_			
			Estimated Project Cost (YOE\$) \$41,431 \$0 \$0 \$41				\$41,431		

Monday, June 05, 2017 Page 40 of 99

Current Approved Project list with Approved Amendments



LEAD A	AGENCY	ODO	Т							
PROJEC	CT NAME	OR21	OR217/OR224: Bridge Rail Retrofit							
Proje	ect IDs		Projec	t Description			Project Type			
ODOT KEY	19918	Bridge	rail retrofit bridges 16134 1614	13 09623			Roadway and			
MTIP ID	70867	-					bridge			
RTP ID										
Ph	nase	Year	Fund Type	Federal	Minimum	Other	Total Amount			
				Amount	Local Match	Amount				
Preliminary	engineering	2017	State STP (M240)	\$291,623	\$33,378	\$0	\$325,001			
Constructio	n	2018	State STP (M240)	\$1,459,907	\$167,093	\$0	\$1,627,000			
	FY 15-18 Tota			\$1,751,530	\$200,471	\$0	\$1,952,001			
Estimated Pr			stimated Project Cost (YOE\$)	\$1,751,530	\$200,471	\$0	\$1,952,001			

LEAD /	AGENCY	ODO	Т					
PROJEC	CT NAME	OR217: SW Allen Blvd & SW Denny Rd Intrchgs						
Proje	Project IDs		Projec	t Description			Project Type	
ODOT KEY	18761	Ilumin	ation upgrades				Roadway and	
MTIP ID	70760	-					bridge	
RTP ID								
Ph	nase	Year	Fund Type	Federal	Minimum	Other	Total Amount	
				Amount	Local Match	Amount		
Preliminary	engineering	2015	State STP (M240)	\$43,070	\$4,930	\$0	\$48,000	
Constructio	n	2018	State STP (M240)	\$140,876	\$16,124	\$0	\$157,000	
FY 15-18 Totals			FY 15-18 Totals	\$183,946	\$21,054	\$0	\$205,000	
							-	
		E	Estimated Project Cost (YOE\$)	\$183,946	\$21,054	\$0	\$205,000	

LEAD A	AGENCY	ODO	Т					
PROJEC	CT NAME	OR224 (Milwaukie Expressway): SE Rusk Rd - I-205						
Proje	ect IDs		Projec	t Description			Project Type	
ODOT KEY	19720	Add a	westbound lane and improve th	ne signals			Roads and Bridges	
MTIP ID	70845							
RTP ID								
Ph	nase	Year	Fund Type	Federal	Minimum	Other	Total Amount	
				Amount	Local Match	Amount		
Preliminary	engineering	2016	JTA	\$0	\$0	\$1,500,000	\$1,500,000	
			FY 15-18 Totals	\$0	\$0	\$1,500,000	\$1,500,000	
				·				
		Е	stimated Project Cost (YOE\$)	\$0	\$0	\$1,500,000	\$1,500,000	

Monday, June 05, 2017 Page 41 of 99

Current Approved Project list with Approved Amendments



LEAD A	AGENCY	ODO	Т						
PROJEC	CT NAME	OR224/OR212 Corridor ITS							
Proje	ect IDs		Projec	t Description			Project Type		
ODOT KEY	19099	Design	ITS System				Transportation		
MTIP ID	70785	1					System		
WITTE ID	70763						Management		
RTP ID							Operations		
Pł	nase	Year	Fund Type	Federal	Minimum	Other	Total Amount		
				Amount	Local Match	Amount			
Preliminary	engineering	2015	Equity B (LZ2E)	\$134,595	\$15,405	\$0	\$150,000		
Constructio	n	2017	State STP (M240)	\$134,595	\$15,405	\$0	\$150,000		
Constructio	n	2017	ACP0 - Advance CN	\$628,110	\$71,890	\$0	\$700,000		
FY 15-18 Totals			\$897,300	\$102,700	\$0	\$1,000,000			
	Estimated Project Cost (YOE\$)				\$102,700	\$0	\$1,000,000		

LEAD A	AGENCY	ODO	Т						
PROJEC	CT NAME	OR22	OR224: BRIDGE DECK OVERLAYS						
Proje	Project IDs		Project Description						
ODOT KEY	19534	Deck o	verlays bridges 09554 & 09719		Roadway and				
MTIP ID	70829	1					bridge		
RTP ID									
Ph	nase	Year	Fund Type	Federal	Minimum	Other	Total Amount		
				Amount	Local Match	Amount			
Preliminary	engineering	2015	STATE-GEN	\$0	\$0	\$1,778	\$1,778		
FY 15-18 Total			FY 15-18 Totals	\$0	\$0	\$1,778	\$1,778		
		<u>'</u>		·					
		Е	Stimated Project Cost (YOE\$)	\$0	\$0	\$1,778	\$1,778		

LEAD A	AGENCY	ODO	Т							
PROJEC	CT NAME	OR8 a	OR8 at OR219 (Hillsboro)							
Proje	ect IDs		Projec	t Description			Project Type			
ODOT KEY 18791 Systematic safety improvements						Roadway and				
MTIP ID	70764	1					bridge			
RTP ID										
Ph	nase	Year	Fund Type	Federal	Minimum	Other	Total Amount			
				Amount	Local Match	Amount				
Preliminary	engineering	2016	HSIP	\$138,330	\$11,670	\$0	\$150,000			
Constructio	n	2018	HSIP	\$322,770	\$27,230	\$0	\$350,000			
			FY 15-18 Totals	\$461,100	\$38,900	\$0	\$500,000			
		E	stimated Project Cost (YOE\$)	\$461,100	\$38,900	\$0	\$500,000			

Monday, June 05, 2017 Page 42 of 99

Current Approved Project list with Approved Amendments



LEAD /	AGENCY	ODO.	Τ							
PROJECT NAME		OR8 a	OR8 at SE 44th and SE 45th Ave							
Proje	ect IDs		Projec	t Description			Project Type			
ODOT KEY	18793	Pedest	rian Safety Enhancements				Roadway and			
MTIP ID	70765	1					bridge			
RTP ID										
Ph	nase	Year	Fund Type	Federal	Minimum	Other	Total Amount			
				Amount	Local Match	Amount				
Preliminary	engineering	2016	HSIP	\$108,359	\$9,142	\$0	\$117,501			
Purchase rig	ght of way	2017	HSIP	\$10,605	\$895	\$0	\$11,500			
Constructio	n	2018	HSIP	\$345,825	\$29,175	\$0	\$375,000			
			FY 15-18 Totals	\$464,789	\$39,212	\$0	\$504,001			
Estimated Project Cost (YOE\$)			\$464,789	\$39,212	\$0	\$504,001				

LEAD A	AGENCY	ODO	Т					
PROJEC	CT NAME	OR8 Corridor Safety and Access to Transit						
Proje	ect IDs		Projec	t Description			Project Type	
ODOT KEY	18839	Improv	e safety active transportation a	access and trans	sit operations		Pedestrian	
MTIP ID	70780							
RTP ID								
Ph	nase	Year	Fund Type	Federal	Minimum	Other	Total Amount	
				Amount	Local Match	Amount		
Preliminary	engineering	2016	State STP (M240)	\$289,648	\$33,152	\$0	\$322,800	
Purchase rig	ght of way	2017	State STP (M240)	\$206,379	\$23,621	\$0	\$230,000	
Constructio	n	2018	State STP (M240)	\$952,215	\$108,985	\$0	\$1,061,200	
Constructio	n	2018	OTHER	\$0	\$0	\$230,000	\$230,000	
FY 15-18 T		FY 15-18 Totals	\$1,448,242	\$165,758	\$230,000	\$1,844,000		
		E	stimated Project Cost (YOE\$)	\$1,448,242	\$165,758	\$230,000	\$1,844,000	

LEAD AGENCY		ODO.	Т	ODOT							
PROJECT NAME		OR8 Operational Improvements									
Proje	ect IDs		Projec	t Description			Project Type				
ODOT KEY	18758	Signal	upgrades	Roadway and							
MTIP ID	70757	+					bridge				
RTP ID		1									
Pł	nase	Year	Fund Type	Federal	Minimum	Other	Total Amount				
				Amount	Local Match	Amount					
Preliminary	engineering	2015	State STP (M240)	\$148,055	\$16,946	\$0	\$165,001				
Purchase rig	ght of way	2016	State STP (M240)	\$121,136	\$13,865	\$0	\$135,001				
Constructio	n	2018	State STP (M240)	\$595,807	\$68,193	\$0	\$664,000				
FY 15-18 Totals			\$864,998	\$99,004	\$0	\$964,002					
		E	stimated Project Cost (YOE\$)	\$864,998	\$99,004	\$0	\$964,002				

Monday, June 05, 2017 Page 43 of 99

Current Approved Project list with Approved Amendments



LEAD A	AGENCY	ODO	Т						
PROJEC	T NAME	OR8:	OR8: Minter Bridge Rd - SW 331st Ave SEC						
Proje	ect IDs		Projec	t Description			Project Type		
ODOT KEY	15044	Paving					Roadway and		
MTIP ID	70363						bridge		
RTP ID									
Ph	iase	Year	Fund Type	Federal	Minimum	Other	Total Amount		
				Amount	Local Match	Amount			
Other (expla	ain)	2015	OTHER	\$0	\$0	\$375,000	\$375,000		
FY 15-18 To			FY 15-18 Totals	\$0	\$0	\$375,000	\$375,000		
			Prior Years' Totals	\$9,127,605	\$1,038,250	\$5,435,357	\$15,601,212		
		Е	Estimated Project Cost (YOE\$)	\$9,127,605	\$1,038,250	\$5,810,357	\$15,976,212		

LEAD /	AGENCY	ODO.	Т							
PROJEC	PROJECT NAME		OR8: N 10th Ave (Cornelius) - SW 110th Ave (Beaverton)							
Proje	Project IDs		Projec	t Description			Project Type			
ODOT KEY	18794	System	natic safety improvements				Roadway and			
MTIP ID	70766						bridge			
RTP ID										
Ph	nase	Year	Fund Type	Federal	Minimum	Other	Total Amount			
				Amount	Local Match	Amount				
Preliminary	engineering	2016	HSIP	\$403,463	\$34,038	\$0	\$437,501			
Constructio	n	2018	HSIP	\$1,325,663	\$111,838	\$0	\$1,437,501			
Constructio	n	2018	State STP (M240)	\$333,796	\$38,204	\$0	\$372,000			
			FY 15-18 Totals	\$2,062,922	\$184,080	\$0	\$2,247,002			
				·						
			stimated Project Cost (YOE\$)	\$2,062,922	\$184,080	\$0	\$2,247,002			

LEAD A	AGENCY	ODO	Т							
PROJEC	CT NAME	OR8:	OR8: SW 185TH Ave Sec							
Proje	ect IDs		Projec	t Description			Project Type			
ODOT KEY	17704	Install	traffic separators remove slip la	ne and rebuild	signal.		Roadway and			
MTIP ID	70474	1					bridge			
RTP ID										
Ph	nase	Year	Fund Type	Federal	Minimum	Other	Total Amount			
				Amount	Local Match	Amount				
Constructio	n	2015	STATE-GEN	\$0	\$0	\$6,000	\$6,000			
Constructio	n	2015	OTHER	\$0	\$0	\$500,000	\$500,000			
Constructio	n	2015	HSIP	\$2,939,587	\$247,994	\$0	\$3,187,581			
			FY 15-18 Totals	\$2,939,587	\$247,994	\$506,000	\$3,693,581			
	Prior Years' Totals			\$1,156,825	\$97,593	\$0	\$1,254,418			
		Е	stimated Project Cost (YOE\$)	\$4,096,412	\$345,587	\$506,000	\$4,947,999			

Monday, June 05, 2017 Page 44 of 99

Current Approved Project list with Approved Amendments



LEAD A	AGENCY	ODO	Т							
PROJEC	T NAME	OR99: WILLAMETTE RIVER (STEEL BRIDGE) LIFT SPAN								
Proje	Project IDs		Projec	t Description			Project Type			
ODOT KEY	19636	To pay	ODOT's share of Railroad proje	Roadway and						
MTIP ID	70831						bridge			
RTP ID										
Ph	nase	Year	Fund Type	Federal	Minimum	Other	Total Amount			
				Amount	Local Match	Amount				
Construction	n	2015	STATE-GEN	\$0	\$0	\$3,211,580	\$3,211,580			
FY			FY 15-18 Totals	\$0	\$0	\$3,211,580	\$3,211,580			
		E	Estimated Project Cost (YOE\$)	\$0	\$0	\$3,211,580	\$3,211,580			

LEAD A	AGENCY	ODO	Т					
PROJEC	CT NAME	OR99E Railroad Tunnel Illumination and ITS						
Proje	ect IDs		Projec	t Description			Project Type	
ODOT KEY	18759	Ilumina	ation upgrades and queue warr	ning ITS.			Roadway and	
MTIP ID	70758	-					bridge	
RTP ID								
Ph	nase	Year	Fund Type	Federal Amount	Minimum Local Match	Other Amount	Total Amount	
Preliminary	engineering	2016	State STP (M240)	\$406,477	\$46,523	\$0	\$453,000	
Constructio	n	2018	State STP (M240)	\$1,334,285	\$152,715	\$0	\$1,487,000	
FY 15-18 Totals			\$1,740,762	\$199,238	\$0	\$1,940,000		
		E	stimated Project Cost (YOE\$)	\$1,740,762	\$199,238	\$0	\$1,940,000	

LEAD A	AGENCY	ODO:	Т						
PROJEC	CT NAME	OR99	OR99E: Crystal Springs Creek Bridge Replacement						
Proje	ect IDs		Projec	t Description			Project Type		
ODOT KEY 19442 Replace Bridge #02060						Roadway and			
MTIP ID	70810	1					bridge		
RTP ID		1							
Pł	nase	Year	Fund Type	Federal	Minimum	Other	Total Amount		
				Amount	Local Match	Amount			
Preliminary	engineering	2015	Bridge Pgm (L1CE)	\$2,745	\$314	\$0	\$3,059		
Preliminary	engineering	2015	NHPP (Z001)	\$36,769	\$4,208	\$0	\$40,977		
FY			FY 15-18 Totals	\$39,514	\$4,522	\$0	\$44,036		
		Е	stimated Project Cost (YOE\$)	\$39,514	\$4,522	\$0	\$44,036		

Monday, June 05, 2017 Page 45 of 99

Current Approved Project list with Approved Amendments



LEAD A	AGENCY	ODO	Т						
PROJEC	T NAME	OR99	OR99E: Kellogg Creek						
Proje	Project IDs		Projec	t Description			Project Type		
ODOT KEY	19402	Design	for culvert replacement				Roadway and		
MTIP ID	70809						bridge		
RTP ID									
Ph	nase	Year	Fund Type	Federal Amount	Minimum Local Match	Other Amount	Total Amount		
Preliminary	engineering	2017	State STP (M240)	\$444,164	\$50,837	\$0	\$495,001		
			FY 15-18 Totals	\$444,164	\$50,837	\$0	\$495,001		
							-		
		E	Estimated Project Cost (YOE\$)	\$444,164	\$50,837	\$0	\$495,001		

	AGENCY CT NAME		ODOT OR99E: Rockfall Mitigation MP12.62 - MP14.06							
	ect IDs	UK99		t Description			Project Type			
ODOT KEY	18769	Rockfa	Il Mitigation				Roadway and			
MTIP ID	70801	1					bridge			
RTP ID		1								
Ph	nase	Year	Fund Type	Federal Amount	Minimum Local Match	Other Amount	Total Amount			
Preliminary	engineering	2016	State STP (M240)	\$193,817	\$22,183	\$0	\$216,000			
Constructio	n	2018	State STP (M240)	\$1,501,183	\$171,817	\$0	\$1,673,000			
FY 15-18 Totals			\$1,695,000	\$194,000	\$0	\$1,889,000				
						_				
Estimated Project Cost (Y				\$1,695,000	\$194,000	\$0	\$1,889,000			

LEAD /	AGENCY	ODO.	Γ							
PROJECT NAME		OR99	OR99E: SE Harold St - SE Harrison St							
Proje	Project IDs		Projec	t Description			Project Type			
ODOT KEY	18776	3R Pav	ement Preservation				Roadway and			
MTIP ID	70711						bridge			
RTP ID										
Ph	nase	Year	Fund Type	Federal	Minimum	Other	Total Amount			
				Amount	Local Match	Amount				
Purchase rig	ght of way	2016	NHPP (Z001)	\$137,287	\$15,713	\$0	\$153,000			
Other (expla	ain)	2016	NHPP (Z001)	\$8,973	\$1,027	\$0	\$10,000			
Constructio	n	2016	NHPP (Z001)	\$8,131,333	\$930,667	\$0	\$9,062,000			
			FY 15-18 Totals	\$8,277,593	\$947,407	\$0	\$9,225,000			
			Prior Years' Totals	\$1,274,134	\$145,831	\$0	\$1,419,965			
		E	stimated Project Cost (YOE\$)	\$9,551,727	\$1,093,238	\$0	\$10,644,965			

Monday, June 05, 2017 Page 46 of 99

Current Approved Project list with Approved Amendments



LEAD A	AGENCY	ODO	Т							
PROJECT NAME		OR99	OR99W: N Victory Blvd - N Argyle St (Portland)							
Proje	ect IDs		Projec	t Description			Project Type			
ODOT KEY	15190	Realign	n Denver Ave/N Schmeer Rd int	Roadway and						
MTIP ID	70370						bridge			
RTP ID										
Ph	nase	Year	Fund Type	Federal	Minimum	Other	Total Amount			
				Amount	Local Match	Amount				
Other (expla	ain)	2016	STATE-GEN	\$0	\$0	\$245,000	\$245,000			
Constructio	n	2016	State STP (L240)	\$5,346,566	\$611,938	\$0	\$5,958,504			
Constructio	n	2016	STATE-GEN	\$0	\$0	\$1,000,000	\$1,000,000			
			FY 15-18 Totals	\$5,346,566	\$611,938	\$1,245,000	\$7,203,504			
	Prior Years' Totals			\$2,126,602	\$243,399	\$26,000	\$2,396,001			
		E	stimated Project Cost (YOE\$)	\$7,473,168	\$855,337	\$1,271,000	\$9,599,505			

LEAD /	AGENCY	ODO	Т						
PROJEC	PROJECT NAME		OR99W: SW Hooker St (Portland) - SW Durham Rd (Tigard)						
Proje	Project IDs		Projec	t Description			Project Type		
ODOT KEY	18838	Improv	ve safety active transportation a	access and trans	sit operations		Transit		
MTIP ID	70779								
RTP ID									
Ph	nase	Year	Fund Type	Federal	Minimum	Other	Total Amount		
				Amount	Local Match	Amount			
Purchase rig	ght of way	2017	State STP (M240)	\$132,221	\$15,133	\$0	\$147,354		
Preliminary	engineering	2017	State STP (M240)	\$620,509	\$71,020	\$0	\$691,529		
Constructio	n	2018	State STP (M240)	\$2,482,036	\$284,080	\$0	\$2,766,116		
		FY 15-18 Totals	\$3,234,766	\$370,233	\$0	\$3,604,999			
		E	stimated Project Cost (YOE\$)	\$3,234,766	\$370,233	\$0	\$3,604,999		

LEAD A	AGENCY	ODO	Т						
PROJEC	T NAME	Orego	Oregon Driver Removal Law (Move It) Signs						
Proje	Project IDs		Projec	t Description			Project Type		
ODOT KEY	T KEY 19937 Install Oregon Driver Removal Law (Move It!) Signage					Other			
MTIP ID	70864								
RTP ID									
Ph	ase	Year	Fund Type	Federal	Minimum	Other	Total Amount		
				Amount	Local Match	Amount			
Constructio	n	2016	SHRP2	\$30,000	\$0	\$0	\$30,000		
			FY 15-18 Totals	\$30,000	\$0	\$0	\$30,000		
				·			_		
		Е	Estimated Project Cost (YOE\$)	\$30,000	\$0	\$0	\$30,000		

Monday, June 05, 2017 Page 47 of 99

Current Approved Project list with Approved Amendments



LEAD /	AGENCY	ODO	Т			ODOT						
PROJEC	CT NAME	REGIO	REGION 1 BIKE PED CROSSINGS									
Proje	ect IDs		Projec	t Description			Project Type					
ODOT KEY	20479		nd pedestrian improvements at		•		Bike/Ped					
MTIP ID	71005	1	ghlin (OR-99E) and on Powell (L ation; crosswalks; tree trimming	•	•	-						
RTP ID		improv	ements.			•						
Ph	nase	Year	Fund Type	Federal Amount	Minimum Local Match	Other Amount	Total Amount					
Preliminary	engineering	2017	HSIP (100%)	\$281,600	\$0	\$0	\$281,600					
Preliminary	engineering	2017	STBG - STATE	\$269,190	\$30,810	\$0	\$300,000					
FY			FY 15-18 Totals	\$550,790	\$30,810	\$0	\$581,600					
		<u>'</u>		·								
	Estimated Project Cost (YOE\$)				\$30,810	\$0	\$581,600					

LEAD A	AGENCY	ODO	Т						
PROJEC	CT NAME	Regio	Region 1 Mumble Strip Pilot Project						
Proje	Project IDs		Projec	t Description			Project Type		
ODOT KEY 19782 Add K19782 Region 1 Mumble Strip F			19782 Region 1 Mumble Strip Pi	lot Project with	\$75000 Sec 16	4 penalty	Roadway and		
MTIP ID	70852	funds f	rom K18502.				bridge		
RTP ID									
Ph	nase	Year	Fund Type	Federal Amount	Minimum Local Match	Other Amount	Total Amount		
Preliminary	engineering	2016	HSIP (100%)	\$5,000	\$0	\$0	\$5,000		
Constructio	n	2016	HSIP (100%)	\$70,000	\$0	\$0	\$70,000		
FY 15-18			FY 15-18 Totals	\$75,000	\$0	\$0	\$75,000		
		E	stimated Project Cost (YOE\$)	\$75,000	\$0	\$0	\$75,000		

LEAD /	AGENCY	ODO	Т						
PROJEC	CT NAME	Region 1 Rural Safety Improvements							
Proje	Project IDs		Projec	t Description			Project Type		
ODOT KEY 19502 Install delineators signing and rumb				strips on rural	county roads.		Roadway and		
MTIP ID	70819						bridge		
RTP ID									
Ph	nase	Year	Fund Type	Federal	Minimum	Other	Total Amount		
				Amount	Local Match	Amount			
Preliminary	engineering	2015	HSIP	\$377,034	\$31,808	\$0	\$408,842		
Constructio	n	2016	HSIP	\$1,267,630	\$106,942	\$0	\$1,374,572		
			FY 15-18 Totals	\$1,644,664	\$138,750	\$0	\$1,783,414		
		<u>'</u>		_			-		
Estimated Project			stimated Project Cost (YOE\$)	\$1,644,664	\$138,750	\$0	\$1,783,414		

Monday, June 05, 2017 Page 48 of 99

Current Approved Project list with Approved Amendments



LEAD A	AGENCY	ODO	Т						
PROJEC	T NAME	Regional ITS Communications Infrastructure (ODOT)							
Proje	ect IDs		Projec	t Description			Project Type		
ODOT KEY	18316	Compl	ete gaps and deficiencies ident	ified in the regi	on ITS commun	ications Plan	Transportation		
MTIP ID	70653						System		
RTP ID			Management Operations						
Ph	iase	Year	Fund Type	Federal	Minimum	Other	Total Amount		
				Amount	Local Match	Amount			
Constructio	n	2018	STP	\$530,000	\$60,661	\$0	\$590,661		
	FY 15-18 Totals			\$530,000	\$60,661	\$0	\$590,661		
		Е	stimated Project Cost (YOE\$)	\$530,000	\$60,661	\$0	\$590,661		

LEAD /	AGENCY	ODO	ODOT							
PROJEC	CT NAME	SE 242nd/Hogan: NE Burnside - E. Powell (Gresham)								
Project IDs			Projec	t Description			Project Type			
ODOT KEY	19120	Operat	tional improvements signal upg	rades bicycle ar	nd pedestrian ir	mprovements	Roadway and			
MTIP ID	70799	1					bridge			
RTP ID										
Ph	nase	Year	Fund Type	Federal	Minimum	Other	Total Amount			
				Amount	Local Match	Amount				
Preliminary	engineering	2015	State STP (M240)	\$134,595	\$15,405	\$150,000	\$300,000			
Purchase rig	ght of way	2017	State STP (M240)	\$291,623	\$33,378	\$325,000	\$650,001			
Constructio	n	2018	State STP (M240)	\$1,025,001	\$117,316	\$1,407,683	\$2,550,000			
			FY 15-18 Totals	\$1,451,219	\$166,099	\$1,882,683	\$3,500,001			
				_			_			
		E	stimated Project Cost (YOE\$)	\$1,451,219	\$166,099	\$1,882,683	\$3,500,001			

LEAD A	AGENCY	ODO	Т					
PROJEC	T NAME	Slides/Rockfalls - Rockfall Investigations						
Project IDs			Projec	t Description			Project Type	
ODOT KEY	17700	Investi	gate Rockfall Issues				Roadway and	
MTIP ID	70557						bridge	
RTP ID								
Ph	iase	Year	Fund Type	Federal	Minimum	Other	Total Amount	
				Amount	Local Match	Amount		
Preliminary	engineering	2015	State STP (M240)	\$89,730	\$10,270	\$0	\$100,000	
FY 15-			FY 15-18 Totals	\$89,730	\$10,270	\$0	\$100,000	
		E	Estimated Project Cost (YOE\$)	\$89,730	\$10,270	\$0	\$100,000	

Monday, June 05, 2017 Page 49 of 99

Current Approved Project list with Approved Amendments



LEAD A	AGENCY	ODO	Т						
PROJEC	T NAME	TTIP	TTIP Enhancement for Arterial Traveler Information						
Proje	Project IDs		Projec	t Description			Project Type		
ODOT KEY	17459	Update	e software and in field systems	for data transfe	er to TTIP.		Transportation		
MTIP ID	70411						System		
RTP ID		1		Management Operations					
Ph	nase	Year	Fund Type	Federal	Minimum	Other	Total Amount		
				Amount	Local Match	Amount			
Other (expla	ain)	2016	CMAQ	\$287,000	\$32,848	\$0	\$319,848		
FY 15-18 Tota			FY 15-18 Totals	\$287,000	\$32,848	\$0	\$319,848		
		E	Stimated Project Cost (YOE\$)	\$287,000	\$32,848	\$0	\$319,848		

LEAD A	AGENCY	ODO	Т				
PROJEC	T NAME	US26	- SE Cesar E Chavez Blvd - Wol	f Dr			
Proje	ect IDs		Projec	t Description			Project Type
ODOT KEY	18785	Systen	natic safety improvements inclu	ding signing sig	nals and stripin	g	Roadway and
MTIP ID	70710	1					bridge
RTP ID							
Ph	nase	Year	Fund Type	Federal	Minimum	Other	Total Amount
				Amount	Local Match	Amount	
Construction	n	2016	HSIP	\$993,209	\$83,791	\$0	\$1,077,000
FY 15-18 Totals			\$993,209	\$83,791	\$0	\$1,077,000	
		_	Prior Years' Totals	\$303,404	\$25,596	\$0	\$329,000
		E	Estimated Project Cost (YOE\$)	\$1,296,613	\$109,387	\$0	\$1,406,000

LEAD A	AGENCY	ODO	Т					
PROJEC	CT NAME	US26 (Powell Blvd) SE 20th - SE 34th						
Proje	ect IDs		Projec	t Description			Project Type	
ODOT KEY	18795	Crossw	alk signals RF Beacons striping	signing ADA up	grades & Illumi	nation	Pedestrian	
MTIP ID	70713							
RTP ID								
Ph	nase	Year	Fund Type	Federal	Minimum	Other	Total Amount	
				Amount	Local Match	Amount		
Purchase rig	ght of way	2015	HSIP	\$368,880	\$31,120	\$0	\$400,000	
Constructio	n	2018	State STP (M240)	\$314,055	\$35,945	\$0	\$350,000	
Constructio	n	2018	HSIP	\$2,317,908	\$195,547	\$0	\$2,513,455	
			FY 15-18 Totals	\$3,000,843	\$262,612	\$0	\$3,263,455	
	Prior Years' Totals			\$455,751	\$38,449	\$0	\$494,200	
		E	stimated Project Cost (YOE\$)	\$3,456,594	\$301,061	\$0	\$3,757,655	

Monday, June 05, 2017 Page 50 of 99

Current Approved Project list with Approved Amendments



LEAD AGENCY		ODO.	Т					
PROJEC	CT NAME	US26 (Powell Blvd): SE 122nd Ave - 136th Ave						
Proje	ect IDs		Projec	ct Description			Project Type	
ODOT KEY	19690	Constr	uct sidewalks storm water faci	lity buffered or	separated bike l	ane center	Roads and Bridges	
MTIP ID	70847		ne/median and 2x11-foot trave improvements are included.	l lanes. Mid-blo	ck pedestrian ci	rossings and		
RTP ID			•					
Ph	nase	Year	Fund Type	Federal	Minimum	Other	Total Amount	
				Amount	Local Match	Amount		
Preliminary	engineering	2016	HSIP	\$2,766,600	\$233,400	\$0	\$3,000,000	
Purchase rig	ght of way	2017	HSIP	\$3,965,460	\$334,540	\$0	\$4,300,000	
Other (expla	ain)	2018	Gen Bond Funds - State	\$200,000	\$0	\$0	\$200,000	
Constructio	n	2018	STP	\$3,000,000	\$343,363	\$0	\$3,343,363	
Constructio	n	2018	Gen Bond Funds - State	\$9,500,000	\$0	\$0	\$9,500,000	
FY 15-18 Totals				\$19,432,060	\$911,303	\$0	\$20,343,363	
		E	stimated Project Cost (YOE\$)	\$19,432,060	\$911,303	\$0	\$20,343,363	

LEAD A	AGENCY	ODO	Т							
PROJEC	T NAME	US26	US26 ATMS/ITS							
Proje	ect IDs		Projec	ct Description			Project Type			
ODOT KEY	19100	Design	ITS System				Transportation			
MTIP ID	70786	Ī					System			
	70700	<u> </u>					Management			
RTP ID							Operations			
Ph	iase	Year	Fund Type	Federal	Minimum	Other	Total Amount			
				Amount	Local Match	Amount				
Preliminary	engineering	2015	OTHER	\$0	\$0	\$562,775	\$562,775			
Preliminary	engineering	2015	STATE-GEN	\$1,237,225	\$0	\$0	\$1,237,225			
Preliminary	engineering	2015	TIGER IV	\$200,000	\$0	\$0	\$200,000			
Constructio	n	2016	STATE-GEN	\$0	\$0	\$180,000	\$180,000			
Constructio	n	2016	OTHER	\$0	\$0	\$937,225	\$937,225			
Constructio	n	2016	ACP0 (92.22%)	\$2,245,557	\$189,443	\$0	\$2,435,000			
Constructio	n	2016	TIGER IV	\$9,925,000	\$0	\$0	\$9,925,000			
Other (explain)		2017	NHPP (92.22%)	\$59,943	\$5,057	\$0	\$65,000			
FY 15-18 Totals			\$13,667,725	\$194,500	\$1,680,000	\$15,542,225				
		E	stimated Project Cost (YOE\$)	\$13,667,725	\$194,500	\$1,680,000	\$15,542,225			

Monday, June 05, 2017 Page 51 of 99

Current Approved Project list with Approved Amendments



LEAD AGENCY		ODO	Т						
PROJEC	T NAME	US26: Boring Road Bridge Overcrossing							
Proje	ect IDs		Project Description						
ODOT KEY	18583	Increas	se Vertical Clearance; Deck Ove	Roadway and					
MTIP ID	70817	-					bridge		
RTP ID									
Ph	nase	Year	Fund Type	Federal	Minimum	Other	Total Amount		
				Amount	Local Match	Amount			
Preliminary	engineering	2015	NHPP (Z001)	\$982,544	\$112,457	\$0	\$1,095,001		
Purchase rig	ght of way	2017	State STP (M240)	\$545,558	\$62,442	\$0	\$608,000		
Constructio	n	2018	State STP (M240)	\$4,170,650	\$477,350	\$0	\$4,648,000		
FY 15-18 Totals			\$5,698,752	\$652,249	\$0	\$6,351,001			
		E	stimated Project Cost (YOE\$)	\$5,698,752	\$652,249	\$0	\$6,351,001		

LEAD A	AGENCY	ODO	Т						
PROJEC	T NAME	US26	US26: Cornelius Pass Rd - NW 185th Ave						
Proje	ect IDs		Projec	ct Description			Project Type		
ODOT KEY	ODOT KEY 18806 Design for adding a travel lane in each direction						Roadway and		
MTIP ID	70768						bridge		
RTP ID									
Ph	nase	Year	Fund Type	Federal	Minimum	Other	Total Amount		
				Amount	Local Match	Amount			
Purchase rig	ght of way	2015	State STP (M240)	\$225,222	\$25,778	\$0	\$251,000		
FY 15-18 Totals				\$225,222	\$25,778	\$0	\$251,000		
	<u> </u>	_	Prior Years' Totals	\$17,836,378	\$2,041,453	\$15,139,63	\$35,017,470		
		E	Estimated Project Cost (YOE\$)	\$18,061,600	\$2,067,231	\$15,139,639	\$35,268,470		

LEAD A	AGENCY	ODO.	Т						
PROJEC	T NAME	US26	US26: Ross Island Intchg NB Conn Deck Overlay						
Proje	ect IDs		Projec	t Description			Project Type		
ODOT KEY	18563	Deck o	verlay/joints Bridge 08194	Roadway and					
MTIP ID	70753						bridge		
RTP ID									
Ph	iase	Year	Fund Type	Federal	Minimum	Other	Total Amount		
				Amount	Local Match	Amount			
Constructio	n	2016	STATE-GEN	\$0	\$0	\$11,000	\$11,000		
Constructio	n	2016	NHPP (Z001)	\$953,830	\$109,170	\$0	\$1,063,000		
			FY 15-18 Totals	\$953,830	\$109,170	\$11,000	\$1,074,000		
			Prior Years' Totals	\$209,699	\$24,001	\$0	\$233,700		
	_	E	stimated Project Cost (YOE\$)	\$1,163,529	\$133,171	\$11,000	\$1,307,700		

Monday, June 05, 2017 Page 52 of 99

Current Approved Project list with Approved Amendments



LEAD /	AGENCY	ODO.	Т							
PROJEC	CT NAME	US26	US26: SE Powell Blvd at 116th Ave							
Proje	ect IDs		Projec	t Description			Project Type			
ODOT KEY	17697	Signal	Upgrades				Transportation			
MTIP ID	70554	1					System			
WITTE ID	70554						Management			
RTP ID							Operations			
Ph	nase	Year	Fund Type	Federal	Minimum	Other	Total Amount			
				Amount	Local Match	Amount				
Constructio	n	2016	BIKEWAYS	\$0	\$0	\$50,000	\$50,000			
Constructio	n	2016	State STP (L240)	\$89,730	\$10,270	\$0	\$100,000			
			FY 15-18 Totals	\$89,730	\$10,270	\$50,000	\$150,000			
		_	Prior Years' Totals	\$0	\$0	\$80,000	\$80,000			
		Е	stimated Project Cost (YOE\$)	\$89,730	\$10,270	\$130,000	\$230,000			

LEAD /	AGENCY	ODO	Т				
PROJEC	CT NAME	US30: KITTRIDGE - ST JOHNS					
Proje	ect IDs		Projec	t Description			Project Type
ODOT KEY	20208	Repave	e roadway; upgrade ADA ramps	to current star	ndards; improve	access	Roadway and
MTIP ID	70938	manag	ement; and address drainage as	needed. Pave	Bridge Avenue.		bridge
RTP ID							
Ph	nase	Year	Fund Type	Federal	Minimum	Other	Total Amount
				Amount	Local Match	Amount	
Preliminary	engineering	2017	NHPP (Z001)	\$1,484,060	\$169,857	\$0	\$1,653,917
FY 15-18 Totals			\$1,484,060	\$169,857	\$0	\$1,653,917	
	<u> </u>						
		E	Estimated Project Cost (YOE\$)	\$1,484,060	\$169,857	\$0	\$1,653,917

LEAD A	AGENCY	ODO	Т						
PROJEC	T NAME	US30: NW McNamee Rd - NW Bridge Ave							
Proje	Project IDs		Projec	t Description			Project Type		
ODOT KEY	18778	3R Pav	ement Preservation	Roadway and					
MTIP ID	70708						bridge		
RTP ID									
Ph	nase	Year	Fund Type	Federal	Minimum	Other	Total Amount		
				Amount	Local Match	Amount			
Purchase rig	ght of way	2015	NHPP (Z001)	\$26,919	\$3,081	\$0	\$30,000		
Purchase rig	ght of way	2015	State STP (M240)	\$121,136	\$13,865	\$0	\$135,001		
Other (expla	ain)	2016	NHPP (Z001)	\$52,043	\$5,957	\$0	\$58,000		
Other (expla	ain)	2016	State STP (M240)	\$55,862	\$6,394	\$0	\$62,256		
Constructio	n	2016	OTHER	\$0	\$0	\$15,202	\$15,202		
Constructio	n	2016	STATE-GEN	\$0	\$0	\$25,000	\$25,000		
Construction		2016	NHPP (Z001)	\$5,066,591	\$579,894	\$0	\$5,646,485		
FY 15-18 Totals				\$5,322,551	\$609,191	\$40,202	\$5,971,944		
			Prior Years' Totals	\$589,024	\$67,417	\$0	\$656,441		
		E	stimated Project Cost (YOE\$)	\$5,911,575	\$676,608	\$40,202	\$6,628,385		

Monday, June 05, 2017 Page 53 of 99

Current Approved Project list with Approved Amendments



LEAD A	AGENCY	ODO	Т				
PROJEC	T NAME	US30	: SANDY RIVER (TROUTDALE) B	RIDGE			
Proje	ect IDs		Projec	t Description			Project Type
ODOT KEY	20703	Design	shelf ready plans to paint bridg	ge; replace side	walk and repair	foundation.	Roadway and
MTIP ID	71007						bridge
RTP ID							
Ph	iase	Year	Fund Type	Federal	Minimum	Other	Total Amount
				Amount	Local Match	Amount	
Preliminary	engineering	2017	NHPP (Z001)	\$506,975	\$58,026	\$0	\$565,001
FY 15-18 Totals			\$506,975	\$58,026	\$0	\$565,001	
							-
			stimated Project Cost (YOE\$)	\$506,975	\$58,026	\$0	\$565,001

LEAD A	AGENCY	ODO	Т						
PROJEC	T NAME	US30	US30BY(Sandy Blvd): NE 105th Ave (Portland)						
Proje	ect IDs		Projec	t Description			Project Type		
ODOT KEY	18796	Add le	ft turn lane upgrade signal ADA	improvements	& remove med	ian	Roadway and		
MTIP ID	70712						bridge		
RTP ID									
Ph	iase	Year	Fund Type	Federal	Minimum	Other	<b>Total Amount</b>		
				Amount	Local Match	Amount			
Construction	n	2016	HSIP	\$280,349	\$23,651	\$0	\$304,000		
			FY 15-18 Totals	\$280,349	\$23,651	\$0	\$304,000		
	<u> </u>	_	Prior Years' Totals	\$184,440	\$15,560	\$0	\$200,000		
	<u> </u>	E	Estimated Project Cost (YOE\$)	\$464,789	\$39,211	\$0	\$504,000		

LEAD A	AGENCY	Oreg	on City						
PROJEC	T NAME	Colur	Columbia Gorge Express						
Proje	ect IDs		Projec	t Description			Project Type		
ODOT KEY	20674		project from Gateway Transit	Center in Portla	nd with stops a	t various	Transit		
MTIP ID	71014	locatio	ns						
RTP ID									
Ph	iase	Year	Fund Type	Federal	Minimum	Other	Total Amount		
				Amount	Local Match	Amount			
Other (expla	ain)	2017	FLAP (G20E)	\$2,269,590	\$259,765	\$0	\$2,529,355		
FY 15-18 Tota				\$2,269,590	\$259,765	\$0	\$2,529,355		
		Е	stimated Project Cost (YOE\$)	\$2,269,590	\$259,765	\$0	\$2,529,355		

Monday, June 05, 2017 Page 54 of 99

Current Approved Project list with Approved Amendments



LEAD AGENCY		Oreg	on City						
PROJEC	T NAME	I-205	I-205 at SE Strawberry Lane Overcrossing						
Proje	ect IDs		Projec	t Description			Project Type		
ODOT KEY 18801 Increase vertical clearance of freeway crossing						Roadway and			
MTIP ID	70698						bridge		
RTP ID									
Ph	iase	Year	Fund Type	Federal	Minimum	Other	Total Amount		
				Amount	Local Match	Amount			
Construction	n	2015	JTA	\$0	\$0	\$2,500,000	\$2,500,000		
			FY 15-18 Totals	\$0	\$0	\$2,500,000	\$2,500,000		
			Prior Years' Totals	\$693,915	\$79,422	\$0	\$773,337		
		E	Estimated Project Cost (YOE\$)	\$693,915	\$79,422	\$2,500,000	\$3,273,337		

LEAD A	AGENCY	Othe	r						
PROJEC	T NAME	Kerby	Kerby CNG & RNG Fueling Infrastructure (Portland)						
Proje	ect IDs		Projec	t Description			Project Type		
ODOT KEY	19187	Constr	uct a Compressed Natural Gas f	ueling station a	nt an existing co	mmercial	Other		
MTIP ID	70820	fueling	site						
RTP ID									
Ph	iase	Year	Fund Type	Federal Amount	Minimum Local Match	Other Amount	Total Amount		
Other (expla	ain)	2015	CMAQ - State	\$577,000	\$66,040	\$0	\$643,040		
Other (expla	ain)	2015	OTHER	\$0	\$0	\$510,960	\$510,960		
			FY 15-18 Totals	\$577,000	\$66,040	\$510,960	\$1,154,000		
	<u> </u>					<u> </u>			
		E	stimated Project Cost (YOE\$)	\$577,000	\$66,040	\$510,960	\$1,154,000		

Monday, June 05, 2017 Page 55 of 99

Current Approved Project list with Approved Amendments




LEAD A	AGENCY	Othe	er						
PROJEC	T NAME	PORT	PORTAL Archived Data User Services						
Proje	ect IDs		Projec	t Description			Project Type		
ODOT KEY	18310		rt of archiving and analysis of re	eal time highwa	y traffic data by	OTREC at	System/corridor		
MTIP ID	70415	PSU.					planning		
RTP ID									
Ph	ase	Year	Fund Type	Federal	Minimum	Other	Total Amount		
				Amount	Local Match	Amount			
Other (expla	ain)	2015	CMAQ 100%	\$100,000	\$0	\$0	\$100,000		
FY 15-18 Totals				\$100,000	\$0	\$0	\$100,000		
		E	Estimated Project Cost (YOE\$)	\$100,000	\$0	\$0	\$100,000		

LEAD A	AGENCY	Othe	r						
PROJEC	T NAME	PORT	PORTAL Archived Data User Services						
Proje	Project IDs		Projec	t Description			Project Type		
ODOT KEY	18318	Suppo	rt of archiving and analysis of re	eal time highwa	y traffic data by	OTREC at	System/corridor		
MTIP ID	70415	PSU.					planning		
RTP ID									
Ph	nase	Year	Fund Type	Federal	Minimum	Other	Total Amount		
				Amount	Local Match	Amount			
Other (expla	ain)	2015	STP	\$125,000	\$14,307	\$0	\$139,307		
			FY 15-18 Totals	\$125,000	\$14,307	\$0	\$139,307		
	<u> </u>	_				<u> </u>			
		E	stimated Project Cost (YOE\$)	\$125,000	\$14,307	\$0	\$139,307		

LEAD A	AGENCY	Other	r						
PROJEC	T NAME	Portal	Portal Regional Archived Data User Service 2016						
Proje	ect IDs			t Description			Project Type		
ODOT KEY	19673	Mainta	in and enhance the Portal arch	ive and databa	se. This project	will allow	Transportation		
MTIP ID	70834	Portal to	o gather data from new sensor	s and networks	clean data and	provide	System		
IVITIP ID	70654	analysis					Management		
RTP ID							Operations		
Ph	iase	Year	Fund Type	Federal	Minimum	Other	Total Amount		
				Amount	Local Match	Amount			
Other (expla	ain)	2016	STP	\$272,254	\$31,161	\$0	\$303,415		
FY 15-18 Totals			\$272,254	\$31,161	\$0	\$303,415			
		E:	stimated Project Cost (YOE\$)	\$272,254	\$31,161	\$0	\$303,415		

Monday, June 05, 2017 Page 56 of 99





LEAD AGENCY		Othe	er						
PROJEC	T NAME	Porta	Portal Regional Archived Data User Service 2017						
Proje	ect IDs		Projec	t Description			Project Type		
ODOT KEY	21037		ain and enhance the Portal arch				Transportation		
MTIP ID	71009	Portal 1 analysi	to gather data from new sensor s.	s and networks	clean data and	provide	System Management		
RTP ID							Operations		
Ph	ase	Year	Fund Type	Federal	Minimum	Other	Total Amount		
				Amount	Local Match	Amount			
Other (expla	ain)	2017	STP	\$200,000	\$22,891	\$0	\$222,891		
FY 15-18 Totals				\$200,000	\$22,891	\$0	\$222,891		
	·	E	Stimated Project Cost (YOE\$)	\$200,000	\$22,891	\$0	\$222,891		

LEAD A	AGENCY	Othe	r						
PROJEC	T NAME	Porta	Portal Regional Archived Data User Service 2018						
Proje	ect IDs		Projec	t Description			Project Type		
ODOT KEY	21040	Mainta	in and enhance the Portal arch	ive and databas	se. This project	will allow	Transportation		
MTIP ID	71011	Portal t	o gather data from new sensor s.	s and networks	clean data and	provide	System Management		
RTP ID		] '					Operations		
Ph	iase	Year	Fund Type	Federal	Minimum	Other	Total Amount		
				Amount	Local Match	Amount			
Other (expla	ain)	2018	STP	\$200,000	\$22,891	\$0	\$222,891		
FY 15-18 Totals				\$200,000	\$22,891	\$0	\$222,891		
		E	stimated Project Cost (YOE\$)	\$200,000	\$22,891	\$0	\$222,891		

LEAD A	AGENCY	Othe	r						
PROJEC	T NAME	Portla	Portland Metro Area Clean Diesel Upgrade						
Proje	ect IDs		Projec	t Description			Project Type		
ODOT KEY	19108	Retrofi	t diesel equipment with filters a	and puchase LN	IG trucks to red	luce emissions	Roadway and		
MTIP ID	70788						bridge		
RTP ID									
Ph	iase	Year	Fund Type	Federal	Minimum	Other	Total Amount		
				Amount	Local Match	Amount			
Other (expla	ain)	2015	CMAQ - State	\$500,000	\$57,227	\$0	\$557,227		
Other (expla	ain)	2015	OTHER	\$0	\$0	\$1,414,273	\$1,414,273		
			FY 15-18 Totals	\$500,000	\$57,227	\$1,414,273	\$1,971,500		
		E	stimated Project Cost (YOE\$)	\$500,000	\$57,227	\$1,414,273	\$1,971,500		

Monday, June 05, 2017 Page 57 of 99

Current Approved Project list with Approved Amendments



LEAD A	AGENCY	Othe	er				
PROJEC	T NAME	Ride	Connection - 5310 E&D Transit	<b>Captial STP Tra</b>	nsfer (2015-20	17)	
Proje	ect IDs		Projec	t Description			Project Type
ODOT KEY	19557		nent Mobility Management Pre	ventive Mainte	nance Purchase	Service and	Transit
MTIP ID	70828	venicie	Purchase				
RTP ID							
Ph	ase	Year	Fund Type	Federal	Minimum	Other	Total Amount
				Amount	Local Match	Amount	
Other (expla	ain)	2015	State STP (M240)	\$4,144,495	\$474,356	\$0	\$4,618,851
FY 15-18 Totals				\$4,144,495	\$474,356	\$0	\$4,618,851
							-
		E	Estimated Project Cost (YOE\$)	\$4,144,495	\$474,356	\$0	\$4,618,851

LEAD A	AGENCY	Othe	er					
PROJEC	T NAME	Rock Creek CNG Fueling Infrastructure (Hillsboro)						
Proje	ect IDs		Projec	t Description			Project Type	
ODOT KEY	19185	Constr	uct a Compressed Natural Gas	fueling station t	o dispense ren	ewable	Other	
MTIP ID	70816	natural	gas.					
RTP ID								
Ph	iase	Year	Fund Type	Federal	Minimum	Other	Total Amount	
				Amount	Local Match	Amount		
Other (expla	ain)	2015	OTHER	\$0	\$0	\$1,966,536	\$1,966,536	
Other (expla	ain)	2015	CMAQ - State	\$1,169,000	\$133,797	\$0	\$1,302,797	
			FY 15-18 Totals	\$1,169,000	\$133,797	\$1,966,536	\$3,269,333	
		E	Estimated Project Cost (YOE\$)	\$1,169,000	\$133,797	\$1,966,536	\$3,269,333	

LEAD A	AGENCY	Othe	r						
PROJEC	T NAME	Rood	Rood Bridge Park Canoe Launch						
Proje	ect IDs		Projec	t Description			Project Type		
ODOT KEY	19858		elopment of an existing watercr		•		Trail		
MTIP ID	70860		e access to the upper Tualatin ri ramp which doesn't extend to I	-		_			
RTP ID		used.	•			,			
Ph	ase	Year	Fund Type	Federal	Minimum	Other	Total Amount		
				Amount	Local Match	Amount			
Other (expla	ain)	2017	Recreation Trails (80/20)	\$45,000	\$11,250	\$243,750	\$300,000		
FY 15-18 Totals				\$45,000	\$11,250	\$243,750	\$300,000		
						_			
		E	Estimated Project Cost (YOE\$) \$45,000 \$11,250 \$243,750 \$30				\$300,000		

Monday, June 05, 2017 Page 58 of 99

Current Approved Project list with Approved Amendments



LEAD A	AGENCY	Othe	er							
PROJEC	T NAME	School	School Bus Diesel Engine Emission Reduction							
Proje	ect IDs		Projec	t Description			Project Type			
ODOT KEY	17274		ase and installation of advanced		ol devies on abo	out 21 buses	Transit			
MTIP ID	70012	for the	Mult. Co David Douglas School	District						
RTP ID										
Ph	ase	Year	Fund Type	Federal	Minimum	Other	Total Amount			
				Amount	Local Match	Amount				
Other (expla	ain)	2017	CMAQ	\$340,974	\$39,026	\$0	\$380,000			
FY 15-18 Totals				\$340,974	\$39,026	\$0	\$380,000			
		E	Estimated Project Cost (YOE\$)	\$340,974	\$39,026	\$0	\$380,000			

LEAD /	AGENCY	Port	of Portland						
PROJEC	CT NAME	40 M	40 Mile Loop: Blue Lake Park - Sundial Rd						
Proje	ect IDs		Projec	t Description			Project Type		
ODOT KEY	17270		oject would construct a 1.7 mile	Trail					
MTIP ID	70007		tdale westerly to Marine Drive /3 mile west of 223rd Avenue.	and Blue Lake F	ark. The trail cr	osses Marine			
RTP ID	10408								
Ph	nase	Year	Fund Type	Federal	Minimum	Other	Total Amount		
				Amount	Local Match	Amount			
Preliminary	engineering	2016	STP	\$655,580	\$75,034	\$0	\$730,614		
Purchase rig	ght of way	2017	STP	\$412,758	\$47,242	\$0	\$460,000		
Constructio	n	2018	STP	\$2,004,083	\$229,376	\$0	\$2,233,459		
FY 15-18 Totals			\$3,072,421	\$351,652	\$0	\$3,424,073			
Estimated Project Cost (YOE\$)				\$3,072,421	\$351,652	\$0	\$3,424,073		

LEAD /	AGENCY	Port	of Portland						
PROJEC	CT NAME	NE Co	NE Columbia Blvd: Cully Blvd and Alderwood Rd						
Proje	ect IDs		Projec	t Description			Project Type		
ODOT KEY	18837	Interse	ection improvements				Roadway and		
MTIP ID	70778	+					bridge		
RTP ID									
Ph	nase	Year	Fund Type	Federal	Minimum	Other	Total Amount		
				Amount	Local Match	Amount			
Preliminary	engineering	2017	State STP (M240)	\$1,402,449	\$160,517	\$0	\$1,562,966		
Purchase rig	ght of way	2018	State STP (M240)	\$288,204	\$32,986	\$0	\$321,190		
Constructio	n	2018	State STP (M240)	\$2,848,203	\$325,990	\$0	\$3,174,193		
FY 15-18 Totals			\$4,538,856	\$519,493	\$0	\$5,058,349			
	Estimated Project Cost (YOE\$)				\$519,493	\$0	\$5,058,349		

Monday, June 05, 2017 Page 59 of 99

Current Approved Project list with Approved Amendments



LEAD A	AGENCY	Port	Port of Portland						
PROJEC	T NAME	NE G	NE Graham Dr Sundial Rd & Swigert Way (Troutdale)						
Proje	ect IDs		Projec	t Description			Project Type		
ODOT KEY	18227	Improv	ve freight access to industrial la	nds to the nort	h of the Troute	dale	Roadway and		
MTIP ID	70649	interch	ange.				bridge		
RTP ID									
Ph	nase	Year	Fund Type	Federal	Minimum	Other	Total Amount		
				Amount	Local Match	Amount			
Constructio	n	2015	LOCAL	\$0	\$0	\$5,609,935	\$5,609,935		
Constructio	n	2015	JTA	\$0	\$0	\$11,854,500	\$11,854,500		
			FY 15-18 Totals	\$0	\$0	\$17,464,435	\$17,464,435		
			Prior Years' Totals	\$0	\$0	\$1,045,500	\$1,045,500		
		E	stimated Project Cost (YOE\$)	\$0	\$0	\$18,509,935	\$18,509,935		

LEAD A	AGENCY	Portl	and						
PROJEC	T NAME	Activ	Active Corridor: (Powell/Glisan/Sandy/Division/122)						
Proje	ect IDs		Projec	t Description			Project Type		
ODOT KEY	17463	Provid	e real-time traveler informatior	n updates event	timing plans in	I-84 corridor.	Transportation		
MTIP ID	70413	+					System		
IVITIF ID	70413	1					Management		
RTP ID							Operations		
Ph	nase	Year	Fund Type	Federal	Minimum	Other	Total Amount		
				Amount	Local Match	Amount			
Construction	n	2015	CMAQ	\$1,097,139	\$125,572	\$0	\$1,222,711		
FY 15-1				\$1,097,139	\$125,572	\$0	\$1,222,711		
			Prior Years' Totals	\$269,351	\$30,828	\$0	\$300,179		
		Е	stimated Project Cost (YOE\$)	\$1,366,490	\$156,400	\$0	\$1,522,890		

LEAD /	AGENCY	Portl	Portland						
PROJEC	CT NAME	Burga	Burgard/Lombard @ North Time Oil Road Intersection						
Proje	ect IDs		Projec	t Description			Project Type		
ODOT KEY  18023 Intersection safety features to improve freight mobility safety and industrial land access by adding a turn lane bike lanes and sidewalks and increasing vehicle sight						Roadway and			
MTIP ID	70483	lines.	by adding a turn lane bike lanes	s and sidewalks	and increasing	venicie signt	bridge		
RTP ID	10218								
Ph	nase	Year	Fund Type	Federal	Minimum	Other	Total Amount		
				Amount	Local Match	Amount			
Purchase rig	ght of way	2015	STP	\$211,946	\$24,258	\$0	\$236,204		
Constructio	n	2017	STP	\$1,621,054	\$185,537	\$0	\$1,806,591		
			FY 15-18 Totals	\$1,833,000	\$209,795	\$0	\$2,042,795		
			Prior Years' Totals	\$530,000	\$60,661	\$0	\$590,661		
		Е	stimated Project Cost (YOE\$)	\$2,363,000	\$270,456	\$0	\$2,633,456		

Monday, June 05, 2017 Page 60 of 99

Current Approved Project list with Approved Amendments



LEAD /	AGENCY	Portl	and					
PROJEC	CT NAME	CLEAN ENERGY PUBLIC-ACCESS CNG STATION (PORTLAND)						
Proje	ect IDs		Projec	t Description			Project Type	
ODOT KEY	19552	Constr	uct a Compressed Natural Gas f	Other				
MTIP ID	70825							
RTP ID								
Ph	nase	Year	Fund Type	Federal	Minimum	Other	Total Amount	
				Amount	Local Match	Amount		
Other (expla	ain)	2015	OTHER	\$0	\$0	\$912,702	\$912,702	
Other (expla	ain)	2015	CMAQ - State	\$531,020	\$60,778	\$0	\$591,798	
			FY 15-18 Totals	\$531,020	\$60,778	\$912,702	\$1,504,500	
		E	stimated Project Cost (YOE\$)	\$531,020	\$60,778	\$912,702	\$1,504,500	

LEAD /	AGENCY	Portl	and							
PROJEC	CT NAME	Conn	Connected Cully							
Proje	ect IDs		Projec	t Description			Project Type			
ODOT KEY	18814	Bicycle	and pedestrian improvements	Pedestrian						
MTIP ID	70771									
RTP ID										
Ph	nase	Year	Fund Type	Federal	Minimum	Other	Total Amount			
				Amount	Local Match	Amount				
Preliminary	engineering	2016	State STP (M240)	\$207,191	\$23,714	\$0	\$230,905			
Purchase rig	ght of way	2017	State STP (M240)	\$807,332	\$92,403	\$0	\$899,735			
Constructio	Construction 2		State STP (M240)	\$1,980,101	\$226,631	\$0	\$2,206,732			
FY 15-18 Totals			\$2,994,624	\$342,748	\$0	\$3,337,372				
					-		·			
Estimated Project Cost (YOE\$)			\$2,994,624	\$342,748	\$0	\$3,337,372				

LEAD A	AGENCY	Portl	and						
PROJEC	CT NAME	Dowr	Downtown I-405 Ped Safety and Ops Imprvmts						
Proje	ect IDs		Projec	t Description			Project Type		
ODOT KEY 18818 Bike/pedestrian and operational improvements.						Pedestrian			
MTIP ID	70772								
RTP ID									
Ph	nase	Year	Fund Type	Federal	Minimum	Other	Total Amount		
				Amount	Local Match	Amount			
Preliminary	engineering	2016	State STP (M240)	\$587,732	\$67,269	\$0	\$655,001		
Constructio	n	2018	State STP (M240)	\$1,422,221	\$162,780	\$0	\$1,585,001		
FY 15-18 Totals			\$2,009,953	\$230,049	\$0	\$2,240,002			
		E	stimated Project Cost (YOE\$)	\$2,009,953	\$230,049	\$0	\$2,240,002		

Monday, June 05, 2017 Page 61 of 99

Current Approved Project list with Approved Amendments



LEAD AGENCY		Portl	and					
PROJEC	CT NAME	East Portland Access to Employment and Education						
Proje	ect IDs		Projec	t Description			Project Type	
ODOT KEY	19297		oject will build and improve sid	_	•		Pedestrian	
MTIP ID	70675		afety facilities in East Portland f oster Road.	from I205 east t	o 174th Avenu	e south of I84		
RTP ID								
Ph	nase	Year	Fund Type	Federal	Minimum	Other	Total Amount	
				Amount	Local Match	Amount		
Purchase rig	ght of way	2017	STP	\$58,706	\$6,719	\$0	\$65,425	
Preliminary	engineering	2017	STP	\$1,529,579	\$175,067	\$0	\$1,704,646	
Constructio	n	2018	STP	\$3,678,715	\$421,045	\$0	\$4,099,760	
FY 15-18 Totals			\$5,267,000	\$602,831	\$0	\$5,869,831		
	Estimated Project Cost (YOE\$)				\$602,831	\$0	\$5,869,831	

LEAD /	AGENCY	Portl	and					
PROJEC	CT NAME	East Portland Active Transportation to Transit						
Proje	ect IDs		Projec	t Description			Project Type	
ODOT KEY	18021	Elevate	e transit bicycling and walking r	ates in East Por	tland by develo	ping a	Bike	
MTIP ID	70481		y network that connects to ligh tion with sidewalk infill and stro	•	•	trian-transit		
RTP ID								
Ph	nase	Year	Fund Type	Federal	Minimum	Other	Total Amount	
				Amount	Local Match	Amount		
Purchase rig	ght of way	2016	STP	\$234,677	\$26,860	\$0	\$261,537	
Other (expla	ain)	2017	STP	\$526,298	\$60,237	\$0	\$586,535	
Other (expla	ain)	2017	OTHER	\$0	\$0	\$163,465	\$163,465	
Constructio	n	2017	STP	\$2,612,025	\$298,958	\$0	\$2,910,983	
FY 15-18 Totals			\$3,373,000	\$386,055	\$163,465	\$3,922,520		
Prior Years' Totals			\$640,000	\$73,251	\$0	\$713,251		
Estim			stimated Project Cost (YOE\$)	\$4,013,000	\$459,306	\$163,465	\$4,635,771	

Monday, June 05, 2017 Page 62 of 99

Current Approved Project list with Approved Amendments



LEAD A	AGENCY	Portl	Portland						
PROJEC	CT NAME	Foster Road Streetscape: SE 50th - SE 84th							
Proje	ect IDs		Projec	t Description			Project Type		
ODOT KEY	18022	_	and construct priority element				Pedestrian		
MTIP ID	70482		cape Plan (2003) along SE Foste g safety and access to transit.	er Ka Tocusing o	n pedestrian ar	ia bicycie			
RTP ID	10187								
Ph	nase	Year	Fund Type	Federal Amount	Minimum Local Match	Other Amount	Total Amount		
Preliminary	engineering	2016	STP	\$1,204,177	\$137,823	\$0	\$1,342,000		
Purchase rig	ght of way	2017	STP	\$67,297	\$7,702	\$0	\$74,999		
Constructio	n	2017	OTHER	\$0	\$0	\$778,365	\$778,365		
Constructio	n	2017	STP	\$2,041,927	\$233,708	\$0	\$2,275,635		
FY 15-18 Totals			\$3,313,401	\$379,233	\$778,365	\$4,470,999			
	Estimated Project Cost (YOE\$)				\$379,233	\$778,365	\$4,470,999		

LEAD AGENCY		Portland							
PROJECT NAME		HSIP :	HSIP 2016 Signalized Improvements (Portland)						
Proje	ect IDs		Projec	t Description			Project Type		
ODOT KEY	19722	Upgrad	de signal heads to a larger size.	Install reflector	ized backplates	and	Transportation		
MTIP ID	70843	countd	countdown pedestrian signals. Replace illumination with LED fixtures.						
RTP ID									
Ph	Phase		Fund Type	Federal Amount	Minimum Local Match	Other Amount	Total Amount		
Preliminary	engineering	2016	HSIP	\$717,862	\$60,561	\$0	\$778,423		
Constructio	n	2017	HSIP	\$1,654,186	\$139,553	\$0	\$1,793,739		
			FY 15-18 Totals	\$2,372,048	\$200,114	\$0	\$2,572,162		
Estimated Project Cost (YOE\$)				\$2,372,048	\$200,114	\$0	\$2,572,162		

LEAD AGENCY		Portland								
PROJECT NAME		HSIP	HSIP City of Portland BikePed							
Proje	ect IDs		Project Description							
ODOT KEY	19723	Pavem	ent markings and signs. Pedest	rian refuge islar	nd curb extension	ons and rapid	Bike			
MTIP ID	70840	flash be	lash beacon.							
RTP ID										
Ph	nase	Year	Fund Type	Federal	Minimum	Other	Total Amount			
				Amount	Local Match	Amount				
Preliminary	engineering	2016	HSIP	\$432,689	\$36,503	\$0	\$469,192			
Constructio	n	2017	HSIP	\$917,357	\$77,391	\$0	\$994,748			
			FY 15-18 Totals	\$1,350,046	\$113,894	\$0	\$1,463,940			
		-				_				
		E	stimated Project Cost (YOE\$)	\$1,350,046	\$113,894	\$0	\$1,463,940			

Monday, June 05, 2017 Page 63 of 99

Current Approved Project list with Approved Amendments




LEAD AGENCY		Portland							
PROJECT NAME		I-205	I-205 at NE Killingsworth St. SB On-Ramp						
Project IDs			Project Type						
ODOT KEY	18413	Add a	Add a third ramp meter lane						
MTIP ID	70632		bridge						
RTP ID									
Ph	iase	Year	Fund Type	Federal	Minimum	Other	Total Amount		
				Amount	Local Match	Amount			
Construction	n	2017	IOF (S600)	\$0	\$0	\$250,000	\$250,000		
			FY 15-18 Totals	\$0	\$0	\$250,000	\$250,000		
	Estimated Project Cost (YOE\$)				\$0	\$250,000	\$250,000		

LEAD AGENCY		Portl	and						
PROJECT NAME		Marii	Marine Dr. Path: NE 112th Ave-NE 185th Ave						
Proje	ect IDs		Projec	t Description			Project Type		
ODOT KEY	14409		segments of off-street path and	l one segment o	of on-street patl	n with signal	Trail		
MTIP ID	70063	crossin	rossings						
RTP ID									
Ph	nase	Year	Fund Type	Federal	Minimum	Other	Total Amount		
				Amount	Local Match	Amount			
Constructio	n	2017	CMAQ	\$715,653	\$81,910	\$0	\$797,563		
FY 15-18 Totals \$715,653 \$81,910 \$0						\$797,563			
Prior Years' Totals \$2				\$250,347	\$28,653	\$0	\$279,000		
	Estimated Project Cost (YOE\$) \$966,000 \$110,563 \$0						\$1,076,563		

LEAD AGENCY		Portland								
PROJECT NAME		N. Go	N. Going to the Island Freight Project							
Proje	ect IDs		Project Description							
ODOT KEY	19303	The pro	oject will improve the safety an	d efficiency of t	he N Going Stre	eet corridor	Transportation			
MTIP ID	70694	by impl	by implementing several intelligent transportation system (ITS) treatments.							
RTP ID							Operations			
Pł	Phase		Fund Type	Federal	Minimum	Other	Total Amount			
				Amount	Local Match	Amount				
Preliminary	engineering	2017	STP	\$70,000	\$8,012	\$0	\$78,012			
Other (expla	ain)	2017	STP	\$30,000	\$3,434	\$0	\$33,434			
Constructio	n	2017	STP	\$400,000	\$45,782	\$0	\$445,782			
FY 15-18 Totals			\$500,000	\$57,228	\$0	\$557,228				
Estimated Project Cost (YOE\$)				\$500,000	\$57,228	\$0	\$557,228			

Monday, June 05, 2017 Page 64 of 99





LEAD AGENCY		Portland							
PROJECT NAME		N/NE Columbia Blvd Traffic/Transit Signal Upgrade							
Proje	ect IDs		Project Type						
ODOT KEY	18308	Constr	uct upgrade to traffic signal har	dware commu	nications and sig	gnal timing	Transportation		
MTIP ID	70646	1					System		
WITTE ID	70040	<u> </u>					Management		
RTP ID							Operations		
Pł	nase	Year	Fund Type	Federal	Minimum	Other	Total Amount		
				Amount	Local Match	Amount			
Preliminary	engineering	2016	STP	\$82,702	\$9,466	\$0	\$92,168		
Other (expla	ain)	2016	STP	\$67,298	\$7,703	\$0	\$75,001		
Constructio	n	2017	STP	\$350,000	\$40,059	\$0	\$390,059		
FY 15-18 Totals			\$500,000	\$57,228	\$0	\$557,228			
				_					
Estimated Project Cost (YOE\$)				\$500,000	\$57,228	\$0	\$557,228		

LEAD AGENCY		Portl	and						
PROJECT NAME		NE Columbia Blvd at MLK Jr. Blvd							
Proje	ect IDs		Project Description						
ODOT KEY	13502	Constr	uction right turn lane sidewalk	ADA ramps and	planting strip		Roads and Bridges		
MTIP ID	70110								
RTP ID									
Ph	nase	Year	Fund Type	Federal	Minimum	Other	Total Amount		
				Amount	Local Match	Amount			
Purchase rig	ght of way	2015	STP	\$650,543	\$74,458	\$0	\$725,001		
Constructio	n	2017	State STP (M240)	\$179,460	\$20,540	\$0	\$200,000		
Constructio	Construction		STP	\$821,344	\$94,006	\$0	\$915,350		
FY 15-18 Totals			\$1,651,347	\$189,004	\$0	\$1,840,351			
			Prior Years' Totals	\$1,287,331	\$147,341	\$0	\$1,434,672		
Estimated Project Cost (YOE\$)				\$2,938,678	\$336,345	\$0	\$3,275,023		

LEAD	AGENCY	Dortl	and							
PROJECT NAME			Portland							
		INVVI	NW Thurman St: Macleay Park Bridge Rehab							
Proje	ect IDs		Projec	t Description			Project Type			
ODOT KEY	18340	Replac	e Steel floor beams timber strir	ngs deck & railir	ng Bridge #25B1	5	Roads and Bridges			
MTIP ID	70599									
RTP ID										
Ph	nase	Year	Fund Type	Federal	Minimum	Other	Total Amount			
				Amount	Local Match	Amount				
Purchase rig	ght of way	2015	State STP (M240)	\$35,892	\$4,108	\$0	\$40,000			
			FY 15-18 Totals	\$35,892	\$4,108	\$0	\$40,000			
Prior Years' Totals				\$3,404,069	\$389,611	\$706,320	\$4,500,000			
Estimated Project Cost (YOE\$) \$3,43					\$393,719	\$706,320	\$4,540,000			

Monday, June 05, 2017 Page 65 of 99

Current Approved Project list with Approved Amendments



LEAD /	LEAD AGENCY		and	Portland							
PROJEC	CT NAME	OR 99	OR 99W: SW 26th Ave-SW 19th (Portland)								
Proje	ect IDs		Projec	t Description			Project Type				
ODOT KEY	19298	This pr	oject will build missing gaps in	the sidewalks a	nd bike lanes ar	nd make	Transportation				
MTIP ID	70676	enhanc	ements to existing intersection	s along SW Barl	our Boulevard.		System Management				
RTP ID							Operations				
Ph	nase	Year	Fund Type	Federal	Minimum	Other	Total Amount				
				Amount	Local Match	Amount					
Purchase rig	ght of way	2017	STP	\$100,000	\$11,445	\$0	\$111,445				
Preliminary	engineering	2017	STP	\$400,000	\$45,782	\$0	\$445,782				
Constructio	n	2018	STP	\$1,294,000	\$148,104	\$0	\$1,442,104				
			FY 15-18 Totals	\$1,794,000	\$205,331	\$0	\$1,999,331				
		E	stimated Project Cost (YOE\$)	\$1,794,000	\$205,331	\$0	\$1,999,331				

LEAD /	AGENCY	Portl	and					
PROJEC	CT NAME	Portland Central City Safety Project - Phase 2						
Proje	ect IDs		Projec	t Description			Project Type	
ODOT KEY	19299		oject will develop a strategy that		ltimodal safety	projects and	Bike	
MTIP ID	70677	prioriti	zes investments in the Portland	Central City.				
RTP ID	10232							
Ph	nase	Year	Fund Type	Federal	Minimum	Other	Total Amount	
				Amount	Local Match	Amount		
Planning		2016	CMAQ	\$852,000	\$97,515	\$0	\$949,515	
Purchase rig	ght of way	2017	CMAQ	\$100,000	\$11,445	\$0	\$111,445	
Preliminary	engineering	2017	CMAQ	\$648,000	\$74,166	\$0	\$722,166	
Constructio	n	2018	CMAQ	\$3,900,000	\$446,372	\$0	\$4,346,372	
FY 15-18 Totals			\$5,500,000	\$629,498	\$0	\$6,129,498		
	-	E	Estimated Project Cost (YOE\$)	\$5,500,000	\$629,498	\$0	\$6,129,498	

LEAD /	AGENCY	Portl	and						
PROJEC	T NAME	Red E	Red Electric Trail: SW Bertha - SW Vermont Sec						
Proje	ect IDs		Projec	t Description			Project Type		
ODOT KEY	17268		e east-west route for pedestria	Trail					
MTIP ID	70005		railan on-street bike boulevard et sidewalk around SW Bertha		and potentially	y a widened			
RTP ID	10354								
Ph	nase	Year	Fund Type	Federal	Minimum	Other	Total Amount		
				Amount	Local Match	Amount			
Constructio	n	2017	STP	\$196,160	\$22,451		\$218,611		
Constructio	n	2017	OTHER	\$0	\$0	\$1,361,766	\$1,361,766		
Constructio	n	2017	CMAQ	\$1,359,410	\$155,591	\$0	\$1,515,001		
			FY 15-18 Totals	\$1,555,570	\$178,042	\$1,361,766	\$3,095,378		
Prior Y			Prior Years' Totals	\$576,644	\$65,999	\$253,271	\$895,914		
		Е	stimated Project Cost (YOE\$)	\$2,132,214	\$244,041	\$1,615,037	\$3,991,292		

Monday, June 05, 2017 Page 66 of 99

Current Approved Project list with Approved Amendments



LEAD A	AGENCY	Portl	and							
PROJEC	T NAME	Regio	Regional Over-dimensional Truck Route Plan							
Proje	ect IDs		Projec	t Description			Project Type			
ODOT KEY	18024		roject will identify the most com	•	•	-				
MTIP ID	70487		vement of over-dimensional ve ace requirements to accommod				bridge			
RTP ID			curance requirements to accommodate over sized loads in the metro region.							
Ph	iase	Year	Fund Type	Federal	Minimum	Other	Total Amount			
				Amount	Local Match	Amount				
Planning		2015	STP	\$125,000	\$14,307	\$0	\$139,307			
FY 15-18 Totals				\$125,000	\$14,307	\$0	\$139,307			
		E	Estimated Project Cost (YOE\$)	\$125,000	\$14,307	\$0	\$139,307			

LEAD A	AGENCY	Portl	and						
PROJEC	T NAME	Regio	Regional Signal System-ConOps & Implementation						
Proje	ect IDs		Projec	t Description			Project Type		
ODOT KEY	19702	Initiate	e and implement the upgrade/r	eplacement of t	the regional traf	ffic central	Transportation		
MTIP ID	70838	signal s	ystem				System		
IVITIF ID	70030						Management		
RTP ID							Operations		
Ph	nase	Year	Fund Type	Federal	Minimum	Other	Total Amount		
				Amount	Local Match	Amount			
Other (expla	ain)	2017	STP	\$1,000,000	\$114,454	\$0	\$1,114,454		
FY 15-18 Totals			\$1,000,000	\$114,454	\$0	\$1,114,454			
		E	Estimated Project Cost (YOE\$)	\$1,000,000	\$114,454	\$0	\$1,114,454		

LEAD /	AGENCY	Portl	and					
PROJEC	T NAME	SE 122nd Ave: Johnson Creek Bridge Replacement						
Proje	ect IDs		Project Description					
ODOT KEY	19794	Emerg	ency replacement of bridge #51	LC20			Roadway and	
MTIP ID	70851	-					bridge	
RTP ID								
Ph	nase	Year	Fund Type	Federal	Minimum	Other	Total Amount	
				Amount	Local Match	Amount		
Preliminary	engineering	2016	ACP0 - Advance CN	\$538,380	\$61,620	\$0	\$600,000	
Purchase rig	ght of way	2017	ACP0 - Advance CN	\$17,946	\$2,054	\$0	\$20,000	
Constructio	n	2018	ACP0 - Advance CN	\$1,956,114	\$223,886	\$0	\$2,180,000	
FY 15-18 Totals			\$2,512,440	\$287,560	\$0	\$2,800,000		
		E	stimated Project Cost (YOE\$)	\$2,512,440	\$287,560	\$0	\$2,800,000	

Monday, June 05, 2017 Page 67 of 99

Current Approved Project list with Approved Amendments



LEAD /	AGENCY	Portl	and					
PROJEC	CT NAME	SE Holgate & Ramona 122nd-136th Ave Sdwk/Portland						
Proje	ect IDs		Projec	t Description			Project Type	
ODOT KEY	17888	Install	Sidewalks				Pedestrian	
MTIP ID	70477							
RTP ID								
Ph	nase	Year	Fund Type	Federal	Minimum	Other	Total Amount	
				Amount	Local Match	Amount		
Other (expla	ain)	2015	TAP Metro	\$40,378	\$4,621	\$0	\$44,999	
Constructio	n	2015	Local (COP)	\$0	\$0	\$723	\$723	
Constructio	n	2015	TAP - State	\$43,070	\$4,930	\$0	\$48,000	
Constructio	n	2015	TAP Metro	\$845,889	\$96,816	\$0	\$942,705	
FY 15-18 Totals				\$929,337	\$106,367	\$723	\$1,036,427	
			Prior Years' Totals	\$456,428	\$52,240	\$33,666	\$542,334	
	Estimated Project Cost (YOE\$)				\$158,607	\$34,389	\$1,578,761	

LEAD A	AGENCY	Portl	and					
PROJEC	T NAME	South	South Rivergate Freight Project					
Proje	ect IDs		Projec	t Description			Project Type	
ODOT KEY	19300		oject will develop a circulation	•	•	•	Roadway and	
MTIP ID	70678	and cou	nstruction of freight improveme land.	ents throughout	t the South Rive	ergate district	bridge	
RTP ID	10214							
Ph	ase	Year	Fund Type	Federal	Minimum	Other	Total Amount	
				Amount	Local Match	Amount		
Construction	n	2017	STP	\$3,222,000	\$368,772	\$0	\$3,590,772	
FY 15-18 Totals			\$3,222,000	\$368,772	\$0	\$3,590,772		
		<u>'</u>				·	·	
	-	Е	Estimated Project Cost (YOE\$)	\$3,222,000	\$368,772	\$0	\$3,590,772	

LEAD A	AGENCY	Portl	••					
PROJEC	T NAME	Southwest in Motion (SWIM)						
Proje	ect IDs		Projec	t Description			Project Type	
ODOT KEY	19301		oject will develop a 5‶ear act	ive transportati	on implementa	tion	System/corridor	
MTIP ID	70679	strateg	y for all of Southwest Portland.				planning	
RTP ID	10226							
Ph	nase	Year	Fund Type	Federal	Minimum	Other	Total Amount	
				Amount	Local Match	Amount		
Design option	on alternative	2016	STP	\$272,000	\$31,132	\$0	\$303,132	
			FY 15-18 Totals	\$272,000	\$31,132	\$0	\$303,132	
		Е	Estimated Project Cost (YOE\$)	\$272,000	\$31,132	\$0	\$303,132	

Monday, June 05, 2017 Page 68 of 99

Current Approved Project list with Approved Amendments



LEAD /	AGENCY	Portl	and					
PROJEC	CT NAME	Springwater Trail Gap: SE Umatilla - SE 13th Ave						
Proje	ect IDs		Project Description					
ODOT KEY	18416	Constr	ruct a trail to close the existing g	gap in the trail s	ections		Trail	
MTIP ID	70639							
RTP ID								
Ph	nase	Year	Fund Type	Federal	Minimum	Other	Total Amount	
				Amount	Local Match	Amount		
Other (expla	ain)	2017	CMAQ	\$44,865	\$5,135		\$50,000	
Constructio	n	2017	CMAQ	\$896,924	\$102,657	\$0	\$999,581	
Constructio	n	2017	OTHER	\$0	\$0	\$129,545	\$129,545	
Constructio	n	2017	HPP (80%)	\$256,364	\$64,091	\$0	\$320,455	
FY 15-18 Totals			\$1,198,153	\$171,883	\$129,545	\$1,499,581		
			Prior Years' Totals	\$293,482	\$45,518	\$0	\$339,000	
Estimated Project Cost (YOE				\$1,491,635	\$217,401	\$129,545	\$1,838,581	

LEAD /	AGENCY	Portl	and						
PROJEC	CT NAME	St Joh	St Johns Truck Strategy Phase II						
Proje	ect IDs		Projec	t Description			Project Type		
ODOT KEY	18819	Freight	t mobility - bicycle and pedestri	an safety impro	vements		Roadway and		
MTIP ID	70773	+					bridge		
RTP ID									
Ph	nase	Year	Fund Type	Federal	Minimum	Other	Total Amount		
				Amount	Local Match	Amount			
Preliminary	engineering	2016	State STP (M240)	\$733,764	\$83,983	\$0	\$817,747		
Purchase rig	ght of way	2017	State STP (M240)	\$78,334	\$8,966	\$0	\$87,300		
Constructio	n	2018	State STP (M240)	\$2,190,258	\$250,685	\$0	\$2,440,943		
FY 15-18 T		FY 15-18 Totals	\$3,002,356	\$343,634	\$0	\$3,345,990			
	·	Е	stimated Project Cost (YOE\$)	\$3,002,356	\$343,634	\$0	\$3,345,990		

Monday, June 05, 2017 Page 69 of 99





LEAD /	AGENCY	Portl	and					
PROJEC	CT NAME	Twenties Bikeway: NE Lombard - SE Crystal Springs						
Proje	ect IDs		Projec	t Description			Project Type	
ODOT KEY	17267	6.9 mil	les of bicycle boulevard improve	ements running	north-to-south	n routed along	Bike	
MTIP ID	70004	the No	rtheast and Southeast Twenties	blocks as throu	ugh movements	s permit.		
RTP ID	10230							
Ph	nase	Year	Fund Type	Federal	Minimum	Other	Total Amount	
				Amount	Local Match	Amount		
Preliminary	engineering	2016	OTHER	\$0	\$0	\$14,615	\$14,615	
Preliminary	engineering	2016	STP	\$775,504	\$88,760	\$0	\$864,264	
Constructio	n	2016	STP	\$1,322,346	\$151,348	\$0	\$1,473,694	
Constructio	n	2016	OTHER	\$0	\$0	\$1,747,160	\$1,747,160	
			FY 15-18 Totals	\$2,097,850	\$240,108	\$1,761,775	\$4,099,733	
			Stimated Project Cost (YOE\$)	\$2,097,850	\$240,108	\$1,761,775	\$4,099,733	

LEAD /	AGENCY	Sher	wood						
PROJEC	CT NAME	Ceda	Cedar Creek/Tonquin Trail: OR99W - Murdock Rd.						
Project IDs			Projec	t Description			Project Type		
ODOT KEY 18026 The trail will provide a major multi-r						Bike			
MTIP ID	70480		ting sections of the City current rian connections.	tly separated ar	nd without adeo	quate			
RTP ID									
Ph	nase	Year	Fund Type	Federal	Minimum	Other	Total Amount		
				Amount	Local Match	Amount			
Preliminary	engineering	2015	CMAQ	\$949,483	\$108,673	\$0	\$1,058,156		
Purchase rig	ght of way	2017	CMAQ	\$500,000	\$57,227	\$0	\$557,227		
Constructio	Construction		CMAQ	\$3,243,478	\$371,231	\$0	\$3,614,709		
FY 15-18 To			FY 15-18 Totals	\$4,692,961	\$537,131	\$0	\$5,230,092		
						<u> </u>			
		Е	Estimated Project Cost (YOE\$)				\$5,230,092		

LEAD A	AGENCY	Sher	wood							
PROJEC	T NAME	Cedar Creek/Tonquin Trail: Roy Rogers Rd - OR99W								
Proje	ect IDs		Projec	t Description			Project Type			
ODOT KEY	18280	Design	and construct a multi-use trail	Bike						
MTIP ID	70661									
RTP ID										
Ph	iase	Year	Fund Type	Federal	Minimum	Other	Total Amount			
				Amount	Local Match	Amount				
Planning		2015	CMAQ	\$419,039	\$47,961	\$0	\$467,000			
			FY 15-18 Totals	\$419,039	\$47,961	\$0	\$467,000			
		Е	stimated Project Cost (YOE\$)	\$419,039	\$47,961	\$0	\$467,000			

Monday, June 05, 2017 Page 70 of 99

Current Approved Project list with Approved Amendments



LEAD A	AGENCY	SMA	RT						
PROJEC	T NAME	2009	2009 Wilsonville/SMART Employer Program						
Proje	ect IDs		Projec	t Description			Project Type		
ODOT KEY	18117		employers in development of p	rograms that re	duce number o	f vehicle	Transportation		
MTIP ID	70222	miles ti	raveled				System Management		
RTP ID							Operations		
Ph	iase	Year	Fund Type	Federal	Minimum	Other	Total Amount		
				Amount	Local Match	Amount			
Transit		2015	STP	\$68,093	\$7,794	\$0	\$75,887		
			FY 15-18 Totals	\$68,093	\$7,794	\$0	\$75,887		
Estimated Project Cost (YOE\$)				\$68,093	\$7,794	\$0	\$75,887		

LEAD A	AGENCY	SMA	RT					
PROJEC	T NAME	2009 Wilsonville/SMART Employer Program						
Proje	ect IDs		Projec	t Description			Project Type	
ODOT KEY	18119	Assist	employers in development of p	rograms that re	duce number o	f vehicle	Transportation	
MTIP ID	70222	miles ti	raveled				System	
IVIIII ID	70222						Management	
RTP ID							Operations	
Ph	ase	Year	Fund Type	Federal	Minimum	Other	Total Amount	
				Amount	Local Match	Amount		
Transit		2016	STP	\$70,136	\$8,027	\$0	\$78,163	
FY 15-18 Totals				\$70,136	\$8,027	\$0	\$78,163	
		Е	Estimated Project Cost (YOE\$)	\$70,136	\$8,027	\$0	\$78,163	

LEAD AGENCY		SMA	RT							
PROJEC	T NAME	5310	5310 FY15 - Senior & Disabled							
Proje	ect IDs		Projec	t Description			Project Type			
ODOT KEY	19313	Service	es & Facility Improvements for E	Iderly & Disable	ed Customers F	Y15	Transit			
MTIP ID	70723	1								
RTP ID										
Ph	iase	Year	Fund Type	Federal	Minimum	Other	Total Amount			
				Amount	Local Match	Amount				
Transit		2017	5310 (80/20)	\$33,000	\$8,250	\$0	\$41,250			
			FY 15-18 Totals	\$33,000	\$8,250	\$0	\$41,250			
	<u> </u>	E	stimated Project Cost (YOE\$)	\$33,000	\$8,250	\$0	\$41,250			

Monday, June 05, 2017 Page 71 of 99

Current Approved Project list with Approved Amendments



LEAD A	AGENCY	SMA	RT						
PROJEC	T NAME	5310	5310 FY16 - Senior & Disabled						
Proje	ect IDs		Projec	t Description			Project Type		
ODOT KEY	19314	Service	es & Facility Improvements for E	Elderly & Disabl	ed Customers F	Y16	Transit		
MTIP ID	70724								
RTP ID									
Ph	ase	Year	Fund Type	Federal	Minimum	Other	Total Amount		
				Amount	Local Match	Amount			
Transit		2017	5310 (80/20)	\$36,000	\$9,000	\$0	\$45,000		
FY 15-18 Totals				\$36,000	\$9,000	\$0	\$45,000		
		Е	stimated Project Cost (YOE\$)	\$36,000	\$9,000	\$0	\$45,000		

LEAD A	AGENCY	SMA	RT							
PROJEC	T NAME	5310 FY17 - Senior & Disabled								
Proje	ect IDs		Projec	t Description			Project Type			
ODOT KEY	19315	Service	es & Facility Improvements for E	Iderly & Disable	ed Customers F	Y17	Transit			
MTIP ID	70725									
RTP ID										
Ph	ase	Year	Fund Type	Federal	Minimum	Other	Total Amount			
				Amount	Local Match	Amount				
Transit		2017	5310 (80/20)	\$39,000	\$9,750	\$0	\$48,750			
			FY 15-18 Totals	\$39,000	\$9,750	\$0	\$48,750			
		Е	stimated Project Cost (YOE\$)	\$39,000	\$9,750	\$0	\$48,750			

LEAD AGENCY		SMA	RT							
PROJEC	T NAME	5310	5310 FY18 - Senior & Disabled							
Proje	ect IDs		Projec	t Description			Project Type			
ODOT KEY	19316	Service	es & Facility Improvements for E	Elderly & Disable	ed Customers F	Y18	Transit			
MTIP ID	70726									
RTP ID										
Ph	iase	Year	Fund Type	Federal	Minimum	Other	Total Amount			
				Amount	Local Match	Amount				
Transit		2018	5310 (80/20)	\$41,000	\$10,250	\$0	\$51,250			
			FY 15-18 Totals	\$41,000	\$10,250	\$0	\$51,250			
	<u> </u>	E	stimated Project Cost (YOE\$)	\$41,000	\$10,250	\$0	\$51,250			

Monday, June 05, 2017 Page 72 of 99

Current Approved Project list with Approved Amendments



LEAD A	AGENCY	SMA	RT							
PROJEC	T NAME	5339 FY15 - Bus and Bus Facilities (Capital)								
Proje	Project IDs		Projec	t Description			Project Type			
ODOT KEY	19318	Bus an	d Bus Facility Upgrades (FY15)	Transit						
MTIP ID	70728									
RTP ID										
Ph	iase	Year	Fund Type	Federal Amount	Minimum Local Match	Other Amount	Total Amount			
Transit		2017	5339 FTA Alt Analysis	\$55,000	\$13,750	\$0	\$68,750			
FY 15-18 Tot			FY 15-18 Totals	\$55,000	\$13,750	\$0	\$68,750			
		E	stimated Project Cost (YOE\$)	\$55,000	\$13,750	\$0	\$68,750			

LEAD A	AGENCY	SMA	RT						
PROJEC	T NAME	5339 FY16 - Bus and Bus Facilities (Capital)							
Proje	ect IDs		Projec	t Description			Project Type		
ODOT KEY	19319	Bus an	d Bus Facility Upgrades (FY16)	Transit					
MTIP ID	70729								
RTP ID									
Ph	iase	Year	Fund Type	Federal	Minimum	Other	Total Amount		
				Amount	Local Match	Amount			
Transit		2017	5339 FTA Alt Analysis	\$60,000	\$15,000	\$0	\$75,000		
			FY 15-18 Totals	\$60,000	\$15,000	\$0	\$75,000		
				·			-		
		Е	Estimated Project Cost (YOE\$)	\$60,000	\$15,000	\$0	\$75,000		

LEAD AGENCY		SMA	RT							
PROJEC	T NAME	5339	5339 FY17 - Bus and Bus Facilities (Capital)							
Proje	Project IDs		Projec	t Description			Project Type			
ODOT KEY	ODOT KEY 19320 Bus and Bus Facility Upgrades (FY17)						Transit			
MTIP ID	70730									
RTP ID										
Ph	iase	Year	Fund Type	Federal	Minimum	Other	Total Amount			
				Amount	Local Match	Amount				
Transit		2017	5339 FTA Alt Analysis	\$65,000	\$16,250	\$0	\$81,250			
FY 15-18 T				\$65,000	\$16,250	\$0	\$81,250			
	·	E	stimated Project Cost (YOE\$)	\$65,000	\$16,250	\$0	\$81,250			

Monday, June 05, 2017 Page 73 of 99

Current Approved Project list with Approved Amendments



LEAD A	AGENCY	SMA	RT							
PROJEC	T NAME	5339 FY18 - Bus and Bus Facilities (Capital)								
Project IDs			Projec	t Description			Project Type			
ODOT KEY	19321	Bus an	d Bus Facility Upgrades (FY18)	Transit						
MTIP ID	70731									
RTP ID										
Ph	ase	Year	Fund Type	Federal Amount	Minimum Local Match	Other Amount	Total Amount			
Transit		2018	5339 FTA Alt Analysis	\$70,000	\$17,500	\$0	\$87,500			
FY 15-18 Totals			\$70,000	\$17,500	\$0	\$87,500				
							`			
			Estimated Project Cost (YOE\$)	\$70,000	\$17,500	\$0	\$87,500			

LEAD A	AGENCY	SMA	RT						
PROJEC	PROJECT NAME		FY 13 Bus and Bus Facilities (SMART)						
Proje	Project IDs		Project Description						
ODOT KEY	19135	Funds	for Bus and Bus Facilities				Transit		
MTIP ID	70790								
RTP ID									
Ph	nase	Year	Fund Type	Federal	Minimum	Other	Total Amount		
				Amount	Local Match	Amount			
Transit		2015	5339 FTA Alt Analysis	\$41,640	\$10,410	\$0	\$52,050		
FY 15-18 Totals			\$41,640	\$10,410	\$0	\$52,050			
	<u> </u>	_				<u> </u>			
	<u> </u>	E	Estimated Project Cost (YOE\$)	\$41,640	\$10,410	\$0	\$52,050		

LEAD /	AGENCY	SMA	RT					
PROJEC	T NAME	FY 13 Enhanced Mobility Program (SMART)						
Proje	ect IDs		Projec	t Description			Project Type	
ODOT KEY	19134	Enhan	ce mobility for seniors and indiv	viduals with disa	abilites		Transit	
MTIP ID	70791							
RTP ID								
Ph	iase	Year	Fund Type	Federal	Minimum	Other	Total Amount	
				Amount	Local Match	Amount		
Transit		2015	5310 (80/20)	\$16,113	\$4,028	\$0	\$20,141	
			FY 15-18 Totals	\$16,113	\$4,028	\$0	\$20,141	
		E	stimated Project Cost (YOE\$)	\$16,113	\$4,028	\$0	\$20,141	

Monday, June 05, 2017 Page 74 of 99

Current Approved Project list with Approved Amendments




LEAD A	AGENCY	SMA	RT						
PROJEC	T NAME	FY14	FY14 Bus and Bus Facilities (SMART)						
Proje	Project IDs		Projec	t Description			Project Type		
ODOT KEY	19137	Funds	for Bus and Bus Facilities				Transit		
MTIP ID	70793								
RTP ID									
Ph	ase	Year	Fund Type	Federal Amount	Minimum Local Match	Other Amount	Total Amount		
Transit		2015	5339 FTA Alt Analysis	\$45,471	\$11,368	\$0	\$56,839		
FY 15-18 Totals			\$45,471	\$11,368	\$0	\$56,839			
							·		
		E	Estimated Project Cost (YOE\$)	\$45,471	\$11,368	\$0	\$56,839		

LEAD A	AGENCY	SMA	RT					
PROJEC	T NAME	FY14 Enhanced Mobility Program (SMART)						
Proje	Project IDs		Projec	t Description			Project Type	
ODOT KEY	T KEY 19136 Enhanced mobility for seniors and individuals with disabilities						Transit	
MTIP ID	70792							
RTP ID								
Ph	ase	Year	Fund Type	Federal	Minimum	Other	Total Amount	
				Amount	Local Match	Amount		
Transit		2015	5310 (80/20)	\$15,573	\$3,893	\$0	\$19,466	
FY 15-18 Totals			\$15,573	\$3,893	\$0	\$19,466		
		Е	stimated Project Cost (YOE\$)	\$15,573	\$3,893	\$0	\$19,466	

LEAD A	LEAD AGENCY		RT							
PROJEC	T NAME	SMART ASSOCIATED IMPROVEMENTS & PREVENTATIVE MAINT 2014								
Proje	ect IDs		Projec	t Description			Project Type			
ODOT KEY	18029		Sec 5307 Appropriations For Tra	ansit Amenities	Improvements	and	Transit			
MTIP ID	70502	Preven	tative Maintenance.							
RTP ID										
Ph	iase	Year	Fund Type	Federal	Minimum	Other	Total Amount			
				Amount	Local Match	Amount				
Other (expla	ain)	2017	5307	\$3,500	\$875	\$0	\$4,375			
FY 15-18 Totals				\$3,500	\$875	\$0	\$4,375			
		Е	Estimated Project Cost (YOE\$)	\$3,500	\$875	\$0	\$4,375			

Monday, June 05, 2017 Page 75 of 99





LEAD A	AGENCY	SMA	RT					
PROJEC	T NAME	SMART ASSOCIATED IMPROVEMENTS & PREVENTATIVE MAINT 2015						
Proje	ect IDs		Projec	t Description			Project Type	
ODOT KEY	18030	1% of !	5307 Funds for Transit Amenitie	es Improvement	s and maintena	ance	Transit	
MTIP ID	70503							
RTP ID								
Ph	nase	Year	Fund Type	Federal Amount	Minimum Local Match	Other Amount	Total Amount	
Other (expla	ain)	2017	5307	\$3,500	\$875	\$0	\$4,375	
FY 15-18 Tota			FY 15-18 Totals	\$3,500	\$875	\$0	\$4,375	
		E	Estimated Project Cost (YOE\$)	\$3,500	\$875	\$0	\$4,375	

LEAD A	AGENCY	SMA	RT						
PROJEC	T NAME	SMAI	SMART ASSOCIATED IMPROVEMENTS & PREVENTATIVE MAINT 2016						
Proje	ect IDs		Projec	t Description			Project Type		
ODOT KEY	19305	5307 F	unds for Preventative Maintena	ance Associated	l Improvements	and Bus	Transit		
MTIP ID	70716	Fleet R	eplacement FY16						
RTP ID									
Ph	ase	Year	Fund Type	Federal	Minimum	Other	Total Amount		
				Amount	Local Match	Amount			
Transit		2017	5307	\$440,000	\$110,000	\$0	\$550,000		
FY 15-18 Totals			FY 15-18 Totals	\$440,000	\$110,000	\$0	\$550,000		
		E	stimated Project Cost (YOE\$)	\$440,000	\$110,000	\$0	\$550,000		

LEAD A	AGENCY	SMA	RT				Į.		
PROJEC	T NAME	SMAI	SMART ASSOCIATED IMPROVEMENTS & PREVENTATIVE MAINT 2017						
Proje	ect IDs		Projec	t Description			Project Type		
ODOT KEY	19306	5307 F	unds for Preventative Maintena	ance Associated	l Improvements	and Bus	Transit		
MTIP ID	70717	Fleet R	eplacement FY17						
RTP ID									
Ph	nase	Year	Fund Type	Federal	Minimum	Other	Total Amount		
				Amount	Local Match	Amount			
Transit		2017	5307	\$480,000	\$120,000	\$0	\$600,000		
FY 15-18 Totals			\$480,000	\$120,000	\$0	\$600,000			
		E	Estimated Project Cost (YOE\$)	\$480,000	\$120,000	\$0	\$600,000		

Monday, June 05, 2017 Page 76 of 99

Current Approved Project list with Approved Amendments



LEAD A	AGENCY	SMA	RT						
PROJEC	T NAME	SMAI	SMART ASSOCIATED IMPROVEMENTS & PREVENTATIVE MAINT 2018						
Proje	ect IDs		Projec	t Description			Project Type		
ODOT KEY	19307		unds for Preventative Maintena	ance Associated	Improvements	and Bus	Transit		
MTIP ID	70718	Fleet R	eplacement FY18						
RTP ID									
Ph	ase	Year	Fund Type	Federal	Minimum	Other	Total Amount		
				Amount	Local Match	Amount			
Transit		2018	5307	\$500,000	\$125,000	\$0	\$625,000		
FY 15-18 Totals			\$500,000	\$125,000	\$0	\$625,000			
		E	stimated Project Cost (YOE\$)	\$500,000	\$125,000	\$0	\$625,000		

LEAD A	AGENCY	SMA	RT						
PROJEC	T NAME	SMAF	SMART Bus Capital Associated Improvements & Preventative Maint 2014						
Proje	ect IDs		Projec	t Description			Project Type		
ODOT KEY	18027	5307 F	unds for maintenance assorted	improvements	and bus fleet r	eplacement.	Transit		
MTIP ID	70500								
RTP ID									
Ph	nase	Year	Fund Type	Federal	Minimum	Other	Total Amount		
				Amount	Local Match	Amount			
Other (expla	ain)	2016	5307 (FF91 - 80/20)	\$376,000	\$94,000	\$0	\$470,000		
FY 15-18 Totals			\$376,000	\$94,000	\$0	\$470,000			
		Е	stimated Project Cost (YOE\$)	\$376,000	\$94,000	\$0	\$470,000		

LEAD A	AGENCY	SMA	RT						
PROJEC	PROJECT NAME		SMART Bus Capital Associated Improvements & Preventative Maint 2015						
Proje	ect IDs		Projec	t Description			Project Type		
ODOT KEY	18028	5307 F	unds for maintenance improve	ments and bus	fleet replaceme	ent.	Transit		
MTIP ID	70501								
RTP ID									
Ph	iase	Year	Fund Type	Federal	Minimum	Other	Total Amount		
				Amount	Local Match	Amount			
Other (expla	ain)	2016	5307	\$352,000	\$88,000	\$0	\$440,000		
			FY 15-18 Totals	\$352,000	\$88,000	\$0	\$440,000		
		Е	stimated Project Cost (YOE\$)	\$352,000	\$88,000	\$0	\$440,000		

Monday, June 05, 2017 Page 77 of 99

Current Approved Project list with Approved Amendments



LEAD A	AGENCY	SMA	RT						
PROJEC	T NAME	SMART Bus Maintenance & Bus Related Improvements 2013							
Proje	ect IDs		Projec	t Description			Project Type		
ODOT KEY	17302		aintenance and Bus related Sof	tware Planning	Security & Ame	enity	Transit		
MTIP ID	70335	improv	ements						
RTP ID									
Ph	ase	Year	Fund Type	Federal	Minimum	Other	Total Amount		
				Amount	Local Match	Amount			
Transit		2015	5307	\$470,292	\$117,573	\$0	\$587,865		
FY 15-18 Totals			\$470,292	\$117,573	\$0	\$587,865			
		Е	Estimated Project Cost (YOE\$)	\$470,292	\$117,573	\$0	\$587,865		

LEAD A	AGENCY	SMA	RT							
PROJEC	T NAME	SMART Bus/Rail Transit Enhancements FY13								
Proje	ect IDs		Projec	t Description			Project Type			
ODOT KEY	17304	1% Of	Sec 5307 Appropriations For Tra	Transit						
MTIP ID	70337									
RTP ID										
Ph	iase	Year	Fund Type	Federal	Minimum	Other	Total Amount			
				Amount	Local Match	Amount				
Transit		2015	5307	\$5,600	\$1,400	\$0	\$7,000			
FY 15-18 Totals				\$5,600	\$1,400	\$0	\$7,000			
		<u>'</u>		·			·			
		Е	Estimated Project Cost (YOE\$)	\$5,600	\$1,400	\$0	\$7,000			

LEAD A	LEAD AGENCY		RT								
PROJEC	T NAME	SMAF	SMART Employer Program 2016								
Proje	ect IDs		Projec	t Description			Project Type				
ODOT KEY	19707	TDM S	trategies to manage congestion	and reduce air	pollution		TSMO/TDM				
MTIP ID	70842										
RTP ID											
Ph	iase	Year	Fund Type	Federal	Minimum	Other	Total Amount				
				Amount	Local Match	Amount					
Other (expla	ain)	2016	STP	\$76,639	\$8,772	\$0	\$85,411				
FY 15-18 Totals				\$76,639	\$8,772	\$0	\$85,411				
		Е	stimated Project Cost (YOE\$)	\$76,639	\$8,772	\$0	\$85,411				

Monday, June 05, 2017 Page 78 of 99

Current Approved Project list with Approved Amendments



LEAD A	AGENCY	SMA	RT							
PROJEC	T NAME	SMAI	SMART Mass Transit Vehicle Replacement (13-15)							
Proje	Project IDs		Projec	t Description			Project Type			
ODOT KEY	18727	Mass t	ransit vehicle replacement	Transit						
MTIP ID	70641									
RTP ID		1								
Ph	iase	Year	Fund Type	Federal Amount	Minimum Local Match	Other Amount	Total Amount			
Other (expla	ain)	2015	State STP (M240)	\$637,084	\$72,917	\$0	\$710,001			
FY 15-18 Totals			\$637,084	\$72,917	\$0	\$710,001				
							-			
		E	Estimated Project Cost (YOE\$)	\$637,084	\$72,917	\$0	\$710,001			

LEAD /	AGENCY	SMA	RT						
PROJEC	CT NAME	Wilsonville - 5310 E&D Transit Capital STP Transfer (2015-2017)							
Project IDs			Projec	t Description			Project Type		
ODOT KEY	19559	Vehicle	e Purchase	Transit					
MTIP ID	70827								
RTP ID									
Ph	nase	Year	Fund Type	Federal	Minimum	Other	<b>Total Amount</b>		
				Amount	Local Match	Amount			
Other (expla	ain)	2015	STP	\$68,195	\$7,805	\$0	\$76,000		
FY 15-18 Totals			\$68,195	\$7,805	\$0	\$76,000			
				·			·		
		E	stimated Project Cost (YOE\$)	\$68,195	\$7,805	\$0	\$76,000		

LEAD /	AGENCY	SMAI	RT						
PROJEC	T NAME	Wilso	Wilsonville SMART Employer Program - 2014						
Proje	ect IDs		Projec	t Description			Project Type		
ODOT KEY	19056	TDM st	trategies to manage congestion	and reduce air	pollution		Transportation		
MTIP ID	70700	_					System		
IVITIF ID	70700						Management		
RTP ID							Operations		
Ph	nase	Year	Fund Type	Federal	Minimum	Other	Total Amount		
				Amount	Local Match	Amount			
Other (expla	ain)	2016	STP	\$72,240	\$8,268	\$0	\$80,508		
FY 15-18 Totals			\$72,240	\$8,268	\$0	\$80,508			
		Е	stimated Project Cost (YOE\$)	\$72,240	\$8,268	\$0	\$80,508		

Monday, June 05, 2017 Page 79 of 99

Current Approved Project list with Approved Amendments



LEAD A	LEAD AGENCY		RT					
PROJEC	T NAME	Wilsonville SMART Employer Program - 2015						
Proje	ect IDs		Projec	t Description			Project Type	
ODOT KEY	19054	TDM s	trategies to manage congestion	and reduce air	pollution		Transportation	
MTIP ID	70702						System Management	
RTP ID							Operations	
Ph	nase	Year	Fund Type	Federal Amount	Minimum Local Match	Other Amount	Total Amount	
Other (expla	ain)	2015	STP	\$74,407	\$8,516	\$0	\$82,923	
FY 15-18 Totals			FY 15-18 Totals	\$74,407	\$8,516	\$0	\$82,923	
		E	stimated Project Cost (YOE\$)	\$74,407	\$8,516	\$0	\$82,923	

LEAD A	AGENCY	SMA	RT						
PROJEC	CT NAME	Wilso	Wilsonville SMART: CNG Fueling Station						
Proje	ect IDs		Projec	t Description			Project Type		
ODOT KEY 19193 Construct a Compressed Natural Gas fueling				ueling station t	o dispense rene	ewable	Other		
MTIP ID	70814	natural	gas.						
RTP ID									
Ph	nase	Year	Fund Type	Federal Amount	Minimum Local Match	Other Amount	Total Amount		
Other (expla	ain)	2015	OTHER	\$53,012	\$0	\$0	\$53,012		
Other (expla	ain)	2015	CMAQ - State	\$96,000	\$10,988	\$0	\$106,988		
			FY 15-18 Totals	\$149,012	\$10,988	\$0	\$160,000		
		E	stimated Project Cost (YOE\$)	\$149,012	\$10,988	\$0	\$160,000		

LEAD /	AGENCY	Tigar	<sup>-</sup> d					
PROJEC	CT NAME	Durham Rd/Upper Boones Ferry Rd. OR99W - I-5						
Proje	ect IDs		Projec	t Description			Project Type	
ODOT KEY	18311	Design	upgrades to signal hardware a	nd communicat	ion. Add adapti	ve signal	Transportation	
MTIP ID	70647	timing	and detection				System Management	
RTP ID							Operations	
Ph	nase	Year	Fund Type	Federal	Minimum	Other	Total Amount	
				Amount	Local Match	Amount		
Other (expla	ain)	2015	STP	\$262,909	\$30,091	\$0	\$293,000	
Preliminary	engineering	2016	STP	\$291,300	\$33,341	\$0	\$324,641	
Constructio	n	2017	OTHER	\$0	\$0	\$123,641	\$123,641	
Constructio	n	2017	STP	\$445,790	\$51,023	\$0	\$496,813	
FY 15-18 Totals				\$999,999	\$114,455	\$123,641	\$1,238,095	
	Estimated Project Cost (YOE\$)				\$114,455	\$123,641	\$1,238,095	

Monday, June 05, 2017 Page 80 of 99

Current Approved Project list with Approved Amendments



LEAD /	AGENCY	Tigar	<sup>-</sup> d					
PROJEC	CT NAME	Fanno Crk Trail: Woodard Pk to Bonita Rd/85th Ave - Tualatin BR						
Proje	ect IDs		Projec	t Description			Project Type	
ODOT KEY	19327	-	oject will construct four section				Roads and Bridges	
MTIP ID	70690	Park to	Bonita Road and 85th Avenue	to Tualatin Rive	r Bridge in Tiga	rd.		
RTP ID	10766							
Ph	nase	Year	Fund Type	Federal	Minimum	Other	Total Amount	
				Amount	Local Match	Amount		
Preliminary	engineering	2017	CMAQ	\$1,100,000	\$125,900	\$0	\$1,225,900	
Preliminary	engineering	2017	STP	\$51,424	\$5,886	\$0	\$57,310	
Purchase rig	ght of way	2018	CMAQ	\$250,000	\$28,614	\$0	\$278,614	
Constructio	n	2018	CMAQ	\$3,000,000	\$343,363	\$0	\$3,343,363	
FY 15-18 Totals			\$4,401,424	\$503,763	\$0	\$4,905,187		
	<u> </u>							
	Estimated Project Cost (YOE\$)				\$503,763	\$0	\$4,905,187	

LEAD /	LEAD AGENCY		<sup>-</sup> d					
PROJEC	CT NAME	Main St Ph2: Rail Corridor-Scoffins						
Proje	ect IDs		Projec	t Description			Project Type	
ODOT KEY	17757	Green	street retrofit pedestrian amen	Pedestrian				
MTIP ID	70594							
RTP ID								
Ph	nase	Year	Fund Type	Federal	Minimum	Other	Total Amount	
				Amount	Local Match	Amount		
Preliminary	engineering	2017	Local (Tigard)	\$0	\$0	\$445,782	\$445,782	
Purchase rig	ght of way	2018	Local (Tigard)	\$0	\$0	\$167,168	\$167,168	
Constructio	n	2018	Local (Tigard)	\$0	\$0	\$1,612,050	\$1,612,050	
FY 15-18 Totals			\$0	\$0	\$2,225,000	\$2,225,000		
Estimated Project Cost (YOI			Stimated Project Cost (YOE\$)	\$0	\$0	\$2,225,000	\$2,225,000	

LEAD A	AGENCY	Tigar	d							
PROJEC	CT NAME	SW W	SW Walnut St (Teideman-116th)							
Proje	ect IDs		Projec	t Description			Project Type			
ODOT KEY	17538	Widen	roadway to 5 lanes	Roadway and						
MTIP ID	70440						bridge			
RTP ID										
Ph	nase	Year	Fund Type	Federal	Minimum	Other	Total Amount			
				Amount	Local Match	Amount				
Construction	n	2015	Local (Tigard)	\$0	\$0	\$1,404,000	\$1,404,000			
			FY 15-18 Totals	\$0	\$0	\$1,404,000	\$1,404,000			
		_	Prior Years' Totals	\$0	\$0	\$446,000	\$446,000			
		Е	stimated Project Cost (YOE\$)	\$0	\$0	\$1,850,000	\$1,850,000			

Monday, June 05, 2017 Page 81 of 99

Current Approved Project list with Approved Amendments



LEAD A	AGENCY	TriM	et							
PROJEC	T NAME	2015	2015 Regional High Capacity Transit Bond Payment							
Proje	ect IDs		Projec	t Description			Project Type			
ODOT KEY	18043		ng to meet the existing commitr				Transit			
MTIP ID	70529		regional contribution to the I-7 ville commuter rail projects.	205/Mall light ra	ail and Beaverto	on to				
RTP ID			issurface commuter run projects.							
Ph	ase	Year	Fund Type	Federal Amount	Minimum Local Match	Other Amount	Total Amount			
Other (expla	ain)	2015	CMAQ	\$9,300,000	\$1,064,427	\$0	\$10,364,427			
FY 15-18 Totals				\$9,300,000	\$1,064,427	\$0	\$10,364,427			
		E	Estimated Project Cost (YOE\$)	\$9,300,000	\$1,064,427	\$0	\$10,364,427			

LEAD A	AGENCY	TriM	et					
PROJEC	T NAME	2015 Regional High Capacity Transit Bond Payment						
Proje	ect IDs		Projec	t Description			Project Type	
ODOT KEY	18047		ng to meet the existing commitr				Transit	
MTIP ID	70513		regional contribution to the I-2 ville commuter rail projects.	205/Mall light ra	ail and Beaverto	on to		
RTP ID			, ,					
Ph	ase	Year	Fund Type	Federal	Minimum	Other	Total Amount	
				Amount	Local Match	Amount		
Other (expla	ain)	2015	CMAQ	\$700,000	\$80,118	\$0	\$780,118	
FY 15-18 Totals				\$700,000	\$80,118	\$0	\$780,118	
	<u> </u>	Е	Estimated Project Cost (YOE\$)	\$700,000	\$80,118	\$0	\$780,118	

LEAD A	AGENCY	TriM	et						
PROJEC	T NAME	2015	2015 State of Good Repair Program						
Proje	ect IDs		Projec	t Description			Project Type		
ODOT KEY	OT KEY 18454 Maintain and refurbish light rail vehicles tracking and stations						Transit		
MTIP ID	70628								
RTP ID									
Ph	iase	Year	Fund Type	Federal	Minimum	Other	Total Amount		
				Amount	Local Match	Amount			
Other (expla	ain)	2015	5337	\$585,000	\$146,250	\$0	\$731,250		
			FY 15-18 Totals	\$585,000	\$146,250	\$0	\$731,250		
	<u> </u>	E	Estimated Project Cost (YOE\$)	\$585,000	\$146,250	\$0	\$731,250		

Monday, June 05, 2017 Page 82 of 99

Current Approved Project list with Approved Amendments



LEAD /	AGENCY	TriM	et						
PROJEC	CT NAME	2015	2015 TriMet Bus and Bus Facilities (5339)						
Proje	Project IDs		Project Description						
ODOT KEY	18704	Replac	e rehabilitate purchase buses a	nd related equi	pment		Transit		
MTIP ID	70637								
RTP ID									
Ph	nase	Year	Fund Type	Federal	Minimum	Other	Total Amount		
				Amount	Local Match	Amount			
Other (expla	ain)	2015	5339 FTA Alt Analysis	\$2,900,000	\$725,000	\$0	\$3,625,000		
Other (expla	ain)	2015	OTHER	\$0	\$0	\$25,000,000	\$25,000,000		
			FY 15-18 Totals	\$2,900,000	\$725,000	\$25,000,000	\$28,625,000		
		E	stimated Project Cost (YOE\$)	\$2,900,000	\$725,000	\$25,000,000	\$28,625,000		

LEAD /	AGENCY	TriM	et							
PROJEC	CT NAME	2015	2015 Trimet Enhance Mobility Program							
Proje	ect IDs		Projec	t Description			Project Type			
ODOT KEY	18049	Service	es And Facility Improvements In	Transit						
MTIP ID	70515									
RTP ID										
Ph	nase	Year	Fund Type	Federal	Minimum	Other	Total Amount			
				Amount	Local Match	Amount				
Other (expla	ain)	2015	5310 (50/50)	\$1,931,250	\$1,931,250	\$0	\$3,862,500			
FY 15-18 Totals				\$1,931,250	\$1,931,250	\$0	\$3,862,500			
Estimated Project Cost (YC				\$1,931,250	\$1,931,250	\$0	\$3,862,500			

LEAD A	AGENCY	TriM	et						
PROJEC	T NAME	2015	2015 TriMet Preventative Maintenance (TOD)						
Proje	ect IDs		Projec	t Description			Project Type		
ODOT KEY	18010	The TC	DD program works directly with	developers and	l local jurisdiction	ons to create	Transit oriented		
MTIP ID	70492		downtowns main streets and sales near transit.	tation areas by	helping to char	nge land use	development		
RTP ID									
Ph	ase	Year	Fund Type	Federal	Minimum	Other	Total Amount		
				Amount	Local Match	Amount			
Other (expla	ain)	2015	STP	\$2,975,000	\$340,502	\$0	\$3,315,502		
FY 15-18 Totals			\$2,975,000	\$340,502	\$0	\$3,315,502			
		E	stimated Project Cost (YOE\$)	\$2,975,000	\$340,502	\$0	\$3,315,502		

Monday, June 05, 2017 Page 83 of 99

Current Approved Project list with Approved Amendments



LEAD A	AGENCY	TriM	et					
PROJEC	T NAME	2015 TriMet Rail Prev Maint (Reg Transit Bond Pmt)						
Proje	Project IDs		Projec	t Description			Project Type	
ODOT KEY	18045	Capita	l Maintenance for Bus and Rail	Transit				
MTIP ID	70511							
RTP ID		_						
Ph	ase	Year	Fund Type	Federal	Minimum	Other	Total Amount	
				Amount	Local Match	Amount		
Other (expla	ain)	2015	STP	\$5,000,000	\$572,272	\$0	\$5,572,272	
FY 15-18 Totals			FY 15-18 Totals	\$5,000,000	\$572,272	\$0	\$5,572,272	
	<u> </u>	E	Stimated Project Cost (YOE\$)	\$5,000,000	\$572,272	\$0	\$5,572,272	

LEAD A	AGENCY	TriM	et						
PROJEC	T NAME	2016 TriMet Enhance Mobility Program							
Proje	Project IDs		Projec	t Description			Project Type		
ODOT KEY	19345	Service	es & Facility Improvements In Ex	Transit					
MTIP ID	70747								
RTP ID									
Ph	iase	Year	Fund Type	Federal	Minimum	Other	Total Amount		
				Amount	Local Match	Amount			
Transit		2017	5310 (80/20)	\$2,000,000	\$500,000	\$0	\$2,500,000		
FY 15-18 Totals			\$2,000,000	\$500,000	\$0	\$2,500,000			
	<u> </u>	E	stimated Project Cost (YOE\$)	\$2,000,000	\$500,000	\$0	\$2,500,000		

LEAD A	AGENCY	TriM	et							
PROJEC	T NAME	2017	2017 TriMet Enhance Mobility Program							
Proje	ect IDs		Projec	t Description			Project Type			
ODOT KEY	19346	Service	es & Facility Improvements In E	xcess Of ADA Re	equirements.		Transit			
MTIP ID	70748									
RTP ID										
Ph	iase	Year	Fund Type	Federal	Minimum	Other	Total Amount			
				Amount	Local Match	Amount				
Transit		2017	5310 (80/20)	\$2,048,863	\$512,216	\$0	\$2,561,079			
			FY 15-18 Totals	\$2,048,863	\$512,216	\$0	\$2,561,079			
	·	E	stimated Project Cost (YOE\$)	\$2,048,863	\$512,216	\$0	\$2,561,079			

Monday, June 05, 2017 Page 84 of 99

Current Approved Project list with Approved Amendments



LEAD A	AGENCY	TriM	et						
PROJEC	T NAME	2018	2018 TriMet Enhance Mobility Program						
Proje	ect IDs		Projec	t Description			Project Type		
ODOT KEY	19347	Service	es & Facility Improvements In Ex	xcess Of ADA Re	equirements.		Transit		
MTIP ID	70749								
RTP ID									
Ph	iase	Year	Fund Type	Federal	Minimum	Other	Total Amount		
				Amount	Local Match	Amount			
Transit		2018	5310 (80/20)	\$1,881,494	\$470,374	\$0	\$2,351,868		
FY 15-18 Totals				\$1,881,494	\$470,374	\$0	\$2,351,868		
Es			stimated Project Cost (YOE\$)	\$1,881,494	\$470,374	\$0	\$2,351,868		

LEAD /	AGENCY	TriM	et					
PROJEC	CT NAME	Bus & Rail Preventive Maintenance (FY15)						
Project IDs			Projec	ct Description			Project Type	
ODOT KEY	18039	Capita	Maintenance For Bus And Rai	Transit				
MTIP ID	70525							
RTP ID								
Ph	nase	Year	Fund Type	Federal	Minimum	Other	Total Amount	
				Amount	Local Match	Amount		
Transit		2015	5307	\$37,468,200	\$9,367,050	\$0	\$46,835,250	
FY 15-18 Totals			\$37,468,200	\$9,367,050	\$0	\$46,835,250		
E			stimated Project Cost (YOE\$)	\$37,468,200	\$9,367,050	\$0	\$46,835,250	

LEAD /	AGENCY	TriM	et							
PROJEC	T NAME	Bus a	Bus and Rail Preventive Maintenance (RFFA-2018)							
Proje	ect IDs		Project Description							
ODOT KEY	20839	Capital	Maintenance For Bus and Rail	(Regional Flexib	ole Fund Allocat	ion Fund	Transit			
MTIP ID	70937	Exchan	nange)							
RTP ID										
Ph	nase	Year	Fund Type	Federal	Minimum	Other	Total Amount			
				Amount	Local Match	Amount				
Transit		2018	STBG-URBAN	\$2,354,155	\$269,444	\$0	\$2,623,599			
FY 15-18 Totals				\$2,354,155	\$269,444	\$0	\$2,623,599			
			stimated Project Cost (YOE\$)	\$2,354,155	\$269,444	\$0	\$2,623,599			

Monday, June 05, 2017 Page 85 of 99

Current Approved Project list with Approved Amendments



LEAD A	AGENCY	TriM	et							
PROJEC	T NAME	Bus P	Bus Purchase (5339 Funds)							
Proje	Project IDs		Projec	t Description			Project Type			
ODOT KEY	19329	Bus Pu	rchase				Transit			
MTIP ID	70732									
RTP ID										
Ph	iase	Year	Fund Type	Federal	Minimum	Other	Total Amount			
				Amount	Local Match	Amount				
Transit		2017	5339 FTA Alt Analysis	\$3,168,908	\$792,227	\$25,000,000	\$28,961,135			
FY 15-18 Totals			\$3,168,908	\$792,227	\$25,000,000	\$28,961,135				
		E	stimated Project Cost (YOE\$)	\$3,168,908	\$792,227	\$25,000,000	\$28,961,135			

LEAD A	AGENCY	TriM	et						
PROJEC	T NAME	Bus P	Bus Purchase (5339 Funds)						
Proje	ect IDs		Projec	t Description			Project Type		
ODOT KEY	19330	Bus Pu	rchase				Transit		
MTIP ID	70733								
RTP ID									
Ph	ase	Year	Fund Type	Federal	Minimum	Other	Total Amount		
				Amount	Local Match	Amount			
Transit		2017	5339 FTA Alt Analysis	\$3,263,976	\$815,994	\$25,000,000	\$29,079,970		
FY 15-18 Totals			FY 15-18 Totals	\$3,263,976	\$815,994	\$25,000,000	\$29,079,970		
		Е	stimated Project Cost (YOE\$)	\$3,263,976	\$815,994	\$25,000,000	\$29,079,970		

LEAD A	AGENCY	TriM	et						
PROJEC	T NAME	Bus P	Bus Purchase (5339 Funds)						
Proje	ect IDs		Projec	t Description			Project Type		
ODOT KEY	19331	Bus Pu	rchase				Transit		
MTIP ID	70734								
RTP ID									
Ph	iase	Year	Fund Type	Federal	Minimum	Other	Total Amount		
				Amount	Local Match	Amount			
Transit		2018	5339 FTA Alt Analysis	\$3,361,895	\$840,474	\$25,000,000	\$29,202,369		
FY 15-18 Tota			FY 15-18 Totals	\$3,361,895	\$840,474	\$25,000,000	\$29,202,369		
		Е	stimated Project Cost (YOE\$)	\$3,361,895	\$840,474	\$25,000,000	\$29,202,369		

Monday, June 05, 2017 Page 86 of 99

Current Approved Project list with Approved Amendments



LEAD A	AGENCY	TriM	et						
PROJEC	T NAME	FY16	FY16 Bus & Rail Preventive Maint						
Proje	Project IDs		Projec	t Description			Project Type		
ODOT KEY	19339	Capita	Maintenance For Bus and Rail				Transit		
MTIP ID	70741								
RTP ID		1							
Ph	ase	Year	Fund Type	Federal Amount	Minimum Local Match	Other Amount	Total Amount		
Transit		2016	5337	\$18,510,000	\$4,627,500	\$29,200,000	\$52,337,500		
FY 15-18 Totals			\$18,510,000	\$4,627,500	\$29,200,000	\$52,337,500			
Estimated Project Cost (YOE\$)			stimated Project Cost (YOE\$)	\$18,510,000	\$4,627,500	\$29,200,000	\$52,337,500		

LEAD A	AGENCY	TriM	et						
PROJEC	T NAME	FY16 Bus & Rail Preventive Maint (5307)							
Project IDs			Projec	ct Description			Project Type		
ODOT KEY	19332	19332 Capital Maintenance For Bus And Rail							
MTIP ID	70735								
RTP ID									
Ph	nase	Year	Fund Type	Federal	Minimum	Other	Total Amount		
				Amount	Local Match	Amount			
Transit		2017	5307	\$37,844,293	\$9,461,073	\$0	\$47,305,366		
FY 15-18 Totals			\$37,844,293	\$9,461,073	\$0	\$47,305,366			
	<u> </u>	E	Estimated Project Cost (YOE\$)	\$37,844,293	\$9,461,073	\$0	\$47,305,366		

LEAD A	AGENCY	TriM	et						
PROJEC	T NAME	FY17	FY17 Bus & Rail Preventive Maint						
Proje	ect IDs		Projec	t Description			Project Type		
ODOT KEY	19340	Capita	Maintenance For Bus and Rail				Transit		
MTIP ID	70742								
RTP ID									
Ph	iase	Year	Fund Type	Federal	Minimum	Other	Total Amount		
				Amount	Local Match	Amount			
Transit		2017	5337	\$21,069,068	\$5,267,267	\$29,200,000	\$55,536,335		
FY 15-18 Totals			\$21,069,068	\$5,267,267	\$29,200,000	\$55,536,335			
		Е	stimated Project Cost (YOE\$)	\$21,069,068	\$5,267,267	\$29,200,000	\$55,536,335		

Monday, June 05, 2017 Page 87 of 99

Current Approved Project list with Approved Amendments



LEAD A	AGENCY	TriM	et						
PROJEC	T NAME	FY17 Bus & Rail Preventive Maint (5307)							
Proje	ect IDs		Projec	ct Description			Project Type		
ODOT KEY	19333	Capita	Maintenance For Bus And Rail				Transit		
MTIP ID	70736								
RTP ID		1							
Ph	iase	Year	Fund Type	Federal Amount	Minimum Local Match	Other Amount	Total Amount		
Transit		2017	5307	\$38,870,812	\$9,717,703	\$0	\$48,588,515		
FY 15-18 Totals			\$38,870,812	\$9,717,703	\$0	\$48,588,515			
		E	stimated Project Cost (YOE\$)	\$38,870,812	\$9,717,703	\$0	\$48,588,515		

LEAD A	AGENCY	TriM	et						
PROJEC	PROJECT NAME		FY18 Bus & Rail Preventive Maint						
Project IDs			Projec	ct Description			Project Type		
ODOT KEY	19341	Capita	l Maintenance For Bus and Rail				Transit		
MTIP ID	70743								
RTP ID									
Ph	iase	Year	Fund Type	Federal	Minimum	Other	Total Amount		
				Amount	Local Match	Amount			
Transit		2018	5337	\$25,887,564	\$6,471,891	\$29,200,000	\$61,559,455		
FY 15-18 Totals			\$25,887,564	\$6,471,891	\$29,200,000	\$61,559,455			
		E	Stimated Project Cost (YOE\$)	\$25,887,564	\$6,471,891	\$29,200,000	\$61,559,455		

LEAD AGENCY		TriM	et	TriMet						
PROJEC	T NAME	FY18	FY18 Bus & Rail Preventive Maint (5307)							
Proje	ect IDs		Projec	ct Description			Project Type			
ODOT KEY	19334	Capita	l Maintenance For Bus And Rail	Transit						
MTIP ID	70737									
RTP ID										
Ph	ase	Year	Fund Type	Federal	Minimum	Other	Total Amount			
				Amount	Local Match	Amount				
Transit		2018	5307	\$39,202,589	\$9,800,647	\$0	\$49,003,236			
FY 15-18 Totals				\$39,202,589	\$9,800,647	\$0	\$49,003,236			
Estimated Project Cost (YOE\$)				\$39,202,589	\$9,800,647	\$0	\$49,003,236			

Monday, June 05, 2017 Page 88 of 99

Current Approved Project list with Approved Amendments



LEAD /	AGENCY	TriMe	et	TriMet							
PROJEC	CT NAME	High (	High Capacity Transit Bond - 2016								
Proje	ect IDs		Projec	ct Description			Project Type				
ODOT KEY	19351	Fundin	g for development and constru	uction of the reg	ion's high capa	city transit	Transit				
MTIP ID	70715	system.									
RTP ID											
Ph	nase	Year	Fund Type	Federal	Minimum	Other	Total Amount				
				Amount	Local Match	Amount					
Other (expla	ain)	2016	STP	\$5,000,000	\$572,272	\$0	\$5,572,272				
Other (expla	ain)	2016	CMAQ	\$11,000,000	\$1,258,999	\$0	\$12,258,999				
FY 15-18 Totals				\$16,000,000	\$1,831,271	\$0	\$17,831,271				
							-				
Estimated Project Cost (YOE\$)				\$16,000,000	\$1,831,271	\$0	\$17,831,271				

LEAD /	AGENCY	TriM	et						
PROJEC	CT NAME	High (	High Capacity Transit Bond - 2017						
Project IDs			Projec	ct Description			Project Type		
ODOT KEY	19352	Fundin	ig for the regions long term cor	nmitment to pa	y for developm	ent of the	Transit		
MTIP ID	70796	high ca	pacity transit (HCT) system.						
RTP ID									
Ph	nase	Year	Fund Type	Federal Amount	Minimum Local Match	Other Amount	Total Amount		
Other (expla	ain)	2017	STP	\$5,000,000	\$572,272	\$0	\$5,572,272		
Other (expla	ain)	2017	CMAQ	\$11,000,000	\$1,258,999	\$0	\$12,258,999		
FY 1			FY 15-18 Totals	\$16,000,000	\$1,831,271	\$0	\$17,831,271		
		E	Estimated Project Cost (YOE\$)	\$16,000,000	\$1,831,271	\$0	\$17,831,271		

LEAD /	AGENCY	TriM	et							
PROJEC	CT NAME	High	High Capacity Transit Bond - 2018							
Proje	ect IDs		Projec	ct Description			Project Type			
ODOT KEY	19353	Fundin	ng for the regions long term cor	nmitment to pa	y for developm	ent of the	Transit			
MTIP ID	70797	high ca	pacity transit (HCT) system.							
RTP ID										
Ph	nase	Year	Fund Type	Federal	Minimum	Other	Total Amount			
				Amount	Local Match	Amount				
Other (expla	ain)	2018	STP	\$5,000,000	\$572,272	\$0	\$5,572,272			
Other (expla	ain)	2018	CMAQ	\$11,000,000	\$1,258,999	\$0	\$12,258,999			
			FY 15-18 Totals	\$16,000,000	\$1,831,271	\$0	\$17,831,271			
						_				
		E	stimated Project Cost (YOE\$)	\$16,000,000	\$1,831,271	\$0	\$17,831,271			

Monday, June 05, 2017 Page 89 of 99

Current Approved Project list with Approved Amendments



LEAD /	AGENCY	TriM	et					
PROJEC	CT NAME	Low or No-Emission (Lo-No) Bus Program - FY 16						
Proje	ect IDs		Projec	t Description			Project Type	
ODOT KEY	20578	Purcha	se zero emission battery electr	Transit				
MTIP ID	70868							
RTP ID								
Ph	nase	Year	Fund Type	Federal	Minimum	Other	Total Amount	
				Amount	Local Match	Amount		
Transit		2017	OTHER	\$0	\$0	\$3,258,235	\$3,258,235	
Transit		2017	5339 (c)	\$3,405,750	\$601,015	\$0	\$4,006,765	
FY 15-18 Totals			FY 15-18 Totals	\$3,405,750	\$601,015	\$3,258,235	\$7,265,000	
	Estimated Project Cost (YOE\$)				\$601,015	\$3,258,235	\$7,265,000	

LEAD A	AGENCY	TriM	et							
PROJEC	T NAME	North	North Hillsboro Job Connector Shuttle 2016							
Project IDs			Projec	t Description			Project Type			
ODOT KEY	19710	Add K1	.9710 North Hillsboro Job Conn	ector Shuttle 20	016 by transferi	ring \$350000	Transit			
MTIP ID	70849	each fro	om K18039 and K19332 per Me	tro resolution 1	.4-4665. Correc	t rounding on				
RTP ID										
Ph	ase	Year	Fund Type	Federal	Minimum	Other	Total Amount			
				Amount	Local Match	Amount				
Other (expla	ain)	2017	5307 (50/50)	\$350,000	\$350,000	\$0	\$700,000			
FY 15-18 Totals			\$350,000	\$350,000	\$0	\$700,000				
		E	stimated Project Cost (YOE\$)	\$350,000	\$350,000	\$0	\$700,000			

LEAD A	AGENCY	TriM	et						
PROJEC	T NAME	North	North Hillsboro Job Connector Shuttle 2017						
Proje	ect IDs		Projec	t Description			Project Type		
ODOT KEY	19711		nent a new job connector shutt			•	Transit		
MTIP ID	70856		ting low and middle wage work ial District	ers transit need	ls within the No	orth Hillsboro			
RTP ID									
Ph	iase	Year	Fund Type	Federal	Minimum	Other	Total Amount		
				Amount	Local Match	Amount			
Other (expla	ain)	2017	5307 (50/50)	\$175,000	\$175,000	\$0	\$350,000		
FY 15-18 Totals			\$175,000	\$175,000	\$0	\$350,000			
		E	stimated Project Cost (YOE\$)	\$175,000	\$175,000	\$0	\$350,000		

Monday, June 05, 2017 Page 90 of 99

Current Approved Project list with Approved Amendments



LEAD A	AGENCY	TriM	et							
PROJEC	T NAME	North	North Hillsboro Job Connector Shuttle 2018							
Proje	ect IDs		Projec	t Description			Project Type			
ODOT KEY	19712		nent a new job connector shutt		-		Transit			
MTIP ID	70857	District	d middle wage workers transit r	ieeas within the	e North Hillsboi	ro industriai				
RTP ID										
Ph	ase	Year	Fund Type	Federal	Minimum	Other	Total Amount			
				Amount	Local Match	Amount				
Transit		2018	5307 (50/50)	\$175,000	\$175,000	\$0	\$350,000			
FY 15-18 Totals				\$175,000	\$175,000	\$0	\$350,000			
			Estimated Project Cost (YOE\$) \$175,000 \$175,000			\$0	\$350,000			

LEAD A	AGENCY	TriM	et							
PROJEC	CT NAME	Open	Open Trip Planner (OTP) Project - FY16							
Proje	ect IDs		Projec	t Description			Project Type			
ODOT KEY	20665	Compl	ete open platform for the integ	ration of transi	t and shared-us	e mobility	Other			
MTIP ID	70869	options	5.							
RTP ID										
Ph	nase	Year	Fund Type	Federal Amount	Minimum Local Match	Other Amount	Total Amount			
Transit		2017	5312 (80%)	\$678,000	\$169,500	\$0	\$847,500			
Transit		2017	OTHER	\$0	\$0	\$114,500	\$114,500			
			FY 15-18 Totals	\$678,000	\$169,500	\$114,500	\$962,000			
			stimated Project Cost (YOE\$)	\$678,000	\$169,500	\$114,500	\$962,000			

LEAD A	AGENCY	TriM	et					
PROJEC	T NAME	Portland to Milwaukie Light Rail (FY15)						
Proje	ect IDs		Proje	ct Description			Project Type	
ODOT KEY	18055	Capita	l Project		Transit			
MTIP ID	70521							
RTP ID		1						
Ph	ase	Year	Fund Type	Federal	Minimum	Other	Total Amount	
				Amount	Local Match	Amount		
Other (expla	ain)	2015	5309 (50/50)	\$100,000,000	100,000,000	\$0	\$200,000,000	
FY 15-18 Totals			\$100,000,000	100,000,000	\$0	\$200,000,000		
		<u>'</u>						
		E	stimated Project Cost (YOE\$)	\$100,000,000	100,000,000	\$0	\$200,000,000	

Monday, June 05, 2017 Page 91 of 99

Current Approved Project list with Approved Amendments



LEAD A	AGENCY	TriM	et						
PROJEC	T NAME	Portla	Portland to Milwaukie Light Rail (FY16)						
Proje	Project IDs		Proje	ct Description			Project Type		
ODOT KEY	19348	Capita	l Project				Transit		
MTIP ID	70750								
RTP ID									
Ph	ase	Year	Fund Type	Federal Amount	Minimum Local Match	Other Amount	Total Amount		
Transit		2016	5309 (50/50)	\$115,000,000	115,000,000	\$0	\$230,000,000		
FY 15-18 Totals			\$115,000,000	115,000,000	\$0	\$230,000,000			
			·				`		
		E	stimated Project Cost (YOE\$)	\$115,000,000	115,000,000	\$0	\$230,000,000		

LEAD A	AGENCY	TriM	et							
PROJEC	TNAME	Portla	Portland to Milwaukie Light Rail (FY17)							
Proje	ect IDs		Proje	ct Description			Project Type			
ODOT KEY	19349	This pr	oject extends light rail from PS	U in downtown	Portland to Mil	waukie and	Transit			
MTIP ID	70751		Clackamas County. It includes a ar buses bicycles and pedestria		idge carrying lig	ht rail				
RTP ID			cettar bases proyeres and peacetrains.							
Ph	ase	Year	Fund Type	Federal	Minimum	Other	Total Amount			
				Amount	Local Match	Amount				
Transit		2017	5309 (50/50)	\$100,000,000	100,000,000	\$0	\$200,000,000			
FY 15-18 Totals				\$100,000,000	100,000,000	\$0	\$200,000,000			
		_				<u> </u>				
Estimated Project Cost (YOE\$)				\$100,000,000	100,000,000	\$0	\$200,000,000			

LEAD AGENCY		TriM	et							
PROJEC	T NAME	Portla	Portland to Milwaukie Light Rail (FY18)							
Proje	ect IDs		Proje	ct Description			Project Type			
ODOT KEY	19350		oject extends light rail from PS				Transit			
MTIP ID	70752		Clackamas County. It includes a ar buses bicycles and pedestria		idge carrying lig	ht rail				
RTP ID			sector. Subjects and pedestrians.							
Ph	iase	Year	Fund Type	Federal	Minimum	Other	Total Amount			
				Amount	Local Match	Amount				
Transit		2018	5309 (50/50)	\$100,000,000	100,000,000	\$0	\$200,000,000			
FY 15-18 Totals				\$100,000,000	100,000,000	\$0	\$200,000,000			
						<u> </u>				
Estimated P			stimated Project Cost (YOE\$)	\$100,000,000	100,000,000	\$0	\$200,000,000			

Monday, June 05, 2017 Page 92 of 99

Current Approved Project list with Approved Amendments



LEAD AGENCY		TriM	TriMet							
PROJEC	CT NAME	Powe	Powell-Division Corridor Safety & Access to Transit							
Proje	ect IDs		Projec	t Description			Project Type			
ODOT KEY	18840	Improv	ve safety active transportation a	access and trans	sit operations		System/corridor			
MTIP ID	70781	1					planning			
RTP ID										
Ph	nase	Year	Fund Type	Federal	Minimum	Other	Total Amount			
				Amount	Local Match	Amount				
Preliminary	engineering	2016	State STP (M240)	\$502,488	\$57,512	\$230,000	\$560,000			
Constructio	n	2016	State STP (M240)	\$1,435,680	\$164,320	\$230,000	\$1,600,000			
FY 15-18 Totals			FY 15-18 Totals	\$1,938,168	\$221,832	\$460,000	\$2,160,000			
	Estimated Project Cost (YOE\$)				\$221,832	\$460,000	\$2,160,000			

LEAD /	AGENCY	TriM	et						
PROJEC	CT NAME	Rail P	Rail Preventive Maintenance (FY15)						
Project IDs			Projec	t Description			Project Type		
ODOT KEY	18041	Capita	l Maintenance For Rail				Transit		
MTIP ID	70527								
RTP ID									
Ph	nase	Year	Fund Type	Federal Amount	Minimum Local Match	Other Amount	Total Amount		
Other (expla	ain)	2015	OTHER	\$0	\$0	\$29,200,000	\$29,200,000		
Other (expla	ain)	2015	5337	\$18,500,000	\$4,625,000	\$0	\$23,125,000		
			FY 15-18 Totals	\$18,500,000	\$4,625,000	\$29,200,000	\$52,325,000		
		Е	stimated Project Cost (YOE\$)	\$18,500,000	\$4,625,000	\$29,200,000	\$52,325,000		

LEAD A	AGENCY	TriM	et					
PROJEC	T NAME	TriMet - 5310 E&D Capital STP Transfer (2015-2017)						
Proje	Project IDs		Project Description					
ODOT KEY	19558	Mobili	ty Mgmt Purchase Service & Ve	Transit				
MTIP ID	70826	<b>-</b>						
RTP ID		1						
Ph	ase	Year	Fund Type	Federal	Minimum	Other	Total Amount	
				Amount	Local Match	Amount		
Other (expla	ain)	2015	State STP (M240)	\$2,284,757	\$261,501	\$0	\$2,546,258	
FY 15-18 Totals			\$2,284,757	\$261,501	\$0	\$2,546,258		
		Е	stimated Project Cost (YOE\$)	\$2,284,757	\$261,501	\$0	\$2,546,258	

Monday, June 05, 2017 Page 93 of 99

Current Approved Project list with Approved Amendments



LEAD A	AGENCY	TriM	et						
PROJEC	T NAME	TriMo	TriMet Bus/Rail Transit Enhancements (FY14)						
Proje	ect IDs		Projec	t Description			Project Type		
ODOT KEY	18050		Sec 5307 Appropriations For Tra	ansit Amenities	Improvements	Such As Real-	Transit		
MTIP ID	70516	Time Si	gnage						
RTP ID									
Ph	iase	Year	Fund Type	Federal	Minimum	Other	Total Amount		
				Amount	Local Match	Amount			
Other (expla	ain)	2017	5307 (FF91 - 80/20)	\$368,320	\$92,080	\$0	\$460,400		
FY 15-18 Totals			\$368,320	\$92,080	\$0	\$460,400			
		E	Estimated Project Cost (YOE\$)	\$368,320	\$92,080	\$0	\$460,400		

LEAD A	AGENCY	TriM	et							
PROJEC	T NAME	TriMe	TriMet Bus/Rail Transit Enhancements (FY15)							
Project IDs			Projec	t Description			Project Type			
ODOT KEY	18051	1% Of	Sec 5307 Appropriations For Tra	ansit Amenities	Improvements	Such As Real-	Transit			
MTIP ID	70517	Time Si	e Signage							
RTP ID										
Ph	nase	Year	Fund Type	Federal	Minimum	Other	<b>Total Amount</b>			
				Amount	Local Match	Amount				
Other (expla	ain)	2017	5307	\$380,000	\$95,000	\$0	\$475,000			
FY 15-18 Totals			\$380,000	\$95,000	\$0	\$475,000				
	Estimated Project Cost (YOE\$)			\$380,000	\$95,000	\$0	\$475,000			

LEAD /	AGENCY	TriM	et						
PROJEC	T NAME	TriMet Employer Program - 2015							
Project IDs			Projec	t Description			Project Type		
ODOT KEY	19053	TDM S	trategies to manage congestion	and reduce air	pollution		Transportation		
MTIP ID	70703	+					System		
IVITIP ID	70703						Management		
RTP ID			Ope						
Ph	iase	Year	Fund Type	Federal	Minimum	Other	Total Amount		
				Amount	Local Match	Amount			
Other (expla	ain)	2015	STP	\$459,973	\$52,646	\$0	\$512,619		
FY 15-18 Totals				\$459,973	\$52,646	\$0	\$512,619		
	<u> </u>								
Estimated Project Cost (YOE\$)				\$459,973	\$52,646	\$0	\$512,619		

Monday, June 05, 2017 Page 94 of 99

Current Approved Project list with Approved Amendments



LEAD AGENCY		TriM	et						
PROJEC	PROJECT NAME		TriMet Employer Program 2016						
Proje	ect IDs		Projec	t Description			Project Type		
ODOT KEY	19706	TDM S	trategies to manage congestion	and reduce air	pollution		TSMO/TDM		
MTIP ID	70841								
RTP ID									
Ph	ase	Year	Fund Type	Federal Amount	Minimum Local Match	Other Amount	Total Amount		
Other (expla	ain)	2016	STP	\$473,773	\$54,225	\$0	\$527,998		
FY 15-18 Totals				\$473,773	\$54,225	\$0	\$527,998		
Estimated P			stimated Project Cost (YOE\$)	\$473,773	\$54,225	\$0	\$527,998		

LEAD A	AGENCY	TriM	et						
PROJEC	T NAME	TriMet Mass Transit Program (15-17)							
Proje	ect IDs		Projec	t Description			Project Type		
ODOT KEY	19912	CATEG	ORY A VEHICLE REPLACEMENT	Transit					
MTIP ID	70866								
RTP ID									
Ph	nase	Year	Fund Type	Federal	Minimum	Other	Total Amount		
				Amount	Local Match	Amount			
Other (expla	ain)	2017	State STP (M240)	\$2,018,924	\$231,075	\$0	\$2,249,999		
FY 15-18 Totals			\$2,018,924	\$231,075	\$0	\$2,249,999			
		<u>'</u>							
			Estimated Project Cost (YOE\$)	\$2,018,924	\$231,075	\$0	\$2,249,999		

LEAD AGENCY		Tuala	atin Hills PRD							
PROJEC	T NAME	Beav	Beaverton Creek Trail: Westside Trail - SW Hocken Ave							
Proje	ect IDs		Projec	t Description			Project Type			
ODOT KEY	19357		oject will design and construct a			_	Trail			
MTIP ID	70689		light rail corridor between the 'e in Beaverton.	Westside Regio	nal Trail and SV	/ Hocken				
RTP ID	10811	1								
Ph	ase	Year	Fund Type	Federal	Minimum	Other	Total Amount			
				Amount	Local Match	Amount				
Planning		2016	STP	\$800,000	\$91,564	\$0	\$891,564			
			FY 15-18 Totals	\$800,000	\$91,564	\$0	\$891,564			
Estimated Project Cost (Y				\$800,000	\$91,564	\$0	\$891,564			

Monday, June 05, 2017 Page 95 of 99

Current Approved Project list with Approved Amendments



LEAD A	AGENCY	Tuala	atin Hills PRD						
PROJEC	TNAME	West	Westside Trail: Rock Creek Trail - Bronson Creek Trail						
Proje	ect IDs		Projec	t Description			Project Type		
ODOT KEY	17273		oposed project is to design and	construct a ter	n-foot wide pav	ed multiple-	Trail		
MTIP ID	70010	use tra	e trail.						
RTP ID	10813								
Ph	iase	Year	Fund Type	Federal	Minimum	Other	Total Amount		
				Amount	Local Match	Amount			
Construction	n	2015	TAP Metro	\$1,597,491	\$182,840	\$0	\$1,780,331		
FY 15-18 To			FY 15-18 Totals	\$1,597,491	\$182,840	\$0	\$1,780,331		
			Prior Years' Totals	\$801,847	\$91,776	\$0	\$893,623		
		E	Estimated Project Cost (YOE\$)	\$2,399,338	\$274,616	\$0	\$2,673,954		

LEAD A	AGENCY	Was	hington County						
PROJEC	CT NAME	Basal	Basalt Creek Ext: Grahams Ferry Rd - Boones Ferry Rd.						
Proje	ect IDs		Projec	t Description			Project Type		
ODOT KEY	19358		I the new east-west arterial from		•	•	Roadway and		
MTIP ID	70789	Road a	nd provide access between I-5 a	and the Basalt C	Creek industrial	area.	bridge		
RTP ID		1							
Ph	nase	Year	Fund Type	Federal	Minimum	Other	Total Amount		
				Amount	Local Match	Amount			
Preliminary	engineering	2016	STP	\$2,132,000	\$244,017	\$0	\$2,376,017		
FY 15-18 Totals			\$2,132,000	\$244,017	\$0	\$2,376,017			
Estimated Project Cost (YC				\$2,132,000	\$244,017	\$0	\$2,376,017		

LEAD /	AGENCY	Wash	nington County						
PROJEC	CT NAME	Beef	Beef Bend Culvert Replacement						
Proje	ect IDs		Projec	t Description			Project Type		
ODOT KEY	19749	Replac	e culvert repair embankment a	nd repave dama	aged area		Other		
MTIP ID	70848								
RTP ID									
Ph	nase	Year	Fund Type	Federal	Minimum	Other	<b>Total Amount</b>		
				Amount	Local Match	Amount			
Preliminary	engineering	2016	Emergency Relief	\$227,017	\$25,983	\$0	\$253,000		
Purchase rig	ght of way	2017	Emergency Relief	\$12,562	\$1,438	\$0	\$14,000		
Constructio	n	2017	Emergency Relief	\$1,094,706	\$125,294	\$0	\$1,220,000		
FY 15-18 Totals			\$1,334,285	\$152,715	\$0	\$1,487,000			
		Estimated Project Cost (YOE\$)			\$152,715	\$0	\$1,487,000		

Monday, June 05, 2017 Page 96 of 99

Current Approved Project list with Approved Amendments



LEAD A	AGENCY	Wash	nington County								
PROJEC	PROJECT NAME		Cornell Rd/Cornelius Pass Rd Adaptive System								
Proje	ect IDs		Projec	t Description			Project Type				
ODOT KEY	18317	Design	expansion of adaptive traffic si	gnal system; ad	ld bicycle detec	tion	Transportation				
MTIP ID	70654						System Management				
RTP ID							Operations				
Ph	nase	Year	Fund Type	Federal	Minimum	Other	Total Amount				
				Amount	Local Match	Amount					
Preliminary	engineering	2015	OTHER	\$0	\$0	\$111,445	\$111,445				
Constructio	n	2015	OTHER	\$0	\$0	\$334,336	\$334,336				
	FY 15-18 Totals				\$0	\$445,781	\$445,781				
	-	E	stimated Project Cost (YOE\$)	\$0	\$0	\$445,781	\$445,781				

LEAD A	AGENCY	Wash	nington County						
PROJEC	CT NAME	NW Brookwood Pkwy: NW Meek Rd - NW Shute Rd							
Proje	ect IDs		Projec	t Description			Project Type		
ODOT KEY	19466		Viden roadway to 7 lanes with bike lanes and sidewalks. Close off Meek Rd						
MTIP ID	70813	access	to Brookwood				bridge		
RTP ID									
Ph	nase	Year	Fund Type	Federal	Minimum	Other	Total Amount		
				Amount	Local Match	Amount			
Preliminary	engineering	2015	OTHER	\$0	\$0	\$252,000	\$252,000		
Preliminary	engineering	2015	JTA	\$0	\$0	\$1,148,000	\$1,148,000		
Constructio	n	2015	OTHER	\$0	\$0	\$1,388,000	\$1,388,000		
Constructio	n	2015	JTA	\$0	\$0	\$8,212,000	\$8,212,000		
Purchase rig	ght of way	2016	JTA	\$0	\$0	\$1,640,000	\$1,640,000		
Purchase rig	ght of way	2016	OTHER	\$0	\$0	\$360,000	\$360,000		
			FY 15-18 Totals	\$0	\$0	\$13,000,000	\$13,000,000		
		E	stimated Project Cost (YOE\$)	\$0	\$0	\$13,000,000	\$13,000,000		

LEAD A	AGENCY	Wash	nington County						
PROJEC	CT NAME	sw o	SW Oleson Road: Fanno Creek Bridge						
Proje	ect IDs		Projec	t Description			Project Type		
ODOT KEY	17414	Bridge	Replacement (BR #671201) and	d project develo	pment for road	l realignment	Roadway and		
MTIP ID	70417	1					bridge		
RTP ID		1							
Ph	nase	Year	Fund Type	Federal	Minimum	Other	Total Amount		
				Amount	Local Match	Amount			
Constructio	n	2015	HPP	\$538,380	\$61,620	\$0	\$600,000		
Constructio	n	2015	HBRR -85% ON/OFF	\$2,692,007	\$308,112	\$0	\$3,000,119		
			FY 15-18 Totals	\$3,230,387	\$369,732	\$0	\$3,600,119		
			Prior Years' Totals	\$1,674,770	\$191,684	\$315,000	\$2,181,454		
		E	stimated Project Cost (YOE\$)	\$4,905,157	\$561,416	\$315,000	\$5,781,573		

Monday, June 05, 2017 Page 97 of 99

Current Approved Project list with Approved Amendments



LEAD A	AGENCY	Wash	nington County					
PROJEC	CT NAME	Tualatin - Sherwood Rd OR99W - Teton Ave						
Proje	ect IDs		Project Type					
ODOT KEY	17461	Upgrad	de traffic signal systems and ins	tall video detec	tion system.		Transportation	
MTIP ID	70412						System	
IVITIF ID	70412						Management	
RTP ID							Operations	
Pł	nase	Year	Fund Type	Federal	Minimum	Other	Total Amount	
				Amount	Local Match	Amount		
Other (expla	ain)	2015	STP	\$224,325	\$25,675	\$0	\$250,000	
Constructio	n	2015	OTHER	\$0	\$0	\$233,846	\$233,846	
Constructio	n	2015	STP	\$911,795	\$104,359	\$0	\$1,016,154	
FY 15-18 Totals			\$1,136,120	\$130,034	\$233,846	\$1,500,000		
		-	Prior Years' Totals	\$538,380	\$61,620	\$0	\$600,000	
		E	stimated Project Cost (YOE\$)	\$1,674,500	\$191,654	\$233,846	\$2,100,000	

LEAD AGENCY		Washington County								
PROJECT NAME		Washington County Arterial Pedestrian Crossings								
Project IDs			Project Type							
ODOT KEY	19359	-	The project will look at specific roadway segments to enhance existing and create							
MTIP ID	70691		new designated arterial crossings along Walker Road Baseline Road Cornell Road  85th and 170th Avenues.							
RTP ID	10851									
Phase		Year	Fund Type	Federal	Minimum	Other	Total Amount			
				Amount	Local Match	Amount				
Design option alternative		2016	STP	\$636,000	\$72,793	\$0	\$708,793			
			FY 15-18 Totals	\$636,000	\$72,793	\$0	\$708,793			
Estimated Project Cost (YOE\$)				\$636,000	\$72,793	\$0	\$708,793			

LEAD AGENCY		Wilsonville							
PROJECT NAME		French Prairie Bridge: Boones Ferry Rd - Butteville Rd							
Project IDs		Project Description					Project Type		
ODOT KEY	17264	Planning and project development work to prepare for the constr					Roadway and		
MTIP ID	70001	bicycle	picycle/pedestrian/emergency vehicle only bridge crossing the Willamette River. bridge						
RTP ID	10133								
Ph	nase	Year	Fund Type	Federal	Minimum	Other	Total Amount		
				Amount	Local Match	Amount			
Design option alternative		2015	STP	\$1,250,000	\$143,068	\$0	\$1,393,068		
			FY 15-18 Totals	\$1,250,000	\$143,068	\$0	\$1,393,068		
Estimated Project Cost (YOE\$)				\$1,250,000	\$143,068	\$0	\$1,393,068		

Monday, June 05, 2017 Page 98 of 99

Current Approved Project list with Approved Amendments



LEAD AGENCY		Wilsonville							
PROJECT NAME		Kinsman Road: SW Boeckman to SW Barbur							
Project IDs			Project Type						
ODOT KEY	14429	-	This project would extend Kinsman Road from Barber Street on the south to Boeckman Road on the north.						
MTIP ID	70093	Boeckn							
RTP ID		<del>-</del>							
Pł	Phase		Fund Type	Federal	Minimum	Other	Total Amount		
				Amount	Local Match	Amount			
Purchase right of way		2015	OTHER	\$0	\$0	\$816,000	\$816,000		
Construction		2016	OTHER	\$8,671,667	\$0	\$0	\$8,671,667		
Construction		2016	State STP (M240)	\$2,230,000	\$255,233	\$0	\$2,485,233		
			FY 15-18 Totals	\$10,901,667	\$255,233	\$816,000	\$11,972,900		
Prior Years' Totals				\$1,400,000	\$160,236	\$455	\$1,560,691		
	Estimated Project Cost (YOE\$				\$415,469	\$816,455	\$13,533,591		

LEAD AGENCY		Wilsonville							
PROJECT NAME		Tooze Rd: 110th Ave - Grahams Ferry Rd							
Project IDs			Project Type						
ODOT KEY	17212	Extend	Extend Boeckman Road approximately 6500 feet west.						
MTIP ID	70112		br						
RTP ID									
Phase		Year	Fund Type	Federal	Minimum	Other	Total Amount		
				Amount	Local Match	Amount			
Purchase right of way		2015	OTHER	\$0	\$0	\$213,000	\$213,000		
			FY 15-18 Totals	\$0	\$0	\$213,000	\$213,000		
		_	Prior Years' Totals	\$799,863	\$0	\$121,400	\$921,263		
Estimated Project Cost (YOE\$)						\$1,134,263			

LEAD AGENCY		Wilso	onville						
PROJECT NAME		Wilsonville Mass Transit Program (15-17)							
Project IDs			Project Type						
ODOT KEY	19911	CATEG	CATEGORY A VEHICLE REPLACEMENT - 1 VEHICLE						
MTIP ID	70865								
RTP ID									
Ph	Phase		Fund Type	Federal	Minimum	Other	Total Amount		
				Amount	Local Match	Amount			
Other (explain)		2017	State STP (M240)	\$381,353	\$43,648	\$0	\$425,001		
			FY 15-18 Totals	\$381,353	\$43,648	\$0	\$425,001		
Estimated Project Cost (YOE\$)				\$381,353	\$43,648	\$0	\$425,001		

Monday, June 05, 2017 Page 99 of 99