

Amended as of June 30, 2017

oregonmetro.gov

Metro 600 NE Grand Ave. Portland, OR 97232-2736 503-797-1700 As the metropolitan planning organization for the Portland region, Metro is required to prepare the MTIP, documenting funded projects scheduled for the next four years.

The MTIP is incorporated without change into the <u>State Transportation Improvement Program</u>, Oregon's statewide four-year transportation capital improvement program. Like the MTIP, Oregon's STIP covers a four-year construction period, and is updated every two to three years.

The MTIP (and STIP) are "living" documents, subject to updates through an amendment process. The project programming tables in this report have been updated to include the MTIP amendments approved and processed prior to the date of this report. The adopted version of the 2015-18 MTIP can be found in its entirety here: 2015-18 MTIP

MTIP Content and Timeline

The 2015-2018 MTIP represents an overall capital expenditure program for the regional transportation system in a four-year timeframe. The transportation investments identified in the MTIP serves as a snapshot of the transportation expenditures for the Portland urbanized area during the four-year period beginning October 1, 2014 and ending September 30, 2018 (federal fiscal years 2015 through 2018). Context within the MTIP includes: the amount and type of federal funding being allocated to a specific transportation project, the amount of local dollars provided as match, and how much is estimated to be spent in each year. All transportation investments (i.e. projects) in the MTIP must address federally funded highway, public transit, and state or locally funded projects which have measurable affects to the region's air quality. The most detailed information is required for federally funded projects. For federal projects, the MTIP must:

- describe the projects sufficiently to determine their air quality effects;
- identify the type of federal funding that will be used, and the amount of local matching funds;
- schedule the anticipated year in which money will be committed to a particular project; and specify the phases of work to be supported by identified funds (e.g., construction, right-of-way acquisition or design);
- include total project cost; and
- show prior allocations.

MTIP Programming

Programming of funds refers to the assignment of transportation investments by phase (planning, project development, preliminary engineering, final design, right-of-way and construction) to the types of federal funds and expected years of expenditure. Metro works in cooperation with all of the region's local agencies, the regional transportation agencies, and ODOT to incorporate all the federally funded and regionally significant projects into the MTIP. Metro staff coordinates with sponsoring agencies to determine the expected timing of project phases and seeks to schedule expected revenue to planned work phases in each year of the program. The goal is to assure that all regionally funded projects are able to advance in a timely, logical fashion. Typically, this involves transportation funding being split into different fiscal years with preliminary engineering in year one, right-of-way acquisition in year two and construction in year three. It is very rare that a project can execute more than one phase of work in a single year.

MTIP Amendments

Background: The Need for MTIP Amendments

23 CFR 450.324 identifies MTIP requirements when the MTIP updated. In between MTIP Updates, US DOT authorizes modifications to the MTIP that do not result or contribute to increases mobile emissions and negatively regional air conformity, or negatively impact the fiscal constraint to the degree that the MTIP fiscal constraint finding would be invalidated. From initial federal award/allocation through programming and fund obligation to implementation and final project delivery, the federal transportation process could be described as living and ever changing. 23 CFR 450.326 acknowledges that periodic project modifications in scope, funding, work elements, etc.

will need to occur and modifications to projects programmed in the MTIP via amendments will have to be completed.

Projects programmed in the MTIP are to be maintained as accurately as currently approved. Therefore, if a required change to a project emerges during project development, or other implementation phases, the project in the MTIP also needs to be amended to reflect the change. However, USDOT has placed limits on the degree and types of changes allowed through an MTIP amendment process. Generally, the MTIP amendment process is governed under the following basic rules for project changes:

- Any and all changes must result in the project still being consistent with the original approved project in the RTP.
- The changes result in a project that still supports the goals and strategies of the RTP.
- The impact of the changes does not negatively result in higher emissions or negatively impact air conformity.
- The changes do not negatively impact the fiscal constraint finding for the RTP and/or MTIP.
- The changes will be made in a transparent and open process allowing necessary public review/and comment for major and significant project changes that are allowed through an MTIP amendment.
- The changes are necessary to ensure the MTIP and the draft environmental document match.

Objectives of the MTIP Amendment Process

Developing, implementing, and managing MTIP amendments must adhere to the above basic rules and meet seven key objectives. The objectives are:

- 1. Ensure that federal requirements are properly met for use of available federal funds, including the requirement that projects using federal funds, and all projects of regional significance are included in the TIP and that the projects are consistent with the financially constrained element of the RTP.
- 2. Ensure regional consideration of proposed amendments having an impact on the priority for use of limited available resources or having an effect on other parts of the transportation system, other modes of transportation or other jurisdictions.
- 3. Ensure that the responsibilities for project management and cost control remain with the agency sponsoring the project.
- 4. Authorize routine amendments to the MTIP to proceed expeditiously to avoid unnecessary delays and committee activity.
- 5. Provide for dealing with emergency situations.
- 6. Ensure projects are progressing to fully obligate annual funding in order to avoid a lapse of funds.
- 7. The changes required through the amendment do not violate any of the six core amendment rules stated on the previous page.

Frequently Used Terms in the MTIP Programming Table

ODOT Key	This is a unique identification number assigned to a program or a project
	by the ODOT to organize all transportation projects within the State
	Transportation Improvement Program (STIP).
MTIP ID	This is a unique identification number assigned to a program or project by
	the MPO (Metro) to organize all transportation projects within the
	Metropolitan Transportation Improvement Program (MTIP).
RTP ID	This is a unique identification number assigned to a program or project by
	the MPO (Metro) to organize all transportation projects within the long
	range Regional Transportation Plan.
Project Type	This is the primary mode for the project.
Lead Agency	The agency that is contractually responsible for managing and delivering
	the project.
Phase	The type of work being completed on the project with funds programmed
	for the fiscal year identified. Includes:
	Planning: activities associated with preparing for projects for
	implementation, from broad systems planning to project development
	activities.
	Preliminary engineering: work to create construction and
	environmental documents.
	Right of way: activities associated with investigating needs for use of land
	for the construction or operation of a project.
	Construction: activities associated with the physical construction of a
	project.
	Other: Activities for programs or projects not defined by one of the other
	phase activities defined above.
Year	The programming year is the federal fiscal year funds are expected to be
	available for the project. The federal fiscal year begins October 1st of the
	year prior to the identified year (FFY 2018 is October 1, 2017 through
Fund Tyme	September 30, 2018). Description of the federal, state or local funds assigned to a project phase
Fund Type	
Federal	Federal funding authority made available to a project to reimburse eligible
Amount	project related expenses.
Minimum	Funding required to be provided by the lead agency to qualify for the
Local Match	federal funding authority programmed to the project.
Other	Additional funding from non-federal sources identified as available to the
Amount	project.
Total Amount	The amount of funding programmed as available to the project within the
	timeframe of the 2015-2018 Metropolitan Transportation Improvement
	Program.
Estimated	This includes cost of the project spent prior to 2015 and costs that may be
Total Project	necessary to complete the project after 2018.
Cost	
YOE\$	All funds programmed in the FY15-18 MTIP are represented in year of
	expenditure (YOE) dollars.

List of Acronyms

AC Advance Construct (State Fund Type) **ADA** Americans with Disabilities Act **AQMA** Air Quality Maintenance Area **ARTS** All Roads Transportation Safety **ATMS** Advanced Traffic Management System CAAA Clean Air Act Amendments of 1990 (Federal) **CMAQ** Congestion Mitigation and Air Quality (Federal Program/Fund Type) **CONS** Construction (Project Phase) **DEIS** Draft Environmental Impact Statement **DEQ** Department of Environmental Quality (State) DOA Design Option Alternatives (Project Phase) **EPA** Environmental Protection Agency FAST Fixing America's Surface Transportation (Federal Authorization Bill) FDE Final Design and Engineering (Project Phase) **FEIS** Final Environmental Impact Statement **FFO** Full Federal Oversight FHWA Federal Highway Administration FTA Federal Transit Administration HCT High-Capacity Transit **HOV** High-Occupancy Vehicle HSIP Highway Safety Improvement Program (Federal Program/Fund Type) **IOF** Immediate Opportunity Fund (State Fund Type) **ISTEA** Intermodal Surface Transportation Efficiency Act of 1991 (Federal Authorization Bill) **ITS** Intelligent Transportation System JPACT Joint Policy Advisory Committee on Transportation JTA Jobs and Transportation Act (State Program and Fund Type) LCDC Land Conservation and Development Commission (State) LOS Level of Service LRT Light Rail Transit (MAX) MAP-21 Moving Ahead Towards Progress in the 21st Century (Federal Authorization Bill) MAX Metropolitan Area Express (TriMet's Light Rail System)

MIS Major Investment Study **MPO** Metropolitan Planning Organization (Metro) **MSTIP** Major Streets Improvement Program **MTIP** Metropolitan Transportation Improvement Program NAAQS National Ambient Air Quality Standards (Federal) **NEPA** National Environmental Protection Act (Federal) **NHFP** National Highway Freight Program (Federal Program/Fund Type) **NHPP** National Highway Performance Program (Federal Program/Fund Type) **NHS** National Highway System **OAR** Oregon Administrative Rules **ODOT** Oregon Department of Transportation (State) **ORS** Oregon Revised Statutes (State) **OTC** Oregon Transportation Commission (State) **PD** Project Development (Project Phase) **PE** Preliminary Engineering (Project Phase) **PERC** Public Engagement Review Committee **RFP** Regional Framework Plan (Metro) **ROW** Right-of-Way (Project Phase) **RTC** Regional Transportation Council (MPO for Southwest Washington) **RTO** Regional Travel Options (Metro Program) **RTP** Regional Transportation Plan (Metro) **RUGGO** Regional Urban Growth Goals and **Objectives** (Metro) SIP Oregon State (Air Quality) Implementation Plan **SMART** South Metro Area Regional Transit (Wilsonville) **SOV** Single-Occupancy Vehicle SPR State Planning and Research (Federal Program/Fund Type) **STBG** Surface Transportation Block Grant (Federal Program/Fund Type) **STIP** Statewide Transportation Improvement Program **STP** Surface Transportation Program (Federal Fund Type)

- TA Transportation Alternatives (Federal Program/Fund Type) TAZ Transportation Analysis Zones TCM Transportation Control Measures TDM Transportation Demand Management TMA Transportation Management Area (Federal) TMA Transportation Management Association (Local) TOD Transit-Oriented Development TPAC Transportation Policy Alternatives Committee (Regional) TPR Transportation Planning Rule (State)
- TRILOC TriMet Local Funds TriMet Tri-County Metropolitan Transportation District TSM Transportation System Management TSMO Transportation System Management and Operations (Metro Program) USDOT United States Department of Transportation VMT Vehicle Miles Traveled WSDOT Washington State Department of Transportation YOE Year of Expenditure (dollars)



LEAD A	LEAD AGENCY Amtrak								
PROJEC	T NAME	AMTE	AMTRAK CASCADES PASSENGER RAIL OPERATION 2015-2018						
Project IDs Pro				t Description			Project Type		
ODOT KEY	19633	-	perations and maintenance costs for Amtrak Cascades passenger rail service in						
MTIP ID	70837	the Por	e Portland Metro area						
RTP ID									
Ph	lase	Year	Fund Type	Federal Amount	Minimum Local Match	Other Amount	Total Amount		
Other		2016	CMAQ - State	\$8,588,799	\$983,026	\$0	\$9,571,825		
			FY 15-18 Totals	\$8,588,799	\$983,026	\$0	\$9,571,825		
		E	stimated Project Cost (YOE\$)	\$8,588,799	\$983,026	\$0	\$9,571,825		

LEAD AGENCY		Beav	erton					
PROJEC	CT NAME	Cresc	ent Connection: Cedar Hills Bl	vd Lombard				
Proje	ect IDs		Projec	t Description			Project Type	
ODOT KEY	18173	Bike ar	nd Pedestrian Facilities		Bike			
MTIP ID	70601							
RTP ID								
Pł	nase	Year	Fund Type	Federal	Minimum	Other	Total Amount	
				Amount	Local Match	Amount		
Purchase rig	ght of way	2015	State STP (L240)	\$441,619	\$50,545	\$0	\$492,164	
Constructio	n	2015	OTHER	\$0	\$0	\$2,162,837	\$2,162,837	
Constructio	n	2015	State STP (L240)	\$160,763	\$18,400	\$0	\$179,163	
			FY 15-18 Totals	\$602,382	\$68,945	\$2,162,837	\$2,834,164	
	Prior Years' Totals \$597,618 \$68,400 \$0							
	Estimated Project Cost (YOE\$) \$1,200,000 \$137,345 \$2,162,837							

LEAD	AGENCY	Beave	erton				
PROJEC		OR210): SW Scholls Ferry Rd to SW H	all ITS			
Proje	ect IDs		Projec	t Description			Project Type
ODOT KEY	21121	Throug	h this project the city of Beave	Transportation			
MTIP ID	71018	+					System
	/1018	-					Management
RTP ID							Operations
Pł	nase	Year	Fund Type	Federal	Minimum	Other	Total Amount
				Amount	Local Match	Amount	
Preliminary	engineering	2017	STP - Urban	\$134,595	\$15,405	\$0	\$150,000
Other		2017	STP - Urban	\$310,466	\$35,534	\$0	\$346,000
Constructio	n	2018	STP - Urban	\$305,082	\$34,918	\$0	\$340,000
			FY 15-18 Totals	\$750,143	\$85,857	\$0	\$836,000
		Es	stimated Project Cost (YOE\$)	\$750,143	\$85,857	\$0	\$836,000



LEAD /	AGENCY	Clack	Clackamas County						
PROJEC		Clack	Clackamas County Regional Freight ITS Project						
Proje	ect IDs		Projec	t Description			Project Type		
ODOT KEY	18001		ves the reliability of the regiona	•	Roadway and				
MTIP ID	70478	delay ir	n known congested areas thoug	h a variety of IT	S system enhai	ncements.	bridge		
RTP ID		-							
Ph	nase	Year	Fund Type	Federal	Minimum	Other	Total Amount		
				Amount	Local Match	Amount			
Preliminary	engineering	2017	STP - Urban	\$311,542	\$35,657	\$0	\$347,199		
Constructio	n	2018	STP - Urban	\$1,524,620	\$174,500	\$0	\$1,699,120		
			FY 15-18 Totals	\$1,836,162	\$210,157	\$0	\$2,046,319		
			Prior Years' Totals	\$183,838	\$21,041	\$0	\$204,879		
		E	stimated Project Cost (YOE\$)	\$231,198	\$0	\$2,251,198			

LEAD	AGENCY	Clacka	amas County						
PROJEC		Jennin	Jennings Ave: OR 99E to Oatfield Rd						
Proje	ect IDs		Projec	t Description			Project Type		
ODOT KEY	19276		ject will construct curb tight si	Pedestrian					
MTIP ID	70674	betweer	ween OR 99E (McLoughlin Blvd) and Oatfield Rd.						
RTP ID		-							
Ph	nase	Year	Fund Type	Federal	Minimum	Other	Total Amount		
				Amount	Local Match	Amount			
Preliminary	engineering	2017	STP - Urban	\$583,245	\$66,755	\$0	\$650,000		
Purchase rig	ght of way	2018	STP - Urban	\$403,785	\$46,215	\$0	\$450,000		
Constructio	n	2018	STP - Urban	\$2,638,253	\$301,960	\$0	\$2,940,213		
			FY 15-18 Totals	\$3,625,283	\$414,930	\$0	\$4,040,213		
		Es	stimated Project Cost (YOE\$)	\$3,625,283	\$414,930	\$0	\$4,040,213		

LEAD A	AGENCY	Clack	amas County					
PROJEC	CT NAME	SE 12	Oth Ave Extension: S of SE Cap	os Rd.				
Proje	ect IDs		Projec	t Description			Project Type	
ODOT KEY	18414	Constru	uct new section of public road v	ind utilities	Roadway and			
MTIP ID	70633		bridge					
RTP ID								
Ph	nase	Year	Fund Type	Federal	Minimum	Other	Total Amount	
				Amount	Local Match	Amount		
Constructio	n	2016	IOF (S600)	\$0	\$0	\$500,000	\$500,000	
			FY 15-18 Totals	\$0	\$0	\$500,000	\$500,000	
		E	stimated Project Cost (YOE\$)	\$0	\$0	\$500 <i>,</i> 000	\$500,000	



LEAD	AGENCY	Clack	amas County							
PROJEC		SE 12	SE 122nd Ave & 132nd Avenue: Sidewalk Connections							
Proje	ect IDs		Projec	t Description			Project Type			
ODOT KEY	17881	Add sig	dewalks				Pedestrian			
MTIP ID	70469									
RTP ID										
Ph	nase	Year	Fund Type	Federal	Minimum	Other	Total Amount			
				Amount	Local Match	Amount				
Purchase rig	ght of way	2015	TAP Metro	\$233,298	\$26,702	\$0	\$260,000			
Constructio	n	2015	TAP Metro	\$10,695	\$1,224	\$0	\$11,919			
Constructio	n	2015	STP - Urban	\$304,000	\$34,794	\$0	\$338,794			
Constructio	n	2015	TAP - State	\$219,014	\$25,067	\$0	\$244,081			
			FY 15-18 Totals	\$767,007	\$87,787	\$0	\$854,794			
Prior Years' Totals \$200,239 \$22,91						\$17,927	\$241,084			
	Estimated Project Cost (YOE\$) \$967,246 \$110,705 \$17,927									

LEAD AGENCY		Clack	amas County						
PROJEC	CT NAME	Sunny	Sunnyside Rd Adaptive Signal System						
Proje	ect IDs		Projec	t Description			Project Type		
ODOT KEY	18305	Design	adaptive traffic signal system a	and transit signa	al priority on Su	nnyside Rd.	Transportation		
MTIP ID	70645								
RTP ID							Management Operations		
Ph	lase	Year	Fund Type	Federal Amount	Minimum Local Match	Other Amount	Total Amount		
Constructio	n	2017	STP - Urban	\$1,021,623	\$116,929	\$0	\$1,138,552		
		<u>.</u>	FY 15-18 Totals	\$1,021,623	\$116,929	\$0	\$1,138,552		
			Prior Years' Totals	\$227,507	\$26,039	\$0	\$253,546		
		E	stimated Project Cost (YOE\$)	\$1,249,130	\$142,968	\$0	\$1,392,098		

LEAD A	AGENCY	Clack	amas County						
PROJEC		Sunri	se System: Industrial Area Frei	ght Access					
Project IDs Projec			Projec	t Description			Project Type		
ODOT KEY	19354	The pr	oject will construct a new two-	ane state highw	vay to provide f	reight access	Roadway and		
MTIP ID	70681		the Clackamas Industrial Area and a multi-use path connecting to the I-205 bridge ulti-use path.						
RTP ID			·						
Ph	lase	Year	Fund Type	Federal	Minimum	Other	Total Amount		
				Amount	Local Match	Amount			
Construction	n	2018	STP - Urban	\$8,267,000	\$946,195	\$0	\$9,213,195		
			FY 15-18 Totals	\$8,267,000	\$946,195	\$0	\$9,213,195		
		E	stimated Project Cost (YOE\$)	\$8,267,000	\$946,195	\$0	\$9,213,195		



LEAD /	AGENCY	Fore	st Grove							
PROJEC	CT NAME	B Stre	B Street: 23rd Ave - Primrose Ln (Forest Grove)							
Proje	ect IDs		Projec	t Description			Project Type			
ODOT KEY	16063	Install	sidewalks		Pedestrian					
MTIP ID	70580									
RTP ID										
Ph	lase	Year	Fund Type	Federal	Minimum	Other	Total Amount			
				Amount	Local Match	Amount				
Purchase rig	ght of way	2015	TAP - State	\$897	\$103	\$0	\$1,000			
Constructio	n	2015	TAP Metro	\$35,000	\$4,006	\$0	\$39,006			
Constructio	n	2015	TAP - State	\$258,665	\$29,605	\$0	\$288,270			
Constructio	n	2015	OTHER	\$0	\$0	\$20,484	\$20,484			
			FY 15-18 Totals	\$294,562	\$33,714	\$20,484	\$348,760			
			Prior Years' Totals	\$121,438	\$0	\$0	\$121,438			
	Estimated Project Cost (YOE\$) \$416,000 \$33,714 \$20,484									

LEAD A	AGENCY	Fore	st Grove							
PROJEC		OR8 a	at Quince St. (Forest Grove) Se	<u>c</u>						
Proje	ect IDs		Projec	t Description			Project Type			
ODOT KEY	18003	-	oject will reduce freight vehicle		•		Roadway and			
MTIP ID	70486		ersection of two freight routes and improves pedestrian safety by adding a bridge destrian crossing where currently none exist.							
RTP ID	10780									
Ph	lase	Year	Fund Type	Federal Amount	Minimum Local Match	Other Amount	Total Amount			
Preliminary	engineering	2015	State STP (M240)	\$247,006	\$28,271	\$0	\$275,277			
Preliminary	engineering	2015	STP - Urban	\$321,882	\$36,841	\$0	\$358,723			
Other		2015	STP - Urban	\$89,730	\$10,270	\$0	\$100,000			
Other		2015	State STP (M240)	\$291,374	\$33,349	\$0	\$324,723			
Purchase rig	ght of way	2016	STP - Urban	\$701,331	\$80,270	\$0	\$781,601			
Purchase rig	ght of way	2016	State STP (M240)	\$61,374	\$7,025	\$0	\$68,399			
Constructio	n	2016	OTHER	\$0	\$0	\$99,853	\$99,853			
Constructio	n	2016	State STP (M240)	\$1,741,628	\$199,337	\$0	\$1,940,965			
			FY 15-18 Totals	\$3,454,325	\$395,363	\$99 <i>,</i> 853	\$3,949,541			
	Prior Years' Totals				\$22,783	\$0	\$221,841			
		E	stimated Project Cost (YOE\$)	\$3,653,383	\$418,146	\$99,853	\$4,171,382			

🛱 Metro

LEAD AGENCY		Glad	stone						
PROJEC	CT NAME	Trolle	Trolley Trail Bridge: Gladstone to Oregon Cityâ€,						
Proje	ect IDs		Projec	t Description			Project Type		
ODOT KEY	19278	-	oject will study the feasibility of	-			Trail		
MTIP ID	70682		ley Bridge as an extension of the Trolley Trail a shared-use path for bicyclists pedestrians.						
RTP ID	10151								
Ph	lase	Year	Fund Type	Federal Amount	Minimum Local Match	Other Amount	Total Amount		
Design optio	on alternative	2017	STP - Urban	\$201,892	\$23,107	\$0	\$224,999		
FY 15-18 Totals			FY 15-18 Totals	\$201,892	\$23,107	\$0	\$224,999		
		E	stimated Project Cost (YOE\$)	\$201,892	\$23,107	\$0	\$224,999		

LEAD	AGENCY	Gres	nam							
PROJEC	CT NAME	Cleve	Cleveland St: NE Stark to SE Powell							
Proje	ect IDs		Projec	t Description			Project Type			
ODOT KEY	14393	This pr	oject will reconstruct and stand	lardize 1.5 mile	s of Cleveland A	venue	Roadway and			
MTIP ID	70086	through	n the Gresham Regional Center.				bridge			
RTP ID										
Pł	nase	Year	Fund Type	Federal	Minimum	Other	Total Amount			
				Amount	Local Match	Amount				
Purchase rig	ght of way	2015	STP - Urban	\$157,028	\$17,973	\$0	\$175,001			
Constructio	'n	2016	STP - Urban	\$563,014	\$64,439	\$770,546	\$1,397,999			
FY 15-18 Totals				\$720,042	\$82,412	\$770,546	\$1,573,000			
Prior Years' Tota				\$279,958	\$32,042	\$0	\$312,000			
		E	stimated Project Cost (YOE\$)	\$1,000,000	\$114,454	\$770,546	\$1,885,000			

LEAD	AGENCY	Gresh	nam							
PROJECT NAME		Divisi	Division Street Corridor Improvements (Gresham)							
Project IDs			Projec	t Description			Project Type			
ODOT KEY	16986	Comple	Complete Street construction includes multi-use path sidewalk and pedestrian							
MTIP ID	70542	crossing	gs.							
RTP ID		_								
Ph	nase	Year	Fund Type	Federal	Minimum	Other	Total Amount			
				Amount	Local Match	Amount				
Purchase rig	ght of way	2017	TCSP	\$211,020	\$24,152	\$14,828	\$250,000			
Constructio	n	2017	TCSP	\$460,600	\$52,718	\$347,282	\$860,600			
FY 15-18 Totals				\$671,620	\$76,870	\$362,110	\$1,110,600			
Prior Years				\$161,020	\$18,429	\$20,551	\$200,000			
Estimated Project Cost (YOE\$				\$832,640	\$95,299	\$382,661	\$1,310,600			



LEAD A	AGENCY	Gres	nam						
PROJEC	CT NAME	East Metro Connections ITS							
Proje	ect IDs		Project	t Description			Project Type		
ODOT KEY	18306	Update sign.	e traffic signal hardware and co	ble message	Transportation System				
MTIP ID	70609	51811.					Management		
RTP ID		-					Operations		
Ph	lase	Year	Fund Type	Federal Amount	Minimum Local Match	Other Amount	Total Amount		
Preliminary	engineering	2015	NHS	\$161,514	\$18,486	\$0	\$180,000		
Preliminary	engineering	2015	State STP (M240)	\$157,028	\$17,973	\$0	\$175,001		
Other		2017	NHS	\$10,918	\$1,250	\$0	\$12,168		
Other		2017	State STP (M240)	\$56,379	\$6,453	\$0	\$62,832		
Constructio	n	2017	State STP (M240)	\$264,161	\$30,234	\$0	\$294,395		
Constructio	n	2017	CMAQ	\$200,000	\$22,891	\$0	\$222,891		
Constructio	n	2017	OTHER	\$0	\$0	\$127,714	\$127,714		
			FY 15-18 Totals	\$850,000	\$97,287	\$127,714	\$1,075,001		
		E	stimated Project Cost (YOE\$)	\$850,000	\$97,287	\$127,714	\$1,075,001		

LEAD A	AGENCY	Gresha	am							
PROJEC		Hood A	Hood Ave Extension (Gresham)							
Project IDs			Projec	t Description			Project Type			
ODOT KEY	18724	Extend H	lood Ave to provide economic		Roadway and					
MTIP ID	70640						bridge			
RTP ID										
Ph	iase	Year	Fund Type	Federal Amount	Minimum Local Match	Other Amount	Total Amount			
Constructio	n	2015	IOF (S600)	\$0	\$0	\$280,374	\$280,374			
			FY 15-18 Totals	\$0	\$0	\$280,374	\$280,374			
		Est	timated Project Cost (YOE\$)	\$0	\$0	\$280,374	\$280,374			

A Metro

LEAD AGENCY		Gres	Gresham							
PROJEC	CT NAME	NE Ka	NE Kane Drive at Kelly Creek Culvert							
Proje	ect IDs		Projec	t Description			Project Type			
ODOT KEY	19787		e existing temporary culvert. Ir			•	Roadway and			
MTIP ID	70850	repair r mitigat	oadway. Work includes upstrea ion.	am restoration	and downstrear	n pond	bridge			
RTP ID		0								
Pł	nase	Year	Fund Type	Federal	Minimum	Other	Total Amount			
				Amount	Local Match	Amount				
Preliminary	engineering	2016	Emergency Relief	\$1,070,479	\$122,521	\$0	\$1,193,000			
Purchase rig	ght of way	2017	Emergency Relief	\$246,758	\$28,243	\$0	\$275,001			
Constructio	n	2018	Emergency Relief	\$3,864,671	\$442,329	\$0	\$4,307,000			
FY 15-18 Totals			\$5,181,908	\$593,093	\$0	\$5,775,001				
		E	stimated Project Cost (YOE\$)	\$5,181,908	\$593,093	\$0	\$5,775,001			

LEAD AGENCY		Gres	ham							
PROJEC	CT NAME	Sandy	Sandy Blvd: NE 181st Avenue to East Gresham City Limit							
Proje	ect IDs		Projec	t Description			Project Type			
ODOT KEY	19279		oject will construction multimo	•			Roadway and			
MTIP ID	70684	along S	andy Boulevard between 181st	Avenue and ea	st Gresham city	limits.	bridge			
RTP ID	10443									
Pł	nase	Year	Fund Type	Federal	Minimum	Other	Total Amount			
				Amount	Local Match	Amount				
Preliminary	engineering	2015	STP - Urban	\$596,350	\$68,255	\$0	\$664,605			
Purchase rig	ght of way	2017	STP - Urban	\$895,750	\$102,523	\$0	\$998,273			
Constructio	n	2018	STP - Urban	\$2,091,000	\$239,324	\$0	\$2,330,324			
FY 15-18 Totals				\$3,583,100	\$410,102	\$0	\$3,993,202			
		E	stimated Project Cost (YOE\$)	\$3,583,100	\$410,102	\$0	\$3,993,202			

LEAD	AGENCY	Gresh	nam								
PROJECT NAME		SE 19	SE 190th Dr: Pleasant View/Highland Willow Parkway								
Proje	ect IDs		Projec	t Description			Project Type				
ODOT KEY	15601	Project	to widen SE 190th Drive and p	ents at	Roadway and						
MTIP ID	70048	Highlan	d and Pleasant View Drive.				bridge				
RTP ID											
Pł	nase	Year	Fund Type	Federal	Minimum	Other	Total Amount				
				Amount	Local Match	Amount					
Constructio	n	2015	LOCAL	\$0	\$0	\$867,706	\$867,706				
Constructio	n	2015	STP - Urban	\$442,973	\$50,700	\$0	\$493,673				
			FY 15-18 Totals	\$442,973	\$50,700	\$867,706	\$1,361,379				
			Prior Years' Totals	\$157,028	\$17,973	\$0	\$175,001				
		E	stimated Project Cost (YOE\$)	\$600,001	\$68,673	\$867,706	\$1,536,380				



LEAD	AGENCY	Нарр	by Valley							
PROJEC	CT NAME	SE 12	SE 129th Avenue - Bike Lane and Sidewalk Project							
Proje	ect IDs		Projec	t Description			Project Type			
ODOT KEY	19280	The pr	oject will build a sidewalk and a	venue.	Roadway and					
MTIP ID	70683	-					bridge			
RTP ID	10081	1								
Ph	nase	Year	Fund Type	Federal	Minimum	Other	Total Amount			
				Amount	Local Match	Amount				
Preliminary	engineering	2016	TAP Metro	\$803,084	\$91,917	\$0	\$895,001			
Purchase rig	ght of way	2017	TAP Metro	\$89,730	\$10,270	\$0	\$100,000			
Constructio	n	2018	STP - Urban	\$1,738,727	\$199,005	\$0	\$1,937,732			
Constructio	n	2018	TAP Metro	\$474,104	\$54,263	\$0	\$528,367			
Constructio	n	2018	OTHER	\$0	\$0	\$339,901	\$339,901			
			FY 15-18 Totals	\$3,105,645	\$355,455	\$339,901	\$3,801,001			
		E	stimated Project Cost (YOE\$)	\$3,105,645	\$355,455	\$339,901	\$3,801,001			

LEAD A	AGENCY	Hillst	ooro							
PROJEC	CT NAME	Hillsboro Bike and Ride (Orenco Station) 2011								
Proje	ect IDs		Projec	t Description			Project Type			
ODOT KEY	17905	Bike &	Ride at the MAX light-rail Oren	co Station in Hi	llsboro		Other			
MTIP ID	70467	+								
RTP ID										
Ph	lase	Year	Fund Type	Federal Amount	Minimum Local Match	Other Amount	Total Amount			
Other		2015	State STP (M240)	\$80,000	\$9,156	\$0	\$89,156			
FY 15-18 Totals				\$80,000	\$9,156	\$0	\$89,156			
		E	stimated Project Cost (YOE\$)	\$80,000	\$9,156	\$0	\$89,156			

🛱 Metro

LEAD A	LEAD AGENCY		ooro							
PROJEC	T NAME	NWH	NW Huffman St and 253rd Ave (Hillsboro)							
Proje	Project IDs		Projec	t Description			Project Type			
ODOT KEY	19465		uct roadway on NW Huffman S		e to Brookwoo	od Pkwy and	Roadway and			
MTIP ID	70812	on NW	253rd Ave to Meek Rd to Everg	reen Rd			bridge			
RTP ID		1								
Ph	lase	Year	Fund Type	Federal Amount	Minimum Local Match	Other Amount	Total Amount			
Preliminary	engineering	2015	JTA	\$0	\$0	\$1,377,000	\$1,377,000			
Preliminary	engineering	2015	OTHER	\$0	\$0	\$243,000	\$243,000			
Purchase rig	ght of way	2016	JTA	\$0	\$0	\$3,816,500	\$3,816,500			
Purchase rig	ght of way	2016	OTHER	\$0	\$0	\$673,500	\$673,500			
Construction	n	2017	OTHER	\$0	\$0	\$883,500	\$883,500			
Construction		2017	JTA	\$0	\$0	\$5,076,500	\$5,076,500			
			FY 15-18 Totals	\$0	\$0	\$12,070,000	\$12,070,000			
		E	stimated Project Cost (YOE\$)	\$0	\$0	\$12,070,000	\$12,070,000			

LEAD A	AGENCY	Hills	ooro								
PROJEC	T NAME	Oak a	Oak and Baseline: S 1st – SE 10th (Hillsboro)								
Project IDs			Projec	t Description			Project Type				
ODOT KEY	18004	The Oa	ak/Baseline road diet will enhan	alming	Pedestrian						
MTIP ID	70497		ures reducing vehicle speeds possibly reducing the number of travel lanes n 3 to 2 lanes (on each street) and improving pedestrian and bicycle access.								
RTP ID											
Ph	ase	Year	Fund Type	Federal Amount	Minimum Local Match	Other Amount	Total Amount				
Planning		2017	STP - Urban	\$500,000	\$57,227	\$0	\$557,227				
FY 15-18 Totals				\$500,000	\$57,227	\$0	\$557,227				
		E	stimated Project Cost (YOE\$)	\$500,000	\$57,227	\$0	\$557,227				



LEAD AGENCY		King	City						
PROJEC	T NAME	OR99W: SW Beef Bend Rd - SW Durham Rd							
Proje	ect IDs		Project Description						
ODOT KEY	18807	Install	sidewalk on the west side of OF		Pedestrian				
MTIP ID	70769								
RTP ID		-							
Ph	lase	Year	Fund Type	Federal	Minimum	Other	Total Amount		
				Amount	Local Match	Amount			
Preliminary	engineering	2015	OTHER	\$0	\$0	\$15,313	\$15,313		
Preliminary	engineering	2015	State STP (M240)	\$133,787	\$15,313	\$0	\$149,100		
Purchase rig	ght of way	2018	State STP (M240)	\$26,919	\$3,081	\$0	\$30,000		
Constructio	n	2018	OTHER	\$0	\$0	\$107,275	\$107,275		
Constructio	n	2018	State STP (M240)	\$753,133	\$86,199	\$0	\$839,332		
			FY 15-18 Totals	\$913,839	\$104,593	\$122,588	\$1,141,020		
		E	stimated Project Cost (YOE\$)	\$913,839	\$104,593	\$122,588	\$1,141,020		

LEAD	AGENCY	Lake	Oswego							
PROJEC	CT NAME	Boones Ferry Rd: Oakridge/Reese-Madrona St								
Proje	ect IDs		Project Description							
ODOT KEY	18809	Bicycle	and pedestrian improvements		Bike					
MTIP ID	70770									
RTP ID										
Ph	nase	Year	Fund Type	Federal	Minimum	Other	Total Amount			
				Amount	Local Match	Amount				
Preliminary	engineering	2015	OTHER	\$0	\$0	\$1,418,082	\$1,418,082			
Preliminary	engineering	2015	Equity Bonus (89.73%)	\$2,900,000	\$331,918	\$0	\$3,231,918			
Purchase rig	ght of way	2016	State STP (M240)	\$1,100,000	\$125,900	\$0	\$1,225,900			
Purchase rig	ght of way	2016	OTHER	\$0	\$0	\$4,074,100	\$4,074,100			
Constructio	n	2017	OTHER	\$0	\$0	\$19,690,000	\$19,690,000			
			FY 15-18 Totals	\$4,000,000	\$457,818	\$25,182,182	\$29,640,000			
		E	stimated Project Cost (YOE\$)	\$4,000,000	\$457,818	\$25,182,182	\$29,640,000			





LEAD A	AGENCY	Metro	Metro							
PROJEC	T NAME	Corridor	Corridor & Systems Planning							
Proje	ect IDs		Project	Description			Project Type			
ODOT KEY	19293		and Systems Planning Progra		-		System/corridor			
MTIP ID	70673		Emphasizes the integration or stem needs functions desire				planning			
RTP ID			t strategies.	·						
Ph	ase	Year	Fund Type	Federal Amount	Minimum Local Match	Other Amount	Total Amount			
Planning		2016	STP - Urban	\$507,427	\$58,077	\$0	\$565,504			
FY 15-18 Totals				\$507,427	\$58,077	\$0	\$565,504			
		Estir	mated Project Cost (YOE\$)	\$507,427	\$58,077	\$0	\$565,504			

LEAD A	AGENCY	Metr	0			Metro						
PROJEC	T NAME	Corrie	Corridor & Systems Planning									
Proje	ect IDs		Projec	t Description			Project Type					
ODOT KEY	19294	Corrido	ors and Systems Planning Progr	am conducts pl	anning level wo	rk in	System/corridor					
MTIP ID	70673		rs. Emphasizes the integration of Il system needs functions desire				planning					
RTP ID		investr	nent strategies.									
Ph	lase	Year	Fund Type	Federal Amount	Minimum Local Match	Other Amount	Total Amount					
Planning		2017	STP - Urban	\$514,963	\$58,940	\$0	\$573,903					
FY 15-18 Totals				\$514,963	\$58,940	\$0	\$573,903					
			stimated Project Cost (YOE\$)	\$514,963	\$58,940	\$0	\$573,903					

LEAD /	AGENCY	Metr	Metro							
PROJEC	CT NAME	Corrie	Corridor & Systems Planning							
Proje	ect IDs		Projec	t Description			Project Type			
ODOT KEY	19295		ors and Systems Planning Progra		•		System/corridor			
MTIP ID	70673		rs. Emphasizes the integration on I system needs functions desire		-		planning			
RTP ID		investr	nent strategies.							
Ph	lase	Year	Fund Type	Federal	Minimum	Other	Total Amount			
				Amount	Local Match	Amount				
Planning		2018	STP - Urban	\$522,610	\$59,815	\$0	\$582,425			
			FY 15-18 Totals	\$522,610	\$59,815	\$0	\$582,425			
		E	stimated Project Cost (YOE\$)	\$522,610	\$59,815	\$0	\$582,425			



LEAD A	AGENCY	Metr	0							
PROJEC	T NAME	ECON	ECONOMIC VALUE ATLAS PLANNING STUDY (UPWP)							
Proje	ect IDs		Projec	t Description			Project Type			
ODOT KEY 19902 Study to develop a geographic picture of the region's value economy to provide							Other			
MTIP ID	70862	an ecor	nomic lens to regional developn	nent.						
RTP ID										
Ph	lase	Year	Fund Type	Federal Amount	Minimum Local Match	Other Amount	Total Amount			
Planning		2017	STP - Urban	\$325,000	\$37,198	\$27,111	\$389,309			
FY 15-18 Tota				\$325,000	\$37,198	\$27,111	\$389,309			
		E	stimated Project Cost (YOE\$)	\$325,000	\$37,198	\$27,111	\$389,309			

LEAD A	AGENCY	Metr	0							
PROJEC	CT NAME	I-84 N	I-84 Multimodal Integrated Corridor Mgmt Project							
Proje	ect IDs		Projec	t Description			Project Type			
ODOT KEY	19529	-	al concept of transportation op				Transportation			
MTIP ID	70818		passing over 45 square miles. W bus and bikes routes.	/ill include light	rail street car r	outes local	System Management			
RTP ID							Operations			
Ph	lase	Year	Fund Type	Federal Amount	Minimum Local Match	Other Amount	Total Amount			
Planning		2015	MT20	\$191,680	\$47,920	\$0	\$239,600			
FY 15-18 Totals				\$191,680	\$47,920	\$0	\$239,600			
		E	stimated Project Cost (YOE\$)	\$191,680	\$47,920	\$0	\$239,600			

LEAD A	AGENCY	Metro	0	Metro							
PROJEC	CT NAME	Livabl	e Streets Policy & Guidebook I	Jpdate							
Proje	ect IDs		Projec	t Description			Project Type				
ODOT KEY	19843		e and provide new design guida	Other							
MTIP ID	70855	support	achieving regional land use an	d transportatio	n goals and pol	icies.					
RTP ID		-									
Ph	lase	Year	Fund Type	Federal	Minimum	Other	Total Amount				
				Amount	Local Match	Amount					
Planning		2017	STP - Urban	\$250,000	\$28,614	\$0	\$278,614				
			FY 15-18 Totals	\$250,000	\$28,614	\$0	\$278,614				
		E	stimated Project Cost (YOE\$)	\$250,000	\$28,614	\$0	\$278,614				



LEAD /	AGENCY	Metro)				
PROJEC	CT NAME	LO-Por	rtland Trail: Tryon Cr - Elk Rocl	(Tunnel			
Proje	ect IDs		Project	Description			Project Type
ODOT KEY	ODOT KEY 17466 Study to select a preferred trail alignment in this corridor						
MTIP ID	70436	1					
RTP ID		1					
Ph	nase	Year	Fund Type	Federal Amount	Minimum Local Match	Other Amount	Total Amount
Planning		2016	STP - Urban	\$100,000	\$11,445	\$0	\$111,445
			FY 15-18 Totals	\$100,000	\$11,445	\$0	\$111,445
		Es	timated Project Cost (YOE\$)	\$100,000	\$11,445	\$0	\$111,445

LEAD	AGENCY	Metr	0						
PROJEC	CT NAME	Metro Central Transfer Station: CNG Fueling							
Proje	ect IDs		Projec	t Description			Project Type		
ODOT KEY	19188		uct a Compressed Natural Gas f	fueling station t	o dispense rene	ewable	Other		
MTIP ID	70815	natural	gas						
RTP ID									
Pł	nase	Year	Fund Type	Federal Amount	Minimum Local Match	Other Amount	Total Amount		
Other		2017	OTHER	\$0	\$0	\$860,143	\$860,143		
Other		2017	CMAQ - State	\$891,381	\$102,023	\$0	\$993,404		
FY 15-18 Totals				\$891,381	\$102,023	\$860,143	\$1,853,547		
		E	stimated Project Cost (YOE\$)	\$891,381	\$102,023	\$860,143	\$1,853,547		

LEAD A	AGENCY	Metr	0							
PROJEC	T NAME	Metro	o Drive Less Connect Outreach	Program (15-1	7)					
Proje	ect IDs		Projec	t Description			Project Type			
ODOT KEY 19551 Promote & encourage the use of carpools vanpools transit bicycling walking and							Transportation System			
MTIP ID	70823	telewoi commu	eworking. Continues existing carpool matching regional vanpool services and							
RTP ID							Management Operations			
Ph	ase	Year	Fund Type	Federal	Minimum	Other	Total Amount			
				Amount	Local Match	Amount				
Other		2015	State STP (M240)	\$318,000	\$36,397	\$0	\$354,397			
			FY 15-18 Totals	\$318,000	\$36,397	\$0	\$354,397			
		E	stimated Project Cost (YOE\$)	\$318,000	\$36,397	\$0	\$354,397			



LEAD /	AGENCY	Metr	0						
PROJEC	CT NAME	Metro	opolitan Mobility Funding Prep	oaredness					
Proje	ect IDs		Projec	t Description			Project Type		
ODOT KEY	18017	These f	funds would be used to prepare	e consensus-bas	sed regional stra	ategy and	System/corridor		
MTIP ID	70496	-	applications to more successful for state and federal funding t			-	planning		
RTP ID		areas.	Ŭ	0	,,,,,	•			
Ph	lase	Year	Fund Type	Federal Amount	Minimum Local Match	Other Amount	Total Amount		
Other		2017	STP - Urban	\$1,000,000	\$114,454	\$0	\$1,114,454		
			FY 15-18 Totals	\$1,000,000	\$114,454	\$0	\$1,114,454		
		E	stimated Project Cost (YOE\$)	\$1,000,000	\$114,454	\$0	\$1,114,454		
		E							

LEAD /	AGENCY	Metr	0							
PROJEC	CT NAME	Portla	Portland Metro 5303 Funding 2017							
Proje	ect IDs		Projec	t Description			Project Type			
ODOT KEY19801 5303 Funding for the Portland Metro Region for 2017							System/corridor			
MTIP ID	70853	-					planning			
RTP ID		1								
Ph	nase	Year	Fund Type	Federal Amount	Minimum Local Match	Other Amount	Total Amount			
Other		2017	5303	\$568,191	\$65,032	\$0	\$633,223			
			FY 15-18 Totals	\$568,191	\$65,032	\$0	\$633,223			
		E	stimated Project Cost (YOE\$)	\$568,191	\$65,032	\$0	\$633,223			

LEAD A	AGENCY	Metr	0								
PROJEC	CT NAME	Portla	Portland Metro Planning 2017								
Project IDs			Projec	t Description			Project Type				
ODOT KEY	19800	2017 P	lanning for Portland Metro are		Other						
MTIP ID	70854										
RTP ID											
Ph	lase	Year	Fund Type	Federal	Minimum	Other	Total Amount				
				Amount	Local Match	Amount					
Planning		2017	Metro Planning (Z450)	\$1,787,113	\$204,543	\$0	\$1,991,656				
			FY 15-18 Totals	\$1,787,113	\$204,543	\$0	\$1,991,656				
		E	stimated Project Cost (YOE\$)	\$1,787,113	\$204,543	\$0	\$1,991,656				

🛱 Metro

LEAD AGENCY		Metr	Metro							
PROJEC	CT NAME	Portla	Portland Metro Planning SFY 2018							
Proje	ect IDs		Projec	t Description			Project Type			
ODOT KEY	20722	Portlan	d Metro MPO planning funds f	or Federal fisca	l year 2017. Pro	jects will be	Other			
MTIP ID	71019	1								
RTP ID										
Pł	nase	Year	Fund Type	Federal	Minimum	Other	Total Amount			
				Amount	Local Match	Amount				
Planning		2017	Metro PL (5303)	\$1,801,345	\$206,172	\$0	\$2,007,517			
Planning		2017	5303	\$576,355	\$65,966	\$0	\$642,321			
Planning		2017	STP - Urban	\$1,208,234	\$138,288	\$0	\$1,346,522			
			FY 15-18 Totals	\$3,585,934	\$410,426	\$0	\$3,996,360			
		E	stimated Project Cost (YOE\$)	\$3,585,934	\$410,426	\$0	\$3,996,360			

LEAD A	AGENCY	Metr	0							
PROJEC	T NAME	Regio	Regional Freight Analysis and Project Development							
Proje	ect IDs		Project Description							
ODOT KEY	19296		a bucket that may fund various			nalysis tools	System/corridor			
MTIP ID	70695	and pro	project strategies that support freight movement in the region. planning							
RTP ID		1								
Ph	ase	Year	Fund Type	Federal Amount	Minimum Local Match	Other Amount	Total Amount			
Planning		2017	STP - Urban	\$150,000	\$17,168	\$0	\$167,168			
FY 15-18 Tota			FY 15-18 Totals	\$150,000	\$17,168	\$0	\$167,168			
		E	stimated Project Cost (YOE\$)	\$150,000	\$17,168	\$0	\$167,168			

LEAD A	AGENCY	Metr	0				
PROJEC	CT NAME	Regio	onal ITS Architectural Update				
Proje	ect IDs		Projec	t Description			Project Type
ODOT KEY	18314	Update	e Regional ITS Architecture to m	neet latest FHW	A standards		Transportation
MTIP ID	70651	-					System
	70051						Management
RTP ID							Operations
Ph	lase	Year	Fund Type	Federal	Minimum	Other	Total Amount
				Amount	Local Match	Amount	
Planning		2015	STP - Urban	\$50,000	\$5,723	\$0	\$55,723
FY 15-18 Totals				\$50,000	\$5,723	\$0	\$55,723
		E	Estimated Project Cost (YOE\$)	\$50,000	\$5,723	\$0	\$55,723



LEAD A	AGENCY	Metr	0						
PROJEC	T NAME	Regional Planning							
Proje	ect IDs		Projec	t Description			Project Type		
			The MPO Planning program contributes to a broad range of activities within System/corridor						
MTIP ID	70669	Metro	that are linked to regional polic	planning					
RTP ID	11103	1							
Ph	ase	Year	Fund Type	Federal Amount	Minimum Local Match	Other Amount	Total Amount		
Planning		2016	STP - Urban	\$1,173,042	\$134,260	\$0	\$1,307,302		
			FY 15-18 Totals	\$1,173,042	\$134,260	\$0	\$1,307,302		
		E	stimated Project Cost (YOE\$)	\$1,173,042	\$134,260	\$0	\$1,307,302		
				\$1,173,042 \$1,173,042	\$134,260 \$134,260	\$0 \$0	\$:		

LEAD	LEAD AGENCY		0						
PROJEC	CT NAME	Regional Planning							
Proje	ect IDs		Projec	t Description			Project Type		
ODOT KEY	19282		PO Planning program contribut		System/corridor				
MTIP ID	70669	Metro	etro that are linked to regional policy making and local planning support planning						
RTP ID	11103								
Pł	nase	Year	Fund Type	Federal	Minimum	Other	Total Amount		
				Amount	Local Match	Amount			
Planning		2017	STP - Urban	\$1,208,234	\$138,288	\$0	\$1,346,522		
FY 15-18 Totals				\$1,208,234	\$138,288	\$0	\$1,346,522		
		E	stimated Project Cost (YOE\$)	\$1,208,234	\$138,288	\$0	\$1,346,522		

LEAD /	AGENCY	Metr	Metro								
PROJEC		Regio	Regional Planning 2015								
Proje	ect IDs		Projec	t Description			Project Type				
ODOT KEY	18008		's work to meet federally ma				System/corridor				
MTIP ID	70490	-	ration activities. Among these r prtation Plan (RTP) and the Met	•	•	•	planning				
RTP ID	11103	Program	m (MTIP)								
Ph	nase	Year	Fund Type	Federal	Minimum	Other	Total Amount				
				Amount	Local Match	Amount					
Planning		2015	STP - Urban	\$1,138,500	\$130,306	\$0	\$1,268,806				
FY 15-18 Totals			\$1,138,500	\$130,306	\$0	\$1,268,806					
		E	stimated Project Cost (YOE\$)	\$1,138,500	\$130,306	\$0	\$1,268,806				



LEAD A	AGENCY	Metr	0							
PROJEC	CT NAME	Regio	Regional Travel Options Program							
Proje	ect IDs		Projec	t Description			Project Type			
ODOT KEY 19290 The Regional Travel Options (RTO) p				• .	-	help	Regional travel			
MTIP ID	70672	diversif	y trip choices reduce pollution	and improve m	obility.		options			
RTP ID	11054									
Ph	nase	Year	Fund Type	Federal Amount	Minimum Local Match	Other Amount	Total Amount			
Other		2016	STP - Urban	\$1,752,348	\$200,564	\$0	\$1,952,912			
			FY 15-18 Totals	\$1,752,348	\$200,564	\$0	\$1,952,912			
		E	stimated Project Cost (YOE\$)	\$1,752,348	\$200,564	\$0	\$1,952,912			

LEAD A	AGENCY	Metr	0							
PROJEC	CT NAME	Regio	Regional Travel Options Program							
Proje	ect IDs		Projec	t Description			Project Type			
ODOT KEY 19291 The Regional Travel Options (RTO) p				•	-	o help	Regional travel			
MTIP ID	70672	diversif	rsify trip choices reduce pollution and improve mobility. option							
RTP ID	11054									
Ph	lase	Year	Fund Type	Federal Amount	Minimum Local Match	Other Amount	Total Amount			
Other		2017	STP - Urban	\$2,336,500	\$267,423	\$0	\$2,603,923			
FY 15-18 Totals			\$2,336,500	\$267,423	\$0	\$2,603,923				
		E	stimated Project Cost (YOE\$)	\$2,336,500	\$267,423	\$0	\$2,603,923			

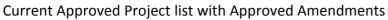
LEAD A	LEAD AGENCY		Metro								
PROJEC	CT NAME	Regio	Regional Travel Options Program								
Proje	ect IDs		Projec	t Description			Project Type				
ODOT KEY	19292		gional Travel Options (RTO) pro	help	Regional travel						
MTIP ID	70672	diversit	versify trip choices reduce pollution and improve mobility. options								
RTP ID	11054	-									
Ph	nase	Year	Fund Type	Federal	Minimum	Other	Total Amount				
				Amount	Local Match	Amount					
Other		2018	STP - Urban	\$2,370,740	\$271,342	\$0	\$2,642,082				
			FY 15-18 Totals	\$2,370,740	\$271,342	\$0	\$2,642,082				
		E	stimated Project Cost (YOE\$)	\$2,370,740	\$271,342	\$0	\$2,642,082				



LEAD A	AGENCY	Metr	0							
PROJEC	T NAME	Regio	Regional Travel Options Program 2015							
Proje	ect IDs		Projec	t Description			Project Type			
ODOT KEY	18014		the region's tool to manage co	-			Transportation			
MTIP ID	70494 implements transportation demand management strategies such as carpool and bicycle parking to help employees choose options other than driving alone.						System Management			
RTP ID	11054			·	Ū		Operations			
Ph	ase	Year	Fund Type	Federal Amount	Minimum Local Match	Other Amount	Total Amount			
Other		2015	STP - Urban	\$1,735,120	\$198,592	\$0	\$1,933,712			
			FY 15-18 Totals	\$1,735,120	\$198,592	\$0	\$1,933,712			
		E	stimated Project Cost (YOE\$)	\$1,735,120	\$198,592	\$0	\$1,933,712			

LEAD A	AGENCY	Metr	0							
PROJEC	CT NAME	Regio	Regional TSMO Program (2016)							
Proje	ect IDs		Project Description							
ODOT KEY	21039	Facilita	te implementation of Regional	TSMO Plan; gra	int coordinatior	and	Transportation			
MTIP ID	71008	manage	ement; performance data devel		System Management					
RTP ID										
Ph	Phase		Fund Type	Federal Amount	Minimum Local Match	Other Amount	Total Amount			
Other		2017	STP - Urban	\$60,000	\$6,867	\$0	\$66,867			
FY 15-18 Totals				\$60,000	\$6,867	\$0	\$66,867			
		E	stimated Project Cost (YOE\$)	\$60,000	\$6,867	\$0	\$66,867			

LEAD /	AGENCY	Metr	0							
PROJEC	T NAME	Regio	Regional TSMO Program (2017)							
Proje	ect IDs		Projec	t Description			Project Type			
ODOT KEY	21038	Facilita	te implementation of Regional	TSMO Plan; gra	int coordinatior	n and	Transportation			
MTIP ID	71010	manage	ement; performance data devel	System Management						
RTP ID										
Ph	lase	Year	Fund Type	Federal	Minimum	Other	Total Amount			
				Amount	Local Match	Amount				
Other		2017	STP - Urban	\$65,454	\$7,492	\$0	\$72,946			
FY 15-18 Totals				\$65,454	\$7,492	\$0	\$72,946			
		E	stimated Project Cost (YOE\$)	\$65,454	\$7,492	\$0	\$72,946			





B Facilitat	nal TSMO Program 2015 Project te implementation of Regional ment; performace data develo			1 and	Project Type Transportation			
manage	te implementation of Regional	TSMO Plan; gra		n and	Transportation			
manage				n and	•			
) manage	ment; performace data develo	pment and trac	cking.		_			
			-		System Management			
Year	Fund Type	Federal Amount	Minimum Local Match	Other Amount	Total Amount			
2015	STP - Urban	\$60,000	\$6,867	\$0	\$66,867			
	FY 15-18 Totals	\$60,000	\$6,867	\$0	\$66,867			
	2015	2015 STP - Urban	Amount Amount 2015 STP - Urban \$60,000 FY 15-18 Totals \$60,000	Amount Local Match 2015 STP - Urban \$60,000 \$6,867 FY 15-18 Totals \$60,000 \$6,867	Amount Local Match Amount 2015 STP - Urban \$60,000 \$6,867 \$0 FY 15-18 Totals \$60,000 \$6,867 \$0			

LEAD /	AGENCY	Metr	0							
PROJEC	CT NAME	Regio	Regional TSMO Program 2018							
Proje	ect IDs		Projec	t Description			Project Type			
ODOT KEY	21041	Facilita	ate implementation of Regional	TSMO Plan; gra	int coordinatior	n and	Transportation			
MTIP ID	71012	manag	ement; performance data devel		System Management					
RTP ID				Operations						
Ph	iase	Year	Fund Type	Federal Amount	Minimum Local Match	Other Amount	Total Amount			
Other		2018	STP - Urban	\$65,564	\$7,504	\$0	\$73,068			
			FY 15-18 Totals	\$65,564	\$7,504	\$0	\$73,068			
		E	stimated Project Cost (YOE\$)	\$65,564	\$7,504	\$0	\$73,068			



LEAD A	AGENCY	Metro	Metro							
PROJEC	T NAME	Transp	Transportation System Management & Operations (TSMO) Program							
Proje	ect IDs		Projec	t Description			Project Type			
ODOT KEY	19288		nsportation System Managem	•			Transportation			
MTIP ID	70671		s system ility for	System Management						
RTP ID	11104		nanagement and operations strategies to enhance multi-modal mobility for people and goods.							
Ph	lase	Year	Fund Type	Federal Amount	Minimum Local Match	Other Amount	Total Amount			
Other		2018	STP - Urban	\$454,799	\$52,054	\$0	\$506,853			
			FY 15-18 Totals	\$454,799	\$52,054	\$0	\$506,853			
		Es	stimated Project Cost (YOE\$)	\$454,799	\$52,054	\$0	\$506,853			

LEAD A	AGENCY	Metr	0							
PROJEC	CT NAME	Trans	Transportation System Management & Operations (TSMO) Program							
Proje	ect IDs		Projec	t Description			Project Type			
ODOT KEY	19289	The Tr	ansportation System Managem	ent & Operatio	ns (TSMO) prog	ram	Transportation			
MTIP ID	70671		nates both the planning and imp ement and operations strategie				System Management			
RTP ID	11104		and goods.				Operations			
Ph	lase	Year	Fund Type	Federal Amount	Minimum Local Match	Other Amount	Total Amount			
Other		2017	STP - Urban	\$966,929	\$110,669	\$0	\$1,077,598			
			FY 15-18 Totals	\$966,929	\$110,669	\$0	\$1,077,598			
		E	stimated Project Cost (YOE\$)	\$966,929	\$110,669	\$0	\$1,077,598			

LEAD	AGENCY	Metr	Metro							
PROJEC	CT NAME	Vehic	Vehicle Electrification							
Proje	ect IDs		Projec	t Description			Project Type			
ODOT KEY							Other			
MTIP ID	70489		velopment. Efforts will focus on support of fleet purchases and education and rketing outreach.							
RTP ID										
Pł	nase	Year	Fund Type	Federal	Minimum	Other	Total Amount			
				Amount	Local Match	Amount				
Planning		2016	STP - Urban	\$200,000	\$22,891	\$0	\$222,891			
Other		2017	CMAQ	\$300,000	\$34,336	\$0	\$334,336			
		<u>.</u>	FY 15-18 Totals	\$500,000	\$57,227	\$0	\$557,227			
		E	stimated Project Cost (YOE\$)	\$500,000	\$57,227	\$0	\$557,227			

🛱 Metro

LEAD /	AGENCY	Metr	Metro							
PROJEC	CT NAME	Willamette Greenway Trail: Columbia Blvd Bridge								
Proje	ect IDs		Project Description							
ODOT KEY	18832	Constr	uct a bicycle and pedestrian bri	dge			Trail			
MTIP ID	70774									
RTP ID		ł								
Ph	nase	Year	Fund Type	Federal Amount	Minimum Local Match	Other Amount	Total Amount			
Preliminary	engineering	2015	State STP (M240)	\$448,650	\$51,350	\$0	\$500,000			
Purchase rig	ght of way	2018	OTHER	\$0	\$0	\$20,000	\$20,000			
Constructio	n	2018	State STP (M240)	\$1,131,861	\$129,547	\$830,973	\$2,092,381			
	FY 15-18 Totals				\$180,897	\$850,973	\$2,612,381			
		E	stimated Project Cost (YOE\$)	\$1,580,511	\$180,897	\$850,973	\$2,612,381			

LEAD	AGENCY	Milwau	Milwaukie							
PROJEC	CT NAME	17th Av	17th Avenue Multi-use Trail: SE Ochoco - SE McLoughlin							
Proje	ect IDs		Project Description							
ODOT KEY	18018		west side of SE 17th Avenue b		0	Trail				
MTIP ID	70479		ulevard and possibly on-street bike lanes. Links two significant regional multi- e trails; the Trolley Trail and the Springwater Corridor Trail.							
RTP ID										
Ph	nase	Year	Fund Type	Federal	Minimum	Other	Total Amount			
				Amount	Local Match	Amount				
Purchase rig	ght of way	2015	STP - Urban	\$143,568	\$16,432	\$0	\$160,000			
Constructio	'n	2016	STP - Urban	\$2,635,046	\$301,593	\$0	\$2,936,639			
FY 15-18 Totals				\$2,778,614	\$318,025	\$0	\$3,096,639			
			Prior Years' Totals	\$1,245,384	\$142,540	\$0	\$1,387,924			
		Est	timated Project Cost (YOE\$)	\$4,023,998	\$460,565	\$0	\$4,484,563			

LEAD	AGENCY	Mult	nomah County								
PROJEC		Arata	Arata Rd - 223rd - 238th (Fairview/Wood Village)								
Proje	ect IDs		Project Description								
ODOT KEY	18019	-	ves pedestrian and bike safety a	along Arata Roa	d with the addi	tion of	Pedestrian				
MTIP ID	70484	sidewa	lks lighting and landscaping.								
RTP ID	10387										
Pł	nase	Year	Fund Type	Federal	Minimum	Other	Total Amount				
				Amount	Local Match	Amount					
Purchase rig	ght of way	2015	OTHER - LOCAL	\$0	\$0	\$65,616	\$65,616				
Purchase rig	ght of way	2015	State STP (L240)	\$502,488	\$57,512	\$0	\$560,000				
Constructio	n	2017	CMAQ	\$1,869,000	\$213,915	\$0	\$2,082,915				
Constructio	n	2017	State STP (L240)	\$636,727	\$72,876	\$0	\$709,603				
Construction		2017	OTHER	\$0	\$0	\$1,839,010	\$1,839,010				
			FY 15-18 Totals	\$3,008,215	\$344,303	\$1,904,626	\$5,257,144				
			Prior Years' Totals	\$760,785	\$87,075	\$652,140	\$1,500,000				
		E	stimated Project Cost (YOE\$)	\$3,769,000	\$431,378	\$2,556,766	\$6,757,144				



LEAD AGENCY		Mult	nomah County							
PROJEC	CT NAME	Broad	Broadway Bridge - Willamette River							
Proje	ect IDs		Projec	t Description			Project Type			
ODOT KEY	17410 Repair Bridge #06757						Roadway and			
MTIP ID	70416			bridge						
RTP ID										
Ph	lase	Year	Fund Type	Federal	Minimum	Other	Total Amount			
				Amount	Local Match	Amount				
Other		2016	HBRR -85% ON/OFF	\$4,935,150	\$564,850	\$0	\$5,500,000			
Constructio	n	2016	HBRR -85% ON/OFF	\$5,482,503	\$627,497	\$0	\$6,110,000			
Constructio	n	2016	State STP (L240)	\$260,217	\$29,783	\$0	\$290,000			
FY 15-18 Totals				\$10,677,870	\$1,222,130	\$0	\$11,900,000			
			Prior Years' Totals	\$1,435,680	\$164,320	\$0	\$1,600,000			
	Estimated Project Cost (YOE\$) \$12,113,550 \$1,386,450									

LEAD	AGENCY	Mult	Multnomah County							
PROJECT NAME		Burns	Burnside St: Willamette River Br Painting & Rehabilitation							
Proje	ect IDs		Projec	ct Description			Project Type			
ODOT KEY	18383	Paint a	nd & rehab bridge #00511				Roadway and			
MTIP ID	70667			bridge						
RTP ID										
Pł	nase	Year	Fund Type	Federal	Minimum	Other	Total Amount			
				Amount	Local Match	Amount				
Purchase rig	ght of way	2015	State STP (M240)	\$560,812	\$64,187	\$0	\$624,999			
Other		2016	State STP (M240)	\$445,643	\$51,006	\$0	\$496,649			
Constructio	n	2016	State STP (M240)	\$21,859,440	\$2,501,911	\$0	\$24,361,351			
			FY 15-18 Totals	\$22,865,895	\$2,617,104	\$0	\$25,482,999			
			Prior Years' Totals	\$4,037,850	\$462,150	\$0	\$4,500,000			
		E	stimated Project Cost (YOE\$)	\$26,903,745	\$3,079,254	\$0	\$29,982,999			



LEAD AGENCY		Mult	nomah County					
PROJEC	PROJECT NAME		ison Bridge Deck Lift Replacem	ient				
Proje	ect IDs		Projec		Project Type			
ODOT KEY	19149	Replac	e Lift Deck bridge #08589		Roadway and			
MTIP ID	70822				bridge			
RTP ID								
Ph	lase	Year	Fund Type	Federal	Minimum	Other	Total Amount	
				Amount	Local Match	Amount		
Preliminary	engineering	2015	NHPP (Z001)	\$80,757	\$9,243	\$0	\$90,000	
Preliminary	engineering	2015	ACP0 - Advance CN	\$753,732	\$86,268	\$0	\$840,000	
Other		2016	NHPP (Z001)	\$257,647	\$29,489	\$32,864	\$320,000	
Constructio	n	2016	OTHER	\$0	\$0	\$561,585	\$561,585	
Constructio	n	2016	NHPP (Z001)	\$7,741,007	\$885,993	\$0	\$8,627,000	
			FY 15-18 Totals	\$8,833,143	\$1,010,993	\$594 <i>,</i> 449	\$10,438,585	
	Estimated Project Cost (YOE\$) \$8,833,143 \$1,010,993 \$594,449							

LEAD	LEAD AGENCY		Multnomah County							
PROJEC	CT NAME	NE 23	NE 238th Dr: NE Halsey St - NE Glisan St							
Proje	ect IDs		Project Type							
ODOT KEY	18833	Multim	odal roadway improvements		Roadway and					
MTIP ID	70775			bridge						
RTP ID		+								
Pł	nase	Year	Fund Type	Federal	Minimum	Other	Total Amount			
				Amount	Local Match	Amount				
Preliminary	engineering	2016	STP - Urban	\$1,000,000	\$114,454	\$0	\$1,114,454			
Purchase rig	ght of way	2017	State STP (M240)	\$669,449	\$76,621	\$891	\$746,961			
Constructio	n	2018	State STP (M240)	\$5,879,738	\$672,962	\$7,829	\$6,560,529			
			FY 15-18 Totals	\$7,549,187	\$864,037	\$8,720	\$8,421,944			
		E	stimated Project Cost (YOE\$)	\$7,549,187	\$864,037	\$8,720	\$8,421,944			

LEAD AGENCY		Mult	nomah County						
PROJEC		NE 24	NE 244th Ave Rail Crossing						
Proje	ect IDs		Projec	t Description			Project Type		
ODOT KEY	19043	Install	railroad automatic gate and pla	ad devices	Other				
MTIP ID	70699								
RTP ID									
Ph	nase	Year	Fund Type	Federal	Minimum	Other	Total Amount		
				Amount	Local Match	Amount			
Constructio	n	2015	STATE-GEN	\$0	\$0	\$60,000	\$60,000		
			FY 15-18 Totals	\$0	\$0	\$60,000	\$60,000		
			Prior Years' Totals	\$0	\$0	\$350,000	\$350,000		
		E	stimated Project Cost (YOE\$)	\$0	\$0	\$410,000	\$410,000		

🛱 Metro

LEAD AGENCY		Multi	nomah County							
PROJEC		Sandy	Sandy Blvd: NE 230th Ave - NE 238th Dr (Wood Village)							
Proje	ect IDs		Projec	t Description			Project Type			
ODOT KEY	18020		oject addresses the substandar				Roadway and			
MTIP ID	70485		Iffect existing freight access between existing freight-oriented businesses and bridge ndustrial lands and I-84 via Exit 16 at 238th Avenue.							
RTP ID										
Pł	nase	Year	Fund Type	Federal	Minimum	Other	Total Amount			
				Amount	Local Match	Amount				
Purchase rig	ght of way	2017	OTHER	\$0	\$0	\$575,000	\$575,000			
Constructio	n	2017	LOCAL	\$0	\$0	\$640,426	\$640,426			
Constructio	n	2017	STP - Urban	\$501,297	\$57,376	\$0	\$558,673			
			FY 15-18 Totals	\$501,297	\$57,376	\$1,215,426	\$1,774,099			
			Prior Years' Totals	\$157,702	\$18,050	\$0	\$175,752			
	Estimated Project Cost (YOE\$) \$658,999 \$75,426 \$1,215,426									

LEAD	AGENCY	Mult	Multnomah County							
PROJE	CT NAME	Stark	Stark St Beaver Creek Culvert							
Proj	ect IDs		Projec	t Description			Project Type			
ODOT KEY	14438	The pro	oject calls for the replacement	Roadway and						
MTIP ID	70096		bridge							
RTP ID										
Pł	nase	Year	Fund Type	Federal	Minimum	Other	Total Amount			
				Amount	Local Match	Amount				
Purchase rig	ght of way	2016	OTHER	\$0	\$0	\$100,000	\$100,000			
Constructio	'n	2017	STP - Urban	\$811,567	\$92,887	\$0	\$904,454			
			FY 15-18 Totals	\$811,567	\$92,887	\$100,000	\$1,004,454			
			Prior Years' Totals	\$188,433	\$21,567	\$10,000	\$220,000			
Estimated Project Cost (YOE\$) \$1,000,000 \$114,454						\$110,000	\$1,224,454			

LEAD	LEAD AGENCY		Т					
PROJEC	PROJECT NAME		Region 1 Curve Warning Sign P	roject				
Proje	ect IDs		Projec		Project Type			
ODOT KEY	19464	Install	enhanced curve warning signs	Roads and Bridges				
MTIP ID	70811	Ť						
RTP ID		+						
Pł	nase	Year	Fund Type	Federal	Minimum	Other	Total Amount	
				Amount	Local Match	Amount		
Preliminary	engineering	2015	TSP	\$162,047	\$0	\$0	\$162,047	
Constructio	n	2015	HSIP (100%)	\$556 , 790	\$0	\$0	\$556,790	
			FY 15-18 Totals	\$718,837	\$0	\$0	\$718,837	
		E	stimated Project Cost (YOE\$)	\$718,837	\$0	\$0	\$718,837	



LEAD AGENCY		Т						
	2016	2016 Interstate Sign Replacement						
ect IDs		Projec		Project Type				
19201	FUNDI	NG TO REPLACE SIGNS ON INTE	Transportation					
70821	+			System				
70821	-					Management		
nase	Year	Fund Type	Federal	Minimum	Other	Total Amount		
			Amount	Local Match	Amount			
engineering	2015	IM (L010)	\$737,760	\$62,240	\$0	\$800,000		
engineering	2015	NHPP (Z001)	\$179,460	\$20,540	\$0	\$200,000		
n	2017	NHPP (92.22%)	\$3,319,921	\$280,080	\$0	\$3,600,001		
n	2017	IM (L010)	\$230,069	\$19,409	\$0	\$249,478		
		FY 15-18 Totals	\$4,467,210	\$382,269	\$0	\$4,849,479		
	E	stimated Project Cost (YOE\$)	\$4,467,210	\$382,269	\$0	\$4,849,479		
	ect IDs 19201 70821 aase engineering engineering n	CT NAME2016act IDsFUNDI19201FUNDI70821FundinaseYearengineering2015engineering2017n2017	ZO16 Interstate Sign Replacement Project 19201 FUNDING TO REPLACE SIGNS ON INTE 70821	Z016 Interstate Sign Replacement Project Description 19201 FUNDING TO REPLACE SIGNS ON INTERSTATE HWYS 70821 Fund Type Federal Amount aase Year Fund Type Federal Amount engineering 2015 IM (L010) \$737,760 engineering 2017 NHPP (2001) \$179,460 n 2017 IM (L010) \$230,069 FY 15-18 Totals	Z016 Interstate Sign ReplacementProject Description19201FUNDING TO REPLACE SIGNS ON INTERSTATE HWYS70821Fund TypeFederal AmountMinimum Local Matchengineering2015IM (L010)\$737,760\$62,240engineering2015NHPP (2001)\$179,460\$20,540n2017NHPP (92.22%)\$3,319,921\$280,080n2017IM (L010)\$230,069\$19,409FY 15-18 Totals\$4,467,210	2016 Interstate Sign ReplacementProject Description19201 19201FUNDING TO REPLACE SIGNS ON INTERSTATE HWYS70821Fund TypeFederal AmountMinimum Local MatchOther AmountasseYearFund TypeFederal AmountMinimum Local MatchOther Amountengineering2015IM (L010)\$737,760\$62,240\$0engineering2015NHPP (2001)\$179,460\$20,540\$0n2017NHPP (92.22%)\$3,319,921\$280,080\$0n2017IM (L010)\$230,069\$19,409\$0FY 15-18 Totals\$4,467,210\$382,269\$0		

LEAD /	LEAD AGENCY		Т					
PROJEC		2016	Region 1 Curve Warning Signs					
Proje	ect IDs		Project Description					
ODOT KEY 19812 Install curve warning signs						Other		
MTIP ID	70863	-						
RTP ID		-						
Ph	nase	Year	Fund Type	Federal	Minimum	Other	Total Amount	
				Amount	Local Match	Amount		
Preliminary	engineering	2016	HSIP (100%)	\$119,277	\$0	\$0	\$119,277	
Constructio	n	2018	HSIP (100%)	\$795,178	\$0	\$0	\$795,178	
			FY 15-18 Totals	\$914,455	\$0	\$0	\$914,455	
		E	stimated Project Cost (YOE\$)	\$914,455	\$0	\$0	\$914,455	

LEAD	AGENCY	ODO.	Т						
PROJE	PROJECT NAME		2016 Region 1 Local Roads Signal Upgrades						
Proj	ect IDs		Project Description						
ODOT KEY 19528 Signal safety enhancements and upgrades.							Transportation		
MTIP ID	70824	+			System Management				
RTP ID					Operations				
Pł	nase	Year	Fund Type	Federal	Minimum	Other	Total Amount		
				Amount	Local Match	Amount			
Preliminary	engineering	2015	HSIP	\$327,842	\$27,658	\$0	\$355,500		
Constructio	'n	2016	HSIP	\$1,150,142	\$97,030	\$0	\$1,247,172		
			FY 15-18 Totals	\$1,477,984	\$124,688	\$0	\$1,602,672		
	Estimated Project Cost (YOE\$)				\$124,688	\$0	\$1,602,672		



LEAD AGENCY		ODO	Т						
PROJEC		FFO -	FFO - I-5: Interstate Bridge - Hassalo St						
Proje	ect IDs		Projec		Project Type				
ODOT KEY	17516	Pavem	ent preservation project		Roadway and				
MTIP ID	70445				bridge				
RTP ID									
Phase		Year	Fund Type	Federal	Minimum	Other	Total Amount		
				Amount	Local Match	Amount			
Purchase rig	ght of way	2016	State STP - Interstate (92.22)	\$110,664	\$9,336	\$0	\$120,000		
Other		2017	State STP - Interstate (92.22)	\$431,893	\$36,436	\$0	\$468,329		
Constructio	n	2018	NHPP (92.22%)	\$900,989	\$76,011	\$0	\$977,000		
Constructio	n	2018	State STP - Interstate (92.22)	\$14,109,660	\$1,190,340	\$0	\$15,300,000		
			FY 15-18 Totals	\$15,553,206	\$1,312,123	\$0	\$16,865,329		
			Prior Years' Totals	\$886,853	\$74,818	\$0	\$961,671		
	Estimated Project Cost (YOE\$) \$16,440,059 \$1,386,941 \$0								

LEAD AGENCY		OD0	Т						
PROJEC	T NAME	FFO -	FFO - Sunrise Project - Industrial Way						
Proje	ect IDs		Projec	t Description			Project Type		
ODOT KEY	16602	Design	& acquire RW for extension of	Industrial Way	south to Lawnf	ield Rd	Roadway and		
MTIP ID	70455		bridge						
RTP ID									
Ph	lase	Year	Fund Type	Federal Amount	Minimum Local Match	Other Amount	Total Amount		
Purchase rig	ght of way	2015	OTIA3	\$0	\$0	\$6,187	\$6,187		
			FY 15-18 Totals	\$0	\$0	\$6,187	\$6,187		
			Prior Years' Totals	\$0	\$0	\$709,187	\$709,187		
		E	stimated Project Cost (YOE\$)	\$0	\$0	\$715,374	\$715,374		

LEAD AGENCY		ODO	ODOT							
PROJEC	CT NAME	FFO C	FFO OR99W: Tualatin River Bridge #01417S Rehab							
Proje	ect IDs		Projec	t Description			Project Type			
ODOT KEY	17521	Rehab	Bridge #01417S				Roadway and			
MTIP ID	70472	-	bridge							
RTP ID										
Ph	lase	Year	Fund Type	Federal	Minimum	Other	Total Amount			
				Amount	Local Match	Amount				
Constructio	n	2015	HBRR -85% ON/OFF	\$2,502,570	\$286,430	\$0	\$2,789,000			
			FY 15-18 Totals	\$2,502,570	\$286,430	\$0	\$2,789,000			
			Prior Years' Totals	\$301,493	\$34,507	\$0	\$336,000			
	Estimated Project Cost (YOE\$) \$2,804,063 \$320,937 \$0									



LEAD AGENCY		ODOT									
PROJEC	CT NAME	Greate	Greater Portland TIM TEAM - TIM and TSMO								
Proje	ect IDs		Projec	t Description			Project Type				
ODOT KEY	20682	-	& implement an Outreach/Ec		-		TSMO/TDM				
MTIP ID	71013		esponder community elected officials and agency leadership and motorists for he Traffic Incident Management (TIM) and Traffic System Management &								
RTP ID			ns (TSMO) teams.		0						
Ph	Phase		Fund Type	Federal Amount	Minimum Local Match	Other Amount	Total Amount				
Other		2017	STBG - STATE	\$97,874	\$11,202	\$0	\$109,076				
			FY 15-18 Totals	\$97,874	\$11,202	\$0	\$109,076				
		Est	imated Project Cost (YOE\$)	\$97,874	\$11,202	\$0	\$109,076				

LEAD AGENCY		ODO	Т							
PROJECT NAME		I-205	I-205 AT OR43							
Project IDs			Projec	t Description			Project Type			
ODOT KEY	20475	Design	for full illumination rebuild							
MTIP ID	71003	-								
RTP ID		-								
Pł	Phase		Fund Type	Federal Amount	Minimum Local Match	Other Amount	Total Amount			
Preliminary	engineering	2017	STBG - STATE	\$128,353	\$14,691	\$0	\$143,044			
			FY 15-18 Totals	\$128,353	\$14,691	\$0	\$143,044			
		E	stimated Project Cost (YOE\$)	\$128,353	\$14,691	\$0	\$143,044			

LEAD AGENCY		ODOT	Г									
PROJEC	CT NAME	I-205	I-205 EXIT RAMPS AT SE DIVISION ST									
Proje	ect IDs		Project	t Description			Project Type					
ODOT KEY	20480	-	Safety improvements on NB and SB I-205 exit ramps at SE Division street. Work									
MTIP ID	71006		cludes lane adjustments; ramp widening; safety islands; signal work; bridge umination; signing; and ADA improvements as necessary.									
RTP ID												
Ph	lase	Year	Fund Type	Federal Amount	Minimum Local Match	Other Amount	Total Amount					
Preliminary	engineering	2017	HSIP (100%)	\$950,847	\$0	\$0	\$950,847					
		<u> </u>	FY 15-18 Totals	\$950,847	\$0	\$0	\$950,847					
		Es	stimated Project Cost (YOE\$)	\$950,847	\$0	\$0	\$950,847					

🛱 Metro

LEAD AGENCY		ODOT								
PROJECT NAME		I-205	I-205 NB: MP13.3 - Sunnybrook Exit							
Proje	ect IDs		Project	t Description			Project Type			
ODOT KEY	19721	Add a r	northbound auxiliary lane from	westbound Sur	nrise entrance r	amp to	Roadway and			
MTIP ID	70844	Sunnyb	unnybrook exit ramp. bridge							
RTP ID		-								
Ph	lase	Year	Fund Type	Federal Amount	Minimum Local Match	Other Amount	Total Amount			
Preliminary	engineering	2016	JTA	\$0	\$0	\$500,000	\$500,000			
			FY 15-18 Totals	\$0	\$0	\$500,000	\$500,000			
		E	stimated Project Cost (YOE\$)	\$0	\$0	\$500,000	\$500,000			

LEAD	AGENCY	ODO	Т							
PROJEC	CT NAME	I-205	I-205 Pacific Hwy - Abernathy Bridge							
Proje	ect IDs		Projec	t Description			Project Type			
ODOT KEY	19204		h Premix Polymer Concrete ove			-	Roadway and bridge			
MTIP ID	70800		9735 09735A 09738 09738A. Inlet and manhole adjustments as needed. Replace npacted ramp meter loops on Stafford 10th and OR42 with radar detection.							
RTP ID										
Pł	nase	Year	Fund Type	Federal	Minimum	Other	Total Amount			
				Amount	Local Match	Amount				
Preliminary	engineering	2015	Equity Bonus (92.22%)	\$625,200	\$52,744	\$0	\$677,944			
Preliminary	engineering	2015	State STP - Interstate (92.22)	\$131,060	\$11,057	\$0	\$142,117			
Purchase rig	ght of way	2017	State STP - Interstate (92.22)	\$4,611	\$389	\$0	\$5,000			
Constructio	n	2017	ACP0 (92.22%)	\$6,455,400	\$544,600	\$0	\$7,000,000			
Constructio	n	2017	NHPP (92.22%)	\$3,370,880	\$284,379	\$0	\$3,655,259			
FY 15-18 Totals			\$10,587,151	\$893,169	\$0	\$11,480,320				
		E	Estimated Project Cost (YOE\$)	\$10,587,151	\$893,169	\$0	\$11,480,320			



LEAD /	AGENCY	ODO	Т							
PROJEC		I-205	I-205: Johnson Creek Blvd - Glenn Jackson Bridge							
Proje	ect IDs		Projec	t Description			Project Type			
ODOT KEY	18804	Constr	Construct Auxiliary lanes on I-205 NB from I-84 EB to Killingsworth off-ramp &							
MTIP ID	70767						bridge			
RTP ID		t i								
Ph	nase	Year	Fund Type	Federal	Minimum	Other	Total Amount			
				Amount	Local Match	Amount				
Preliminary	engineering	2015	NHPP (92.22%)	\$540,416	\$45,591	\$0	\$586,007			
Preliminary	engineering	2015	IM (L020)	\$557,931	\$47,069	\$0	\$605,000			
Preliminary	engineering	2015	State STP - Interstate (92.22)	\$1,003,972	\$84,699	\$0	\$1,088,671			
Purchase rig	ght of way	2017	NHPP (92.22%)	\$55,332	\$4,668	\$0	\$60,000			
Constructio	n	2017	NHPP (92.22%)	\$25,511,616	\$2,152,249	\$0	\$27,663,865			
Constructio	n	2017	State STP - Interstate (92.22)	\$475,855	\$40,145	\$0	\$516,000			
	FY 15-18 Totals			\$28,145,122	\$2,374,421	\$0	\$30,519,543			
		E	stimated Project Cost (YOE\$)	\$28,145,122	\$2,374,421	\$0	\$30,519,543			

LEAD A	AGENCY	ODO	Т								
PROJEC		I-205	I-205: Stafford Rd - OR99E								
Proje	ect IDs		Projec	t Description			Project Type				
ODOT KEY	19786	Planniı	ng activities to add a third lane	in each directio	n between Staf	ford Road	Roadway and				
MTIP ID	70859	and OR traffic.	nd OR43 and a forth lane on the Abernethy Bridge to help separate through bridge raffic								
RTP ID											
Ph	lase	Year	Fund Type	Federal	Minimum	Other	Total Amount				
				Amount	Local Match	Amount					
Planning		2016	NHFP (Z460) 92.22%	\$2,305,500	\$194,500	\$0	\$2,500,000				
			FY 15-18 Totals	\$2,305,500	\$194,500	\$0	\$2,500,000				
		E	stimated Project Cost (YOE\$)	\$2,305,500	\$194,500	\$0	\$2,500,000				

LEAD AGENCY		ODO	ODOT								
PROJECT NAME		I-405	I-405 NB TO US26 WB OVER I-405 CONNECTION BRIDGE								
Proje	ect IDs		Projec	t Description			Project Type				
ODOT KEY	20482	Deck o	verlay to seal the cracks and pr	ovide additiona	l cover for the		Roadway and				
MTIP ID	70974	reinfor	cement. Rail retrofit. Address l	bridge							
RTP ID		İ									
Ph	iase	Year	Fund Type	Federal Amount	Minimum Local Match	Other Amount	Total Amount				
Preliminary	engineering	2017	NHPP (Z001)	\$139,979	\$16,021	\$0	\$156,000				
			FY 15-18 Totals	\$139,979	\$16,021	\$0	\$156,000				
		E	Stimated Project Cost (YOE\$)	\$139,979	\$16,021	\$0	\$156,000				



LEAD A	AGENCY	ODO.	ODOT							
PROJEC	CT NAME	I-405:	I-405: FREMONT BRIDGE							
Proje	ect IDs		Projec	ct Description			Project Type			
ODOT KEY	19533	Replac	e modular joints and repair de	cks.			Roadway and			
MTIP ID	70836	+					bridge			
RTP ID										
Ph	nase	Year	Fund Type	Federal Amount	Minimum Local Match	Other Amount	Total Amount			
Preliminary	engineering	2016	NHPP (92.22%)	\$1,890,510	\$159,490	\$0	\$2,050,000			
Constructio	n	2018	NHPP (92.22%)	\$17,660,130	\$1,489,870	\$0	\$19,150,000			
	FY 15-18 Totals			\$19,550,640	\$1,649,360	\$0	\$21,200,000			
		E	stimated Project Cost (YOE\$)	\$19,550,640	\$1,649,360	\$0	\$21,200,000			

LEAD .	AGENCY	OD0	Т							
PROJE	CT NAME	I-5 &	I-5 & I-205 Shared Use Paths							
Proj	ect IDs		Projec	t Description			Project Type			
ODOT KEY	19265	Repave	e ADA drainage and address tre	Bike						
MTIP ID	70804									
RTP ID										
Pł	nase	Year	Fund Type	Federal Amount	Minimum Local Match	Other Amount	Total Amount			
Preliminary	engineering	2015	State STP (L240)	\$134,595	\$15,405	\$0	\$150,000			
Constructio	'n	2018	State STP (M240)	\$533,894	\$61,107	\$0	\$595,001			
	FY 15-18 Totals			\$668,489	\$76,512	\$0	\$745,001			
	Estimated Project Cost (YOE\$)				\$76,512	\$0	\$745,001			

LEAD	AGENCY	ODO.	Т							
PROJEC	CT NAME	I-5 Br	I-5 Broadway/Weidler Interchange Improvements							
Proje	ect IDs		Projec	t Description			Project Type			
ODOT KEY	19071	Develo	p a project for future construct	Roadway and						
MTIP ID	70784	-					bridge			
RTP ID										
Pł	nase	Year	Fund Type	Federal	Minimum	Other	Total Amount			
				Amount	Local Match	Amount				
Preliminary	engineering	2016	NHPP (92.22%)	\$2,305,500	\$194,500	\$0	\$2,500,000			
Preliminary	engineering	2016	ACP0 (92.22%)	\$1,500,000	\$126,545	\$0	\$1,626,545			
	FY 15-18 Totals			\$3,805,500	\$321,045	\$0	\$4,126,545			
	Estimated Project Cost (YOE\$)				\$321,045	\$0	\$4,126,545			



LEAD	AGENCY	ODO	ODOT							
PROJEC	CT NAME	I-5 SE	I-5 SB: Broadway - Weidler Exit Ramp							
Proje	ect IDs		Projec	t Description			Project Type			
ODOT KEY	18262	Realig	nment of ramp intersection at B	roadway			Roadway and			
MTIP ID	70607	-					bridge			
RTP ID										
Pł	nase	Year	Fund Type	Federal	Minimum	Other	Total Amount			
				Amount	Local Match	Amount				
Purchase rig	ght of way	2015	State STP - Interstate (92.22)	\$36,888	\$3,112	\$0	\$40,000			
Other		2015	State STP (M240)	\$41,276	\$4,724	\$0	\$46,000			
Constructio	n	2015	State STP (M240)	\$1,579,944	\$180,832	\$0	\$1,760,776			
			FY 15-18 Totals	\$1,658,108	\$188,668	\$0	\$1,846,776			
Prior Years' Totals \$44					\$39,415	\$0	\$480,770			
	Estimated Project Cost (YOE\$) \$2,099,463 \$228,083 \$0						\$2,327,546			

LEAD AGENCY		ODO.	Г							
PROJEC	PROJECT NAME		I-5/OR217: BRIDGE DECK OVERLAYS							
Proje	ect IDs		Projec	t Description			Project Type			
ODOT KEY	19535	Deck o	verlays bridges 18480 & 09519	Roadway and						
MTIP ID	70830	+					bridge			
RTP ID										
Pł	nase	Year	Fund Type	Federal Amount	Minimum Local Match	Other Amount	Total Amount			
Preliminary	engineering	2015	NHPP (Z001)	\$517,652	\$59,248	\$0	\$576,900			
Constructio	n	2016	NHPP (Z001)	\$2,358,104	\$269,896	\$0	\$2,628,000			
	FY 15-18 Totals			\$2,875,756	\$329,144	\$0	\$3,204,900			
Estimated Project Cost (YOE\$)			\$2,875,756	\$329,144	\$0	\$3,204,900				

LEAD AGENCY		ODO	Т							
PROJEC	CT NAME	I-5: B	I-5: Bridge Deck Rehab (MP 301.00 to MP 302.00)							
Proje	ect IDs		Projec	t Description			Project Type			
ODOT KEY	18564	Deck o	verlay/joints/end panels - Bridg	ge 08583			Roads and Bridges			
MTIP ID	70754	-								
RTP ID		-								
Ph	nase	Year	Fund Type	Federal	Minimum	Other	Total Amount			
				Amount	Local Match	Amount				
Preliminary	engineering	2015	NHPP (92.22%)	\$521,642	\$44,008	\$0	\$565,650			
Constructio	n	2017	NHPP (92.22%)	\$3,485,492	\$294,048	\$0	\$3,779,540			
	FY 15-18 Totals			\$4,007,134	\$338,056	\$0	\$4,345,190			
		E	stimated Project Cost (YOE\$)	\$4,007,134	\$338,056	\$0	\$4,345,190			



LEAD AGENCY		ODO	ODOT							
PROJEC		I-5: Interstate BR (NB) Trunnion Shaft Replacement								
Proje	ect IDs		Projec	t Description			Project Type			
ODOT KEY	19651	Replac	e trunnion shaft; bridge #01377	7A. ODOT is lead	d on project wit	h WSDOT	Roads and Bridges			
MTIP ID	70832	paying	50% of total.							
RTP ID										
Ph	nase	Year	Fund Type	Federal	Minimum	Other	Total Amount			
				Amount	Local Match	Amount				
Preliminary	engineering	2015	OTHER	\$0	\$0	\$669,000	\$669,000			
Preliminary	engineering	2015	NHPP (Z001)	\$627,213	\$71,787	\$0	\$699,000			
	FY 15-18 Totals			\$627,213	\$71,787	\$669,000	\$1,368,000			
Estimated Project Cost (YOE\$)				\$627,213	\$71,787	\$669,000	\$1,368,000			

LEAD AGENCY		OD0	ODOT							
PROJE	CT NAME	I-5: MARQUAM BR ELECTRIC & LIGHTING SYSTEM REPLACE								
Proj	ect IDs		Projec	t Description			Project Type			
ODOT KEY	19652	Replac	e electrical & lighting system; b	Roadway and						
MTIP ID	70833	+					bridge			
RTP ID										
Pł	nase	Year	Fund Type	Federal Amount	Minimum Local Match	Other Amount	Total Amount			
Preliminary	engineering	2016	NHPP (92.22%)	\$224,602	\$18,948	\$0	\$243,550			
Constructio	'n	2018	NHPP (Z001)	\$1,439,741	\$164,785	\$0	\$1,604,526			
	FY 15-18 Totals			\$1,664,343	\$183,733	\$0	\$1,848,076			
		E	stimated Project Cost (YOE\$)	\$1,664,343	\$183,733	\$0	\$1,848,076			

LEAD A	AGENCY	ODO	Т						
PROJEC	CT NAME	I-5: N	I-5: MP 303.27 - MP 308.63						
Proje	ect IDs		Projec	t Description			Project Type		
ODOT KEY	20430		variable speed advisory signs of	und from the	Roadway and				
MTIP ID	70972	Fremor	nt Bridge to Marine Drive				bridge		
RTP ID		Ť							
Ph	lase	Year	Fund Type	Federal	Minimum	Other	Total Amount		
				Amount	Local Match	Amount			
Preliminary	engineering	2017	HSIP (100%)	\$1,386,500	\$0	\$0	\$1,386,500		
FY 15-18 Totals				\$1,386,500	\$0	\$0	\$1,386,500		
	Estimated Project Cost (YOE\$)				\$0	\$0	\$1,386,500		



LEAD AGENCY		ODOT	T						
PROJEC	CT NAME	I-5: N Denver Ave NB Tunnel Illumination							
Proje	ect IDs		Projec	t Description			Project Type		
ODOT KEY	18760	Ilumina	tion upgrades				Roadway and		
MTIP ID	70759	+					bridge		
RTP ID									
Pł	nase	Year	Fund Type	Federal Amount	Minimum Local Match	Other Amount	Total Amount		
Preliminary	engineering	2016	State STP (M240)	\$69,165	\$7,916	\$0	\$77,081		
Constructio	n	2018	State STP (M240)	\$226,861	\$25,965	\$0	\$252,826		
	FY 15-18 Totals			\$296,026	\$33,881	\$0	\$329,907		
		E	stimated Project Cost (YOE\$)	\$296,026	\$33,881	\$0	\$329,907		

LEAD	AGENCY	ODO	Т						
PROJEC	CT NAME	I-5: N Tigard Intchge - E Portland Fwy. Inchge Sec							
Proje	ect IDs		Projec	t Description			Project Type		
ODOT KEY	18836	Constr	uct a SB auxiliary lane from Lov	ver Boones Ferr	y Rd to the I-20	5	Roadway and		
MTIP ID	70777						bridge		
RTP ID									
Pł	nase	Year	Fund Type	Federal	Minimum	Other	Total Amount		
				Amount	Local Match	Amount			
Purchase rig	ght of way	2016	NHPP (92.22%)	\$30,500	\$2,573	\$0	\$33,073		
Preliminary	engineering	2016	NHPP (92.22%)	\$852,367	\$71,909	\$0	\$924,276		
Preliminary	engineering	2016	NHS (92.22%)	\$1,659,960	\$140,040	\$0	\$1,800,000		
Constructio	n	2017	NHPP (92.22%)	\$18,667,773	\$1,574,878	\$0	\$20,242,651		
Constructio	n	2017	State STP - Interstate (92.22)	\$5,192,175	\$438,030	\$0	\$5,630,205		
			FY 15-18 Totals	\$26,402,775	\$2,227,430	\$0	\$28,630,205		
		E	stimated Project Cost (YOE\$)	\$26,402,775	\$2,227,430	\$0	\$28,630,205		

LEAD	AGENCY	ODO	Т							
PROJECT NAME		I-84 A	I-84 AND I-205 BARRIER INSTALLATION							
Proj	ect IDs		Projec	t Description			Project Type			
ODOT KEY	19691	Install	median barriers on I-84 and I-2	Roadway and						
MTIP ID	70839	-					bridge			
RTP ID		-								
Pł	nase	Year	Fund Type	Federal	Minimum	Other	Total Amount			
				Amount	Local Match	Amount				
Preliminary	engineering	2016	HSIP (100%)	\$100,000	\$0	\$0	\$100,000			
Preliminary	engineering	2016	ACP0 (92.22%)	\$553,320	\$46,680	\$0	\$600,000			
Constructio	n	2016	ACP0 (92.22%)	\$4,611,000	\$389,000	\$0	\$5,000,000			
		FY 15-18 Totals	\$5,264,320	\$435,680	\$0	\$5,700,000				
	Estimated Project Cost (YOE\$)			\$5,264,320	\$435,680	\$0	\$5,700,000			



LEAD AGENCY		ODO.	ODOT							
PROJEC	T NAME	I-84 J	I-84 Jordan Rd - Multnomah Falls							
Proje	ect IDs		Projec	ct Description			Project Type			
ODOT KEY	18802	Pavem	ent preservation. Single lift inla	ау			Roadway and			
MTIP ID	70787	1					bridge			
RTP ID										
Ph	lase	Year	Fund Type	Federal Amount	Minimum Local Match	Other Amount	Total Amount			
Construction	n	2016	IM (L010)	\$12,121,397	\$1,022,603	\$0	\$13,144,000			
FY 15-18 Totals \$12,121,397 \$1,022,603				\$1,022,603	\$0	\$13,144,000				
			Prior Years' Totals	\$1,019,953	\$86,047	\$0	\$1,106,000			
Estimated Project Cost (YOE\$) \$13,141,350 \$1						\$0	\$14,250,000			

LEAD .	LEAD AGENCY		ODOT							
PROJE	CT NAME	I-84/I-5: BANFIELD INTERCHANGE DECK OVERLAY & BRIDGE RAIL RETROFIT								
Proj	ect IDs		Projec	t Description			Project Type			
ODOT KEY	19531	Concre	ete deck overlay & bridge rail re	trofit; br #0858	8A & 08588C		Roadway and			
MTIP ID	70835	+					bridge			
RTP ID		1								
Pł	nase	Year	Fund Type	Federal	Minimum	Other	Total Amount			
				Amount	Local Match	Amount				
Preliminary	engineering	2016	NHPP (92.22%)	\$1,018,109	\$85,891	\$0	\$1,104,000			
Constructio	'n	2018	NHPP (92.22%)	\$6,939,555	\$585,445	\$0	\$7,525,000			
	FY 15-18 Totals			\$7,957,664	\$671,336	\$0	\$8,629,000			
		E	stimated Project Cost (YOE\$)	\$7,957,664	\$671,336	\$0	\$8,629,000			

LEAD	AGENCY	ODO	Т						
PROJEC	CT NAME	I-84: Graham Road Bridge Replacements							
Proje	ect IDs			Project Type					
ODOT KEY	19763	Replac	e bridges #07046 & 07046A		Roadway and				
MTIP ID	70858	-					bridge		
RTP ID		1							
Pł	nase	Year	Fund Type	Federal	Minimum	Other	Total Amount		
				Amount	Local Match	Amount			
Preliminary	engineering	2016	NHPP (92.22%)	\$2,766,600	\$233,400	\$0	\$3,000,000		
Preliminary	engineering	2016	JTA	\$0	\$0	\$400,000	\$400,000		
Constructio	n	2018	NHFP (Z460) 92.22%	\$7,838,700	\$661,300	\$0	\$8,500,000		
Constructio	n	2018	JTA	\$0	\$0	\$3,494,714	\$3,494,714		
FY 15-18 Totals				\$10,605,300	\$894,700	\$3,894,714	\$15,394,714		
	Estimated Project Cost (YOE\$) \$10,605,300 \$894,700 \$3,894,714								



LEAD A	AGENCY	ODOT							
PROJEC	CT NAME	ITS Network Equipment							
Proje	ect IDs		Projec	t Description			Project Type		
ODOT KEY	17458	Upgrades	to Intelligent Transportation	Systems (ITS)	network equipn	nent at	Transportation		
MTIP ID	70410	various loo	cations.				System Management		
RTP ID							Operations		
Ph	nase	Year	Fund Type	Federal Amount	Minimum Local Match	Other Amount	Total Amount		
Other		2016	CMAQ	\$60,000	\$6,867	\$0	\$66,867		
Other		2016	STP - Urban	\$5 <i>,</i> 000	\$572	\$0	\$5,572		
		<u>1</u> 1	FY 15-18 Totals	\$65,000	\$7,439	\$0	\$72,439		
		Esti	mated Project Cost (YOE\$)	\$65,000	\$7,439	\$0	\$72,439		

LEAD A	AGENCY	ODO.	Т	ODOT						
PROJEC	CT NAME	OR 21	OR 213 (82nd Ave): Sandy Blvd							
Proje	ect IDs		Projec	t Description			Project Type			
ODOT KEY	17707		e Intersection Include Advance	e Signal Head/Co	ountdown Ped S	Signals & Imp	Pedestrian			
MTIP ID	70560	Signing								
RTP ID										
Ph	lase	Year	Fund Type	Federal Amount	Minimum Local Match	Other Amount	Total Amount			
Constructio	n	2015	HSIP	\$698,056	\$58,890	\$0	\$756,946			
FY 15-18 Totals \$698,056 \$58,890 \$4					\$0	\$756,946				
			Prior Years' Totals	\$375,335	\$31,665	\$0	\$407,000			
		E	stimated Project Cost (YOE\$)	\$1,073,391	\$90,555	\$0	\$1,163,946			

LEAD /	AGENCY	OD0	Т							
PROJEC		OR 21	OR 213 (82nd Ave): SE Duke Street							
Proje	ect IDs		Projec	t Description			Project Type			
ODOT KEY	17708		e Intersection Signal Upgrade/	Ped & Sidewalk	Improvements	/Install Bus	Roadway and			
MTIP ID	70561	Pull Out	t				bridge			
RTP ID										
Ph	nase	Year	Fund Type	Federal	Minimum	Other	Total Amount			
				Amount	Local Match	Amount				
Purchase rig	ght of way	2015	HSIP	\$165,996	\$14,004	\$0	\$180,000			
Other		2015	HSIP	\$15,309	\$1,292	\$0	\$16,601			
Constructio	n	2015	HSIP	\$688,053	\$58,047	\$0	\$746,100			
Constructio	n	2015	BIKEWAYS	\$0	\$0	\$15,300	\$15,300			
FY 15-18 Totals				\$869,358	\$73,343	\$15,300	\$958,001			
			Prior Years' Totals	\$248,994	\$21,006	\$0	\$270,000			
		E	stimated Project Cost (YOE\$)	\$1,118,352	\$94,349	\$15,300	\$1,228,001			



LEAD AGENCY		ODOT								
PROJE	CT NAME	OR10:	OR10: SW 103rd/SW Western Ave							
Proj	ect IDs		Projec	t Description			Project Type			
ODOT KEY	17706	Install T	nstall Traffic Separators/Ped Improvements/Square Up Rt Turn Slip Lanes							
MTIP ID	70559									
RTP ID										
Pł	nase	Year	Fund Type	Federal	Minimum	Other	Total Amount			
				Amount	Local Match	Amount				
Constructio	n	2015	BIKEWAYS	\$12,870	\$0	\$0	\$12,870			
Constructio	n	2015	HSIP	\$383,755	\$32,375	\$0	\$416,130			
FY 15-18 Totals			\$396,625	\$32,375	\$0	\$429,000				
Estimated Project Cost (YOE\$)				\$396,625	\$32,375	\$0	\$429,000			

LEAD AGENCY		OD01	Г						
PROJEC	CT NAME	OR141 (SW Hall Blvd): Scholls Ferry Rd - Hemlock St							
Proje	ect IDs		Projec	t Description			Project Type		
ODOT KEY	19267	ADA Ra	amps	Pedestrian					
MTIP ID	70806								
RTP ID		-							
Pł	nase	Year	Fund Type	Federal Amount	Minimum Local Match	Other Amount	Total Amount		
Preliminary	engineering	2015	State STP (M240)	\$278,163	\$31,837	\$0	\$310,000		
Purchase rig	ght of way	2017	State STP (M240)	\$134,595	\$15,405	\$0	\$150,000		
Constructio	n	2018	State STP (M240)	\$113,694	\$13,013	\$0	\$126,707		
			FY 15-18 Totals	\$526,452	\$60,255	\$0	\$586,707		
		E	stimated Project Cost (YOE\$)	\$526,452	\$60,255	\$0	\$586,707		

LEAD A	AGENCY	ODO	Т							
PROJEC	CT NAME	OR21	OR212/214 Sunrise Corridor: 122nd Ave - 172nd Ave							
Proje	ect IDs		Projec	t Description			Project Type			
ODOT KEY	19719	Fundin	ng for RW protective purchases				Roadway and			
MTIP ID	70846	-					bridge			
RTP ID		İ								
Ph	lase	Year	Fund Type	Federal	Minimum	Other	Total Amount			
				Amount	Local Match	Amount				
Preliminary	engineering	2016	JTA	\$0	\$0	\$5,000,000	\$5,000,000			
			FY 15-18 Totals	\$0	\$0	\$5,000,000	\$5,000,000			
		E	Estimated Project Cost (YOE\$)	\$0	\$0	\$5,000,000	\$5,000,000			



LEAD	AGENCY	OD01	Г							
PROJEC	CT NAME	OR212	OR212: Rock Creek at Richey Rd							
Proje	ect IDs		Projec	t Description			Project Type			
ODOT KEY	19355	Repave	e roadway and upgrade ADA to	current standa	rds		Roadway and			
MTIP ID	70807	-					bridge			
RTP ID										
Pł	nase	Year	Fund Type	Federal Amount	Minimum Local Match	Other Amount	Total Amount			
Preliminary	engineering	2016	NHPP (Z001)	\$280,855	\$32,145	\$0	\$313,000			
Preliminary	engineering	2016	NHS	\$448,650	\$51,350	\$0	\$500,000			
	FY 15-18 Totals				\$83,495	\$0	\$813,000			
		E	stimated Project Cost (YOE\$)	\$729,505	\$83,495	\$0	\$813,000			

LEAD /	AGENCY	ODO	Т						
PROJEC	CT NAME	OR21	OR212: SE Richey Rd - US26						
Proje	ect IDs		Projec	t Description			Project Type		
ODOT KEY	18772		lift paving of the highway in cor	njunction with t	argeted deeper	pavement	Roadway and		
MTIP ID	70761	repairs					bridge		
RTP ID									
Pł	lase	Year	Fund Type	Federal Amount	Minimum Local Match	Other Amount	Total Amount		
Preliminary	engineering	2015	NHPP (Z001)	\$496,656	\$56,845	\$0	\$553,501		
Preliminary	engineering	2015	NHS	\$241,374	\$27,626	\$0	\$269,000		
Purchase rig	ght of way	2018	NHPP (Z001)	\$143,568	\$16,432	\$0	\$160,000		
Constructio	n	2018	NHPP (Z001)	\$2,007,260	\$229,740	\$0	\$2,237,000		
			FY 15-18 Totals	\$2,888,858	\$330,643	\$0	\$3,219,501		
		E	Estimated Project Cost (YOE\$)	\$2,888,858	\$330,643	\$0	\$3,219,501		

LEAD	AGENCY	OD0	Г								
PROJEC	PROJECT NAME		OR212: UPRR Structure - Rock Creek								
Proje	ect IDs		Projec	t Description			Project Type				
ODOT KEY	DDOT KEY 19356 Pavement Preservation						Roadway and				
MTIP ID	70808	-					bridge				
RTP ID											
Pł	nase	Year	Fund Type	Federal	Minimum	Other	Total Amount				
				Amount	Local Match	Amount					
Preliminary	engineering	2016	NHS	\$131,006	\$14,994	\$0	\$146,000				
Preliminary	engineering	2016	NHPP (Z001)	\$672,975	\$77,025	\$0	\$750,000				
FY 15-18 Totals			\$803,981	\$92,019	\$0	\$896,000					
	Estimated Project Cost (YOE\$) \$80					\$0	\$896,000				



LEAD /	AGENCY	ODO	Т						
PROJEC	CT NAME	OR213 Operational Improvements							
Proje	ect IDs		Projec	t Description			Project Type		
ODOT KEY	18757		amps signal replacement audib	•		rainage at	Roadway and		
MTIP ID	70756	the inte	ersections of Foster Rd. Woods	tock Blvd and Fl	avel St.		bridge		
RTP ID		+							
Ph	nase	Year	Fund Type	Federal Amount	Minimum Local Match	Other Amount	Total Amount		
Preliminary	engineering	2015	State STP (M240)	\$945,754	\$108,246	\$0	\$1,054,000		
Purchase rig	ght of way	2016	ACP0 - Advance CN	\$315,330	\$36,091	\$0	\$351,421		
Purchase rig	ght of way	2016	Equity B (LZ2E)	\$24,025	\$2,750	\$0	\$26,775		
Purchase rig	ght of way	2016	State STP (M240)	\$199,025	\$22,779	\$0	\$221,804		
Other		2016	NHPP (Z001)	\$57,427	\$6,573	\$0	\$64,000		
Constructio	n	2017	State STP (M240)	\$2,279,142	\$260,858	\$0	\$2,540,000		
		·	FY 15-18 Totals	\$3,820,703	\$437,297	\$0	\$4,258,000		
		E	stimated Project Cost (YOE\$)	\$3,820,703	\$437,297	\$0	\$4,258,000		

LEAD /	AGENCY	OD0	Γ							
PROJEC	PROJECT NAME		OR213: Intersection Improvements Couch - Division							
Proje	ect IDs		Projec	t Description			Project Type			
ODOT KEY	16150		ction/signal upgrade; access m	tall median cur	bs on Stark	Roadway and				
MTIP ID	70380	and Wa	shington				bridge			
RTP ID										
Ph	nase	Year	Fund Type	Federal	Minimum	Other	Total Amount			
				Amount	Local Match	Amount				
Other		2015	HSIP	\$153,283	\$12,931	\$0	\$166,214			
Constructio	n	2015	State STP (M240)	\$2,291,976	\$262,327	\$5,500	\$2,559,803			
Constructio	n	2015	HSIP	\$2,169,879	\$183,059	\$0	\$2,352,938			
FY 15-18 Totals			FY 15-18 Totals	\$4,615,138	\$458,317	\$5,500	\$5,078,955			
			Prior Years' Totals	\$2,490,287	\$224,427	\$0	\$2,714,714			
		E	stimated Project Cost (YOE\$)	\$7,105,425	\$682,744	\$5,500	\$7,793,669			



AGENCY	ODO	Т						
	OR213: King Rd - Mt Scott Creek Bridge and ADA Ramps							
ect IDs		Projec	t Description			Project Type		
19141	Constr	uct ADA Ramps				Pedestrian		
70794	1							
	1							
nase	Year	Fund Type	Federal	Minimum	Other	Total Amount		
			Amount	Local Match	Amount			
ght of way	2015	State STP (M240)	\$476,466	\$54,534	\$0	\$531,000		
engineering	2015	State STP (M240)	\$179,460	\$20,540	\$0	\$200,000		
engineering	2015	BIKEWAYS	\$0	\$0	\$100,000	\$100,000		
n	2016	State STP (M240)	\$538,380	\$61,620	\$0	\$600,000		
		FY 15-18 Totals	\$1,194,306	\$136,694	\$100,000	\$1,431,000		
	E	stimated Project Cost (YOE\$)	\$1,194,306	\$136,694	\$100,000	\$1,431,000		
	the section of the se	T NAMEOR21ect IDsImage: Construction of the sector of the sect	OR213: King Rd - Mt Scott Creek Bridget IDs191417079470794asseYearFund Typeght of way2015State STP (M240)engineering2015BIKEWAYSn2016State STP (M240)	OR213: King Rd - Mt Scott Creek Bridge and ADA RateProject Description19141Construct ADA Ramps70794Federal AmountaaseYearFund Typeght of way2015State STP (M240)ght of way2015State STP (M240)gineering2015BIKEWAYSon2016State STP (M240)finalFright of State STP (M240)finalFright of State STP (M240)finalState STP (M240)finalS	OR213: King Rd - Mt Scott Creek Bridge and ADA RampsProject Description19141Construct ADA Ramps70794asseYearFund TypeFederal anseMinimum Local Matchght of way2015State STP (M240)2015State STP (M240)engineering20152016BIKEWAYSno2016State STP (M240)\$538,380\$61,620n2016State STP (M240)Amount2016State STP (M240)\$1,194,306\$136,694ConstructFr 15-18 TotalsState STP (M240)State STP (M240)St	CT NAMEOR213: King Rd - Mt Scott Creek Bridge and ADA RampsProject Description19141Construct ADA Ramps70794 $\sum_{i=1}^{i_{i_{i_{i_{i_{i_{i_{i_{i_{i_{i_{i_{i_{$		

LEAD A	AGENCY	ODO.	Т							
PROJEC	CT NAME	OR21	OR213: SE Lindy St - SE King Rd							
Proje	ect IDs		Projec	t Description			Project Type			
ODOT KEY	18779	3R Pav	ement Preservation				Roadway and			
MTIP ID	70709						bridge			
RTP ID										
Ph	nase	Year	Fund Type	Federal	Minimum	Other	Total Amount			
				Amount	Local Match	Amount				
Purchase rig	ght of way	2016	State STP (M240)	\$297,006	\$33,994	\$0	\$331,000			
Purchase rig	ght of way	2016	NHPP (Z001)	\$532 <i>,</i> 996	\$61,004	\$0	\$594,000			
Purchase rig	ght of way	2016	BIKEWAYS	\$0	\$0	\$527,335	\$527,335			
Constructio	n	2017	OTHER - LOCAL	\$0	\$0	\$429,753	\$429,753			
Constructio	n	2017	NHPP (Z001)	\$1,632,797	\$186,881	\$0	\$1,819,678			
Constructio	n	2017	State STP (M240)	\$412,758	\$47,242	\$0	\$460,000			
			FY 15-18 Totals	\$2,875,557	\$329,121	\$957,088	\$4,161,766			
			Prior Years' Totals	\$666,666	\$76,303	\$0	\$742,969			
		E	stimated Project Cost (YOE\$)	\$3,542,223	\$405,424	\$957,088	\$4,904,735			



LEAD	AGENCY	ODOT	ODOT						
PROJEC	CT NAME	OR217	OR217 at Greenburg Rd						
Proje	ect IDs		Projec	t Description			Project Type		
ODOT KEY							Roadway and bridge		
MTIP ID	70861		tility designation 3D Quality level designation using SPAR 300 ground penetrating dar (GPR) or similar equipment and 3D existing utility model development for						
RTP ID		•	se in Mic						
Pł	nase	Year	Fund Type	Federal Amount	Minimum Local Match	Other Amount	Total Amount		
Other		2016	HPSB (5L2E) 100%	\$41,431	\$0	\$0	\$41,431		
			FY 15-18 Totals	\$41,431	\$0	\$0	\$41,431		
		Es	timated Project Cost (YOE\$)	\$41,431	\$0	\$0	\$41,431		

LEAD	AGENCY	ODO.	Т							
PROJE	PROJECT NAME		OR217/OR224: Bridge Rail Retrofit							
Proj	ect IDs		Projec	t Description			Project Type			
ODOT KEY	ODOT KEY 19918 Bridge rail retrofit bridges 16134 16						Roadway and			
MTIP ID	70867	-			bridge					
RTP ID										
Pł	nase	Year	Fund Type	Federal	Minimum	Other	Total Amount			
				Amount	Local Match	Amount				
Preliminary	engineering	2017	State STP (M240)	\$291,623	\$33,378	\$0	\$325,001			
Constructio	'n	2018	State STP (M240)	\$1,459,907	\$167,093	\$0	\$1,627,000			
			FY 15-18 Totals	\$1,751,530	\$200,471	\$0	\$1,952,001			
		E	stimated Project Cost (YOE\$)	\$1,751,530	\$200,471	\$0	\$1,952,001			

LEAD /	AGENCY	OD0	Т							
PROJEC		OR21	OR217: SW Allen Blvd & SW Denny Rd Intrchgs							
Proje	ect IDs		Projec	t Description			Project Type			
ODOT KEY 18761 Ilumination upgrades							Roadway and			
MTIP ID	70760	-			bridge					
RTP ID										
Ph	nase	Year	Fund Type	Federal	Minimum	Other	Total Amount			
				Amount	Local Match	Amount				
Preliminary	engineering	2015	State STP (M240)	\$43,070	\$4,930	\$0	\$48,000			
Constructio	n	2018	State STP (M240)	\$140,876	\$16,124	\$0	\$157,000			
			FY 15-18 Totals	\$183,946	\$21,054	\$0	\$205,000			
		E	stimated Project Cost (YOE\$)	\$183,946	\$21,054	\$0	\$205,000			



LEAD AGENCY		ODO.	ODOT							
PROJEC	T NAME	OR22	OR224 (Milwaukie Expressway): SE Rusk Rd - I-205							
Proje	ect IDs		Projec	t Description			Project Type			
ODOT KEY 19720 Add a westbound lane and improve				ie signals			Roads and Bridges			
MTIP ID	70845	+								
RTP ID										
Ph	lase	Year	Fund Type	Federal Amount	Minimum Local Match	Other Amount	Total Amount			
Preliminary	engineering	2016	JTA	\$0	\$0	\$1,500,000	\$1,500,000			
			FY 15-18 Totals	\$0	\$0	\$1,500,000	\$1,500,000			
		E	stimated Project Cost (YOE\$)	\$0	\$0	\$1,500,000	\$1,500,000			

LEAD /	AGENCY	ODO	Т						
PROJEC		OR224/OR212 Corridor ITS							
Proje	ect IDs		Projec	t Description			Project Type		
DDOT KEY 19099 Design ITS System							Transportation		
MTIP ID	70785	+					System		
RTP ID		-					Management Operations		
Ph	nase	Year	Fund Type	Federal	Minimum	Other	Total Amount		
				Amount	Local Match	Amount			
Preliminary	engineering	2015	Equity B (LZ2E)	\$134,595	\$15,405	\$0	\$150,000		
Constructio	n	2017	State STP (M240)	\$134,595	\$15,405	\$0	\$150,000		
Constructio	n	2017	ACP0 - Advance CN	\$628,110	\$71,890	\$0	\$700,000		
			FY 15-18 Totals	\$897,300	\$102,700	\$0	\$1,000,000		
		E	stimated Project Cost (YOE\$)	\$897,300	\$102,700	\$0	\$1,000,000		

LEAD /	AGENCY	ODO	Т							
PROJEC	CT NAME	OR22	OR224: BRIDGE DECK OVERLAYS							
Proje	ect IDs		Projec	t Description			Project Type			
ODOT KEY	19534	Deck o	verlays bridges 09554 & 09719				Roadway and			
MTIP ID	70829	+					bridge			
RTP ID		1								
Ph	nase	Year	Fund Type	Federal	Minimum	Other	Total Amount			
				Amount	Local Match	Amount				
Preliminary	engineering	2015	STATE-GEN	\$0	\$0	\$1,778	\$1,778			
			FY 15-18 Totals	\$0	\$0	\$1,778	\$1,778			
		E	Estimated Project Cost (YOE\$)	\$0	\$0	\$1,778	\$1,778			



LEAD AGENCY		ODO	ODOT							
PROJEC	CT NAME	OR8	OR8 AT OR219 and SE 44TH Ave (Hillsboro)							
Proje	ect IDs		Project Description							
ODOT KEY	18791	System	natic safety improvements				Roadway and			
MTIP ID	70764				bridge					
RTP ID		+								
Phase		Year	Fund Type	Federal Amount	Minimum Local Match	Other Amount	Total Amount			
Preliminary	engineering	2016	HSIP	\$246,689	\$20,812	\$0	\$267,501			
Purchase rig	ght of way	2017	HSIP (100%)	\$11,500	\$0	\$0	\$11,500			
Constructio	n	2018	HSIP	\$934,189	\$78,811	\$0	\$1,013,000			
			FY 15-18 Totals	\$1,192,378	\$99,623	\$0	\$1,292,001			
		E	stimated Project Cost (YOE\$)	\$1,192,378	\$99,623	\$0	\$1,292,001			

LEAD AGENCY		ODO	ODOT							
PROJEC	CT NAME	OR8 (OR8 Corridor Safety and Access to Transit							
Proje	ect IDs		Project Description							
ODOT KEY	18839	Improv	ve safety active transportation	access and trans	sit operations		Pedestrian			
MTIP ID	70780	Ť								
RTP ID		1								
Ph	nase	Year	Fund Type	Federal	Minimum	Other	Total Amount			
				Amount	Local Match	Amount				
Preliminary	engineering	2016	State STP (M240)	\$289,648	\$33,152	\$0	\$322,800			
Purchase rig	ght of way	2017	State STP (M240)	\$206,379	\$23,621	\$0	\$230,000			
Constructio	n	2018	State STP (M240)	\$952,215	\$108,985	\$0	\$1,061,200			
Constructio	n	2018	OTHER	\$0	\$0	\$230,000	\$230,000			
			FY 15-18 Totals	\$1,448,242	\$165,758	\$230,000	\$1,844,000			
		E	stimated Project Cost (YOE\$)	\$1,448,242	\$165,758	\$230,000	\$1,844,000			

LEAD A	AGENCY	ODO	Т						
PROJEC	CT NAME	OR8:	OR8: Minter Bridge Rd - SW 331st Ave SEC						
Project IDs			Projec	t Description			Project Type		
ODOT KEY	15044	Paving					Roadway and		
MTIP ID	70363	_					bridge		
RTP ID									
Ph	lase	Year	Fund Type	Federal	Minimum	Other	Total Amount		
				Amount	Local Match	Amount			
Other		2015	OTHER	\$0	\$0	\$375,000	\$375,000		
			FY 15-18 Totals	\$0	\$0	\$375,000	\$375,000		
			Prior Years' Totals	\$9,127,605	\$1,038,250	\$5,435,357	\$15,601,212		
		E	stimated Project Cost (YOE\$)	\$9,127,605	\$1,038,250	\$5,810,357	\$15,976,212		



LEAD /	AGENCY	ODOT	Г								
PROJEC	CT NAME	OR8: 9	OR8: SW 10TH - SW 110TH								
Proje	Project IDs		Projec	t Description			Project Type				
ODOT KEY	18794	System	atic safety improvements		Roadway and						
MTIP ID	70766	-		bridge							
RTP ID											
Pł	nase	Year	Fund Type	Federal	Minimum	Other	Total Amount				
				Amount	Local Match	Amount					
Preliminary	engineering	2016	HSIP (100%)	\$437,500	\$0	\$0	\$437,500				
Constructio	n	2018	HSIP (100%)	\$1,053,100	\$0	\$0	\$1,053,100				
Constructio	n	2018	State STP (M240)	\$333,796	\$38,204	\$0	\$372,000				
			FY 15-18 Totals	\$1,824,396	\$38,204	\$0	\$1,862,600				
		E	stimated Project Cost (YOE\$)	\$1,824,396	\$38,204	\$0	\$1,862,600				

LEAD /	LEAD AGENCY		Г							
PROJEC	CT NAME	OR8:	OR8: SW 185TH Ave Sec							
Proje	ect IDs		Projec	t Description			Project Type			
ODOT KEY	17704 Install traffic separators remove slip lane and rebuild signal.						Roadway and			
MTIP ID	70474						bridge			
RTP ID										
Ph	nase	Year	Fund Type	Federal	Minimum	Other	Total Amount			
				Amount	Local Match	Amount				
Constructio	n	2015	HSIP	\$2,939,587	\$247,994	\$0	\$3,187,581			
Constructio	n	2015	OTHER	\$0	\$0	\$500,000	\$500,000			
Constructio	n	2015	STATE-GEN	\$0	\$0	\$6,000	\$6,000			
			FY 15-18 Totals	\$2,939,587	\$247,994	\$506,000	\$3,693,581			
			Prior Years' Totals	\$1,156,825	\$97,593	\$0	\$1,254,418			
		E	stimated Project Cost (YOE\$)	\$4,096,412	\$345,587	\$506,000	\$4,947,999			



LEAD A	AGENCY	OD0	Т							
PROJEC		OR8:	OR8: SW Hocken Ave - SW Short St							
Proje	ect IDs			Project Type						
ODOT KEY	18758	Design	and construct streetscape safe	ty and operatio	onal improveme	nts	Roadway and			
MTIP ID	70757						bridge			
RTP ID		-								
Ph	lase	Year	Fund Type	Federal	Minimum	Other	Total Amount			
				Amount	Local Match	Amount				
Preliminary	engineering	2015	Redistribution (Z030)	\$39,376	\$4,507	\$0	\$43,883			
Preliminary	engineering	2015	State STP (M240)	\$119,382	\$13,664	\$0	\$133,046			
Preliminary	engineering	2015	NHS	\$25,452	\$2,913	\$0	\$28,365			
Preliminary	engineering	2015	STP - Urban	\$1,111,396	\$127,204	\$0	\$1,238,600			
Preliminary	engineering	2015	Equity B (LZ2E)	\$50,344	\$5,762	\$0	\$56,106			
Purchase rig	ght of way	2016	STP - Urban	\$448,650	\$51,350	\$0	\$500,000			
Purchase rig	ght of way	2016	State STP (M240)	\$121,136	\$13,865	\$0	\$135,001			
Constructio	n	2018	STP - Urban	\$1,974,955	\$226,042	\$0	\$2,200,997			
Constructio	n	2018	OTHER - LOCAL	\$0	\$0	\$650,000	\$650,000			
Construction		2018	State STP (M240)	\$595,807	\$68,193	\$0	\$664,000			
FY 15-18 Totals			\$4,486,498	\$513,500	\$650,000	\$5,649,998				
<u> </u>		E	stimated Project Cost (YOE\$)	\$4,486,498	\$513,500	\$650,000	\$5,649,998			

LEAD A	AGENCY	ODO	Т					
PROJEC		OR99: WILLAMETTE RIVER (STEEL BRIDGE) LIFT SPAN						
Proje	ect IDs		Projec	t Description			Project Type	
ODOT KEY	19636	То рау	ODOTs share of Railroad proje	ct on bridge 066	583		Roadway and	
MTIP ID	70831						bridge	
RTP ID					-			
Ph	lase	Year	Fund Type	Federal	Minimum	Other	Total Amount	
				Amount	Local Match	Amount		
Construction	n	2015	STATE-GEN	\$0	\$0	\$3,211,580	\$3,211,580	
			FY 15-18 Totals	\$0	\$0	\$3,211,580	\$3,211,580	
		E	stimated Project Cost (YOE\$)	\$0	\$0	\$3,211,580	\$3,211,580	



LEAD AGENCY		ODOT	T						
PROJEC	CT NAME	OR99E Railroad Tunnel Illumination and ITS							
Proje	ect IDs		Projec	t Description			Project Type		
ODOT KEY	18759	Ilumina	tion upgrades and queue warr		Roadway and				
MTIP ID	70758	+					bridge		
RTP ID									
Pł	nase	Year	Fund Type	Federal Amount	Minimum Local Match	Other Amount	Total Amount		
Preliminary	engineering	2016	State STP (M240)	\$406,477	\$46,523	\$0	\$453,000		
Constructio	n	2018	State STP (M240)	\$1,334,285	\$152,715	\$0	\$1,487,000		
			FY 15-18 Totals	\$1,740,762	\$199,238	\$0	\$1,940,000		
		Es	stimated Project Cost (YOE\$)	\$1,740,762	\$199,238	\$0	\$1,940,000		

LEAD .	LEAD AGENCY		Т							
PROJE	CT NAME	OR99	OR99E: Crystal Springs Creek Bridge Replacement							
Proj	ect IDs		Projec	t Description			Project Type			
ODOT KEY	19442	Replac	e Bridge #02060	Roadway and						
MTIP ID	70810	+		bridge						
RTP ID										
Pł	nase	Year	Fund Type	Federal	Minimum	Other	Total Amount			
				Amount	Local Match	Amount				
Preliminary	engineering	2015	Bridge Pgm (L1CE)	\$2,745	\$314	\$0	\$3,059			
Preliminary	engineering	2015	NHPP (Z001)	\$36,769	\$4,208	\$0	\$40,977			
FY 15-18 Totals				\$39,514	\$4,522	\$0	\$44,036			
		E	stimated Project Cost (YOE\$)	\$39,514	\$4,522	\$0	\$44,036			

LEAD /	LEAD AGENCY		Т						
PROJEC	PROJECT NAME		OR99E: CLACKAMAS RIVER (MCLOUGHLIN) BRIDGE						
Proje	Project IDs		Projec	t Description			Project Type		
ODOT KEY20472 Design shelf ready plans to paint structure.									
MTIP ID	71000	Ť							
RTP ID		Ť							
Ph	lase	Year	Fund Type	Federal Amount	Minimum Local Match	Other Amount	Total Amount		
Preliminary	engineering	2017	NHPP (Z001)	\$224,325	\$25,675	\$0	\$250,000		
			FY 15-18 Totals	\$224,325	\$25,675	\$0	\$250,000		
Estimated Project Cost (YOE\$				\$224,325	\$25,675	\$0	\$250,000		



LEAD AGENCY		ODO	Т							
PROJEC	CT NAME	OR99	OR99E: Kellogg Creek							
Proje	ect IDs		Projec	t Description			Project Type			
ODOT KEY	19402	Design	for culvert replacement				Roadway and			
MTIP ID	70809	Ī			bridge					
RTP ID		†								
Ph	lase	Year	Fund Type	Federal Amount	Minimum Local Match	Other Amount	Total Amount			
Preliminary	engineering	2017	State STP (M240)	\$444,164	\$50,837	\$0	\$495,001			
FY 15-18 Totals			\$444,164	\$50,837	\$0	\$495,001				
		E	stimated Project Cost (YOE\$)	\$444,164	\$50,837	\$0	\$495,001			

LEAD .	LEAD AGENCY		Т							
PROJE	CT NAME	OR99	OR99E: Rockfall Mitigation MP12.62 - MP14.06							
Proj	Project IDs		Projec	t Description			Project Type			
ODOT KEY	18769	Rockfa	ll Mitigation	Roadway and						
MTIP ID	70801	+			bridge					
RTP ID										
Pł	nase	Year	Fund Type	Federal	Minimum	Other	Total Amount			
				Amount	Local Match	Amount				
Preliminary	engineering	2016	State STP (M240)	\$193,817	\$22,183	\$0	\$216,000			
Constructio	'n	2018	State STP (M240)	\$1,501,183	\$171,817	\$0	\$1,673,000			
			FY 15-18 Totals	\$1,695,000	\$194,000	\$0	\$1,889,000			
		E	stimated Project Cost (YOE\$)	\$1,695,000	\$194,000	\$0	\$1,889,000			

LEAD AGENCY		ODO	Т							
PROJEC	CT NAME	OR99	OR99E: SE Harold St - SE Harrison St							
Proje	ect IDs		Projec	t Description			Project Type			
ODOT KEY	18776	3R Pav	ement Preservation	Roadway and						
MTIP ID	70711						bridge			
RTP ID										
Pł	nase	Year	Fund Type	Federal	Minimum	Other	Total Amount			
				Amount	Local Match	Amount				
Purchase rig	ght of way	2016	NHPP (Z001)	\$137,287	\$15,713	\$0	\$153,000			
Other		2016	NHPP (Z001)	\$8,973	\$1,027	\$0	\$10,000			
Constructio	n	2016	NHPP (Z001)	\$8,131,333	\$930,667	\$0	\$9,062,000			
FY 15-18 Totals				\$8,277,593	\$947,407	\$0	\$9,225,000			
			Prior Years' Totals	\$1,274,134	\$145,831	\$0	\$1,419,965			
	Estimated Project Cost (YOE\$)				\$1,093,238	\$0	\$10,644,965			



LEAD AGENCY		ODOT								
PROJEC	CT NAME	OR99W SB Ramp to I-5 SB (Capital Hwy Intchg)								
Proje	ect IDs		Projec	t Description			Project Type			
ODOT KEY	20702	Preserv	e deck with structual overlay	Roadway and						
MTIP ID	71016	-					bridge			
RTP ID										
Pł	nase	Year	Fund Type	Federal Amount	Minimum Local Match	Other Amount	Total Amount			
Preliminary	engineering	2017	NHPP (Z001)	\$35,892	\$4,108	\$0	\$40,000			
Constructio	n	2018	NHPP (Z001)	\$330,206	\$37,794	\$0	\$368,000			
FY 15-18 Totals				\$366,098	\$41,902	\$0	\$408,000			
		Es	timated Project Cost (YOE\$)	\$366,098	\$41,902	\$0	\$408,000			

LEAD AGENCY		OD0	Т								
PROJEC	CT NAME	OR99	OR99W SW Naito Pkway - SW Huber St Phase 1								
Project IDs			Projec	t Description			Project Type				
ODOT KEY					ovements includ	ling	Roads and Bridges				
MTIP ID	71017	vegetat	tion								
RTP ID											
Pł	nase	Year	Fund Type	Federal	Minimum	Other	Total Amount				
				Amount	Local Match	Amount					
Preliminary	engineering	2017	STATE-GEN	\$0	\$0	\$31,937	\$31,937				
Constructio	n	2017	STATE-GEN	\$0	\$0	\$318,603	\$318,603				
FY 15-18 Totals			\$0	\$0	\$350,540	\$350,540					
	Estimated Project Cost (YOE\$)			\$0	\$0	\$350,540	\$350,540				

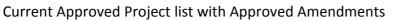
LEAD AGENCY		ODO	Т						
PROJEC		OR99W: CORRIDOR SAFETY AND ACCESS TO TRANSIT							
Proje	ect IDs		Projec	t Description			Project Type		
ODOT KEY	18838	Improv	ve safety active transportation a	access and tran	sit operations		Transit		
MTIP ID	70779	Ī							
RTP ID		1							
Pł	nase	Year	Fund Type	Federal	Minimum	Other	Total Amount		
				Amount	Local Match	Amount			
Purchase rig	ght of way	2017	State STP (M240)	\$132,221	\$15,133	\$0	\$147,354		
Preliminary	engineering	2017	State STP (M240)	\$620,509	\$71,020	\$0	\$691,529		
Constructio	n	2018	State STP (M240)	\$2,482,036	\$284,080	\$0	\$2,766,116		
			FY 15-18 Totals	\$3,234,766	\$370,233	\$0	\$3,604,999		
		E	stimated Project Cost (YOE\$)	\$3,234,766	\$370,233	\$0	\$3,604,999		



LEAD A	AGENCY	ODO.	Г								
PROJEC	CT NAME	OR99	OR99W: N Victory Blvd - N Argyle St (Portland)								
Proje	ect IDs		Projec	t Description			Project Type				
ODOT KEY	15190	Realigr	n Denver Ave/N Schmeer Rd int		Roadway and						
MTIP ID	70370						bridge				
RTP ID											
Ph	nase	Year	Fund Type	Federal	Minimum	Other	Total Amount				
				Amount	Local Match	Amount					
Other		2016	STATE-GEN	\$0	\$0	\$245,000	\$245,000				
Constructio	n	2016	STATE-GEN	\$0	\$0	\$1,000,000	\$1,000,000				
Constructio	n	2016	State STP (L240)	\$5,346,566	\$611,938	\$0	\$5,958,504				
			FY 15-18 Totals	\$5,346,566	\$611,938	\$1,245,000	\$7,203,504				
			Prior Years' Totals	\$2,126,602	\$243,399	\$26,000	\$2,396,001				
	Estimated Project Cost (YOE\$) \$7,473,168 \$855,337 \$1,271,000										

LEAD A	AGENCY	ODO.	Т	ODOT							
PROJEC	CT NAME	Orego	Oregon Driver Removal Law (Move It) Signs								
Proje	ect IDs		Projec	t Description			Project Type				
ODOT KEY	19937	Install	Oregon Driver Removal Law (M	ove It!) Signage	2		Other				
MTIP ID	70864										
RTP ID											
Ph	lase	Year	Fund Type	Federal Amount	Minimum Local Match	Other Amount	Total Amount				
Constructio	n	2016	SHRP2	\$30,000	\$0	\$0	\$30,000				
FY 15-18 Totals				\$30,000	\$0	\$0	\$30,000				
		E	stimated Project Cost (YOE\$)	\$30,000	\$0	\$0	\$30,000				

LEAD /	AGENCY	ODO.	Г							
PROJEC	CT NAME	REGIO	REGION 1 BIKE PED CROSSINGS							
Proje	ect IDs		Project	t Description			Project Type			
ODOT KEY	20479		id pedestrian improvements at		•		Bike			
MTIP ID	71005	-	shlin (OR-99E) and on Powell (U ation; crosswalks; tree trimming	•	-	-				
RTP ID		improve	ements.							
Ph	lase	Year	Fund Type	Federal	Minimum	Other	Total Amount			
				Amount	Local Match	Amount				
Preliminary	engineering	2017	STBG - STATE	\$269,190	\$30,810	\$0	\$300,000			
Preliminary	engineering	2017	HSIP (100%)	\$281,600	\$0	\$0	\$281,600			
FY 15-18 Totals				\$550,790	\$30,810	\$0	\$581,600			
		E	stimated Project Cost (YOE\$)	\$550,790	\$30,810	\$0	\$581,600			





LEAD AGENCY		ODOT							
PROJEC	CT NAME	Region 1 Mumble Strip Pilot Project							
Proje	ect IDs		Projec	t Description			Project Type		
ODOT KEY	19782		d K19782 Region 1 Mumble Strip Pilot Project with \$75000 Sec 164 penalty						
MTIP ID	70852	tunas tro	m K18502.				bridge		
RTP ID									
Pł	nase	Year	Fund Type	Federal Amount	Minimum Local Match	Other Amount	Total Amount		
Preliminary	engineering	2016	HSIP (100%)	\$5,000	\$0	\$0	\$5,000		
Constructio	n	2016	HSIP (100%)	\$70,000	\$0	\$0	\$70,000		
FY 15-18 Totals			\$75,000	\$0	\$0	\$75,000			
		Est	imated Project Cost (YOE\$)	\$75,000	\$0	\$0	\$75,000		

LEAD .	AGENCY	ODO	Т							
PROJE	CT NAME	Regio	Region 1 Rural Safety Improvements							
Proj	ect IDs		Projec	t Description			Project Type			
ODOT KEY	19502	Install	delineators signing and rumble	strips on rural	county roads.		Roadway and			
MTIP ID	70819	-		bridge						
RTP ID										
Pł	nase	Year	Fund Type	Federal	Minimum	Other	Total Amount			
				Amount	Local Match	Amount				
Preliminary	engineering	2015	HSIP	\$377,034	\$31,808	\$0	\$408,842			
Constructio	'n	2016	HSIP	\$1,267,630	\$106,942	\$0	\$1,374,572			
FY 15-18 Totals			\$1,644,664	\$138,750	\$0	\$1,783,414				
		E	stimated Project Cost (YOE\$)	\$1,644,664	\$138,750	\$0	\$1,783,414			

LEAD AGENCY		ODO	ODOT							
PROJEC	CT NAME	Regio	Regional ITS Communications Infrastructure (ODOT)							
Proje	ect IDs		Projec	t Description			Project Type			
ODOT KEY	18316	Compl	ete gaps and deficiencies ident	ified in the regi	on ITS commun	ications Plan	Transportation			
MTIP ID	70653	1					System			
	,0000	-					Management			
RTP ID							Operations			
Ph	nase	Year	Fund Type	Federal	Minimum	Other	Total Amount			
				Amount	Local Match	Amount				
Constructio	n	2018	STP - Urban	\$530,000	\$60,661	\$0	\$590,661			
			FY 15-18 Totals	\$530,000	\$60,661	\$0	\$590,661			
		E	Estimated Project Cost (YOE\$)	\$530,000	\$60,661	\$0	\$590,661			



LEAD AGENCY		ODO	Т						
PROJEC	CT NAME	SE 24	SE 242nd/Hogan: NE Burnside - E. Powell (Gresham)						
Project IDs			Projec	t Description			Project Type		
ODOT KEY	19120	Operat	tional improvements signal upg	rades bicycle ar	nd pedestrian in	mprovements	Roadway and		
MTIP ID	70799				bridge				
RTP ID		1							
Pł	nase	Year	Fund Type	Federal	Minimum	Other	Total Amount		
				Amount	Local Match	Amount			
Preliminary	engineering	2015	State STP (M240)	\$134,595	\$15,405	\$150,000	\$300,000		
Purchase rig	ght of way	2017	State STP (M240)	\$291,623	\$33,378	\$325,000	\$650,001		
Constructio	n	2018	State STP (M240)	\$1,025,001	\$117,316	\$1,407,683	\$2,550,000		
FY 15-18 Totals			\$1,451,219	\$166,099	\$1,882,683	\$3,500,001			
		E	stimated Project Cost (YOE\$)	\$1,451,219	\$166,099	\$1,882,683	\$3,500,001		

LEAD A	AGENCY	ODO	Т						
PROJEC	CT NAME	Slides	Slides/Rockfalls - Rockfall Investigations						
Proje	Project IDs		Projec	t Description			Project Type		
ODOT KEY	ODOT KEY 17700 Investigate Rockfall Issues						Roadway and		
MTIP ID	70557	+			bridge				
RTP ID									
Ph	lase	Year	Fund Type	Federal Amount	Minimum Local Match	Other Amount	Total Amount		
Preliminary	engineering	2015	State STP (M240)	\$89,730	\$10,270	\$0	\$100,000		
FY 15-18 Totals				\$89,730	\$10,270	\$0	\$100,000		
		E	stimated Project Cost (YOE\$)	\$89,730	\$10,270	\$0	\$100,000		

LEAD AGENCY		ODO	Т							
PROJEC	PROJECT NAME		SW MULTNOMAH BLVD OVER I-5							
Proje	ect IDs		Projec	t Description			Project Type			
ODOT KEY	20484		structural overlay on the deck		air leaking joint	s; and retrofit	Roadway and			
MTIP ID	70976	the brid	dge rails to meet safety standar	ds.			bridge			
RTP ID		İ								
Ph	ase	Year	Fund Type	Federal	Minimum	Other	Total Amount			
				Amount	Local Match	Amount				
Preliminary	engineering	2017	NHPP (Z001)	\$191,125	\$21,875	\$0	\$213,000			
			FY 15-18 Totals	\$191,125	\$21,875	\$0	\$213,000			
		E	stimated Project Cost (YOE\$)	\$191,125	\$21,875	\$0	\$213,000			



LEAD AGENCY		ODOT								
PROJEC	CT NAME	TTIP E	TTIP Enhancement for Arterial Traveler Information							
Proje	ect IDs		Projec	t Description			Project Type			
ODOT KEY	17459	Update	software and in field systems	Transportation System						
MTIP ID	70411						Management			
RTP ID										
Ph	nase	Year	Fund Type	Federal Amount	Minimum Local Match	Other Amount	Total Amount			
Other		2016	CMAQ	\$287,000	\$32,848	\$0	\$319,848			
FY 15-18 Totals				\$287,000	\$32,848	\$0	\$319,848			
		Es	stimated Project Cost (YOE\$)	\$287,000	\$32,848	\$0	\$319,848			

LEAD AGENCY		ODO	Т						
PROJEC	CT NAME	US26	US26 - SE Cesar E Chavez Blvd - Wolf Dr						
Proje	ect IDs		Projec	t Description			Project Type		
ODOT KEY	18785	System	natic safety improvements inclu	Roadway and					
MTIP ID	70710						bridge		
RTP ID									
Ph	nase	Year	Fund Type	Federal Amount	Minimum Local Match	Other Amount	Total Amount		
Constructio	n	2016	HSIP	\$993,209	\$83,791	\$0	\$1,077,000		
FY 15-18 Totals \$				\$993,209	\$83,791	\$0	\$1,077,000		
			Prior Years' Totals	\$303,404	\$25,596	\$0	\$329,000		
		E	stimated Project Cost (YOE\$)	\$1,296,613	\$109,387	\$0	\$1,406,000		

LEAD AGENCY		OD0	Г						
PROJEC	CT NAME	US26	US26 (Powell Blvd) SE 20th - SE 34th						
Proje	ect IDs		Projec	t Description			Project Type		
ODOT KEY	18795	Crossw	alk signals RF Beacons striping	Pedestrian					
MTIP ID	70713								
RTP ID									
Ph	nase	Year	Fund Type	Federal	Minimum	Other	Total Amount		
				Amount	Local Match	Amount			
Purchase rig	ght of way	2015	HSIP	\$368,880	\$31,120	\$0	\$400,000		
Constructio	n	2018	HSIP	\$2,317,908	\$195,547	\$0	\$2,513,455		
Constructio	n	2018	State STP (M240)	\$314,055	\$35,945	\$0	\$350,000		
			FY 15-18 Totals	\$3,000,843	\$262,612	\$0	\$3,263,455		
	Prior Years' Totals			\$455,751	\$38,449	\$0	\$494,200		
Estima			stimated Project Cost (YOE\$)	\$3,456,594	\$301,061	\$0	\$3,757,655		



LEAD AGENCY		ODO.	Т							
PROJEC	CT NAME	US26	US26 (Powell Blvd): SE 122nd Ave - 136th Ave							
Proje	ect IDs		Projec	ct Description			Project Type			
ODOT KEY	19690		uct sidewalks storm water faci		•		Active			
MTIP ID	70847		ne/median and 2x11-foot trave i improvements are included.	el lanes. Mid-blo	ck pedestrian c	rossings and	Transportation			
RTP ID			•							
Ph	nase	Year	Fund Type	Federal Amount	Minimum Local Match	Other Amount	Total Amount			
Preliminary	engineering	2016	HSIP	\$2,766,600	\$233,400	\$0	\$3,000,000			
Purchase rig	ght of way	2017	HSIP	\$3,965,460	\$334,540	\$0	\$4,300,000			
Other		2018	Gen Bond Funds - State	\$200,000	\$0	\$0	\$200,000			
Constructio	n	2018	Gen Bond Funds - State	\$9,500,000	\$0	\$0	\$9,500,000			
Constructio	n	2018	STP - Urban	\$3,000,000	\$343,363	\$0	\$3,343,363			
FY 15-18 Totals				\$19,432,060	\$911,303	\$0	\$20,343,363			
<u> </u>		E	stimated Project Cost (YOE\$)	\$19,432,060	\$911,303	\$0	\$20,343,363			

LEAD AGENCY		ODO.	Г							
PROJEC		US26	US26 ATMS/ITS							
Proje	ect IDs		Projec	ct Description			Project Type			
ODOT KEY	19100	Design	ITS System				Transportation			
MTIP ID	70786	+			System					
	,,,,,,,,,,,,,,,,,,,,,,,,,,,,,,,,,,,,,,,	+					Management			
RTP ID					n		Operations			
Ph	nase	Year	Fund Type	Federal	Minimum	Other	Total Amount			
				Amount	Local Match	Amount				
Preliminary	engineering	2015	STATE-GEN	\$1,237,225	\$0	\$0	\$1,237,225			
Preliminary	engineering	2015	OTHER	\$0	\$0	\$562,775	\$562,775			
Preliminary	engineering	2015	TIGER IV	\$200,000	\$0	\$0	\$200,000			
Constructio	n	2016	ACP0 (92.22%)	\$2,245,557	\$189,443	\$0	\$2,435,000			
Constructio	n	2016	STATE-GEN	\$0	\$0	\$180,000	\$180,000			
Constructio	n	2016	TIGER IV	\$9,925,000	\$0	\$0	\$9,925,000			
Constructio	n	2016	OTHER	\$0	\$0	\$937,225	\$937,225			
Other 2017		NHPP (92.22%)	\$59,943	\$5,057	\$0	\$65,000				
FY 15-18 Totals				\$13,667,725	\$194,500	\$1,680,000	\$15,542,225			
				-						
		E	stimated Project Cost (YOE\$)	\$13,667,725	\$194,500	\$1,680,000	\$15,542,225			



LEAD	AGENCY	ODO.	ODOT							
PROJEC	CT NAME	US26: Boring Road Bridge Overcrossing								
Proje	ect IDs		Project Type							
ODOT KEY	18583	Increas	se Vertical Clearance; Deck Ove	rlay B#09381			Roadway and			
MTIP ID	70817	+			bridge					
RTP ID		+								
Pł	nase	Year	Fund Type	Federal	Minimum	Other	Total Amount			
				Amount	Local Match	Amount				
Preliminary	engineering	2015	NHPP (Z001)	\$982,544	\$112,457	\$0	\$1,095,001			
Purchase rig	ght of way	2017	State STP (M240)	\$545,558	\$62,442	\$0	\$608,000			
Constructio	n	2018	State STP (M240)	\$4,170,650	\$477,350	\$0	\$4,648,000			
FY 15-18 Totals				\$5,698,752	\$652,249	\$0	\$6,351,001			
		E	stimated Project Cost (YOE\$)	\$5,698,752	\$652,249	\$0	\$6,351,001			

LEAD AGENCY		ODO	Т						
PROJEC	CT NAME	US26	US26: Cornelius Pass Rd - NW 185th Ave						
Proje	ect IDs		Projec	ct Description			Project Type		
ODOT KEY 18806 Design for adding a travel lane in each direction						Roadway and			
MTIP ID	70768	1			bridge				
RTP ID									
Ph	nase	Year	Fund Type	Federal	Minimum	Other	Total Amount		
				Amount	Local Match	Amount			
Purchase rig	ght of way	2015	State STP (M240)	\$225,222	\$25,778	\$0	\$251,000		
	FY 15-18 Totals \$225,222 \$25,778					\$0	\$251,000		
			Prior Years' Totals	\$17,836,378	\$2,041,453	\$15,139,63	\$35,017,470		
		E	stimated Project Cost (YOE\$)	\$18,061,600	\$2,067,231	\$15,139,639	\$35,268,470		

LEAD	LEAD AGENCY		Г							
PROJECT NAME		US26:	US26: Ross Island Intchg NB Conn Deck Overlay							
Proje	ect IDs		Projec	t Description			Project Type			
ODOT KEY	18563	Deck o	verlay/joints Bridge 08194				Roadway and			
MTIP ID	70753						bridge			
RTP ID										
Ph	nase	Year	Fund Type	Federal	Minimum	Other	Total Amount			
				Amount	Local Match	Amount				
Constructio	n	2016	STATE-GEN	\$0	\$0	\$11,000	\$11,000			
Constructio	n	2016	NHPP (Z001)	\$953,830	\$109,170	\$0	\$1,063,000			
			FY 15-18 Totals	\$953,830	\$109,170	\$11,000	\$1,074,000			
Prior Years' Totals				\$209,699	\$24,001	\$0	\$233,700			
Estimated Project Cost (YOE\$) \$1,163,529					\$133,171	\$11,000	\$1,307,700			



LEAD AGENCY		ODO.	Г						
PROJEC	CT NAME	US26: SE Powell Blvd at 116th Ave							
Proje	ect IDs		Projec	t Description			Project Type		
ODOT KEY	17697	Signal I	Jpgrades				Transportation		
MTIP ID	70554	+					System		
	70554						Management		
RTP ID							Operations		
Pł	nase	Year	Fund Type	Federal	Minimum	Other	Total Amount		
				Amount	Local Match	Amount			
Constructio	n	2016	BIKEWAYS	\$0	\$0	\$50,000	\$50,000		
Constructio	n	2016	State STP (L240)	\$89,730	\$10,270	\$0	\$100,000		
	FY 15-18 Totals \$89,730 \$10,270 \$50,000						\$150,000		
Prior Years' Totals \$0 \$0 \$80,0						\$80,000	\$80,000		
	Estimated Project Cost (YOE\$) \$89,730 \$10,270 \$130,000						\$230,000		

LEAD AGENCY		ODO	Т							
PROJEC	PROJECT NAME		US30: KITTRIDGE - ST JOHNS							
Proje	Project IDs		Projec	t Description			Project Type			
ODOT KEY	20208	-	e roadway; upgrade ADA ramps		-	access	Roadway and			
MTIP ID	70938	manage	ement; and address drainage as	s needed. Pave	Bridge Avenue.		bridge			
RTP ID		İ								
Ph	nase	Year	Fund Type	Federal Amount	Minimum Local Match	Other Amount	Total Amount			
Preliminary	engineering	2017	NHPP (Z001)	\$1,484,060	\$169,857	\$0	\$1,653,917			
FY 15-18 Totals			\$1,484,060	\$169,857	\$0	\$1,653,917				
Estimated Project Cost (YOE\$)				\$1,484,060	\$169,857	\$0	\$1,653,917			

LEAD A	AGENCY	OD0	Т								
PROJEC	T NAME	US30	US30: NW McNamee Rd - NW Bridge Ave								
Proje	Project IDs		Projec	t Description			Project Type				
ODOT KEY	18778	3R Pav	ement Preservation		Roadway and						
MTIP ID	70708				bridge						
RTP ID											
Ph	ase	Year	Fund Type	Federal	Minimum	Other	Total Amount				
				Amount	Local Match	Amount					
Purchase rig	ght of way	2015	State STP (M240)	\$121,136	\$13,865	\$0	\$135,001				
Purchase rig	ght of way	2015	NHPP (Z001)	\$26,919	\$3,081	\$0	\$30,000				
Other		2016	State STP (M240)	\$55,862	\$6,394	\$0	\$62,256				
Other		2016	NHPP (Z001)	\$52,043	\$5,957	\$0	\$58,000				
Construction	n	2016	NHPP (Z001)	\$5,066,591	\$579,894	\$0	\$5,646,485				
Construction	n	2016	OTHER	\$0	\$0	\$15,202	\$15,202				
Construction		2016	STATE-GEN	\$0	\$0	\$25,000	\$25,000				
FY		FY 15-18 Totals	\$5,322,551	\$609,191	\$40,202	\$5,971,944					
			Prior Years' Totals	\$589,024	\$67,417	\$0	\$656,441				
		E	stimated Project Cost (YOE\$)	\$5,911,575	\$676,608	\$40,202	\$6,628,385				



LEAD A	LEAD AGENCY		Т						
PROJEC	T NAME	US30:	US30: SANDY RIVER (TROUTDALE) BRIDGE						
Proje	ect IDs		Project	t Description			Project Type		
ODOT KEY	20703	Design	shelf ready plans to paint bridg	e; replace side	walk and repair	foundation.	Roadway and		
MTIP ID	71007	Ī			bridge				
RTP ID									
Ph	lase	Year	Fund Type	Federal Amount	Minimum Local Match	Other Amount	Total Amount		
Preliminary	engineering	2017	NHPP (Z001)	\$506,975	\$58,026	\$0	\$565,001		
FY 15-18 Totals				\$506,975	\$58,026	\$0	\$565,001		
E			stimated Project Cost (YOE\$)	\$506,975	\$58,026	\$0	\$565,001		

LEAD /	AGENCY	ODO	Т							
PROJEC		US30	US30BY (LOMBARD) SAFETY EXTENSION							
Proje	ect IDs		Projec	t Description			Project Type			
ODOT KEY	20413	Road c	liet between MP 3.50 and N Wi	lbur. Signal upg	rades at Fiske;	Woolsey;	Roadway and			
MTIP ID	70969		uqua; Wabash; Peninsular; and RRFB with pedestrian island nea	•	-		bridge			
RTP ID		access	management as needed.		·					
Ph	nase	Year	Fund Type	Federal	Minimum	Other	Total Amount			
				Amount	Local Match	Amount				
Preliminary	engineering	2018	STBG - STATE	\$1,023,905	\$117,191	\$0	\$1,141,096			
Preliminary	engineering	2018	HSIP (100%)	\$441,400	\$0	\$0	\$441,400			
FY 15-18 Totals			\$1,465,305	\$117,191	\$0	\$1,582,496				
Estimated Project Cost (YOE\$)				\$1,465,305	\$117,191	\$0	\$1,582,496			

LEAD AGENCY		ODO	Т							
PROJEC	PROJECT NAME		US30BY(Sandy Blvd): NE 105th Ave (Portland)							
Proje	ect IDs		Projec	t Description			Project Type			
ODOT KEY	18796	Add let	ft turn lane upgrade signal ADA	ian	Roadway and					
MTIP ID	70712						bridge			
RTP ID										
Ph	lase	Year	Fund Type	Federal	Minimum	Other	Total Amount			
				Amount	Local Match	Amount				
Construction	n	2016	HSIP	\$280,349	\$23,651	\$0	\$304,000			
			FY 15-18 Totals	\$280,349	\$23,651	\$0	\$304,000			
			Prior Years' Totals	\$184,440	\$15,560	\$0	\$200,000			
		E	stimated Project Cost (YOE\$)	\$464,789	\$39,211	\$0	\$504,000			



LEAD /	AGENCY	Orego	on City							
PROJEC	CT NAME	Colum	Columbia Gorge Express							
Proje	ect IDs		Projec	t Description			Project Type			
ODOT KEY20674 Transit project from Gateway Transit Center in Portland with stops at various						t various	Transit			
MTIP ID	71014	location	S							
RTP ID										
Pł	nase	Year	Fund Type	Federal Amount	Minimum Local Match	Other Amount	Total Amount			
Other		2017	FLAP (G20E)	\$2,269,590	\$259,765	\$0	\$2,529,355			
FY 15-18 Totals				\$2,269,590	\$259,765	\$0	\$2,529,355			
		Es	stimated Project Cost (YOE\$)	\$2,269,590	\$259,765	\$0	\$2,529,355			

LEAD A	AGENCY	Oreg	on City							
PROJEC	CT NAME	I-205	I-205 at SE Strawberry Lane Overcrossing							
Proje	ect IDs		Projec	t Description			Project Type			
ODOT KEY	18801	Increas	Increase vertical clearance of freeway crossing							
MTIP ID	70698	-					bridge			
RTP ID		1								
Ph	nase	Year	Fund Type	Federal Amount	Minimum Local Match	Other Amount	Total Amount			
Constructio	n	2015	JTA	\$0	\$0	\$2,500,000	\$2,500,000			
	FY 15-18 Totals \$0 \$0 \$2,500,00					\$2,500,000	\$2,500,000			
			Prior Years' Totals \$693,915 \$79,422 \$6			\$0	\$773,337			
		E	stimated Project Cost (YOE\$)	\$693,915	\$79,422	\$2,500,000	\$3,273,337			

LEAD AGENCY		Othe	r							
PROJE	CT NAME	Kerby	Kerby CNG & RNG Fueling Infrastructure (Portland)							
Proj	ect IDs		Projec	t Description			Project Type			
ODOT KEY	19187	Constru	uct a Compressed Natural Gas f	mmercial	Other					
MTIP ID	70820	fueling	ling site							
RTP ID										
Pł	nase	Year	Fund Type	Federal	Minimum	Other	Total Amount			
				Amount	Local Match	Amount				
Other		2015	OTHER	\$0	\$0	\$510,960	\$510,960			
Other		2015	CMAQ - State	\$577,000	\$66,040	\$0	\$643,040			
FY 15-18 Totals				\$577,000	\$66,040	\$510,960	\$1,154,000			
		E	stimated Project Cost (YOE\$)	\$577,000	\$66,040	\$510,960	\$1,154,000			



LEAD A	AGENCY	Othe	r							
PROJEC	T NAME	PORT	PORTAL Archived Data User Services							
Proje	ect IDs		Project	t Description			Project Type			
ODOT KEY	18318	Suppor	t of archiving and analysis of re	al time highwa	y traffic data by	OTREC at	System/corridor			
MTIP ID	70415	PSU.					planning			
RTP ID										
Ph	ase	Year	Fund Type	Federal Amount	Minimum Local Match	Other Amount	Total Amount			
Other		2015	STP - Urban	\$125,000	\$14,307	\$0	\$139,307			
			FY 15-18 Totals	\$125,000	\$14,307	\$0	\$139,307			
		E	stimated Project Cost (YOE\$)	\$125,000	\$14,307	\$0	\$139,307			

LEAD	AGENCY	Othe	Other							
PROJEC		Porta	Portal Regional Archived Data User Service 2016							
Proje	ect IDs		Projec	t Description			Project Type			
ODOT KEY 19673 Maintain and enhance the Portal archive and database. This projection						will allow	Transportation			
MTIP ID	70834	Portal to analysis	o gather data from new sensor	s and networks	clean data and	provide	System Management			
RTP ID							Operations			
Pł	nase	Year	Fund Type	Federal Amount	Minimum Local Match	Other Amount	Total Amount			
Other		2016	STP - Urban	\$272,254	\$31,161	\$0	\$303,415			
			FY 15-18 Totals	\$272,254	\$31,161	\$0	\$303,415			
		E	stimated Project Cost (YOE\$)	\$272,254	\$31,161	\$0	\$303,415			

LEAD /	AGENCY	Othe	Other							
PROJEC	CT NAME	Porta	Portal Regional Archived Data User Service 2017							
Proje	ect IDs		Projec	t Description			Project Type			
ODOT KEY	21037		in and enhance the Portal arch	Transportation						
MTIP ID	71009	Portal to analysis	o gather data from new sensor: 5.	s and networks	clean data and	provide	System Management			
RTP ID							Operations			
Ph	nase	Year	Fund Type	Federal	Minimum	Other	Total Amount			
				Amount	Local Match	Amount				
Other		2017	STP - Urban	\$200,000	\$22,891	\$0	\$222,891			
			FY 15-18 Totals	\$200,000	\$22,891	\$0	\$222,891			
		E	stimated Project Cost (YOE\$)	\$200,000	\$22,891	\$0	\$222,891			



LEAD A	AGENCY	Other					
PROJEC	T NAME	Portal	Regional Archived Data User	Service 2018			
Proje	ect IDs		Projec	t Description			Project Type
ODOT KEY	21040	Maintai	n and enhance the Portal arch	ive and databa	se. This project	will allow	Transportation
MTIP ID	71011	Portal to analysis.	gather data from new sensor	s and networks	clean data and	provide	System Management
RTP ID							Operations
Ph	ase	Year	Fund Type	Federal Amount	Minimum Local Match	Other Amount	Total Amount
Other		2018	STP - Urban	\$200,000	\$22,891	\$0	\$222,891
			FY 15-18 Totals	\$200,000	\$22,891	\$0	\$222,891
		Es	timated Project Cost (YOE\$)	\$200,000	\$22,891	\$0	\$222,891

LEAD	AGENCY	Othe	r					
PROJEC	CT NAME	Portla	and Metro Area Clean Diesel U	pgrade				
Proje	ect IDs		Projec	t Description			Project Type	
ODOT KEY	19108	Retrofi	t diesel equipment with filters	luce emissions	Roadway and			
MTIP ID	70788						bridge	
RTP ID								
Pł	nase	Year	Fund Type	Federal Amount	Minimum Local Match	Other Amount	Total Amount	
Other		2015	OTHER	\$0	\$0	\$1,414,273	\$1,414,273	
Other		2015	CMAQ - State	\$500,000	\$57,227	\$0	\$557,227	
			FY 15-18 Totals	\$500,000	\$57,227	\$1,414,273	\$1,971,500	
		E	stimated Project Cost (YOE\$)	\$500,000	\$57,227	\$1,414,273	\$1,971,500	

LEAD A	AGENCY	Othe	Other							
PROJEC	T NAME	Ride Connection - 5310 E&D Transit Captial STP Transfer (2015-2017)								
Proje	ect IDs		Projec	t Description			Project Type			
ODOT KEY	19557		nent Mobility Management Pre	eventive Mainte	nance Purchase	e Service and	Transit			
MTIP ID	70828	Vehicle	Purchase							
RTP ID				-						
Ph	lase	Year	Fund Type	Federal	Minimum	Other	Total Amount			
				Amount	Local Match	Amount				
Other		2015	State STP (M240)	\$4,144,495	\$474,356	\$0	\$4,618,851			
			FY 15-18 Totals	\$4,144,495	\$474,356	\$0	\$4,618,851			
		E	stimated Project Cost (YOE\$)	\$4,144,495	\$474,356	\$0	\$4,618,851			



LEAD	AGENCY	Other								
PROJEC	CT NAME	Rock C	Rock Creek CNG Fueling Infrastructure (Hillsboro)							
Proje	ect IDs		Projec	t Description			Project Type			
ODOT KEY	19185	Constru	ict a Compressed Natural Gas	fueling station t	o dispense ren	ewable	Other			
MTIP ID	70816	natural §	gas.							
RTP ID										
Pł	nase	Year	Fund Type	Federal Amount	Minimum Local Match	Other Amount	Total Amount			
Other		2015	CMAQ - State	\$1,169,000	\$133,797	\$0	\$1,302,797			
Other		2015	OTHER	\$0	\$0	\$1,966,536	\$1,966,536			
FY 15-18 Totals				\$1,169,000	\$133,797	\$1,966,536	\$3,269,333			
		Es	stimated Project Cost (YOE\$)	\$1,169,000	\$133,797	\$1,966,536	\$3,269,333			

LEAD /	AGENCY	Othe	Other						
PROJEC	CT NAME	Rood	Rood Bridge Park Canoe Launch						
Proje	ect IDs		Projec	t Description			Project Type		
ODOT KEY	19858	Redeve	elopment of an existing waterci	Trail					
MTIP ID	70860		e access to the upper Tualatin ri ramp which doesn't extend to i	-		•			
RTP ID		used.	•						
Ph	nase	Year	Fund Type	Federal Amount	Minimum Local Match	Other Amount	Total Amount		
Other		2017	Recreation Trails (80/20)	\$45,000	\$11,250	\$243,750	\$300,000		
FY 15-18 Totals				\$45,000	\$11,250	\$243,750	\$300,000		
		E	stimated Project Cost (YOE\$)	\$45,000	\$11,250	\$243,750	\$300,000		

LEAD AGENCY		Othe	r						
PROJEC	PROJECT NAME		School Bus Diesel Engine Emission Reduction						
Proje	Project IDs		Projec	t Description			Project Type		
ODOT KEY	17274	Purcha	se and installation of advanced	Transit					
MTIP ID	70012	for the	or the Mult. Co David Douglas School District						
RTP ID									
Ph	lase	Year	Fund Type	Federal	Minimum	Other	Total Amount		
				Amount	Local Match	Amount			
Other		2017	CMAQ	\$340,974	\$39,026	\$0	\$380,000		
			FY 15-18 Totals	\$340,974	\$39,026	\$0	\$380,000		
	Estimated Project Cost (YOE\$)				\$39,026	\$0	\$380,000		

🛱 Metro

Current Approved Project list with Approved Amendment

LEAD AGENCY		Port	Port of Portland						
PROJEC	CT NAME	40 M	40 Mile Loop: Blue Lake Park - Sundial Rd						
Proje	ect IDs		Projec	t Description			Project Type		
ODOT KEY	17270		The project would construct a 1.7 mile mixed use trail running from Sundial Road Train Troutdale westerly to Marine Drive and Blue Lake Park. The trail crosses Marine prive 1/3 mile west of 223rd Avenue.						
MTIP ID	70007								
RTP ID	10408								
Pł	nase	Year	Fund Type	Federal	Minimum	Other	Total Amount		
				Amount	Local Match	Amount			
Preliminary	engineering	2016	STP - Urban	\$655,580	\$75,034	\$0	\$730,614		
Purchase rig	ght of way	2017	STP - Urban	\$412,758	\$47,242	\$0	\$460,000		
Constructio	n	2018	STP - Urban	\$2,004,083	\$229,376	\$0	\$2,233,459		
FY 15-18 Totals				\$3,072,421	\$351,652	\$0	\$3,424,073		
		E	stimated Project Cost (YOE\$)	\$3,072,421	\$351,652	\$0	\$3,424,073		

LEAD AGENCY		Port	Port of Portland							
PROJECT NAME		NE Co	NE Columbia Blvd: Cully Blvd and Alderwood Rd							
Proje	ect IDs		Projec	t Description			Project Type			
ODOT KEY	18837	Interse	tersection improvements							
MTIP ID	70778									
RTP ID										
Ph	nase	Year	Fund Type	Federal	Minimum	Other	Total Amount			
				Amount	Local Match	Amount				
Preliminary	engineering	2017	State STP (M240)	\$1,402,449	\$160,517	\$0	\$1,562,966			
Purchase rig	ght of way	2018	State STP (M240)	\$288,204	\$32,986	\$0	\$321,190			
Constructio	n	2018	State STP (M240)	\$2,848,203	\$325,990	\$0	\$3,174,193			
			FY 15-18 Totals	\$4,538,856	\$519,493	\$0	\$5,058,349			
		E	stimated Project Cost (YOE\$)	\$4,538,856	\$519,493	\$0	\$5,058,349			

LEAD	LEAD AGENCY		Port of Portland							
PROJECT NAME		NE Gr	NE Graham Dr Sundial Rd & Swigert Way (Troutdale)							
Proje	Project IDs		Projec	t Description			Project Type			
ODOT KEY	18227	Improv	mprove freight access to industrial lands to the north of the Troutdale							
MTIP ID	70649	interch	nterchange.							
RTP ID										
Pł	nase	Year	Fund Type	Federal	Minimum	Other	Total Amount			
				Amount	Local Match	Amount				
Constructio	n	2015	JTA	\$0	\$0	\$11,854,500	\$11,854,500			
Constructio	n	2015	LOCAL	\$0	\$0	\$5,609,935	\$5,609,935			
			FY 15-18 Totals	\$0	\$0	\$17,464,435	\$17,464,435			
			Prior Years' Totals	\$0	\$0	\$1,045,500	\$1,045,500			
		E	stimated Project Cost (YOE\$)	\$0	\$0	\$18,509,935	\$18,509,935			



LEAD AGENCY		Portland								
PROJEC	T NAME	Activ	Active Corridor: (Powell/Glisan/Sandy/Division/122)							
Proje	ect IDs		Projec	t Description			Project Type			
ODOT KEY	17463	Provid	Provide real-time traveler information updates event timing plans in I-84 corridor.							
MTIP ID	70413	-		System Management						
RTP ID		_	Operations							
Ph	ase	Year	Fund Type	Federal	Minimum	Other	Total Amount			
				Amount	Local Match	Amount				
Constructio	n	2015	CMAQ	\$1,097,139	\$125,572	\$0	\$1,222,711			
			FY 15-18 Totals	\$1,097,139	\$125,572	\$0	\$1,222,711			
			Prior Years' Totals	\$269,351	\$30,828	\$0	\$300,179			
	Estimated Project Cost (YOE\$) \$1,366,490 \$156,400					\$0	\$1,522,890			

LEAD /	LEAD AGENCY		Portland						
PROJECT NAME		Burga	Burgard/Lombard @ North Time Oil Road Intersection						
Proje	ect IDs		Projec	t Description			Project Type		
ODOT KEY	18023		ntersection safety features to improve freight mobility safety and industrial land						
MTIP ID	70483	access l lines.	ccess by adding a turn lane bike lanes and sidewalks and increasing vehicle sight bridge nes.						
RTP ID	10218								
Ph	nase	Year	Fund Type	Federal	Minimum	Other	Total Amount		
				Amount	Local Match	Amount			
Purchase rig	ght of way	2015	STP - Urban	\$211,946	\$24,258	\$0	\$236,204		
Constructio	n	2017	STP - Urban	\$1,621,054	\$185,537	\$0	\$1,806,591		
			FY 15-18 Totals	\$1,833,000	\$209,795	\$0	\$2,042,795		
	Prior Years' Totals				\$60,661	\$0	\$590,661		
	Estimated Project Cost (YOE\$)				\$270,456	\$0	\$2,633,456		

LEAD AGENCY		Portla	and							
PROJEC	PROJECT NAME		CLEAN ENERGY PUBLIC-ACCESS CNG STATION (PORTLAND)							
Project IDs			Projec	t Description			Project Type			
ODOT KEY	19552	Constru	onstruct a Compressed Natural Gas fueling station.							
MTIP ID	70825									
RTP ID										
Ph	nase	Year	Fund Type	Federal	Minimum	Other	Total Amount			
				Amount	Local Match	Amount				
Other		2015	CMAQ - State	\$531,020	\$60,778	\$0	\$591,798			
Other		2015	OTHER	\$0	\$0	\$912,702	\$912,702			
FY 15-18 Totals				\$531,020	\$60,778	\$912,702	\$1,504,500			
	Estimated Project Cost (YOE\$)				\$60,778	\$912,702	\$1,504,500			



LEAD AGENCY		Portla	and							
PROJECT NAME		Conne	Connected Cully							
Proje	ect IDs		Projec	t Description			Project Type			
ODOT KEY	18814	Bicycle	and pedestrian improvements	Pedestrian						
MTIP ID	70771	-								
RTP ID		-								
Ph	nase	Year	Fund Type	Federal	Minimum	Other	Total Amount			
				Amount	Local Match	Amount				
Preliminary	engineering	2016	State STP (M240)	\$207,191	\$23,714	\$0	\$230,905			
Purchase rig	ght of way	2017	State STP (M240)	\$807,332	\$92,403	\$0	\$899,735			
Constructio	n	2018	State STP (M240)	\$1,980,101	\$226,631	\$0	\$2,206,732			
	FY 15-18 Totals				\$342,748	\$0	\$3,337,372			
	Estimated Project Cost (YOE\$)				\$342,748	\$0	\$3,337,372			

	Project Type Pedestrian
	Pedestrian
Other	Total Amount
Amount	
\$0	\$655,001
\$0	\$1,585,001
\$0	\$2,240,002
\$0	\$2,240,002
	Amount \$0 \$0 \$0


LEAD AGENCY		Portl	Portland						
PROJEC	CT NAME	East Portland Access to Employment and Education							
Proje	ect IDs		Projec	t Description			Project Type		
ODOT KEY	19297		The project will build and improve sidewalks crossings bus stops bike facilities and						
MTIP ID	70675		other safety facilities in East Portland from I205 east to 174th Avenue south of I84 o SE Foster Road.						
RTP ID									
Pł	nase	Year	Fund Type	Federal	Minimum	Other	Total Amount		
				Amount	Local Match	Amount			
Purchase rig	ght of way	2017	STP - Urban	\$58,706	\$6,719	\$0	\$65,425		
Preliminary	engineering	2017	STP - Urban	\$1,529,579	\$175,067	\$0	\$1,704,646		
Constructio	n	2018	STP - Urban	\$3,678,715	\$421,045	\$0	\$4,099,760		
			FY 15-18 Totals	\$5,267,000	\$602,831	\$0	\$5,869,831		
		E	stimated Project Cost (YOE\$)	\$5,267,000	\$602,831	\$0	\$5,869,831		

🛱 Metro

LEAD AGENCY		Portla	ind						
PROJEC	CT NAME	East P	East Portland Active Transportation to Transit						
Proje	ect IDs		Projec	t Description			Project Type		
ODOT KEY	18021	Elevate	Elevate transit bicycling and walking rates in East Portland by developing a						
MTIP ID	70481	-	bikeway network that connects to light rail and improving the pedestrian-transit connection with sidewalk infill and street crossing improvements.						
RTP ID									
Ph	iase	Year	Fund Type	Federal Amount	Minimum Local Match	Other Amount	Total Amount		
Purchase rig	ght of way	2016	STP - Urban	\$234,677	\$26,860	\$0	\$261,537		
Other		2017	OTHER	\$0	\$0	\$163,465	\$163,465		
Other		2017	STP - Urban	\$526,298	\$60,237	\$0	\$586,535		
Constructio	n	2017	STP - Urban	\$2,612,025	\$298,958	\$0	\$2,910,983		
			FY 15-18 Totals	\$3,373,000	\$386,055	\$163,465	\$3,922,520		
	Prior Years' Totals				\$73,251	\$0	\$713,251		
		Es	stimated Project Cost (YOE\$)	\$4,013,000	\$459,306	\$163,465	\$4,635,771		

LEAD AGENCY		Portland							
PROJECT NAME		Foste	Foster Road Streetscape: SE 50th - SE 84th						
Proje	ect IDs		Projec	t Description			Project Type		
ODOT KEY	18022	-	and construct priority element				Pedestrian		
MTIP ID	70482		Streetscape Plan (2003) along SE Foster Rd focusing on pedestrian and bicycle crossing safety and access to transit.						
RTP ID	10187								
Phase		Year	Fund Type	Federal Amount	Minimum Local Match	Other Amount	Total Amount		
Preliminary	engineering	2016	STP - Urban	\$1,204,177	\$137,823	\$0	\$1,342,000		
Purchase rig	ght of way	2017	STP - Urban	\$67,297	\$7,702	\$0	\$74,999		
Constructio	n	2017	OTHER	\$0	\$0	\$778,365	\$778,365		
Constructio	n	2017	STP - Urban	\$2,041,927	\$233,708	\$0	\$2,275,635		
FY 15-18 Totals				\$3,313,401	\$379,233	\$778,365	\$4,470,999		
	Estimated Project Cost (YOE\$)				\$379,233	\$778,365	\$4,470,999		

LEAD AGENCY		Portland								
PROJECT NAME		HSIP 2	HSIP 2016 Signalized Improvements (Portland)							
Project IDs			Projec	t Description			Project Type			
ODOT KEY	19722	Upgrad	de signal heads to a larger size.	Install reflector	ized backplates	and	Transportation			
MTIP ID RTP ID	70843	countdo	ountdown pedestrian signals. Replace illumination with LED fixtures.							
							Operations			
Ph	nase	Year	Fund Type	Federal	Minimum	Other	Total Amount			
				Amount	Local Match	Amount				
Preliminary	engineering	2016	HSIP	\$717,862	\$60,561	\$0	\$778,423			
Constructio	n	2017	HSIP	\$1,654,186	\$139,553	\$0	\$1,793,739			
			FY 15-18 Totals	\$2,372,048	\$200,114	\$0	\$2,572,162			
	Estimated Project Cost (YOE\$)				\$200,114	\$0	\$2,572,162			

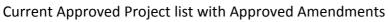




LEAD AGENCY		Portl	and							
PROJEC	CT NAME	HSIP	HSIP City of Portland BikePed							
Proje	ect IDs		Projec	t Description			Project Type			
ODOT KEY	19723		avement markings and signs. Pedestrian refuge island curb extensions and rapid Bike ash beacon.							
MTIP ID	70840	flash be								
RTP ID		-								
Ph	Phase		Fund Type	Federal Amount	Minimum Local Match	Other Amount	Total Amount			
Preliminary	engineering	2016	HSIP	\$432,689	\$36,503	\$0	\$469,192			
Constructio	n	2017	HSIP	\$917,357	\$77,391	\$0	\$994,748			
			FY 15-18 Totals	\$1,350,046	\$113,894	\$0	\$1,463,940			
<u> </u>			stimated Draiget Cast (VOEC)	¢1 250 046	¢112.804	ćo	<u> </u>			
		E	stimated Project Cost (YOE\$)	\$1,350,046	\$113,894	\$0	\$1,463,940			

LEAD AGENCY		Portla	and							
PROJECT NAME		I-205	I-205 at NE Killingsworth St. SB On-Ramp							
Proje	Project IDs		Projec	t Description			Project Type			
ODOT KEY	18413	Add a t	hird ramp meter lane				Roadway and			
MTIP ID	70632	-								
RTP ID										
Ph	Phase		Fund Type	Federal Amount	Minimum Local Match	Other Amount	Total Amount			
Constructio	n	2017	IOF (S600)	\$0	\$0	\$250,000	\$250,000			
			FY 15-18 Totals	\$0	\$0	\$250,000	\$250,000			
		E	stimated Project Cost (YOE\$)	\$0	\$0	\$250,000	\$250,000			

LEAD AGENCY		Port	and						
PROJECT NAME		Mari	Marine Dr. Path: NE 112th Ave-NE 185th Ave						
Proje	Project IDs		Projec	t Description			Project Type		
ODOT KEY	14409		hree segments of off-street path and one segment of on-street path with signal						
MTIP ID	70063	crossin	rossings						
RTP ID									
Ph	lase	Year	Fund Type	Federal	Minimum	Other	Total Amount		
				Amount	Local Match	Amount			
Constructio	n	2017	CMAQ	\$715,653	\$81,910	\$0	\$797,563		
			FY 15-18 Totals	\$715,653	\$81,910	\$0	\$797,563		
			Prior Years' Totals	\$250,347	\$28,653	\$0	\$279,000		
		E	Estimated Project Cost (YOE\$)	\$966,000	\$110,563	\$0	\$1,076,563		





LEAD AGENCY		Portlar	nd							
PROJE	CT NAME	N. Goin	N. Going to the Island Freight Project							
Proj	ect IDs		Projec	t Description			Project Type			
ODOT KEY	19303	The proj	ect will improve the safety an	d efficiency of t	he N Going Stre	et corridor	Transportation			
	70694	by impler	by implementing several intelligent transportation system (ITS) treatments.							
RTP ID							Operations			
Pł	nase	Year	Fund Type	Federal	Minimum	Other	Total Amount			
				Amount	Local Match	Amount				
Preliminary	engineering	2017	STP - Urban	\$70,000	\$8,012	\$0	\$78,012			
Other		2017	STP - Urban	\$30,000	\$3,434	\$0	\$33,434			
Constructio	n	2017	STP - Urban	\$400,000	\$45,782	\$0	\$445,782			
			FY 15-18 Totals	\$500,000	\$57,228	\$0	\$557,228			
		Est	timated Project Cost (YOE\$)	\$500,000	\$57,228	\$0	\$557,228			

LEAD AGENCY		Portland								
PROJEC	CT NAME	N/NE	N/NE Columbia Blvd Traffic/Transit Signal Upgrade							
Proje	ect IDs		Projec	t Description			Project Type			
ODOT KEY	18308	Constr	uct upgrade to traffic signal hai	dware commur	nications and sig	gnal timing	Transportation			
MTIP ID RTP ID	70646	+								
Phase		Year	Fund Type	Federal Amount	Minimum Local Match	Other Amount	Operations Total Amount			
Preliminary	engineering	2016	STP - Urban	\$188,433	\$21,567	\$0	\$210,000			
Other		2016	STP - Urban	\$67,298	\$7,703	\$0	\$75,001			
Constructio	n	2017	STP - Urban	\$844,269	\$96,630	\$0	\$940,899			
			FY 15-18 Totals	\$1,100,000	\$125,900	\$0	\$1,225,900			
		E	stimated Project Cost (YOE\$)	\$1,100,000	\$125,900	\$0	\$1,225,900			

LEAD AGENCY		Port	and							
PROJECT NAME		NE Co	NE Columbia Blvd at MLK Jr. Blvd							
Proje	ect IDs		Projec	t Description			Project Type			
ODOT KEY	13502	Constr	uction right turn lane sidewalk	ADA ramps and	planting strip		Roads and Bridges			
MTIP ID	70110									
RTP ID										
Ph	nase	Year	Fund Type	Federal	Minimum	Other	Total Amount			
				Amount	Local Match	Amount				
Purchase rig	ght of way	2015	STP - Urban	\$650,543	\$74,458	\$0	\$725,001			
Constructio	n	2017	State STP (M240)	\$179,460	\$20,540	\$0	\$200,000			
Constructio	n	2017	STP - Urban	\$821,344	\$94,006	\$0	\$915,350			
	FY 15-18 Totals				\$189,004	\$0	\$1,840,351			
	Prior Years' Totals				\$147,341	\$0	\$1,434,672			
		E	stimated Project Cost (YOE\$)	\$2,938,678	\$336,345	\$0	\$3,275,023			

🛱 Metro

LEAD A	AGENCY	Portl	and				
PROJEC	CT NAME	NW T	hurman St: Macleay Park Brid	ge Rehab			
Proje	ect IDs		Projec	t Description			Project Type
ODOT KEY	18340	Replac	e Steel floor beams timber strir	ngs deck & railin	g Bridge #25B1	.5	Roads and Bridges
MTIP ID	70599						
RTP ID							
Ph	nase	Year	Fund Type	Federal	Minimum	Other	Total Amount
				Amount	Local Match	Amount	
Purchase rig	ght of way	2015	State STP (M240)	\$35,892	\$4,108	\$0	\$40,000
FY 15-18 Totals \$35,89					\$4,108	\$0	\$40,000
			Prior Years' Totals	\$3,404,069	\$389,611	\$706,320	\$4,500,000
		E	stimated Project Cost (YOE\$)	\$3,439,961	\$393,719	\$706,320	\$4,540,000

LEAD AGENCY		Portl	and				
PROJEC	CT NAME	OR 99	W: SW 26th Ave-SW 19th (Poi	rtland)			
Proje	ect IDs		Projec	t Description			Project Type
ODOT KEY	19298	This pr	oject will build missing gaps in	the sidewalks a	nd bike lanes ar	nd make	Transportation
MTIP ID	70676	enhanc	ements to existing intersection	s along SW Barl	our Boulevard.		System Management
RTP ID							Operations
Ph	lase	Year	Fund Type	Federal	Minimum	Other	Total Amount
				Amount	Local Match	Amount	
Purchase rig	ght of way	2017	STP - Urban	\$100,000	\$11,445	\$0	\$111,445
Preliminary	engineering	2017	STP - Urban	\$400,000	\$45,782	\$0	\$445,782
Constructio	n	2018	STP - Urban	\$1,294,000	\$148,104	\$0	\$1,442,104
FY 15-18 Totals				\$1,794,000	\$205,331	\$0	\$1,999,331
		E	stimated Project Cost (YOE\$)	\$1,794,000	\$205,331	\$0	\$1,999,331

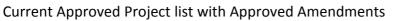
LEAD AGENCY		Portl	and						
PROJEC	CT NAME	Portland Central City Safety Project - Phase 2							
Proje	ect IDs		Projec	t Description			Project Type		
ODOT KEY	19299		oject will develop a strategy that	Bike					
MTIP ID	70677	prioriti	zes investments in the Portland	Central City.					
RTP ID	10232								
Ph	nase	Year	Fund Type	Federal	Minimum	Other	Total Amount		
				Amount	Local Match	Amount			
Planning		2016	CMAQ	\$852,000	\$97,515	\$0	\$949,515		
Purchase rig	ght of way	2017	CMAQ	\$100,000	\$11,445	\$0	\$111,445		
Preliminary	engineering	2017	CMAQ	\$648,000	\$74,166	\$0	\$722,166		
Constructio	n	2018	CMAQ - URBAN	\$3,900,000	\$446,372	\$0	\$4,346,372		
			FY 15-18 Totals	\$5,500,000	\$629,498	\$0	\$6,129,498		
		E	stimated Project Cost (YOE\$)	\$5,500,000	\$629,498	\$0	\$6,129,498		



LEAD /	AGENCY	Portl	Portland						
PROJEC		Red E	Red Electric Trail: SW Bertha - SW Vermont Sec						
Proje	ect IDs		Projec	t Description			Project Type		
ODOT KEY	17268		e east-west route for pedestria	Trail					
MTIP ID	70005		railan on-street bike boulevard et sidewalk around SW Bertha		and potentially	y a widened			
RTP ID	10354								
Ph	nase	Year	Fund Type	Federal	Minimum	Other	Total Amount		
				Amount	Local Match	Amount			
Constructio	n	2017	OTHER	\$0	\$0	\$1,361,766	\$1,361,766		
Constructio	n	2017	STP - Urban	\$196,160	\$22,451	\$0	\$218,611		
Constructio	n	2017	CMAQ	\$1,359,410	\$155,591	\$0	\$1,515,001		
			FY 15-18 Totals	\$1,555,570	\$178,042	\$1,361,766	\$3,095,378		
			Prior Years' Totals	\$576,644	\$65,999	\$253,271	\$895,914		
		E	stimated Project Cost (YOE\$)	\$2,132,214	\$244,041	\$1,615,037	\$3,991,292		

LEAD A	AGENCY	Portla	Portland						
PROJEC	CT NAME	Regio	Regional Over-dimensional Truck Route Plan						
Proje	ect IDs		Projec	t Description			Project Type		
ODOT KEY	18024		oject will identify the most com	•	•		Roadway and		
MTIP ID	70487		vement of over-dimensional ve ce requirements to accommoda				bridge		
RTP ID						-			
Ph	lase	Year	Fund Type	Federal Amount	Minimum Local Match	Other Amount	Total Amount		
Planning		2015	STP - Urban	\$125,000	\$14,307	\$0	\$139,307		
FY 15-18 Totals			FY 15-18 Totals	\$125,000	\$14,307	\$0	\$139,307		
		E	stimated Project Cost (YOE\$)	\$125,000	\$14,307	\$0	\$139,307		

LEAD /	AGENCY	Portl	and							
PROJEC	CT NAME	Regio	Regional Signal System-ConOps & Implementation							
Proje	ect IDs		Projec	t Description			Project Type			
ODOT KEY	19702	Initiate	e and implement the upgrade/r	ffic central	Transportation					
MTIP ID	70838	signal s	ystem				System Management			
RTP ID							Operations			
Ph	nase	Year	Fund Type	Federal	Minimum	Other	Total Amount			
				Amount	Local Match	Amount				
Other		2017	STP - Urban	\$1,000,000	\$114,454	\$0	\$1,114,454			
			FY 15-18 Totals	\$1,000,000	\$114,454	\$0	\$1,114,454			
		E	stimated Project Cost (YOE\$)	\$1,000,000	\$114,454	\$0	\$1,114,454			





LEAD A	AGENCY	Portl	and				
PROJEC	CT NAME	SE 12	2nd Ave: Johnson Creek Bridge	e Replacement			
Proje	ect IDs		Projec	t Description			Project Type
ODOT KEY	19794 Emergency replacement of bridge #51C20						Roadway and
MTIP ID	70851	-					bridge
RTP ID		+					
Ph	nase	Year	Fund Type	Federal	Minimum	Other	Total Amount
				Amount	Local Match	Amount	
Preliminary	engineering	2016	ACP0 - Advance CN	\$538,380	\$61,620	\$0	\$600,000
Purchase rig	ght of way	2017	ACP0 - Advance CN	\$17,946	\$2,054	\$0	\$20,000
Constructio	n	2018	ACP0 - Advance CN	\$1,956,114	\$223,886	\$0	\$2,180,000
	FY 15-18 Totals			\$2,512,440	\$287,560	\$0	\$2,800,000
		E	stimated Project Cost (YOE\$)	\$2,512,440	\$287,560	\$0	\$2,800,000

LEAD /	AGENCY	Portl	and							
PROJEC	CT NAME	SE Ho	SE Holgate & Ramona 122nd-136th Ave Sdwk/Portland							
Proje	ect IDs		Projec	t Description			Project Type			
ODOT KEY	17888	Install	Sidewalks				Pedestrian			
MTIP ID	70477									
RTP ID										
Ph	nase	Year	Fund Type	Federal	Minimum	Other	Total Amount			
				Amount	Local Match	Amount				
Other		2015	TAP Metro	\$40,378	\$4,621	\$0	\$44,999			
Constructio	n	2015	TAP - State	\$43,070	\$4,930	\$0	\$48,000			
Constructio	n	2015	Local (COP)	\$0	\$0	\$723	\$723			
Constructio	n	2015	TAP Metro	\$845,889	\$96,816	\$0	\$942,705			
			FY 15-18 Totals	\$929,337	\$106,367	\$723	\$1,036,427			
Prior Years' Totals				\$456,428	\$52,240	\$33,666	\$542,334			
		E	stimated Project Cost (YOE\$)	\$1,385,765	\$158,607	\$34,389	\$1,578,761			

LEAD A	AGENCY	Port	and						
PROJEC	T NAME	South	South Rivergate Freight Project						
Proje	ect IDs		Projec	t Description			Project Type		
ODOT KEY	19300	The pr	oject will develop a circulation	strategy and be	gin preliminary	engineering	Roadway and		
MTIP ID	70678	and co in Port	nstruction of freight improveme land.	ents throughout	t the South Rive	rgate district	bridge		
RTP ID	10214								
Ph	ase	Year	Fund Type	Federal	Minimum	Other	Total Amount		
				Amount	Local Match	Amount			
Constructio	n	2017	STP - Urban	\$3,222,000	\$368,772	\$0	\$3,590,772		
FY 15-18 Totals			\$3,222,000	\$368,772	\$0	\$3,590,772			
		E	stimated Project Cost (YOE\$)	\$3,222,000	\$368,772	\$0	\$3,590,772		

🛱 Metro

LEAD AGENCY		Portl	and							
PROJEC	CT NAME	South	Southwest in Motion (SWIM)							
Proje	ect IDs		Projec	t Description			Project Type			
ODOT KEY	19301	-	oject will develop a 5â€Øear act	•	on implementa	tion	System/corridor			
MTIP ID	70679	strateg	y for all of Southwest Portland.				planning			
RTP ID	10226									
Ph	lase	Year	Fund Type	Federal Amount	Minimum Local Match	Other Amount	Total Amount			
Design optio	on alternative	2016	STP - Urban	\$272,000	\$31,132	\$0	\$303,132			
FY 15-18 Totals				\$272,000	\$31,132	\$0	\$303,132			
		E	stimated Project Cost (YOE\$)	\$272,000	\$31,132	\$0	\$303,132			

LEAD AGENCY		Portl	and							
PROJEC	CT NAME	Sprin	Springwater Trail Gap: SE Umatilla - SE 13th Ave							
Proje	ect IDs		Project Description							
ODOT KEY	18416	Constr	uct a trail to close the existing §	gap in the trail s	ections		Trail			
MTIP ID	70639									
RTP ID										
Ph	nase	Year	Fund Type	Federal	Minimum	Other	Total Amount			
				Amount	Local Match	Amount				
Other		2017	CMAQ	\$44,865	\$5,135	\$0	\$50,000			
Constructio	n	2017	OTHER	\$0	\$0	\$129,545	\$129,545			
Constructio	n	2017	HPP (80%)	\$256,364	\$64,091	\$0	\$320,455			
Constructio	n	2017	CMAQ	\$896,924	\$102,657	\$0	\$999,581			
	FY 15-18 Totals				\$171,883	\$129,545	\$1,499,581			
			Prior Years' Totals	\$293,482	\$45,518	\$0	\$339,000			
		E	stimated Project Cost (YOE\$)	\$1,491,635	\$217,401	\$129,545	\$1,838,581			

LEAD /	AGENCY	Portl	and							
PROJEC	CT NAME	St Joh	St Johns Truck Strategy Phase II							
Proje	ect IDs		Projec	t Description			Project Type			
ODOT KEY	18819	Freight	t mobility - bicycle and pedestri	an safety impro	ovements		Roadway and			
MTIP ID	70773	-					bridge			
RTP ID		1								
Ph	nase	Year	Fund Type	Federal	Minimum	Other	Total Amount			
				Amount	Local Match	Amount				
Preliminary	engineering	2016	State STP (M240)	\$733,764	\$83,983	\$0	\$817,747			
Purchase rig	ght of way	2017	State STP (M240)	\$78,334	\$8,966	\$0	\$87,300			
Constructio	n	2018	State STP (M240)	\$2,190,258	\$250,685	\$0	\$2,440,943			
FY 15-18 Totals			\$3,002,356	\$343,634	\$0	\$3,345,990				
		E	stimated Project Cost (YOE\$)	\$3,002,356	\$343,634	\$0	\$3,345,990			



LEAD A	AGENCY	Portl	and						
PROJEC	CT NAME	Twenties Bikeway: NE Lombard - SE Crystal Springs							
Proje	ect IDs		Projec	t Description			Project Type		
ODOT KEY	17267		les of bicycle boulevard improv	-		-	Bike		
MTIP ID	70004	the No	rtheast and Southeast Twenties						
RTP ID	10230								
Ph	lase	Year	Fund Type	Federal	Minimum	Other	Total Amount		
				Amount	Local Match	Amount			
Preliminary	engineering	2016	OTHER	\$0	\$0	\$14,615	\$14,615		
Preliminary	engineering	2016	STP - Urban	\$775,504	\$88,760	\$0	\$864,264		
Constructio	n	2016	OTHER	\$0	\$0	\$1,747,160	\$1,747,160		
Constructio	n	2016	STP - Urban	\$1,322,346	\$151,348	\$0	\$1,473,694		
FY 15-18 Totals			\$2,097,850	\$240,108	\$1,761,775	\$4,099,733			
		E	Stimated Project Cost (YOE\$)	\$2,097,850	\$240,108	\$1,761,775	\$4,099,733		

LEAD AGENCY		Sherwood							
T NAME	Cedar Creek/Tonquin Trail: OR99W - Murdock Rd.								
ct IDs		Projec	t Description			Project Type			
18026						Bike			
70480			tly separated ar	nd without adec	luate				
ase	Year	Fund Type	Federal	Minimum	Other	Total Amount			
			Amount	Local Match	Amount				
engineering	2015	CMAQ	\$949,483	\$108,673	\$0	\$1,058,156			
ht of way	2017	CMAQ	\$500,000	\$57,227	\$0	\$557,227			
1	2018	CMAQ	\$3,243,478	\$371,231	\$0	\$3,614,709			
FY 15-18 Totals				\$537,131	\$0	\$5,230,092			
	E	stimated Project Cost (YOE\$)	\$4,692,961	\$537,131	\$0	\$5,230,092			
	T NAME Ct IDs 18026 70480 ase engineering nt of way	F NAMECedarct IDsThe tra18026The tra70480connectpedestraseYearengineering2015nt of way20172018	T NAMECedar Creek/Tonquin Trail: OR99Wct IDsProject18026The trail will provide a major multi-me connecting sections of the City current pedestrian connections.70480YearseeYearFund Typeengineering2015CMAQat of way20172018CMAQ	T NAME Cedar Creek/Tonquin Trail: OR99W - Murdock Rd. ct IDs Project Description 18026 The trail will provide a major multi-modal travel corri 70480 connecting sections of the City currently separated ar pedestrian connections. ase Year Fund Type regineering 2015 CMAQ \$949,483 at of way 2017 CMAQ \$500,000 2018 CMAQ \$3,243,478 FY 15-18 Totals \$4,692,961	T NAME Cedar Creek/Tonquin Trail: OR99W - Murdock Rd. Ct IDs Project Description 18026 The trail will provide a major multi-modal travel corridor within Sher 70480 connecting sections of the City currently separated and without adec 70480 Year Fund Type Federal Amount Local Match engineering 2015 CMAQ \$949,483 \$108,673 ht of way 2017 CMAQ \$500,000 \$57,227 2018 CMAQ \$3,243,478 \$371,231 FY 15-18 Totals \$4,692,961 \$537,131	T NAME Cedar Creek/Tonquin Trail: OR99W - Murdock Rd. Project Description Project Description 18026 The trail will provide a major multi-modal travel corridor within Sherwood connecting sections of the City currently separated and without adequate pedestrian connections. 70480 Year Fund Type Federal Amount Minimum Local Match Other Amount ase Year Fund Type Federal Amount Minimum Local Match Amount engineering 2015 CMAQ \$949,483 \$108,673 \$0 ht of way 2017 CMAQ \$500,000 \$57,227 \$0 Engineering 2018 CMAQ \$3,243,478 \$371,231 \$0 FY 15-18 Totals \$4,692,961 \$537,131 \$0			

LEAD /	LEAD AGENCY		wood							
PROJEC	CT NAME	Ceda	Cedar Creek/Tonquin Trail: Roy Rogers Rd - OR99W							
Proje	ect IDs		Projec	t Description			Project Type			
ODOT KEY	18280	Design	and construct a multi-use trail	Bike						
MTIP ID	70661									
RTP ID										
Ph	lase	Year	Fund Type	Federal Amount	Minimum Local Match	Other Amount	Total Amount			
Planning		2015	CMAQ	\$419,039	\$47,961	\$0	\$467,000			
			FY 15-18 Totals	\$419,039	\$47,961	\$0	\$467,000			
		E	stimated Project Cost (YOE\$)	\$419,039	\$47,961	\$0	\$467,000			



LEAD AGENCY		SMA	SMART							
PROJEC	T NAME	2009	2009 Wilsonville/SMART Employer Program							
Proje	ect IDs		Projec	t Description			Project Type			
ODOT KEY 18117 Assist employers in development of prog					duce number o	f vehicle	Transportation			
MTIP ID	70222	miles tr	aveled				System			
	,0222	4					Management			
RTP ID							Operations			
Ph	lase	Year	Fund Type	Federal	Minimum	Other	Total Amount			
				Amount	Local Match	Amount				
Transit		2015	STP - Urban	\$68,093	\$7,794	\$0	\$75,887			
FY 15-18 Totals				\$68,093	\$7,794	\$0	\$75,887			
		E	stimated Project Cost (YOE\$)	\$68,093	\$7,794	\$0	\$75,887			

LEAD A	AGENCY	SMA	RT							
PROJEC	T NAME	2009	2009 Wilsonville/SMART Employer Program							
Proje	ect IDs		Projec	t Description			Project Type			
ODOT KEY	18119	Assist e	employers in development of p	rograms that re	duce number o	f vehicle	Transportation			
MTIP ID	70222	miles tr	aveled				System Management			
RTP ID							Operations			
Ph	lase	Year	Fund Type	Federal Amount	Minimum Local Match	Other Amount	Total Amount			
Transit		2016	STP - Urban	\$70,136	\$8,027	\$0	\$78,163			
			FY 15-18 Totals	\$70,136	\$8,027	\$0	\$78,163			
		E	stimated Project Cost (YOE\$)	\$70,136	\$8,027	\$0	\$78,163			

LEAD AGENCY		SMA	RT						
PROJEC	CT NAME	5310	5310 FY15 - Senior & Disabled						
Proje	ect IDs		Projec	t Description			Project Type		
ODOT KEY	19313	Service	es & Facility Improvements for E	Transit					
MTIP ID	70723								
RTP ID									
Ph	nase	Year	Fund Type	Federal	Minimum	Other	Total Amount		
				Amount	Local Match	Amount			
Transit		2017	5310 (80/20)	\$33,000	\$8,250	\$0	\$41,250		
			FY 15-18 Totals	\$33,000	\$8,250	\$0	\$41,250		
		E	stimated Project Cost (YOE\$)	\$33,000	\$8,250	\$0	\$41,250		



LEAD AGENCY		SMART								
PROJECT NAME		5310 FY	5310 FY16 - Senior & Disabled							
Proje	ect IDs		Project	Description			Project Type			
ODOT KEY	19314	Services	& Facility Improvements for E	Iderly & Disabl	ed Customers F	Y16	Transit			
MTIP ID	70724	-								
RTP ID										
Ph	lase	Year	Fund Type	Federal Amount	Minimum Local Match	Other Amount	Total Amount			
Transit		2017	5310 (80/20)	\$36,000	\$9,000	\$0	\$45,000			
FY 15-18 Totals				\$36,000	\$9,000	\$0	\$45,000			
		Esti	mated Project Cost (YOE\$)	\$36,000	\$9,000	\$0	\$45,000			

LEAD AGENCY		SMA	RT							
PROJEC	T NAME	5310	5310 FY17 - Senior & Disabled							
Proje	ect IDs		Projec	t Description			Project Type			
ODOT KEY	19315	Service	es & Facility Improvements for E	Iderly & Disable	ed Customers F	Y17	Transit			
MTIP ID	70725									
RTP ID		1								
Ph	lase	Year	Fund Type	Federal	Minimum	Other	Total Amount			
				Amount	Local Match	Amount				
Transit		2017	5310 (80/20)	\$39,000	\$9,750	\$0	\$48,750			
FY 15-18 Totals				\$39,000	\$9,750	\$0	\$48,750			
		E	stimated Project Cost (YOE\$)	\$39,000	\$9,750	\$0	\$48,750			

LEAD AGENCY		SMA	RT							
PROJEC	T NAME	5310	5310 FY18 - Senior & Disabled							
Proje	ect IDs		Projec	t Description			Project Type			
ODOT KEY	19316	Service	es & Facility Improvements for E	Iderly & Disabl	ed Customers F	Y18	Transit			
MTIP ID	70726									
RTP ID		-								
Ph	ase	Year	Fund Type	Federal	Minimum	Other	Total Amount			
				Amount	Local Match	Amount				
Transit		2018	5310 (80/20)	\$41,000	\$10,250	\$0	\$51,250			
			FY 15-18 Totals	\$41,000	\$10,250	\$0	\$51,250			
		E	Stimated Project Cost (YOE\$)	\$41,000	\$10,250	\$0	\$51,250			



LEAD AGENCY		SMA	SMART							
PROJEC	PROJECT NAME		5339 FY15 - Bus and Bus Facilities (Capital)							
Proje	ect IDs		Projec	t Description			Project Type			
ODOT KEY	19318	Bus an	Transit							
MTIP ID	70728	-								
RTP ID										
Ph	lase	Year	Fund Type	Federal Amount	Minimum Local Match	Other Amount	Total Amount			
Transit		2017	5339 FTA Alt Analysis	\$55,000	\$13,750	\$0	\$68,750			
			FY 15-18 Totals	\$55,000	\$13,750	\$0	\$68,750			
		E	stimated Project Cost (YOE\$)	\$55,000	\$13,750	\$0	\$68,750			

LEAD A	AGENCY	SMA	RT							
PROJEC	CT NAME	5339	5339 FY16 - Bus and Bus Facilities (Capital)							
Proje	ect IDs		Projec	t Description			Project Type			
ODOT KEY	ODOT KEY 19319 Bus and Bus Facility Upgrades (FY16)						Transit			
MTIP ID	70729									
RTP ID										
Ph	lase	Year	Fund Type	Federal Amount	Minimum Local Match	Other Amount	Total Amount			
Transit		2017	5339 FTA Alt Analysis	\$60,000	\$15,000	\$0	\$75,000			
FY 15-18 Totals				\$60,000	\$15,000	\$0	\$75,000			
		E	stimated Project Cost (YOE\$)	\$60,000	\$15,000	\$0	\$75,000			

LEAD AGENCY		SMA	RT							
PROJEC	T NAME	5339	5339 FY17 - Bus and Bus Facilities (Capital)							
Proje	ect IDs		Projec	t Description			Project Type			
ODOT KEY	19320	Bus an	d Bus Facility Upgrades (FY17)				Transit			
MTIP ID	70730									
RTP ID		-								
Ph	lase	Year	Fund Type	Federal	Minimum	Other	Total Amount			
				Amount	Local Match	Amount				
Transit		2017	5339 FTA Alt Analysis	\$65,000	\$16,250	\$0	\$81,250			
			FY 15-18 Totals	\$65,000	\$16,250	\$0	\$81,250			
		E	stimated Project Cost (YOE\$)	\$65,000	\$16,250	\$0	\$81,250			



LEAD AGENCY		SMA	RT							
PROJEC	CT NAME	5339	5339 FY18 - Bus and Bus Facilities (Capital)							
Proje	Project IDs		Projec	t Description			Project Type			
ODOT KEY 19321 Bus and Bus Facility Upgrades (FY18)							Transit			
MTIP ID	70731									
RTP ID										
Pł	nase	Year	Fund Type	Federal Amount	Minimum Local Match	Other Amount	Total Amount			
Transit		2018	5339 FTA Alt Analysis	\$70,000	\$17,500	\$0	\$87,500			
FY 15-18 Totals				\$70,000	\$17,500	\$0	\$87,500			
		E	stimated Project Cost (YOE\$)	\$70,000	\$17,500	\$0	\$87,500			

LEAD	AGENCY	SMA	RT							
PROJEC	PROJECT NAME		FY 13 Bus and Bus Facilities (SMART)							
Proje	Project IDs		Projec	t Description			Project Type			
ODOT KEY	DOT KEY19135Funds for Bus and Bus Facilities						Transit			
MTIP ID	70790									
RTP ID										
Pł	nase	Year	Fund Type	Federal Amount	Minimum Local Match	Other Amount	Total Amount			
Transit		2015	5339 FTA Alt Analysis	\$41,640	\$10,410	\$0	\$52,050			
			FY 15-18 Totals	\$41,640	\$10,410	\$0	\$52,050			
		E	stimated Project Cost (YOE\$)	\$41,640	\$10,410	\$0	\$52,050			

LEAD AGENCY		SMA	SMART							
PROJEC	PROJECT NAME		FY 13 Enhanced Mobility Program (SMART)							
Project IDs			Projec	t Description			Project Type			
ODOT KEY 19134 Enhance mobility for seniors and individuals with disabilites							Transit			
MTIP ID	70791	+								
RTP ID										
Ph	nase	Year	Fund Type	Federal Amount	Minimum Local Match	Other Amount	Total Amount			
Transit		2015	5310 (80/20)	\$16,113	\$4,028	\$0	\$20,141			
FY 15-18 Totals				\$16,113	\$4,028	\$0	\$20,141			
		E	stimated Project Cost (YOE\$)	\$16,113	\$4,028	\$0	\$20,141			



LEAD AGENCY		SMA	RT							
PROJEC	CT NAME	FY14	FY14 Bus and Bus Facilities (SMART)							
Proje	ect IDs		Projec	t Description			Project Type			
ODOT KEY 19137 Funds for Bus and Bus Facilities							Transit			
MTIP ID	70793									
RTP ID										
Ph	lase	Year	Fund Type	Federal Amount	Minimum Local Match	Other Amount	Total Amount			
Transit		2015	5339 FTA Alt Analysis	\$45,471	\$11,368	\$0	\$56,839			
FY 15-18 Totals				\$45,471	\$11,368	\$0	\$56,839			
		E	stimated Project Cost (YOE\$)	\$45,471	\$11,368	\$0	\$56,839			

LEAD /	AGENCY	SMA	RT							
PROJEC	CT NAME	FY14	FY14 Enhanced Mobility Program (SMART)							
Proje	ect IDs		Projec	t Description			Project Type			
ODOT KEY	19136	Enhan	ced mobility for seniors and ind	ividuals with di	sabilities		Transit			
MTIP ID	70792									
RTP ID										
Ph	nase	Year	Fund Type	Federal Amount	Minimum Local Match	Other Amount	Total Amount			
Transit		2015	5310 (80/20)	\$15,573	\$3,893	\$0	\$19,466			
FY 15-18 Totals				\$15,573	\$3,893	\$0	\$19,466			
		E	stimated Project Cost (YOE\$)	\$15,573	\$3,893	\$0	\$19 <i>,</i> 466			

LEAD AGENCY		SMA	RT							
PROJEC	CT NAME	SMAF	SMART ASSOCIATED IMPROVEMENTS & PREVENTATIVE MAINT 2014							
Proje	ect IDs		Projec	t Description			Project Type			
ODOT KEY	18029	1% Of 9	Sec 5307 Appropriations For Tra	ansit Amenities	Improvements	and	Transit			
MTIP ID	70502	Prevent	eventative Maintenance.							
RTP ID		1								
Ph	iase	Year	Fund Type	Federal Amount	Minimum Local Match	Other Amount	Total Amount			
Other		2017	5307	\$3,500	\$875	\$0	\$4,375			
FY 15-18 Totals				\$3,500	\$875	\$0	\$4,375			
		E	stimated Project Cost (YOE\$)	\$3,500	\$875	\$0	\$4,375			



LEAD AGENCY		SMAF	RT							
PROJEC	CT NAME	SMAR	SMART ASSOCIATED IMPROVEMENTS & PREVENTATIVE MAINT 2015							
Proje	ect IDs		Projec	t Description			Project Type			
ODOT KEY	ODOT KEY 18030 1% of 5307 Funds for Transit Amen				s and maintena	ince	Transit			
MTIP ID	70503									
RTP ID										
Ph	nase	Year	Fund Type	Federal Amount	Minimum Local Match	Other Amount	Total Amount			
Other		2017	5307	\$3,500	\$875	\$0	\$4,375			
FY 15-18 Tc			FY 15-18 Totals	\$3,500	\$875	\$0	\$4,375			
		E	stimated Project Cost (YOE\$)	\$3,500	\$875	\$0	\$4,375			

LEAD /	AGENCY	SMA	SMART							
PROJEC	CT NAME	SMAF	SMART ASSOCIATED IMPROVEMENTS & PREVENTATIVE MAINT 2016							
Proje	ect IDs		Projec	t Description			Project Type			
ODOT KEY	19305	5307 F	unds for Preventative Maintena	ance Associated	I Improvements	and Bus	Transit			
MTIP ID	70716	Fleet Re	eplacement FY16							
RTP ID										
Ph	nase	Year	Fund Type	Federal Amount	Minimum Local Match	Other Amount	Total Amount			
Transit		2017	5307	\$440,000	\$110,000	\$0	\$550,000			
FY 15-18 Totals				\$440,000	\$110,000	\$0	\$550,000			
		E	stimated Project Cost (YOE\$)	\$440,000	\$110,000	\$0	\$550,000			

LEAD AGENCY		SMA	RT							
PROJEC	CT NAME	SMAF	SMART ASSOCIATED IMPROVEMENTS & PREVENTATIVE MAINT 2017							
Proje	ect IDs		Project	Description			Project Type			
ODOT KEY					I Improvements	and Bus	Transit			
MTIP ID	70717	Fleet Re	eplacement FY17							
RTP ID										
Ph	nase	Year	Fund Type	Federal	Minimum	Other	Total Amount			
				Amount	Local Match	Amount				
Transit		2017	5307	\$480,000	\$120,000	\$0	\$600,000			
FY 15-18 Totals				\$480,000	\$120,000	\$0	\$600,000			
		E	stimated Project Cost (YOE\$)	\$480,000	\$120,000	\$0	\$600,000			



LEAD AGENCY		SMA	SMART							
PROJEC	T NAME	SMAR	SMART ASSOCIATED IMPROVEMENTS & PREVENTATIVE MAINT 2018							
Proje	ect IDs		Projec	t Description			Project Type			
ODOT KEY 19307 5307 Funds for			unds for Preventative Maintena	nce Associated	I Improvements	and Bus	Transit			
MTIP ID	70718	Fleet Re	eplacement FY18							
RTP ID		-								
Ph	lase	Year	Fund Type	Federal Amount	Minimum Local Match	Other Amount	Total Amount			
Transit		2018	5307	\$500,000	\$125,000	\$0	\$625,000			
FY 15-18 Totals				\$500,000	\$125,000	\$0	\$625,000			
		E	stimated Project Cost (YOE\$)	\$500,000	\$125,000	\$0	\$625,000			

LEAD AGENCY		SMA	SMART							
PROJEC	CT NAME	SMAF	SMART Bus Capital Associated Improvements & Preventative Maint 2014							
Proje	ect IDs		Projec	t Description			Project Type			
ODOT KEY 18027 5307 Funds for maintenance assorted				improvements	and bus fleet re	eplacement.	Transit			
MTIP ID	70500	-								
RTP ID										
Ph	nase	Year	Fund Type	Federal Amount	Minimum Local Match	Other Amount	Total Amount			
Other		2016	5307 (FF91 - 80/20)	\$376,000	\$94,000	\$0	\$470,000			
FY 15-18 Totals			FY 15-18 Totals	\$376,000	\$94,000	\$0	\$470,000			
		E	stimated Project Cost (YOE\$)	\$376,000	\$94,000	\$0	\$470,000			

LEAD AGENCY		SMA	RT							
PROJEC	CT NAME	SMAR	SMART Bus Capital Associated Improvements & Preventative Maint 2015							
Proje	ect IDs		Project	t Description			Project Type			
ODOT KEY	18028	5307 F	unds for maintenance improver	ments and bus	fleet replaceme	nt.	Transit			
MTIP ID	70501	-								
RTP ID										
Ph	nase	Year	Fund Type	Federal	Minimum	Other	Total Amount			
				Amount	Local Match	Amount				
Other		2016	5307	\$352,000	\$88,000	\$0	\$440,000			
FY 15-18 Totals				\$352,000	\$88,000	\$0	\$440,000			
		E	stimated Project Cost (YOE\$)	\$352,000	\$88,000	\$0	\$440,000			



LEAD AGENCY		SMA	SMART							
PROJEC	T NAME	SMART Bus Maintenance & Bus Related Improvements 2013								
Proje	ect IDs		Project Description							
ODOT KEY	17302	Bus Ma	Maintenance and Bus related Software Planning Security & Amenity							
MTIP ID	70335	improv	provements							
RTP ID										
Ph	ase	Year	Fund Type	Federal Amount	Minimum Local Match	Other Amount	Total Amount			
Transit		2015	5307	\$470,292	\$117,573	\$0	\$587,865			
			FY 15-18 Totals	\$470,292	\$117,573	\$0	\$587,865			
		E	stimated Project Cost (YOE\$)	\$470,292	\$117,573	\$0	\$587,865			

LEAD AGENCY		SMA	SMART							
PROJEC	CT NAME	SMART Bus/Rail Transit Enhancements FY13								
Proje	ect IDs		Project Description							
ODOT KEY	17304	1% Of	Sec 5307 Appropriations For Tra		Transit					
MTIP ID	70337									
RTP ID										
Pł	nase	Year	Fund Type	Federal Amount	Minimum Local Match	Other Amount	Total Amount			
Transit		2015	5307	\$5,600	\$1,400	\$0	\$7,000			
			FY 15-18 Totals	\$5,600	\$1,400	\$0	\$7,000			
		E	stimated Project Cost (YOE\$)	\$5,600	\$1,400	\$0	\$7,000			

LEAD A	AGENCY	SMA	RT					
PROJEC	T NAME	SMAF	RT Employer Program 2016					
Proje	ect IDs		Project Description					
ODOT KEY	19707	TDM S	trategies to manage congestion	and reduce air	pollution		TSMO/TDM	
MTIP ID	70842							
RTP ID		-						
Ph	lase	Year	Fund Type	Federal	Minimum	Other	Total Amount	
				Amount	Local Match	Amount		
Other		2016	STP - Urban	\$76,639	\$8,772	\$0	\$85,411	
			FY 15-18 Totals	\$76,639	\$8,772	\$0	\$85,411	
		E	stimated Project Cost (YOE\$)	\$76,639	\$8,772	\$0	\$85,411	

🛱 Metro

LEAD AGENCY		SMAR	SMART							
PROJEC	CT NAME	SMAR	SMART Mass Transit Vehicle Replacement (13-15)							
Proje	ect IDs		Project Description							
ODOT KEY	18727	Mass tra	ansit vehicle replacement	Transit						
MTIP ID	70641									
RTP ID										
Ph	Phase		Fund Type	Federal Amount	Minimum Local Match	Other Amount	Total Amount			
Other		2015	State STP (M240)	\$637,084	\$72,917	\$0	\$710,001			
			FY 15-18 Totals	\$637,084	\$72,917	\$0	\$710,001			
		Es	timated Project Cost (YOE\$)	\$637,084	\$72,917	\$0	\$710,001			

LEAD	AGENCY	SMA	RT						
PROJEC	CT NAME	Wilso	nville - 5310 E&D Transit Capit	al STP Transfer	(2015-2017)				
Proje	ect IDs		Project Description						
ODOT KEY	19559	Vehicle	e Purchase				Transit		
MTIP ID	70827								
RTP ID		1							
Pł	Phase		Fund Type	Federal Amount	Minimum Local Match	Other Amount	Total Amount		
Other		2015	STP - Urban	\$68,195	\$7,805	\$0	\$76,000		
			FY 15-18 Totals	\$68,195	\$7,805	\$0	\$76,000		
		E	stimated Project Cost (YOE\$)	\$68,195	\$7,805	\$0	\$76,000		

LEAD /	AGENCY	SMA	RT						
PROJEC	CT NAME	Wilsonville SMART Employer Program - 2014							
Proje	ect IDs		Project Description						
ODOT KEY	19056	TDM st	trategies to manage congestion	and reduce air	pollution		Transportation		
MTIP ID	70700				System Management				
RTP ID									
Ph	nase	Year	Fund Type	Federal	Minimum	Other	Total Amount		
				Amount	Local Match	Amount			
Other		2016	STP - Urban	\$72,240	\$8,268	\$0	\$80,508		
			FY 15-18 Totals	\$72,240	\$8,268	\$0	\$80,508		
		E	stimated Project Cost (YOE\$)	\$72,240	\$8,268	\$0	\$80,508		



LEAD A	AGENCY	SMA	RT						
PROJEC	CT NAME	Wilso	Wilsonville SMART Employer Program - 2015						
Proje	ect IDs		Projec	t Description			Project Type		
ODOT KEY	19054	TDM st	rategies to manage congestion	and reduce air	pollution		Transportation System		
MTIP ID	70702				Management				
RTP ID									
Ph	iase	Year	Fund Type	Federal Amount	Minimum Local Match	Other Amount	Total Amount		
Other		2015	STP - Urban	\$74,407	\$8,516	\$0	\$82,923		
			FY 15-18 Totals	\$74,407	\$8,516	\$0	\$82,923		
		E	stimated Project Cost (YOE\$)	\$74,407	\$8,516	\$0	\$82,923		

LEAD	AGENCY	SMA	SMART							
PROJE	CT NAME	Wilso	Wilsonville SMART: CNG Fueling Station							
Proj	ect IDs		Project Description							
ODOT KEY	19193	Constr	uct a Compressed Natural Gas f	ueling station t	o dispense rene	ewable	Other			
MTIP ID	70814	natural	ral gas.							
RTP ID										
Pl	nase	Year	Fund Type	Federal	Minimum	Other	Total Amount			
				Amount	Local Match	Amount				
Other		2015	CMAQ - State	\$96,000	\$10,988	\$0	\$106,988			
Other		2015	OTHER	\$53,012	\$0	\$0	\$53,012			
		<u>.</u>	FY 15-18 Totals	\$149,012	\$10,988	\$0	\$160,000			
		E	stimated Project Cost (YOE\$)	\$149,012	\$10,988	\$0	\$160,000			

LEAD A	AGENCY	Tigar	d						
PROJEC	CT NAME	Durham Rd/Upper Boones Ferry Rd. OR99W - I-5							
Proje	ect IDs		Projec	t Description			Project Type		
ODOT KEY	18311	Design	upgrades to signal hardware a	Transportation					
MTIP ID	70647	timing	and detection	System Management					
RTP ID									
Ph	lase	Year	Fund Type	Federal	Minimum	Other	Total Amount		
				Amount	Local Match	Amount			
Other		2015	STP - Urban	\$262,909	\$30,091	\$0	\$293,000		
Preliminary	engineering	2016	STP - Urban	\$291,300	\$33,341	\$0	\$324,641		
Constructio	n	2017	STP - Urban	\$445,790	\$51,023	\$0	\$496,813		
Constructio	n	2017	OTHER	\$0	\$0	\$123,641	\$123,641		
			FY 15-18 Totals	\$999,999	\$114,455	\$123,641	\$1,238,095		
		E	stimated Project Cost (YOE\$)	\$999,999	\$114,455	\$123,641	\$1,238,095		



LEAD /	AGENCY	Tigar	d						
PROJEC		Fanno Crk Trail: Woodard Pk to Bonita Rd/85th Ave - Tualatin BR							
Proje	ect IDs		Projec	t Description			Project Type		
ODOT KEY	19327		oject will construct four section				Roads and Bridges		
MTIP ID	70690	Park to	ark to Bonita Road and 85th Avenue to Tualatin River Bridge in Tigard.						
RTP ID	10766	1							
Ph	nase	Year	Fund Type	Federal	Minimum	Other	Total Amount		
				Amount	Local Match	Amount			
Preliminary	engineering	2017	STP - Urban	\$51,424	\$5,886	\$0	\$57,310		
Preliminary	engineering	2017	CMAQ	\$1,100,000	\$125,900	\$0	\$1,225,900		
Purchase rig	ght of way	2018	CMAQ - URBAN	\$250,000	\$28,614	\$0	\$278,614		
Constructio	n	2018	CMAQ	\$3,000,000	\$343,363	\$0	\$3,343,363		
			FY 15-18 Totals	\$4,401,424	\$503,763	\$0	\$4,905,187		
		E	stimated Project Cost (YOE\$)	\$4,401,424	\$503,763	\$0	\$4,905,187		

Project Type Pedestrian
Pedestrian
otal Amount
\$445,782
\$167,168
\$1,612,050
\$2,225,000
-

LEAD A	AGENCY	Tigar	d						
PROJEC	CT NAME	SW W	SW Walnut St (Teideman-116th)						
Proje	ect IDs		Project Description						
ODOT KEY	17538	Widen	roadway to 5 lanes		Roadway and				
MTIP ID	70440	-							
RTP ID									
Ph	lase	Year	Fund Type	Federal	Minimum	Other	Total Amount		
				Amount	Local Match	Amount			
Constructio	n	2015	Local (Tigard)	\$0	\$0	\$1,404,000	\$1,404,000		
			FY 15-18 Totals	\$0	\$0	\$1,404,000	\$1,404,000		
			Prior Years' Totals	\$0	\$0	\$446,000	\$446,000		
	Estimated Project Cost (YOE\$) \$0 \$0 \$1,850,000								



LEAD A	AGENCY	TriMe	et							
PROJEC		2015	2015 Regional High Capacity Transit Bond Payment							
Proje	ect IDs		Projec	t Description			Project Type			
ODOT KEY	18043	Funding	g to meet the existing commitr	d debt that	Transit					
MTIP ID	70529		de a regional contribution to the I-205/Mall light rail and Beaverton to sonville commuter rail projects.							
RTP ID										
Ph	lase	Year	Fund Type	Federal Amount	Minimum Local Match	Other Amount	Total Amount			
Other		2015	CMAQ	\$9,300,000	\$1,064,427	\$0	\$10,364,427			
FY 15-18 Totals				\$9,300,000	\$1,064,427	\$0	\$10,364,427			
		E	stimated Project Cost (YOE\$)	\$9,300,000	\$1,064,427	\$0	\$10,364,427			

LEAD /	AGENCY	TriM	et							
PROJEC	CT NAME	2015	2015 Regional High Capacity Transit Bond Payment							
Proje	ect IDs		Projec	t Description			Project Type			
ODOT KEY	18047	Fundin	ig to meet the existing commitm	nent to pay off	GARVEE bonded	d debt that	Transit			
MTIP ID	70513		de a regional contribution to the I-205/Mall light rail and Beaverton to sonville commuter rail projects.							
RTP ID										
Ph	lase	Year	Fund Type	Federal	Minimum	Other	Total Amount			
				Amount	Local Match	Amount				
Other		2015	CMAQ	\$700,000	\$80,118	\$0	\$780,118			
FY 15-18 Totals				\$700,000	\$80,118	\$0	\$780,118			
		E	stimated Project Cost (YOE\$)	\$700,000	\$80,118	\$0	\$780,118			

LEAD AGENCY		TriM	et							
PROJEC	T NAME	2015	2015 State of Good Repair Program							
Proje	ect IDs		Projec	t Description			Project Type			
ODOT KEY	18454	Mainta	ain and refurbish light rail vehicl		Transit					
MTIP ID	70628	-								
RTP ID		-								
Ph	ase	Year	Fund Type	Federal	Minimum	Other	Total Amount			
				Amount	Local Match	Amount				
Other		2015	5337	\$585,000	\$146,250	\$0	\$731,250			
FY 15-18 Totals				\$585,000	\$146,250	\$0	\$731,250			
		E	stimated Project Cost (YOE\$)	\$585,000	\$146,250	\$0	\$731,250			



LEAD	LEAD AGENCY		et						
PROJEC	CT NAME	2015 TriMet Bus and Bus Facilities (5339)							
Proje	ect IDs		Projec	t Description			Project Type		
ODOT KEY	18704	Replace	e rehabilitate purchase buses a	nd related equi	pment		Transit		
MTIP ID	70637								
RTP ID		-							
Pł	nase	Year	Fund Type	Federal Amount	Minimum Local Match	Other Amount	Total Amount		
Other		2015	5339 FTA Alt Analysis	\$2,900,000	\$725,000	\$0	\$3,625,000		
Other		2015	OTHER	\$0	\$0	\$25,000,000	\$25,000,000		
FY 15-18 Totals				\$2,900,000	\$725,000	\$25,000,000	\$28,625,000		
		E	stimated Project Cost (YOE\$)	\$2,900,000	\$725,000	\$25,000,000	\$28,625,000		

LEAD /	AGENCY	TriM	et							
PROJEC	CT NAME	2015	2015 Trimet Enhance Mobility Program							
Proje	ect IDs		Projec	t Description			Project Type			
ODOT KEY	18049	Service	es And Facility Improvements In	Excess Of Ada	Requirements		Transit			
MTIP ID	70515									
RTP ID										
Ph	nase	Year	Fund Type	Federal Amount	Minimum Local Match	Other Amount	Total Amount			
Other		2015	5310 (50/50)	\$1,931,250	\$1,931,250	\$0	\$3,862,500			
FY 15-18 Totals				\$1,931,250	\$1,931,250	\$0	\$3,862,500			
		E	stimated Project Cost (YOE\$)	\$1,931,250	\$1,931,250	\$0	\$3,862,500			

LEAD A	AGENCY	TriMe	et							
PROJEC	CT NAME	2015	2015 TriMet Preventative Maintenance (TOD)							
Proje	ect IDs		Projec	t Description			Project Type			
ODOT KEY	18010	The TO	D program works directly with	developers and	l local jurisdictio	ons to create	Transit oriented			
MTIP ID	70492		downtowns main streets and s s near transit.	station areas by	helping to char	nge land use	development			
RTP ID		 								
Ph	lase	Year	Fund Type	Federal	Minimum	Other	Total Amount			
				Amount	Local Match	Amount				
Other		2015	STP - Urban	\$2,975,000	\$340,502	\$0	\$3,315,502			
FY 15-18 Totals				\$2,975,000	\$340,502	\$0	\$3,315,502			
		E	stimated Project Cost (YOE\$)	\$2,975,000	\$340,502	\$0	\$3,315,502			

🛱 Metro

LEAD AGENCY		TriMet	TriMet							
PROJEC	T NAME	2015 Tr	2015 TriMet Rail Prev Maint (Reg Transit Bond Pmt)							
Proje	ect IDs		Projec	t Description			Project Type			
ODOT KEY	18045	Capital N	Aaintenance for Bus and Rail				Transit			
MTIP ID	70511									
RTP ID										
Ph	lase	Year	Fund Type	Federal Amount	Minimum Local Match	Other Amount	Total Amount			
Other		2015	STP - Urban	\$5,000,000	\$572,272	\$0	\$5,572,272			
FY 15-18 Totals			\$5,000,000	\$572,272	\$0	\$5,572,272				
		Est	imated Project Cost (YOE\$)	\$5,000,000	\$572,272	\$0	\$5,572,272			

LEAD A	AGENCY	TriM	et							
PROJEC	T NAME	2016 TriMet Enhance Mobility Program								
Proje	ect IDs		Projec	t Description			Project Type			
ODOT KEY	KEY 19345 Services & Facility Improvements In Excess Of ADA Requirements						Transit			
MTIP ID	70747									
RTP ID										
Ph	ase	Year	Fund Type	Federal Amount	Minimum Local Match	Other Amount	Total Amount			
				Amount						
Transit		2017	5310 (80/20)	\$2,000,000	\$500,000	\$0	\$2,500,000			
FY 15-18 Totals				\$2,000,000	\$500,000	\$0	\$2,500,000			
		E	stimated Project Cost (YOE\$)	\$2,000,000	\$500,000	\$0	\$2,500,000			

LEAD AGENCY		TriM	et							
PROJEC	CT NAME	2017 TriMet Enhance Mobility Program								
Proje	ect IDs		Projec	t Description			Project Type			
ODOT KEY	19346	Service	es & Facility Improvements In E	Transit						
MTIP ID	70748									
RTP ID										
Ph	nase	Year	Fund Type	Federal	Minimum	Other	Total Amount			
				Amount	Local Match	Amount				
Transit		2017	5310 (80/20)	\$2,048,863	\$512,216	\$0	\$2,561,079			
FY 15-18 Totals				\$2,048,863	\$512,216	\$0	\$2,561,079			
		E	stimated Project Cost (YOE\$)	\$2,048,863	\$512,216	\$0	\$2,561,079			



LEAD /	AGENCY	TriMe	et							
PROJEC	CT NAME	2018	2018 TriMet Enhance Mobility Program							
Proje	ect IDs		Projec	t Description			Project Type			
ODOT KEY	19347	Service	s & Facility Improvements In E	xcess Of ADA Re	equire		Transit			
MTIP ID	70749									
RTP ID										
Ph	nase	Year	Fund Type	Federal	Minimum	Other	Total Amount			
				Amount	Local Match	Amount				
Transit		2018	5310 (80/20)	\$1,881,494	\$470,374	\$0	\$2,351,868			
FY 15-18 Totals				\$1,881,494	\$470,374	\$0	\$2,351,868			
		E	stimated Project Cost (YOE\$)	\$1,881,494	\$470,374	\$0	\$2,351,868			

LEAD A	AGENCY	TriM	et							
PROJEC	CT NAME	Bus 8	Bus & Rail Preventive Maintenance (FY15)							
Proje	ect IDs		Projec	ct Description			Project Type			
ODOT KEY	18039	Capita	l Maintenance For Bus And Rai		Transit					
MTIP ID	70525									
RTP ID										
Ph	lase	Year	Fund Type	Federal Amount	Minimum Local Match	Other Amount	Total Amount			
Transit		2015	5307	\$37,468,200	\$9,367,050	\$0	\$46,835,250			
FY 15-18 Totals				\$37,468,200	\$9,367,050	\$0	\$46,835,250			
		E	stimated Project Cost (YOE\$)	\$37,468,200	\$9,367,050	\$0	\$46,835,250			

LEAD AGENCY		TriM	TriMet							
PROJEC	CT NAME	Bus a	Bus and Rail Preventive Maintenance (RFFA-2018)							
Proje	ect IDs		Projec	t Description			Project Type			
ODOT KEY	20839		Maintenance For Bus and Rail	(Regional Flexib	ole Fund Allocat	ion Fund	Transit			
MTIP ID	70937	Exchan	ge)							
RTP ID										
Ph	lase	Year	Fund Type	Federal	Minimum	Other	Total Amount			
				Amount	Local Match	Amount				
Transit		2018	STBG-URBAN	\$2,354,155	\$269,444	\$0	\$2,623,599			
			FY 15-18 Totals	\$2,354,155	\$269,444	\$0	\$2,623,599			
		E	stimated Project Cost (YOE\$)	\$2,354,155	\$269,444	\$0	\$2,623,599			



LEAD	AGENCY	TriM	et							
PROJEC	CT NAME	Bus P	Bus Purchase (5339 Funds)							
Proje	ect IDs		Projec	t Description			Project Type			
ODOT KEY	19329	Bus Pu	rchase				Transit			
MTIP ID	IP ID 70732									
RTP ID										
Pł	nase	Year	Fund Type	Federal	Minimum	Other	Total Amount			
				Amount	Local Match	Amount				
Transit		2017	5339 FTA Alt Analysis	\$3,168,908	\$792,227	\$25,000,000	\$28,961,135			
			FY 15-18 Totals	\$3,168,908	\$792,227	\$25,000,000	\$28,961,135			
		E	stimated Project Cost (YOE\$)	\$3,168,908	\$792,227	\$25,000,000	\$28,961,135			
		E	stimated Project Cost (YOE\$)	\$3,168,908	\$792,227	\$25,000,000	\$28,961,1			

LEAD A	AGENCY	TriM	et							
PROJEC	T NAME	Bus P	Bus Purchase (5339 Funds)							
Proje	ect IDs		Projec	t Description			Project Type			
ODOT KEY	19330	Bus Pu	rchase				Transit			
MTIP ID	70733									
RTP ID										
Ph	ase	Year	Fund Type	Federal	Minimum	Other	Total Amount			
				Amount	Local Match	Amount				
Transit		2017	5339 FTA Alt Analysis	\$3,263,976	\$815,994	\$25,000,000	\$29,079,970			
			FY 15-18 Totals	\$3,263,976	\$815,994	\$25,000,000	\$29,079,970			
		E	stimated Project Cost (YOE\$)	\$3,263,976	\$815,994	\$25,000,000	\$29,079,970			

LEAD A	AGENCY	TriM	et							
PROJEC	T NAME	Bus P	Bus Purchase (5339 Funds)							
Proje	ect IDs		Projec	t Description			Project Type			
ODOT KEY	19331	Bus Pu	rchase				Transit			
MTIP ID	70734									
RTP ID		-								
Ph	lase	Year	Fund Type	Federal	Minimum	Other	Total Amount			
				Amount	Local Match	Amount				
Transit		2018	5339 FTA Alt Analysis	\$3,361,895	\$840,474	\$25,000,000	\$29,202,369			
			FY 15-18 Totals	\$3,361,895	\$840,474	\$25,000,000	\$29,202,369			
		E	stimated Project Cost (YOE\$)	\$3,361,895	\$840,474	\$25,000,000	\$29,202,369			



LEAD A	AGENCY	TriMe	t							
PROJEC	CT NAME	Comm	unity Job Connector Shuttle 2	018						
Proje	ect IDs		Projec	t Description			Project Type			
ODOT KEY	19712	-	-	ew job connector shuttle north and south of Hwy 26 supporting						
MTIP ID	70857	District	middle wage workers transit r	ieeds within the	e North Hillsbor	o Industrial				
RTP ID										
Ph	lase	Year	Fund Type	Federal Amount	Minimum Local Match	Other Amount	Total Amount			
Transit		2018	5307 (50/50)	\$620,000	\$620,000	\$0	\$1,240,000			
FY 15-18 Totals				\$620,000	\$620,000	\$0	\$1,240,000			
		Es	stimated Project Cost (YOE\$)	\$620,000	\$620,000	\$0	\$1,240,000			

LEAD	AGENCY	TriM	et							
PROJEC		FY16	FY16 Bus & Rail Preventive Maint							
Proje	ect IDs		Projec	ct Description			Project Type			
ODOT KEY 19339 Capital Maintenance For Bus and Rail							Transit			
MTIP ID	70741									
RTP ID										
Pł	nase	Year	Fund Type	Federal Amount	Minimum Local Match	Other Amount	Total Amount			
Transit		2016	5337	\$18,510,000	\$4,627,500	\$29,200,000	\$52,337,500			
FY 15-18 Totals				\$18,510,000	\$4,627,500	\$29,200,000	\$52,337,500			
		E	stimated Project Cost (YOE\$)	\$18,510,000	\$4,627,500	\$29,200,000	\$52,337,500			

LEAD	AGENCY	TriM	et							
PROJEC	CT NAME	FY16	FY16 Bus & Rail Preventive Maint (5307)							
Proje	ect IDs		Projec	ct Description			Project Type			
ODOT KEY	19332	Capita	Maintenance For Bus And Rai	l			Transit			
MTIP ID	70735									
RTP ID										
Pł	nase	Year	Fund Type	Federal	Minimum	Other	Total Amount			
				Amount	Local Match	Amount				
Transit		2017	5307	\$37,844,293	\$9,461,073	\$0	\$47,305,366			
			FY 15-18 Totals	\$37,844,293	\$9,461,073	\$0	\$47,305,366			
		E	stimated Project Cost (YOE\$)	\$37,844,293	\$9,461,073	\$0	\$47,305,366			



AGENCY	TriM	et							
T NAME	FY17	FY17 Bus & Rail Preventive Maint							
ect IDs		Projec	t Description			Project Type			
19340	Capital	Maintenance For Bus and Rail				Transit			
70742									
lase	Year	Fund Type	Federal Amount	Minimum Local Match	Other Amount	Total Amount			
	2017	5337	\$21,069,068	\$5,267,267	\$29,200,000	\$55,536,335			
FY 15-18 Totals				\$5,267,267	\$29,200,000	\$55,536,335			
	E	stimated Project Cost (YOE\$)	\$21,069,068	\$5,267,267	\$29,200,000	\$55,536,335			
	T NAME ect IDs 19340 70742	T NAMEFY17ect IDsGapital19340Capital70742GapitalaseYear2017	FY17 Bus & Rail Preventive Maint ect IDs Project 19340 Capital Maintenance For Bus and Rail 70742	FY17 Bus & Rail Preventive Maint ect IDs Project Description 19340 Capital Maintenance For Bus and Rail 70742 Fund Type ase Year 2017 5337 FY 15-18 Totals \$21,069,068	FY17 Bus & Rail Preventive Maint Project Description 19340 70742 ase Year Fund Type Federal Amount Local Match 2017 5337 FY 15-18 Totals \$21,069,068 \$5,267,267	FY17 Bus & Rail Preventive Maint Project Description 19340 Capital Maintenance For Bus and Rail 70742 ase Year Fund Type Federal Amount Minimum Local Match Other Amount 2017 5337 \$21,069,068 \$5,267,267 \$29,200,000 FY 15-18 Totals \$21,069,068 \$5,267,267 \$29,200,000			

LEAD	AGENCY	TriM	et							
PROJEC	CT NAME	FY17	FY17 Bus & Rail Preventive Maint (5307)							
Proje	ect IDs		Projec	ct Description			Project Type			
ODOT KEY	19333	Capital	Maintenance For Bus And Rai	l			Transit			
MTIP ID	70736	1								
RTP ID										
Pł	nase	Year	Fund Type	Federal Amount	Minimum Local Match	Other Amount	Total Amount			
Transit		2017	5307	\$38,870,812	\$9,717,703	\$0	\$48,588,515			
			FY 15-18 Totals	\$38,870,812	\$9,717,703	\$0	\$48,588,515			
		E	stimated Project Cost (YOE\$)	\$38,870,812	\$9,717,703	\$0	\$48,588,515			

LEAD /	AGENCY	TriM	et						
PROJEC	CT NAME	FY18 Bus & Rail Preventive Maint							
Proje	ect IDs		Projec	ct Description			Project Type		
ODOT KEY	19341	Capita	l Maintenance For Bus and Rail				Transit		
MTIP ID	70743	1							
RTP ID									
Ph	lase	Year	Fund Type	Federal	Minimum	Other	Total Amount		
				Amount	Local Match	Amount			
Transit		2018	5337	\$25,887,564	\$6,471,891	\$29,200,000	\$61,559,455		
			FY 15-18 Totals	\$25,887,564	\$6,471,891	\$29,200,000	\$61,559,455		
		E	stimated Project Cost (YOE\$)	\$25,887,564	\$6,471,891	\$29,200,000	\$61,559,455		



LEAD A	AGENCY	TriM	et							
PROJEC	T NAME	FY18	FY18 Bus & Rail Preventive Maint (5307)							
Proje	ect IDs		Projec	ct Description			Project Type			
ODOT KEY	19334	Capital	Maintenance For Bus And Rai	I			Transit			
MTIP ID	70737									
RTP ID										
Ph	lase	Year	Fund Type	Federal Amount	Minimum Local Match	Other Amount	Total Amount			
Transit		2018	5307 (FF91 - 80/20)	\$38,757,589	\$9,689,397	\$0	\$48,446,986			
FY 15-18 Totals			FY 15-18 Totals	\$38,757,589	\$9,689,397	\$0	\$48,446,986			
		E	stimated Project Cost (YOE\$)	\$38,757,589	\$9,689,397	\$0	\$48,446,986			

LEAD /	AGENCY	TriMe	TriMet							
PROJEC	CT NAME	FY18 T	FY18 TriMet Prevent Maint (Tod Fund Exchange)							
Proje	ect IDs		Projec	t Description			Project Type			
ODOT KEY	21126	Enables	the annual Transit Oriented D	evelopment (T	OD) fund excha	nge to occur	Transit			
MTIP ID	71020	per								
RTP ID										
Ph	nase	Year	Fund Type	Federal Amount	Minimum Local Match	Other Amount	Total Amount			
Other		2018	STP - Urban	\$3,105,713	\$355,463	\$0	\$3,461,176			
FY 15-18 Totals				\$3,105,713	\$355,463	\$0	\$3,461,176			
		Es	timated Project Cost (YOE\$)	\$3,105,713	\$355,463	\$0	\$3,461,176			

LEAD	AGENCY	TriMe	TriMet							
PROJEC	CT NAME	High (High Capacity Transit Bond - 2016							
Proje	ect IDs		Projec	ct Description			Project Type			
ODOT KEY	19351		g for development and constru	uction of the reg	gion's high capa	city transit	Transit			
MTIP ID	70715	system.								
RTP ID										
Ph	nase	Year	Fund Type	Federal	Minimum	Other	Total Amount			
				Amount	Local Match	Amount				
Other		2016	STP - Urban	\$5,000,000	\$572,272	\$0	\$5,572,272			
Other		2016	CMAQ	\$11,000,000	\$1,258,999	\$0	\$12,258,999			
FY 15-18 Totals				\$16,000,000	\$1,831,271	\$0	\$17,831,271			
		E	stimated Project Cost (YOE\$)	\$16,000,000	\$1,831,271	\$0	\$17,831,271			

🛱 Metro

LEAD	AGENCY	TriMet	TriMet							
PROJE	CT NAME	High Capacity Transit Bond - 2017								
Proj	ect IDs		Projec	ct Description			Project Type			
ODOT KEY	19352	Funding f	for the regions long term cor	nmitment to pa	y for developm	ent of the	Transit			
MTIP ID	70796	high capa	city transit (HCT) system.							
RTP ID										
PI	hase	Year	Fund Type	Federal	Minimum	Other	Total Amount			
				Amount	Local Match	Amount				
Other		2017	CMAQ	\$11,000,000	\$1,258,999	\$0	\$12,258,999			
Other		2017	STP - Urban	\$5,000,000	\$572,272	\$0	\$5,572,272			
FY 15-18 Totals				\$16,000,000	\$1,831,271	\$0	\$17,831,271			
		Esti	mated Project Cost (YOE\$)	\$16,000,000	\$1,831,271	\$0	\$17,831,271			

LEAD	AGENCY	TriM	TriMet							
PROJEC	CT NAME	High	High Capacity Transit Bond - 2018							
Proje	ect IDs		Projec	ct Description			Project Type			
ODOT KEY	19353		g for the region's long term	opment of the	Transit					
MTIP ID	70797	high ca	pacity transit (HCT) system.							
RTP ID										
Pł	nase	Year	Fund Type	Federal	Minimum	Other	Total Amount			
				Amount	Local Match	Amount				
Other		2018	CMAQ - URBAN	\$11,000,000	\$1,258,999	\$0	\$12,258,999			
Other		2018	STP - Urban	\$5,000,000	\$572,272	\$0	\$5,572,272			
			FY 15-18 Totals	\$16,000,000	\$1,831,271	\$0	\$17,831,271			
		E	stimated Project Cost (YOE\$)	\$16,000,000	\$1,831,271	\$0	\$17,831,271			

LEAD	AGENCY	TriM	et						
PROJEC	CT NAME	Low or No-Emission (Lo-No) Bus Program - FY 16							
Proje	ect IDs		Projec	t Description			Project Type		
ODOT KEY	20578	Purcha	se zero emission battery electr	ic buses			Transit		
MTIP ID	70868								
RTP ID									
Pł	nase	Year	Fund Type	Federal	Minimum	Other	Total Amount		
				Amount	Local Match	Amount			
Transit		2017	OTHER	\$0	\$0	\$3,258,235	\$3,258,235		
Transit		2017	5339 (c)	\$3,405,750	\$601,015	\$0	\$4,006,765		
FY 15-18 Totals			\$3,405,750	\$601,015	\$3,258,235	\$7,265,000			
Estimated Project Cost (YOE\$)				\$3,405,750	\$601,015	\$3,258,235	\$7,265,000		

🛱 Metro

LEAD A	AGENCY	TriMe	et							
PROJEC	T NAME	North	North Hillsboro Job Connector Shuttle 2016							
Proje	ect IDs		Projec	t Description			Project Type			
ODOT KEY	19710	Add K1	Add K19710 North Hillsboro Job Connector Shuttle 2016 by transferring \$350000							
MTIP ID	70849	each fro K18309	om K18039 and K19332 per Me	tro resolution 1	4-4665. Correc	t rounding on				
RTP ID										
Ph	lase	Year	Fund Type	Federal Amount	Minimum Local Match	Other Amount	Total Amount			
Other		2017	5307 (50/50)	\$350,000	\$350,000	\$0	\$700,000			
FY 15-18 Totals				\$350,000	\$350,000	\$0	\$700,000			
		E	stimated Project Cost (YOE\$)	\$350,000	\$350,000	\$0	\$700,000			

LEAD /	AGENCY	TriM	et						
PROJEC	CT NAME	North	Hillsboro Job Connector Shut	tle 2017					
Proje	ect IDs		Projec	t Description			Project Type		
ODOT KEY	19711		nent a new job connector shutt		Transit				
MTIP ID	70856		porting low and middle wage workers transit needs within the North Hillsboro ustrial District						
RTP ID									
Ph	nase	Year	Fund Type	Federal Amount	Minimum Local Match	Other Amount	Total Amount		
Other		2017	5307 (50/50)	\$175,000	\$175,000	\$0	\$350,000		
			FY 15-18 Totals	\$175,000	\$175,000	\$0	\$350,000		
Estimated Project Cost (YOE\$) \$175,000 \$175,000						\$0	\$350,000		

LEAD	AGENCY	TriMe	et							
PROJEC	CT NAME	Open	Open Trip Planner (OTP) Project - FY16							
Proje	ect IDs		Projec	t Description			Project Type			
ODOT KEY	20665	Comple	ete open platform for the integ	e mobility	Other					
MTIP ID	70869	options								
RTP ID										
Pł	nase	Year	Fund Type	Federal	Minimum	Other	Total Amount			
				Amount	Local Match	Amount				
Transit		2017	OTHER	\$0	\$0	\$114,500	\$114,500			
Transit		2017	5312 (80%)	\$678,000	\$169,500	\$0	\$847,500			
FY 15-18 Totals				\$678,000	\$169,500	\$114,500	\$962,000			
		E	stimated Project Cost (YOE\$)	\$678,000	\$169,500	\$114,500	\$962,000			



LEAD A	AGENCY	TriM	et						
PROJEC	T NAME	Portland to Milwaukie Light Rail (FY15)							
Proje	ect IDs		Proje	ct Description			Project Type		
ODOT KEY 18055 Capital Project						Transit			
MTIP ID	70521	-							
RTP ID		-							
Ph	ase	Year	Fund Type	Federal Amount	Minimum Local Match	Other Amount	Total Amount		
Other		2015	5309 (50/50)	\$100,000,000	100,000,000	\$0	\$200,000,000		
FY 15-18 Totals \$100				\$100,000,000	100,000,000	\$0	\$200,000,000		
		E	stimated Project Cost (YOE\$)	\$100,000,000	100,000,000	\$0	\$200,000,000		

LEAD A	AGENCY	TriM	et							
PROJEC	T NAME	Portla	Portland to Milwaukie Light Rail (FY16)							
Proje	ect IDs		Proje	ect Description			Project Type			
ODOT KEY	19348	Capita	Project	Transit						
MTIP ID	70750	Ť								
RTP ID		†								
Ph	ase	Year	Fund Type	Federal Amount	Minimum Local Match	Other Amount	Total Amount			
Transit		2016	5309 (50/50)	\$115,000,000	115,000,000	\$0	\$230,000,000			
FY 15-18 Totals \$115,000,000 115,000,000					\$0	\$230,000,000				
	Estimated Project Cost (YOE\$) \$115,000,000 \$0 \$0									

LEAD A	AGENCY	TriM	et						
PROJEC	CT NAME	Portla	Portland to Milwaukie Light Rail (FY17)						
Proje	ect IDs		Proje	ct Description			Project Type		
ODOT KEY	19349		oject extends light rail from PS	Transit					
MTIP ID	70751		lackamas County. It includes a ar buses bicycles and pedestria		idge carrying lig	ht rail			
RTP ID			, ,						
Ph	lase	Year	Fund Type	Federal	Minimum	Other	Total Amount		
				Amount	Local Match	Amount			
Transit		2017	5309 (50/50)	\$100,000,000	100,000,000	\$0	\$200,000,000		
			FY 15-18 Totals	\$100,000,000	100,000,000	\$0	\$200,000,000		
	Estimated Project Cost (YOE\$) \$100,000,000 \$0								



LEAD A	AGENCY	TriMe	t				TriMet						
PROJEC	T NAME	Portlar	Portland to Milwaukie Light Rail (FY18)										
Proje	ect IDs		Proje	ct Description			Project Type						
ODOT KEY	DDOT KEY19350This project extends light rail from PSU in downtown Portland to Milwaukie andImage: A state of the state of						Transit						
MTIP ID	70752		ackamas County. It includes a r buses bicycles and pedestria		idge carrying lig	ht rail							
RTP ID			, ,										
Ph	ase	Year	Fund Type	Federal Amount	Minimum Local Match	Other Amount	Total Amount						
Transit		2018	5309 (50/50)	\$100,000,000	100,000,000	\$0	\$200,000,000						
FY 15-18 Totals				\$100,000,000	100,000,000	\$0	\$200,000,000						
	Estimated Project Cost (YOE\$) \$100,000,000 \$0						\$200,000,000						

LEAD	AGENCY	TriM	et							
PROJE	CT NAME	Powell-Division Corridor Safety & Access to Transit								
Proj	ect IDs		Projec	t Description			Project Type			
ODOT KEY	18840	Improv	ve safety active transportation a	System/corridor						
MTIP ID	70781	-					planning			
RTP ID		İ								
Pł	nase	Year	Fund Type	Federal	Minimum	Other	Total Amount			
				Amount	Local Match	Amount				
Preliminary	engineering	2016	State STP (M240)	\$502 <i>,</i> 488	\$57,512	\$0	\$560,000			
Constructio	'n	2016	State STP (M240)	\$1,435,680	\$164,320	\$0	\$1,600,000			
	FY 15-18 Totals				\$221,832	\$0	\$2,160,000			
		E	stimated Project Cost (YOE\$)	\$1,938,168	\$221,832	\$0	\$2,160,000			


LEAD /	AGENCY	TriM	et							
PROJEC	CT NAME	Rail Preventive Maintenance (FY15)								
Proje	ect IDs		Projec	t Description			Project Type			
ODOT KEY	18041	Capital	Maintenance For Rail				Transit			
MTIP ID	70527	-								
RTP ID										
Ph	nase	Year	Fund Type	Federal	Minimum	Other	Total Amount			
				Amount	Local Match	Amount				
Other		2015	5337	\$18,500,000	\$4,625,000	\$0	\$23,125,000			
Other		2015	OTHER	\$0	\$0	\$29,200,000	\$29,200,000			
FY 15-18 Totals				\$18,500,000	\$4,625,000	\$29,200,000	\$52,325,000			
		E	stimated Project Cost (YOE\$)	\$18,500,000	\$4,625,000	\$29,200,000	\$52,325,000			

🛱 Metro

LEAD AGENCY		TriM	TriMet						
PROJEC	T NAME	TriMe	TriMet - 5310 E&D Capital STP Transfer (2015-2017)						
Proje	ect IDs		Project Description						
ODOT KEY	19558	Mobili	ty Mgmt Purchase Service & Ve	Transit					
MTIP ID	70826	-							
RTP ID		-							
Ph	ase	Year	Fund Type	Federal Amount	Minimum Local Match	Other Amount	Total Amount		
Other		2015	State STP (M240)	\$2,284,757	\$261,501	\$0	\$2,546,258		
			FY 15-18 Totals	\$2,284,757	\$261,501	\$0	\$2,546,258		
		E	stimated Project Cost (YOE\$)	\$2,284,757	\$261,501	\$0	\$2,546,258		

LEAD A	LEAD AGENCY		TriMet							
PROJEC	CT NAME	TriMe	TriMet Bus/Rail Transit Enhancements (FY14)							
Proje	ect IDs		Projec	t Description			Project Type			
ODOT KEY	18050		Sec 5307 Appropriations For Tra	ansit Amenities	Improvements	Such As Real-	Transit			
MTIP ID	70516	Time Si	me Signage							
RTP ID										
Ph	lase	Year	Fund Type	Federal Amount	Minimum Local Match	Other Amount	Total Amount			
Other		2017	5307 (FF91 - 80/20)	\$368,320	\$92,080	\$0	\$460,400			
			FY 15-18 Totals	\$368,320	\$92,080	\$0	\$460,400			
		E	stimated Project Cost (YOE\$)	\$368,320	\$92,080	\$0	\$460,400			

LEAD A	LEAD AGENCY		TriMet						
PROJEC	CT NAME	TriMe	TriMet Bus/Rail Transit Enhancements (FY15)						
Proje	ect IDs		Projec	t Description			Project Type		
ODOT KEY	18051		Sec 5307 Appropriations For Tra	Such As Real-	Transit				
MTIP ID	70517	Time Si	me Signage						
RTP ID									
Ph	lase	Year	Fund Type	Federal	Minimum	Other	Total Amount		
				Amount	Local Match	Amount			
Other		2017	5307	\$380,000	\$95,000	\$0	\$475,000		
			FY 15-18 Totals	\$380,000	\$95,000	\$0	\$475,000		
		E	stimated Project Cost (YOE\$)	\$380,000	\$95,000	\$0	\$475,000		





LEAD AGENCY		t					
T NAME	TriMet	: Employer Program - 2015					
ect IDs		Project Description					
19053	TDM Str	ategies to manage congestion	and reduce air	pollution		Transportation	
70703	-		System				
70705	_			Management			
ase	Year	Fund Type	Federal	Minimum	Other	Total Amount	
			Amount	Local Match	Amount		
	2015	STP - Urban	\$459,973	\$52,646	\$0	\$512,619	
		FY 15-18 Totals	\$459,973	\$52,646	\$0	\$512,619	
	Es	timated Project Cost (YOE\$)	\$459,973	\$52,646	\$0	\$512,619	
	T NAME <u>ct IDs</u> 19053 70703	T NAME TriMet ct IDs TDM Str 19053 TDM Str 70703 2015	T NAME TriMet Employer Program - 2015 ct IDs Project 19053 TDM Strategies to manage congestion 70703 Project ase Year 2015 STP - Urban	T NAME TriMet Employer Program - 2015 ct IDs Project Description 19053 TDM Strategies to manage congestion and reduce air 70703 Project Description ase Year Fund Type 2015 STP - Urban \$459,973 FY 15-18 Totals \$459,973	T NAME TriMet Employer Program - 2015 ct IDs Project Description 19053 TDM Strategies to manage congestion and reduce air pollution 70703 Project Description ase Year Fund Type 2015 STP - Urban \$459,973 FY 15-18 Totals \$459,973 \$52,646	T NAME TriMet Employer Program - 2015 ct IDs Project Description 19053 TDM Strategies to manage congestion and reduce air pollution 70703 Project Description ase Year Fund Type Year Fund Type Federal Amount Local Match Amount 2015 STP - Urban \$459,973 FY 15-18 Totals \$459,973 \$52,646	

LEAD	AGENCY	TriMe	et						
PROJEC	CT NAME	TriMe	TriMet Employer Program 2016						
Proje	ect IDs		Project Description						
ODOT KEY	19706	TDM St	trategies to manage congestion	and reduce air	pollution		TSMO/TDM		
MTIP ID	70841								
RTP ID		1							
Pł	nase	Year	Fund Type	Federal Amount	Minimum Local Match	Other Amount	Total Amount		
Other		2016	STP - Urban	\$473,773	\$54,225	\$0	\$527,998		
			FY 15-18 Totals	\$473,773	\$54,225	\$0	\$527,998		
		E	stimated Project Cost (YOE\$)	\$473,773	\$54,225	\$0	\$527,998		

LEAD /	AGENCY	TriM	et			TriMet						
PROJEC	CT NAME	TriMe	TriMet Mass Transit Program (15-17)									
Project IDs			Projec	t Description			Project Type					
ODOT KEY	19912	CATEG	ORY A VEHICLE REPLACEMENT		Transit							
MTIP ID	70866											
RTP ID												
Ph	lase	Year	Fund Type	Federal	Minimum	Other	Total Amount					
				Amount	Local Match	Amount						
Other		2017	State STP (M240)	\$2,018,924	\$231,075	\$0	\$2,249,999					
			FY 15-18 Totals	\$2,018,924	\$231,075	\$0	\$2,249,999					
		E	Stimated Project Cost (YOE\$)	\$2,018,924	\$231,075	\$0	\$2,249,999					



LEAD AGENCY		t							
T NAME	TriMet	TriMet Preventive Maintenance (TOD Program)							
ect IDs		Project Description							
19284	Bus and	I rail preventive maintenance.				Transit oriented			
70670	-		development						
lase	Year	Fund Type	Federal Amount	Minimum Local Match	Other Amount	Total Amount			
	2016	STP - Urban	\$3,021,148	\$345,784	\$0	\$3,366,932			
		FY 15-18 Totals	\$3,021,148	\$345,784	\$0	\$3,366,932			
	Es	stimated Project Cost (YOE\$)	\$3,021,148	\$345,784	\$0	\$3,366,932			
	T NAME ect IDs 19284 70670	T NAME TriMer TriMer 19284 Bus and 70670 ase Year 2016	TriMet Preventive Maintenance (TO Project IDs 19284 70670 ase Year Fund Type 2016	TriMet Preventive Maintenance (TOD Program) ect IDs Project Description 19284 Bus and rail preventive maintenance. 70670 Project Description ase Year Fund Type 2016 STP - Urban \$3,021,148 FY 15-18 Totals \$3,021,148	TriMet Preventive Maintenance (TOD Program) Project Description 19284 Bus and rail preventive maintenance. 70670 Project Description Minimum Amount Minimum Local Match 2016 STP - Urban \$3,021,148 \$345,784 FY 15-18 Totals \$3,021,148 \$345,784	TriMet Preventive Maintenance (TOD Program) Project Description 19284 Bus and rail preventive maintenance. 70670 Project Description Image Year Fund Type Federal Amount Minimum Local Match Other Amount 2016 STP - Urban \$3,021,148 \$345,784 \$0 FY 15-18 Totals \$3,021,148 \$345,784 \$0			

LEAD	LEAD AGENCY TriMet								
PROJEC	CT NAME	TriMet Preventive Maintenance (TOD Program)							
Proje	ect IDs		Project Description						
ODOT KEY	19285	Bus and	d rail preventive maintenance.	Transit oriented					
MTIP ID	70670	-		development					
RTP ID									
Pł	Phase		Fund Type	Federal Amount	Minimum Local Match	Other Amount	Total Amount		
Other		2017	STP - Urban	\$3,063,139	\$350,590	\$0	\$3,413,729		
		÷ •	FY 15-18 Totals	\$3,063,139	\$350,590	\$0	\$3,413,729		
		E	stimated Project Cost (YOE\$)	\$3,063,139	\$350,590	\$0	\$3,413,729		

LEAD /	AGENCY	TriM	et						
PROJEC	PROJECT NAME		TriMet Preventive Maintenance (TOD Program)						
Project IDs			Project Description						
ODOT KEY	19286	Bus an	d rail preventive maintenance.	Transit oriented					
MTIP ID	70670	-	development						
RTP ID									
Ph	nase	Year	Fund Type	Federal	Minimum	Other	Total Amount		
				Amount	Local Match	Amount			
Other		2018	STP - Urban	\$3,105,713	\$355,463	\$0	\$3,461,176		
			FY 15-18 Totals	\$3,105,713	\$355,463	\$0	\$3,461,176		
		E	stimated Project Cost (YOE\$)	\$3,105,713	\$355,463	\$0	\$3,461,176		

🛱 Metro

Current Approved Project list with Approved Amendment	nts
---	-----

LEAD /	AGENCY	Tuala	tin Hills PRD							
PROJEC	CT NAME	Beave	Beaverton Creek Trail: Westside Trail - SW Hocken Ave							
Proje	ect IDs		Project Description							
ODOT KEY	19357		ject will design and construct a			•	Trail			
MTIP ID	70689		let light rail corridor between the Westside Regional Trail and SW Hocken nue in Beaverton.							
RTP ID	10811									
Ph	Phase		Fund Type	Federal Amount	Minimum Local Match	Other Amount	Total Amount			
Planning		2016	STP - Urban	\$800,000	\$91,564	\$0	\$891,564			
			FY 15-18 Totals	\$800,000	\$91,564	\$0	\$891,564			
		E	stimated Project Cost (YOE\$)	\$800,000	\$91,564	\$0	\$891,564			

LEAD	AGENCY	Tuala	atin Hills PRD						
PROJEC	CT NAME	West	Westside Trail: Rock Creek Trail - Bronson Creek Trail						
Proje	ect IDs		Projec	t Description			Project Type		
ODOT KEY	17273		oposed project is to design and	Trail					
MTIP ID	70010	use tra	se trail.						
RTP ID	10813	-							
Pł	nase	Year	Fund Type	Federal Amount	Minimum Local Match	Other Amount	Total Amount		
Constructio	n	2015	TAP Metro	\$1,597,491	\$182,840	\$0	\$1,780,331		
			FY 15-18 Totals	\$1,597,491	\$182,840	\$0	\$1,780,331		
			Prior Years' Totals	\$801,847	\$91,776	\$0	\$893,623		
		E	stimated Project Cost (YOE\$)	\$2,399,338	\$274,616	\$0	\$2,673,954		

LEAD /	LEAD AGENCY		nington County							
PROJEC	PROJECT NAME		Basalt Creek Ext: Grahams Ferry Rd - Boones Ferry Rd.							
Proje	ect IDs		Projec	t Description			Project Type			
ODOT KEY	19358	Extend	the new east-west arterial from	m Grahams Ferr	y Road to Boon	es Ferry	Roadway and			
MTIP ID	70789	Road a	ad and provide access between I-5 and the Basalt Creek industrial area. bridge							
RTP ID		-								
Ph	nase	Year	Fund Type	Federal	Minimum	Other	Total Amount			
				Amount	Local Match	Amount				
Preliminary	engineering	2016	STP - Urban	\$2,132,000	\$244,017	\$0	\$2,376,017			
			FY 15-18 Totals	\$2,132,000	\$244,017	\$0	\$2,376,017			
		E	stimated Project Cost (YOE\$)	\$2,132,000	\$244,017	\$0	\$2,376,017			



LEAD /	AGENCY	Wash	Washington County							
PROJECT NAME		Beef	Beef Bend Culvert Replacement							
Proje	ect IDs		Project Description							
ODOT KEY	19749	Replac	e culvert repair embankment a		Other					
MTIP ID	70848									
RTP ID		-								
Pł	nase	Year	Fund Type	Federal	Minimum	Other	Total Amount			
				Amount	Local Match	Amount				
Preliminary	engineering	2016	Emergency Relief	\$227,017	\$25,983	\$0	\$253,000			
Purchase rig	ght of way	2017	Emergency Relief	\$12,562	\$1,438	\$0	\$14,000			
Constructio	n	2017	Emergency Relief	\$1,094,706	\$125,294	\$0	\$1,220,000			
FY 15-18 Totals			\$1,334,285	\$152,715	\$0	\$1,487,000				
		E	stimated Project Cost (YOE\$)	\$1,334,285	\$152,715	\$0	\$1,487,000			

LEAD AGENCY		Wash	Washington County							
PROJEC	CT NAME	Corne	Cornell Rd/Cornelius Pass Rd Adaptive System							
Proje	ect IDs		Project Description							
ODOT KEY	18317	Design	expansion of adaptive traffic si	Transportation						
MTIP ID RTP ID	70654	+			System Management Operations					
Ph	nase	Year	Fund Type	Federal	Minimum	Other	Total Amount			
				Amount	Local Match	Amount				
Preliminary	engineering	2015	OTHER	\$0	\$0	\$111,445	\$111,445			
Constructio	n	2015	OTHER	\$0	\$0	\$334,336	\$334,336			
			FY 15-18 Totals	\$0	\$0	\$445,781	\$445,781			
		E	stimated Project Cost (YOE\$)	\$0	\$0	\$445,781	\$445,781			

🛱 Metro

LEAD AGENCY		Was	nington County							
PROJEC		NW E	NW Brookwood Pkwy: NW Meek Rd - NW Shute Rd							
Proje	ect IDs		Project Description							
ODOT KEY	19466		roadway to 7 lanes with bike la	anes and sidewa	alks. Close off	Meek Rd	Roadway and			
MTIP ID	70813	access	to Brookwood		bridge					
RTP ID										
Ph	iase	Year	Fund Type	Federal Amount	Minimum Local Match	Other Amount	Total Amount			
Preliminary	engineering	2015	OTHER	\$0	\$0	\$252,000	\$252,000			
Preliminary	engineering	2015	JTA	\$0	\$0	\$1,148,000	\$1,148,000			
Constructio	n	2015	OTHER	\$0	\$0	\$1,388,000	\$1,388,000			
Constructio	n	2015	JTA	\$0	\$0	\$8,212,000	\$8,212,000			
Purchase rig	ght of way	2016	OTHER	\$0	\$0	\$360,000	\$360,000			
Purchase rig	ght of way	2016	JTA	\$0	\$0	\$1,640,000	\$1,640,000			
FY 15-18 Totals				\$0	\$0	\$13,000,000	\$13,000,000			
		E	stimated Project Cost (YOE\$)	\$0	\$0	\$13,000,000	\$13,000,000			

LEAD AGENCY		Wash	Washington County							
PROJECT NAME		SW Oleson Road: Fanno Creek Bridge								
Proje	ect IDs		Projec	t Description			Project Type			
ODOT KEY	17414	Bridge	Replacement (BR #671201) and	Roadway and						
MTIP ID	70417		bridge							
RTP ID										
Ph	nase	Year	Fund Type	Federal	Minimum	Other	Total Amount			
				Amount	Local Match	Amount				
Constructio	n	2015	НРР	\$538,380	\$61,620	\$0	\$600,000			
Constructio	n	2015	HBRR -85% ON/OFF	\$2,692,007	\$308,112	\$0	\$3,000,119			
			FY 15-18 Totals	\$3,230,387	\$369,732	\$0	\$3,600,119			
			Prior Years' Totals	\$1,674,770	\$191,684	\$315,000	\$2,181,454			
		E	stimated Project Cost (YOE\$)	\$4,905,157	\$561,416	\$315,000	\$5,781,573			



LEAD A	AGENCY	Wash	nington County						
PROJEC	CT NAME	Tuala	Tualatin - Sherwood Rd OR99W - Teton Ave						
Proje	ect IDs		Projec	t Description			Project Type		
ODOT KEY	17461	Upgrad	le traffic signal systems and ins	Transportation					
MTIP ID	70412	-					System		
	70412	-					Management		
RTP ID							Operations		
Ph	nase	Year	Fund Type	Federal	Minimum	Other	Total Amount		
				Amount	Local Match	Amount			
Other		2015	STP - Urban	\$224,325	\$25,675	\$0	\$250,000		
Constructio	n	2015	OTHER	\$0	\$0	\$233,846	\$233,846		
Constructio	n	2015	STP - Urban	\$911,795	\$104,359	\$0	\$1,016,154		
			FY 15-18 Totals	\$1,136,120	\$130,034	\$233,846	\$1,500,000		
			Prior Years' Totals	\$538,380	\$61,620	\$0	\$600,000		
	Estimated Project Cost (YOE\$) \$1,674,500 \$191,654 \$233,846								

LEAD A	AGENCY	Wasl	nington County						
PROJEC	T NAME	Wash	Washington County Arterial Pedestrian Crossings						
Proje	ect IDs		Projec	t Description			Project Type		
ODOT KEY	19359	-	oject will look at specific roadw	-	Pedestrian				
MTIP ID	70691		v designated arterial crossings along Walker Road Baseline Road Cornell Road th and 170th Avenues.						
RTP ID	10851								
Ph	ase	Year	Fund Type	Federal Amount	Minimum Local Match	Other Amount	Total Amount		
Design optio	on alternative	2016	STP - Urban	\$636,000	\$72,793	\$0	\$708,793		
			FY 15-18 Totals	\$636,000	\$72,793	\$0	\$708,793		
		E	stimated Project Cost (YOE\$)	\$636,000	\$72,793	\$0	\$708,793		

LEAD A	LEAD AGENCY		Wilsonville						
PROJEC	PROJECT NAME		French Prairie Bridge: Boones Ferry Rd - Butteville Rd						
Proje	ect IDs		Projec	t Description			Project Type		
ODOT KEY	17264		ng and project development wo						
MTIP ID	70001	bicycle	ycle/pedestrian/emergency vehicle only bridge crossing the Willamette River.						
RTP ID	10133								
Ph	nase	Year	Fund Type	Federal	Minimum	Other	Total Amount		
				Amount	Local Match	Amount			
Design optio	on alternative	2015	STP - Urban	\$1,250,000	\$143,068	\$0	\$1,393,068		
			FY 15-18 Totals	\$1,250,000	\$143,068	\$0	\$1,393,068		
	Estimated Project Cost (YOE\$)				\$143,068	\$0	\$1,393,068		



LEAD AGENCY		Wilso	onville						
PROJEC	CT NAME	Kinsm	Kinsman Road: SW Boeckman to SW Barbur						
Proje	ect IDs		Projec	ct Description			Project Type		
ODOT KEY	14429		oject would extend Kinsman R	Roadway and					
MTIP ID	70093	Boeckm	an Road on the north.				bridge		
RTP ID		-							
Pł	nase	Year	Fund Type	Federal	Minimum	Other	Total Amount		
				Amount	Local Match	Amount			
Purchase rig	ght of way	2015	OTHER	\$0	\$0	\$816,000	\$816,000		
Constructio	n	2016	State STP (M240)	\$2,230,000	\$255,233	\$0	\$2,485,233		
Constructio	n	2016	OTHER	\$8,671,667	\$0	\$0	\$8,671,667		
			FY 15-18 Totals	\$10,901,667	\$255,233	\$816,000	\$11,972,900		
			Prior Years' Totals	\$1,400,000	\$160,236	\$455	\$1,560,691		
		E	stimated Project Cost (YOE\$)	\$12,301,667	\$415,469	\$816,455	\$13,533,591		

LEAD AGENCY		Wilso	onville							
PROJECT NAME		Tooze	Tooze Rd: 110th Ave - Grahams Ferry Rd (Wilsonville)							
Proje	ect IDs		Project Description							
ODOT KEY	17212	Improv	ements to a portion of Tooze F		Roadway and					
MTIP ID	70112				bridge					
RTP ID										
Ph	nase	Year	Fund Type	Federal Amount	Minimum Local Match	Other Amount	Total Amount			
Constructio	n	2017	OTHER	\$0	\$0	\$5,944,840	\$5,944,840			
			FY 15-18 Totals	\$0	\$0	\$5,944,840	\$5,944,840			
	Prior Years' Totals \$799,863 \$0 \$492,960									
	Estimated Project Cost (YOE\$) \$799,863 \$0 \$6,437,800									

LEAD A	AGENCY	Wilso	onville						
PROJEC	PROJECT NAME		Wilsonville Mass Transit Program (15-17)						
Proje	ect IDs		Projec	t Description			Project Type		
ODOT KEY	19911	CATEG	ORY A VEHICLE REPLACEMENT	Transit					
MTIP ID	70865								
RTP ID									
Ph	lase	Year	Fund Type	Federal	Minimum	Other	Total Amount		
				Amount	Local Match	Amount			
Other		2017	State STP (M240)	\$381,353	\$43,648	\$0	\$425,001		
			FY 15-18 Totals	\$381,353	\$43,648	\$0	\$425,001		
		E	stimated Project Cost (YOE\$)	\$381,353	\$43,648	\$0	\$425,001		