

Amended as of July 31, 2017

oregonmetro.gov

Metro 600 NE Grand Ave. Portland, OR 97232-2736 503-797-1700 As the metropolitan planning organization for the Portland region, Metro is required to prepare the MTIP, documenting funded projects scheduled for the next four years.

The MTIP is incorporated without change into the <u>State Transportation Improvement Program</u>, Oregon's statewide four-year transportation capital improvement program. Like the MTIP, Oregon's STIP covers a four-year construction period, and is updated every two to three years.

The MTIP (and STIP) are "living" documents, subject to updates through an amendment process. The project programming tables in this report have been updated to include the MTIP amendments approved and processed prior to the date of this report. The adopted version of the 2015-18 MTIP can be found in its entirety here: 2015-18 MTIP

#### MTIP Content and Timeline

The 2015-2018 MTIP represents an overall capital expenditure program for the regional transportation system in a four-year timeframe. The transportation investments identified in the MTIP serves as a snapshot of the transportation expenditures for the Portland urbanized area during the four-year period beginning October 1, 2014 and ending September 30, 2018 (federal fiscal years 2015 through 2018). Context within the MTIP includes: the amount and type of federal funding being allocated to a specific transportation project, the amount of local dollars provided as match, and how much is estimated to be spent in each year. All transportation investments (i.e. projects) in the MTIP must address federally funded highway, public transit, and state or locally funded projects which have measurable affects to the region's air quality. The most detailed information is required for federally funded projects. For federal projects, the MTIP must:

- describe the projects sufficiently to determine their air quality effects;
- identify the type of federal funding that will be used, and the amount of local matching funds;
- schedule the anticipated year in which money will be committed to a particular project; and specify the phases of work to be supported by identified funds (e.g., construction, right-ofway acquisition or design);
- include total project cost; and
- show prior allocations.

#### **MTIP Programming**

Programming of funds refers to the assignment of transportation investments by phase (planning, project development, preliminary engineering, final design, right-of-way and construction) to the types of federal funds and expected years of expenditure. Metro works in cooperation with all of the region's local agencies, the regional transportation agencies, and ODOT to incorporate all the federally funded and regionally significant projects into the MTIP. Metro staff coordinates with sponsoring agencies to determine the expected timing of project phases and seeks to schedule expected revenue to planned work phases in each year of the program. The goal is to assure that all regionally funded projects are able to advance in a timely, logical fashion. Typically, this involves transportation funding being split into different fiscal years with preliminary engineering in year one, right-of-way acquisition in year two and construction in year three. It is very rare that a project can execute more than one phase of work in a single year.

#### MTIP Amendments

#### **Background: The Need for MTIP Amendments**

23 CFR 450.324 identifies MTIP requirements when the MTIP updated. In between MTIP Updates, US DOT authorizes modifications to the MTIP that do not result or contribute to increases mobile emissions and negatively regional air conformity, or negatively impact the fiscal constraint to the degree that the MTIP fiscal constraint finding would be invalidated. From initial federal award/allocation through programming and fund obligation to implementation and final project delivery, the federal transportation process could be described as living and ever changing. 23 CFR 450.326 acknowledges that periodic project modifications in scope, funding, work elements, etc.

will need to occur and modifications to projects programmed in the MTIP via amendments will have to be completed.

Projects programmed in the MTIP are to be maintained as accurately as currently approved. Therefore, if a required change to a project emerges during project development, or other implementation phases, the project in the MTIP also needs to be amended to reflect the change. However, USDOT has placed limits on the degree and types of changes allowed through an MTIP amendment process. Generally, the MTIP amendment process is governed under the following basic rules for project changes:

- Any and all changes must result in the project still being consistent with the original approved project in the RTP.
- The changes result in a project that still supports the goals and strategies of the RTP.
- The impact of the changes does not negatively result in higher emissions or negatively impact air conformity.
- The changes do not negatively impact the fiscal constraint finding for the RTP and/or MTIP.
- The changes will be made in a transparent and open process allowing necessary public review/and comment for major and significant project changes that are allowed through an MTIP amendment.
- The changes are necessary to ensure the MTIP and the draft environmental document match.

#### **Objectives of the MTIP Amendment Process**

Developing, implementing, and managing MTIP amendments must adhere to the above basic rules and meet seven key objectives. The objectives are:

- 1. Ensure that federal requirements are properly met for use of available federal funds, including the requirement that projects using federal funds, and all projects of regional significance are included in the TIP and that the projects are consistent with the financially constrained element of the RTP.
- 2. Ensure regional consideration of proposed amendments having an impact on the priority for use of limited available resources or having an effect on other parts of the transportation system, other modes of transportation or other jurisdictions.
- 3. Ensure that the responsibilities for project management and cost control remain with the agency sponsoring the project.
- 4. Authorize routine amendments to the MTIP to proceed expeditiously to avoid unnecessary delays and committee activity.
- 5. Provide for dealing with emergency situations.
- 6. Ensure projects are progressing to fully obligate annual funding in order to avoid a lapse of funds.
- 7. The changes required through the amendment do not violate any of the six core amendment rules stated on the previous page.

## Frequently Used Terms in the MTIP Programming Table

	T
ODOT Key	This is a unique identification number assigned to a program or a project
	by the ODOT to organize all transportation projects within the State
MTIP ID	Transportation Improvement Program (STIP).
MITPID	This is a unique identification number assigned to a program or project by the MPO (Metro) to organize all transportation projects within the
	Metropolitan Transportation Improvement Program (MTIP).
RTP ID	This is a unique identification number assigned to a program or project by
KII ID	the MPO (Metro) to organize all transportation projects within the long
	range Regional Transportation Plan.
Project Type	This is the primary mode for the project.
Lead Agency	The agency that is contractually responsible for managing and delivering
	the project.
Phase	The type of work being completed on the project with funds programmed
	for the fiscal year identified. Includes:
	<b>Planning:</b> activities associated with preparing for projects for
	implementation, from broad systems planning to project development
	activities.
	<b>Preliminary engineering:</b> work to create construction and
	environmental documents.
	<b>Right of way:</b> activities associated with investigating needs for use of land
	for the construction or operation of a project. <b>Construction:</b> activities associated with the physical construction of a
	project.
	<b>Other:</b> Activities for programs or projects not defined by one of the other
	phase activities defined above.
Year	The programming year is the federal fiscal year funds are expected to be
	available for the project. The federal fiscal year begins October 1st of the
	year prior to the identified year (FFY 2018 is October 1, 2017 through
_	September 30, 2018).
Fund Type	Description of the federal, state or local funds assigned to a project phase
Federal	Federal funding authority made available to a project to reimburse eligible
Amount	project related expenses.
Minimum	Funding required to be provided by the lead agency to qualify for the
Local Match	federal funding authority programmed to the project.
Other	Additional funding from non-federal sources identified as available to the
Amount	project.
<b>Total Amount</b>	The amount of funding programmed as available to the project within the
	timeframe of the 2015-2018 Metropolitan Transportation Improvement
	Program.
Estimated	This includes cost of the project spent prior to 2015 and costs that may be
Total Project	necessary to complete the project after 2018.
Cost	
YOE\$	All funds programmed in the FY15-18 MTIP are represented in year of
	expenditure (YOE) dollars.
L	I .

#### List of Acronyms

**AC** Advance Construct (State Fund Type)

**ADA** Americans with Disabilities Act

**AQMA** Air Quality Maintenance Area

**ARTS** All Roads Transportation Safety

**ATMS** Advanced Traffic Management System

**CAAA** Clean Air Act Amendments of 1990 (Federal)

**CMAQ** Congestion Mitigation and Air Quality (Federal Program/Fund Type)

**CONS** Construction (Project Phase)

**DEIS** Draft Environmental Impact Statement

**DEQ** Department of Environmental Quality (State)

**DOA** Design Option Alternatives (Project Phase)

**EPA** Environmental Protection Agency

**FAST** Fixing America's Surface Transportation (Federal Authorization Bill)

**FDE** Final Design and Engineering (Project Phase)

**FEIS** Final Environmental Impact Statement

**FFO** Full Federal Oversight

FHWA Federal Highway Administration

FTA Federal Transit Administration

**HCT** High-Capacity Transit

**HOV** High-Occupancy Vehicle

**HSIP** Highway Safety Improvement Program (Federal Program/Fund Type)

**IOF** Immediate Opportunity Fund (State Fund Type)

**ISTEA** Intermodal Surface Transportation Efficiency Act of 1991 (Federal Authorization Bill)

**ITS** Intelligent Transportation System

**JPACT** Joint Policy Advisory Committee on Transportation

JTA Jobs and Transportation Act (State Program and Fund Type)

**LCDC** Land Conservation and Development Commission (State)

LOS Level of Service

**LRT** Light Rail Transit (MAX)

**MAP-21** Moving Ahead Towards Progress in the 21st Century (Federal Authorization Bill)

MAX Metropolitan Area Express (TriMet's Light Rail System)

MIS Major Investment Study

**MPO** Metropolitan Planning Organization (Metro)

**MSTIP** Major Streets Improvement Program

MTIP Metropolitan Transportation

Improvement Program

**NAAQS** National Ambient Air Quality Standards (Federal)

**NEPA** National Environmental Protection Act (Federal)

**NHFP** National Highway Freight Program (Federal Program/Fund Type)

**NHPP** National Highway Performance Program (Federal Program/Fund Type)

**NHS** National Highway System

**OAR** Oregon Administrative Rules

**ODOT** Oregon Department of Transportation (State)

**ORS** Oregon Revised Statutes (State)

**OTC** Oregon Transportation Commission (State)

**PD** Project Development (Project Phase)

**PE** Preliminary Engineering (Project Phase)

**PERC** Public Engagement Review Committee

**RFP** Regional Framework Plan (Metro)

**ROW** Right-of-Way (Project Phase)

**RTC** Regional Transportation Council (MPO for Southwest Washington)

**RTO** Regional Travel Options (Metro Program)

**RTP** Regional Transportation Plan (Metro)

**RUGGO** Regional Urban Growth Goals and Objectives (Metro)

**SIP** Oregon State (Air Quality) Implementation Plan

**SMART** South Metro Area Regional Transit (Wilsonville)

**SOV** Single-Occupancy Vehicle

**SPR** State Planning and Research (Federal Program/Fund Type)

**STBG** Surface Transportation Block Grant (Federal Program/Fund Type)

**STIP** Statewide Transportation Improvement Program

**STP** Surface Transportation Program (Federal Fund Type)

**TA** Transportation Alternatives (Federal Program/Fund Type)

**TAZ** Transportation Analysis Zones

**TCM** Transportation Control Measures

**TDM** Transportation Demand Management

**TMA** Transportation Management Area (Federal)

**TMA** Transportation Management Association (Local)

**TOD** Transit-Oriented Development **TPAC** Transportation Policy Alternatives Committee (Regional)

**TPR** Transportation Planning Rule (State)

**TRILOC** TriMet Local Funds

**TriMet** Tri-County Metropolitan Transportation District

**TSM** Transportation System Management

**TSMO** Transportation System Management and

Operations (Metro Program)

**USDOT** United States Department of

Transportation

**VMT** Vehicle Miles Traveled

 $\textbf{WSDOT} \ \textbf{Washington} \ \textbf{State} \ \textbf{Department} \ \textbf{of}$ 

Transportation

YOE Year of Expenditure (dollars)

Current Approved Project list with Approved Amendments



LEAD A	AGENCY	Amtı						
PROJEC	T NAME	AMT	RAK CASCADES PASSENGER RA	IL OPERATION 2	2015-2018			
Proje	ect IDs		Projec	t Description			Project Type	
ODOT KEY	19633		tions and maintenance costs fo	ail service in	Other			
MTIP ID	70837	tne Por	tland Metro area					
RTP ID								
Ph	ase	Year	Fund Type	Federal	Minimum	Other	Total Amount	
				Amount	Local Match	Amount		
Other		2016	CMAQ - State	\$8,588,799	\$983,026	\$0	\$9,571,825	
			FY 15-18 Totals	\$8,588,799	\$983,026	\$0	\$9,571,825	
	Estimated Project Cost (YOE\$)				\$983,026	\$0	\$9,571,825	

LEAD /	AGENCY	Beav	erton						
PROJEC	CT NAME	Cresc	Crescent Connection: Cedar Hills Blvd Lombard						
Proje	ect IDs		Projec	t Description			Project Type		
ODOT KEY	18173	Bike ar	nd Pedestrian Facilities		Bike				
MTIP ID	70601								
RTP ID									
Ph	nase	Year	Fund Type	Federal	Minimum	Other	Total Amount		
				Amount	Local Match	Amount			
Purchase rig	ght of way	2015	State STP (L240)	\$441,619	\$50,545	\$0	\$492,164		
Constructio	n	2015	OTHER	\$0	\$0	\$2,162,837	\$2,162,837		
Constructio	n	2015	State STP (L240)	\$160,763	\$18,400	\$0	\$179,163		
	FY 15-18 Totals \$602,382 \$68,945 \$2,162,837						\$2,834,164		
			Prior Years' Totals	\$597,618	\$68,400	\$0	\$666,018		
	Estimated Project Cost (YOE\$) \$1,200,000 \$137,345 \$2,162,837								

LEAD /	AGENCY	Beav	erton				
PROJEC	CT NAME	OR21	0: SW Scholls Ferry Rd to SW F	Iall ITS			
Proje	ect IDs		Projec	t Description			Project Type
ODOT KEY	21121	Throug	gh this project the city of Beave	Transportation			
MTIP ID	71018						System
RTP ID							Management Operations
Ph	nase	Year	Fund Type	Federal	Minimum	Other	Total Amount
				Amount	Local Match	Amount	
Preliminary	engineering	2017	STP - Urban	\$134,595	\$15,405	\$0	\$150,000
Other		2017	STP - Urban	\$310,466	\$35,534	\$0	\$346,000
Constructio	n	2018	STP - Urban	\$305,082	\$34,918	\$0	\$340,000
FY 15-18 Totals				\$750,143	\$85,857	\$0	\$836,000
					-		
		Е	Stimated Project Cost (YOE\$)	\$750,143	\$85,857	\$0	\$836,000

Monday, August 07, 2017 Page 1 of 104

Current Approved Project list with Approved Amendments



LEAD A	AGENCY	Clack	camas County						
PROJEC	CT NAME	Clack	Clackamas County Regional Freight ITS Project						
Proje	ect IDs		Projec	t Description			Project Type		
ODOT KEY	18001	Improves the reliability of the regional freight system by reducing freight vehicle							
MTIP ID	70478	delay ir	n known congested areas thoug	h a variety of IT	S system enhai	ncements.	bridge		
RTP ID									
Ph	nase	Year	Fund Type	Federal	Minimum	Other	Total Amount		
				Amount	Local Match	Amount			
Preliminary	engineering	2017	STP - Urban	\$311,542	\$35,657	\$0	\$347,199		
Constructio	n	2018	STP - Urban	\$1,524,620	\$174,500	\$0	\$1,699,120		
			FY 15-18 Totals	\$1,836,162	\$210,157	\$0	\$2,046,319		
			Prior Years' Totals	\$183,838	\$21,041	\$0	\$204,879		
	Estimated Project Cost (YOE\$) \$2,020,000 \$231,198 \$0								

LEAD AGENCY Clackamas			camas County					
PROJEC	CT NAME	Jenni	ngs Ave: OR 99E to Oatfield Rd					
Proje	ect IDs		Projec	t Description			Project Type	
ODOT KEY	19276		The project will construct curb tight sidewalks and bike lanes along Jennings A				Pedestrian	
MTIP ID	70674	betwee	en OR 99E (McLoughlin Blvd) an	d Oatfield Rd.				
RTP ID								
Pł	nase	Year	Fund Type	Federal	Minimum	Other	Total Amount	
				Amount	Local Match	Amount		
Preliminary	engineering	2017	STP - Urban	\$583,245	\$66,755	\$0	\$650,000	
Purchase rig	ght of way	2018	STP - Urban	\$403,785	\$46,215	\$0	\$450,000	
Constructio	n	2018	STP - Urban	\$2,638,253	\$301,960	\$0	\$2,940,213	
FY 15-18 Totals			\$3,625,283	\$414,930	\$0	\$4,040,213		
	Estimated Project Cost (YOE\$)			\$3,625,283	\$414,930	\$0	\$4,040,213	

LEAD A	AGENCY	Clack	amas County					
PROJEC	T NAME	SE 12	SE 120th Ave Extension: S of SE Capps Rd.					
Proje	ect IDs		Projec	t Description			Project Type	
ODOT KEY	18414	Constr	uct new section of public road v	nd utilities	Roadway and			
MTIP ID	70633	7	bridge					
RTP ID		1						
Ph	ase	Year	Fund Type	Federal	Minimum	Other	Total Amount	
				Amount	Local Match	Amount		
Construction	n	2016	IOF (S600)	\$0	\$0	\$500,000	\$500,000	
			FY 15-18 Totals	\$0	\$0	\$500,000	\$500,000	
		E	stimated Project Cost (YOE\$)	\$0	\$0	\$500,000	\$500,000	

Monday, August 07, 2017 Page 2 of 104

Current Approved Project list with Approved Amendments



LEAD /	AGENCY	Clack	camas County				
PROJEC	T NAME	SE 12	2nd Ave & 132nd Avenue: Side	walk Connection	ons		
Proje	ect IDs		Projec	t Description			Project Type
ODOT KEY	17881	Add sid	dewalks	Pedestrian			
MTIP ID	70469						
RTP ID							
Ph	nase	Year	Fund Type	Federal	Minimum	Other	Total Amount
				Amount	Local Match	Amount	
Purchase rig	ght of way	2015	TAP Metro	\$233,298	\$26,702	\$0	\$260,000
Constructio	n	2015	STP - Urban	\$304,000	\$34,794	\$0	\$338,794
Constructio	n	2015	TAP Metro	\$10,695	\$1,224	\$0	\$11,919
Constructio	n	2015	TAP - State	\$219,014	\$25,067	\$0	\$244,081
	FY 15-18 Totals \$767,007 \$87,787 \$0						\$854,794
Prior Years' Totals				\$200,239	\$22,918	\$17,927	\$241,084
	Estimated Project Cost (YOE\$) \$967,246 \$110,705 \$17,927						

LEAD A	AGENCY	Clack	camas County					
PROJECT NAME Sunnyside Rd Adaptive Signal System								
Proje	ect IDs		Projec	t Description			Project Type	
ODOT KEY	18305	Design	adaptive traffic signal system a	and transit signa	al priority on Su	nnyside Rd.	Transportation	
MTIP ID	70645	1					System	
WITH 1D	70043	1					Management	
RTP ID							Operations	
Ph	nase	Year	Fund Type	Federal	Minimum	Other	Total Amount	
				Amount	Local Match	Amount		
Constructio	n	2017	STP - Urban	\$1,021,623	\$116,929	\$0	\$1,138,552	
			FY 15-18 Totals	\$1,021,623	\$116,929	\$0	\$1,138,552	
			Prior Years' Totals	\$227,507	\$26,039	\$0	\$253,546	
	Estimated Project Cost (YOE\$) \$1,249,130 \$142,968 \$0							

LEAD A	AGENCY	Clack	amas County							
PROJEC	T NAME	Sunri	Sunrise System: Industrial Area Freight Access							
Proje	ect IDs		Projec	t Description			Project Type			
ODOT KEY	19354	The pr	oject will construct a new two-l	ane state highv	vay to provide f	reight access	Roadway and			
MTIP ID	70681		the Clackamas Industrial Area and a multi-use path connecting to the I-205 bridge ulti-use path.							
RTP ID			and also parin							
Ph	ase	Year	Fund Type	Federal	Minimum	Other	Total Amount			
				Amount	Local Match	Amount				
Construction	n	2018	STP - Urban	\$8,267,000	\$946,195	\$0	\$9,213,195			
			FY 15-18 Totals	\$8,267,000	\$946,195	\$0	\$9,213,195			
		E	stimated Project Cost (YOE\$)	\$8,267,000	\$946,195	\$0	\$9,213,195			

Monday, August 07, 2017 Page 3 of 104

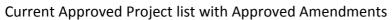
Current Approved Project list with Approved Amendments



LEAD AGENCY Clackamas County									
PROJEC	T NAME	Trolle	Trolley Trail Bridge: Gladstone to Oregon Cityâ€,						
Proje	ect IDs		Projec	t Description			Project Type		
ODOT KEY	19278		oject will study the feasibility o		Trail				
MTIP ID	70682	,	ley Bridge as an extension of the Trolley Trail a shared-use path for bicyclists pedestrians.						
RTP ID	10151								
Ph	iase	Year	Fund Type	Federal	Minimum	Other	Total Amount		
				Amount	Local Match	Amount			
Design option	on alternative	2017	STP - Urban	\$201,892	\$23,107	\$0	\$224,999		
	FY 15-18 Totals				\$23,107	\$0	\$224,999		
							-		
	Estimated Project Cost (YOE\$)				\$23,107	\$0	\$224,999		

LEAD /	AGENCY	Fore	st Grove					
PROJEC	CT NAME	B Stre	eet: 23rd Ave - Primrose Ln (Fo	rest Grove)				
Proje	ect IDs		Projec	t Description			Project Type	
ODOT KEY	16063	Install	sidewalks	Pedestrian				
MTIP ID	70580							
RTP ID								
Pł	nase	Year	Fund Type	Federal	Minimum	Other	Total Amount	
				Amount	Local Match	Amount		
Purchase rig	ght of way	2015	TAP - State	\$897	\$103	\$0	\$1,000	
Constructio	n	2015	OTHER	\$0	\$0	\$20,484	\$20,484	
Constructio	n	2015	TAP - State	\$258,665	\$29,605	\$0	\$288,270	
Constructio	n	2015	TAP Metro	\$35,000	\$4,006	\$0	\$39,006	
			FY 15-18 Totals	\$294,562	\$33,714	\$20,484	\$348,760	
			Prior Years' Totals	\$121,438	\$0	\$0	\$121,438	
	Estimated Project Cost (YOE\$) \$416,000 \$33,714 \$20,484							

Monday, August 07, 2017 Page 4 of 104





LEAD A	AGENCY	Fores	st Grove						
PROJEC	T NAME	OR8 a	OR8 at Quince St. (Forest Grove) Sec						
Proje	ect IDs			Project Type					
ODOT KEY	18003	This pr	oject will reduce freight vehicle	eck at an	Roadway and				
MTIP ID	70486		ction of two freight routes and rian crossing where currently no		strian safety by	adding a	bridge		
RTP ID	10780	-							
Ph	iase	Year	Fund Type	Federal	Minimum	Other	Total Amount		
				Amount	Local Match	Amount			
Preliminary	engineering	2015	STP - Urban	\$321,882	\$36,841	\$0	\$358,723		
Preliminary	engineering	2015	State STP (M240)	\$247,006	\$28,271	\$0	\$275,277		
Other		2015	STP - Urban	\$89,730	\$10,270	\$0	\$100,000		
Other		2015	State STP (M240)	\$291,374	\$33,349	\$0	\$324,723		
Purchase rig	ght of way	2016	STP - Urban	\$701,331	\$80,270	\$0	\$781,601		
Purchase rig	ght of way	2016	State STP (M240)	\$61,374	\$7,025	\$0	\$68,399		
Constructio	n	2016	State STP (M240)	\$1,741,628	\$199,337	\$0	\$1,940,965		
Construction		2016	OTHER	\$0	\$0	\$99,853	\$99,853		
FY 15-18 Totals			\$3,454,325	\$395,363	\$99,853	\$3,949,541			
Prior Years' Totals			\$199,058	\$22,783	\$0	\$221,841			
	·	E	stimated Project Cost (YOE\$)	\$3,653,383	\$418,146	\$99,853	\$4,171,382		

LEAD A	AGENCY	Gresh	am						
PROJEC	CT NAME	Clevela	Cleveland St: NE Stark to SE Powell						
Proje	ect IDs		Projec	t Description			Project Type		
ODOT KEY	14393	This pro	ject will reconstruct and stand	dardize 1.5 mile	s of Cleveland A	Avenue	Roadway and		
MTIP ID	70086	through	the Gresham Regional Center				bridge		
RTP ID									
Pł	nase	Year	Fund Type	Federal	Minimum	Other	Total Amount		
				Amount	Local Match	Amount			
Purchase rig	ght of way	2015	STP - Urban	\$157,028	\$17,973	\$0	\$175,001		
Constructio	n	2016	STP - Urban	\$563,014	\$64,439	\$770,546	\$1,397,999		
FY			FY 15-18 Totals	\$720,042	\$82,412	\$770,546	\$1,573,000		
			Prior Years' Totals	\$279,958	\$32,042	\$0	\$312,000		
	-	Es	stimated Project Cost (YOE\$)	\$1,000,000	\$114,454	\$770,546	\$1,885,000		

Monday, August 07, 2017 Page 5 of 104

Current Approved Project list with Approved Amendments



LEAD /	AGENCY	Gres	Gresham						
PROJEC	CT NAME	Divisi	Division Street Corridor Improvements (Gresham)						
Proje	ect IDs		Projec	t Description			Project Type		
ODOT KEY	16986	Compl	ete Street construction includes	s multi-use path	ı sidewalk and p	oedestrian	Trail		
MTIP ID	70542	crossin	gs.						
RTP ID									
Ph	nase	Year	Fund Type	Federal	Minimum	Other	Total Amount		
				Amount	Local Match	Amount			
Purchase rig	ght of way	2017	TCSP	\$211,020	\$24,152	\$14,828	\$250,000		
Constructio	n	2017	TCSP	\$460,600	\$52,718	\$347,282	\$860,600		
			FY 15-18 Totals	\$671,620	\$76,870	\$362,110	\$1,110,600		
			Prior Years' Totals	\$161,020	\$18,429	\$20,551	\$200,000		
		E	stimated Project Cost (YOE\$)	\$832,640	\$95,299	\$382,661	\$1,310,600		

LEAD /	AGENCY	Gres	ham				
PROJEC	CT NAME	East I	Metro Connections ITS				
Proje	ect IDs		Projec	t Description			Project Type
ODOT KEY	18306	Update	e traffic signal hardware and co	Transportation			
MTIP ID	70609	sign.					System Management
RTP ID							Operations
Ph	nase	Year	Fund Type	Federal Amount	Minimum Local Match	Other Amount	Total Amount
Preliminary	engineering	2015	NHS	\$118,595	\$13,574	\$0	\$132,169
Preliminary	engineering	2015	State STP (M240)	\$20,487	\$2,345	\$0	\$22,832
Preliminary	engineering	2015	CMAQ - State	\$179,460	\$20,540	\$0	\$200,000
Other		2018	State STP (M240)	\$56,379	\$6,453	\$0	\$62,832
Other		2018	NHS	\$10,918	\$1,250	\$0	\$12,168
Constructio	n	2018	State STP (M240)	\$264,161	\$30,234	\$0	\$294,395
Constructio	n	2018	CMAQ	\$200,000	\$22,891	\$0	\$222,891
Construction		2018	OTHER	\$0	\$0	\$127,714	\$127,714
			FY 15-18 Totals	\$850,000	\$97,287	\$127,714	\$1,075,001
	Estimated Project Cost (YOE\$) \$850,000 \$97,287 \$127,714						

Monday, August 07, 2017 Page 6 of 104

Current Approved Project list with Approved Amendments

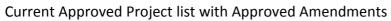


LEAD A	AGENCY	Gres	ham						
PROJEC	T NAME	Hood	Hood Ave Extension (Gresham)						
Proje	ect IDs		Projec	t Description			Project Type		
ODOT KEY	18724	Extend	Hood Ave to provide economic	development a	access		Roadway and		
MTIP ID	70640						bridge		
RTP ID									
Ph	nase	Year	Fund Type	Federal	Minimum	Other	Total Amount		
				Amount	Local Match	Amount			
Construction	n	2015	IOF (S600)	\$0	\$0	\$280,374	\$280,374		
			FY 15-18 Totals	\$0	\$0	\$280,374	\$280,374		
		E	stimated Project Cost (YOE\$)	\$0	\$0	\$280,374	\$280,374		

LEAD /	AGENCY	Gresh	nam						
PROJEC	CT NAME	NE Ka	NE Kane Drive at Kelly Creek Culvert						
Proje	ect IDs		Projec	t Description			Project Type		
ODOT KEY	19787	Remov	e existing temporary culvert. Ir	stall new culve	rt storm water	system and	Roadway and		
MTIP ID	70850	repair r mitigati	oadway. Work includes upstreation.	am restoration a	and downstrea	n pond	bridge		
RTP ID									
Ph	nase	Year	Fund Type	Federal Amount	Minimum Local Match	Other Amount	Total Amount		
Preliminary	engineering	2016	Emergency Relief	\$1,070,479	\$122,521	\$0	\$1,193,000		
Purchase rig	ght of way	2017	Emergency Relief	\$246,758	\$28,243	\$0	\$275,001		
Constructio	n	2018	Emergency Relief	\$3,864,671	\$442,329	\$0	\$4,307,000		
FY 15-18 Totals			\$5,181,908	\$593,093	\$0	\$5,775,001			
Estimated Project Cost (YOE\$)				\$5,181,908	\$593,093	\$0	\$5,775,001		

LEAD /	AGENCY	Gres	ham						
PROJEC	CT NAME	Sand	Sandy Blvd: NE 181st Ave to E Gresham City Limit						
Proje	ect IDs		Projec	t Description			Project Type		
ODOT KEY	19279		oject will construct multimodal	•		•	Roadway and		
MTIP ID	70684	along S	andy Boulevard between 181st	: Avenue and ea	st Gresham city	/ limits.	bridge		
RTP ID	10443								
Ph	nase	Year	Fund Type	Federal	Minimum	Other	Total Amount		
				Amount	Local Match	Amount			
Preliminary	engineering	2015	STP - Urban	\$596,350	\$68,255	\$0	\$664,605		
Purchase rig	ght of way	2018	STP - Urban	\$895,750	\$102,523	\$0	\$998,273		
Constructio	n	2018	STP - Urban	\$2,091,000	\$239,324	\$0	\$2,330,324		
FY 15-18 Total		FY 15-18 Totals	\$3,583,100	\$410,102	\$0	\$3,993,202			
						-			
	Estimated Project Cost (YOE\$)			\$3,583,100	\$410,102	\$0	\$3,993,202		

Monday, August 07, 2017 Page 7 of 104





LEAD AGENCY		Grest	Gresham						
PROJEC	T NAME	SE 19	SE 190th Dr: Pleasant View/Highland Willow Parkway						
Proje	ect IDs		Projec	t Description			Project Type		
ODOT KEY	15601	Project	to widen SE 190th Drive and p	rovide intersect	tion improveme	ents at	Roadway and		
MTIP ID	70048	Highlan	d and Pleasant View Drive.				bridge		
RTP ID									
Ph	nase	Year	Fund Type	Federal	Minimum	Other	Total Amount		
				Amount	Local Match	Amount			
Constructio	n	2015	LOCAL	\$0	\$0	\$867,706	\$867,706		
Constructio	n	2015	STP - Urban	\$442,973	\$50,700	\$0	\$493,673		
			FY 15-18 Totals	\$442,973	\$50,700	\$867,706	\$1,361,379		
			Prior Years' Totals	\$157,028	\$17,973	\$0	\$175,001		
		E	stimated Project Cost (YOE\$)	\$600,001	\$68,673	\$867,706	\$1,536,380		

LEAD /	AGENCY	Нарр	Happy Valley						
PROJEC	CT NAME	SE 12	SE 129th Avenue - Bike Lane and Sidewalk Project						
Proje	ect IDs		Projec	t Description			Project Type		
ODOT KEY	19280	The pr	oject will build a sidewalk and a	idd bike lanes a	long SE 129th A	venue.	Roadway and		
MTIP ID	70683						bridge		
RTP ID	10081								
Ph	nase	Year	Fund Type	Federal Amount	Minimum Local Match	Other Amount	Total Amount		
Preliminary	engineering	2016	TAP Metro	\$803,084	\$91,917	\$0	\$895,001		
Purchase rig	ght of way	2017	TAP Metro	\$89,730	\$10,270	\$0	\$100,000		
Constructio	n	2018	OTHER	\$0	\$0	\$339,901	\$339,901		
Constructio	n	2018	TAP Metro	\$474,104	\$54,263	\$0	\$528,367		
Construction 2018 STP - Urb			STP - Urban	\$1,738,727	\$199,005	\$0	\$1,937,732		
FY 15-18 Totals			\$3,105,645	\$355,455	\$339,901	\$3,801,001			
Estimated P			Stimated Project Cost (YOE\$)	\$3,105,645	\$355,455	\$339,901	\$3,801,001		

LEAD A	AGENCY	Hillsk	ooro					
PROJEC	T NAME	Hillsboro Bike and Ride (Orenco Station) 2011						
Proje	ect IDs		Projec	t Description			Project Type	
<b>ODOT KEY 17905</b> Bike 8			Ride at the MAX light-rail Oren	co Station in Hi	llsboro		Other	
MTIP ID	70467							
RTP ID								
Ph	iase	Year	Fund Type	Federal	Minimum	Other	Total Amount	
				Amount	Local Match	Amount		
Other		2015	State STP (M240)	\$80,000	\$9,156	\$0	\$89,156	
FY 15-18 Totals			FY 15-18 Totals	\$80,000	\$9,156	\$0	\$89,156	
		Е	Estimated Project Cost (YOE\$)	\$80,000	\$9,156	\$0	\$89,156	

Monday, August 07, 2017 Page 8 of 104

Current Approved Project list with Approved Amendments



LEAD A	AGENCY	Hills	ooro								
PROJEC	CT NAME	NW Huffman St and 253rd Ave (Hillsboro)									
Proje	ect IDs		Project Description								
ODOT KEY	19465		uct roadway on NW Huffman S	od Pkwy and	Roadway and						
MTIP ID	70812	on NW	253rd Ave to Meek Rd to Everg	reen Rd			bridge				
RTP ID											
Ph	nase	Year	Fund Type	Federal	Minimum	Other	Total Amount				
				Amount	Local Match	Amount					
Preliminary	engineering	2015	JTA	\$0	\$0	\$1,377,000	\$1,377,000				
Preliminary	engineering	2015	OTHER	\$0	\$0	\$243,000	\$243,000				
Purchase rig	ght of way	2016	JTA	\$0	\$0	\$3,816,500	\$3,816,500				
Purchase rig	ght of way	2016	OTHER	\$0	\$0	\$673,500	\$673,500				
Constructio	n	2017	OTHER	\$0	\$0	\$883,500	\$883,500				
Construction 2017 J			JTA	\$0	\$0	\$5,076,500	\$5,076,500				
FY 15-18 Totals				\$0	\$0	\$12,070,000	\$12,070,000				
		Е	stimated Project Cost (YOE\$)	\$0	\$0	\$12,070,000	\$12,070,000				

LEAD AGENCY		Hillsk	Hillsboro						
PROJEC	T NAME	Oak a	Oak and Baseline: S 1st â€" SE 10th (Hillsboro)						
Proje	ect IDs		Projec	t Description			Project Type		
ODOT KEY	18004		ak/Baseline road diet will enhar	, , ,	•	•	Pedestrian		
MTIP ID	70497		es reducing vehicle speeds possi to 2 lanes (on each street) and						
RTP ID		1	,		,				
Ph	ase	Year	Fund Type	Federal	Minimum	Other	Total Amount		
				Amount	Local Match	Amount			
Planning		2017	STP - Urban	\$500,000	\$57,227	\$0	\$557,227		
FY 15-18 Totals				\$500,000	\$57,227	\$0	\$557,227		
	·	-				_			
Estimated Project Cost				\$500,000	\$57,227	\$0	\$557,227		

Monday, August 07, 2017 Page 9 of 104





LEAD	AGENCY	King	City						
PROJEC	CT NAME	OR99W: SW Beef Bend Rd - SW Durham Rd							
Proje	Project IDs		Projec	t Description			Project Type		
ODOT KEY	18807	Install	sidewalk on the west side of OF		Pedestrian				
MTIP ID	70769	1							
RTP ID									
Pł	nase	Year	Fund Type	Federal	Minimum	Other	Total Amount		
				Amount	Local Match	Amount			
Preliminary	engineering	2015	OTHER	\$0	\$0	\$15,313	\$15,313		
Preliminary	engineering	2015	State STP (M240)	\$133,787	\$15,313	\$0	\$149,100		
Purchase rig	ght of way	2018	State STP (M240)	\$26,919	\$3,081	\$0	\$30,000		
Constructio	n	2018	OTHER	\$0	\$0	\$107,275	\$107,275		
Constructio	n	2018	State STP (M240)	\$753,133	\$86,199	\$0	\$839,332		
			FY 15-18 Totals	\$913,839	\$104,593	\$122,588	\$1,141,020		
	Estimated Project Cost (YOE\$) \$913,839 \$104,593 \$122,588								

LEAD /	AGENCY	Lake	Oswego						
PROJEC	T NAME	Boon	Boones Ferry Rd: Oakridge/Reese-Madrona St						
Proje	ect IDs			Project Type					
ODOT KEY	18809	Bicycle	e and pedestrian improvements		Bike				
MTIP ID	70770	1							
RTP ID									
Pł	nase	Year	Fund Type	Federal	Minimum	Other	Total Amount		
				Amount	Local Match	Amount			
Preliminary	engineering	2015	Equity Bonus (89.73%)	\$2,900,000	\$331,918	\$0	\$3,231,918		
Preliminary	engineering	2015	OTHER	\$0	\$0	\$1,418,082	\$1,418,082		
Purchase rig	ght of way	2016	State STP (M240)	\$1,100,000	\$125,900	\$0	\$1,225,900		
Purchase rig	ght of way	2016	OTHER	\$0	\$0	\$4,074,100	\$4,074,100		
Constructio	n	2017	OTHER	\$0	\$0	\$19,690,000	\$19,690,000		
FY 15-18 Totals			\$4,000,000	\$457,818	\$25,182,182	\$29,640,000			
	Estimated Project Cost (YOE\$)				\$457,818	\$25,182,182	\$29,640,000		

Monday, August 07, 2017 Page 10 of 104

Current Approved Project list with Approved Amendments



LEAD A	AGENCY	Metr	0							
PROJEC	T NAME	Corri	Corridor & Systems Planning							
Proje	ect IDs		Projec	t Description			Project Type			
ODOT KEY	19293		ors and Systems Planning Progr	•	_		System/corridor			
MTIP ID	70673		rs. Emphasizes the integration of all system needs functions desire		•		planning			
RTP ID		investn	envestment strategies.							
Ph	ase	Year	Fund Type	Federal Amount	Minimum Local Match	Other Amount	Total Amount			
Planning		2016	STP - Urban	\$507,427	\$58,077	\$0	\$565,504			
			FY 15-18 Totals	\$507,427	\$58,077	\$0	\$565,504			
					-					
Estimated Project Cost (YOE\$)				\$507,427	\$58,077	\$0	\$565,504			

LEAD A	AGENCY	Metr	0					
PROJEC	T NAME	Corridor & Systems Planning						
Proje	ect IDs		Projec	t Description			Project Type	
ODOT KEY	19294	Corrido	ors and Systems Planning Progr	am conducts pl	anning level wo	rk in	System/corridor	
MTIP ID	70673		rs. Emphasizes the integration of Il system needs functions desire		•		planning	
RTP ID		7 -	nent strategies.	•				
Ph	ase	Year	Fund Type	Federal	Minimum	Other	Total Amount	
				Amount	Local Match	Amount		
Planning		2017	STP - Urban	\$514,963	\$58,940	\$0	\$573,903	
FY 15-18 Totals				\$514,963	\$58,940	\$0	\$573,903	
	<u> </u>	<u>-</u>						
Estimated Project Cost (YOES				\$514,963	\$58,940	\$0	\$573,903	

LEAD AGENCY		Metr	·o						
PROJEC	T NAME	Corri	Corridor & Systems Planning						
Proje	ect IDs		Projec	t Description			Project Type		
ODOT KEY	19295	Corrido	ors and Systems Planning Progr	am conducts pl	anning level wo	ork in	System/corridor		
MTIP ID	70673		rs. Emphasizes the integration of system needs functions desire		-		planning		
RTP ID		investn	nent strategies.	•					
Ph	ase	Year	Fund Type	Federal	Minimum	Other	Total Amount		
				Amount	Local Match	Amount			
Planning		2018	STP - Urban	\$522,610	\$59,815	\$0	\$582,425		
			FY 15-18 Totals	\$522,610	\$59,815	\$0	\$582,425		
		_				<u> </u>			
Estimated Project Cost (YOE\$)				\$522,610	\$59,815	\$0	\$582,425		

Monday, August 07, 2017 Page 11 of 104

Current Approved Project list with Approved Amendments



LEAD A	AGENCY	Metr	·o							
PROJEC	T NAME	ECON	ECONOMIC VALUE ATLAS PLANNING STUDY (UPWP)							
Proje	ect IDs		Projec	t Description			Project Type			
ODOT KEY	19902		to develop a geographic picture	_	value economy	to provide	Other			
MTIP ID	70862	an ecor	economic lens to regional development.							
RTP ID										
Ph	ase	Year	Fund Type	Federal	Minimum	Other	Total Amount			
				Amount	Local Match	Amount				
Planning		2017	STP - Urban	\$325,000	\$37,198	\$27,111	\$389,309			
			FY 15-18 Totals	\$325,000	\$37,198	\$27,111	\$389,309			
Estimated Project Cost (YOE\$)				\$325,000	\$37,198	\$27,111	\$389,309			

LEAD A	AGENCY	Metr	·0						
PROJEC	T NAME	I-84 N	I-84 Multimodal Integrated Corridor Mgmt Project						
Proje	ect IDs		Projec	t Description			Project Type		
ODOT KEY	19529	Region	nal concept of transportation op	erations for I-8	4 from downto	wn Portland	Transportation		
MTIP ID	70818		passing over 45 square miles. W bus and bikes routes.	/ill include light	rail street car r	outes local	System Management		
RTP ID							Operations		
Ph	ase	Year	Fund Type	Federal	Minimum	Other	Total Amount		
				Amount	Local Match	Amount			
Planning		2015	MT20	\$191,680	\$47,920	\$0	\$239,600		
			FY 15-18 Totals	\$191,680	\$47,920	\$0	\$239,600		
		E	Estimated Project Cost (YOE\$)	\$191,680	\$47,920	\$0	\$239,600		

LEAD A	AGENCY	Metr	·O							
PROJEC	T NAME	Livab	Livable Streets Policy & Guidebook Update							
Proje	ect IDs		Projec	t Description			Project Type			
ODOT KEY	19843	Update	e and provide new design guida	Other						
MTIP ID	70855	suppor	ort achieving regional land use and transportation goals and policies.							
RTP ID		1								
Ph	nase	Year	Fund Type	Federal	Minimum	Other	Total Amount			
				Amount	Local Match	Amount				
Planning		2017	STP - Urban	\$250,000	\$28,614	\$0	\$278,614			
FY 15-18 Totals			\$250,000	\$28,614	\$0	\$278,614				
		<u> </u>								
		Е	stimated Project Cost (YOE\$)	\$250,000	\$28,614	\$0	\$278,614			

Monday, August 07, 2017 Page 12 of 104

Current Approved Project list with Approved Amendments



LEAD A	AGENCY	Metr	0						
PROJEC	T NAME	LO-Po	LO-Portland Trail: Tryon Cr - Elk Rock Tunnel						
Proje	Project IDs		Projec	t Description			Project Type		
ODOT KEY	17466	Study 1	o select a preferred trail alignn	Trail					
MTIP ID	70436								
RTP ID									
Ph	iase	Year	Fund Type	Federal Amount	Minimum Local Match	Other Amount	Total Amount		
Planning		2016	STP - Urban	\$100,000	\$11,445	\$0	\$111,445		
			FY 15-18 Totals	\$100,000	\$11,445	\$0	\$111,445		
Estimated Project Cost (YOE\$)				\$100,000	\$11,445	\$0	\$111,445		

LEAD A	AGENCY	Metr	0						
PROJEC	CT NAME	Metr	Metro Central Transfer Station: CNG Fueling						
Proje	ect IDs		Projec	t Description			Project Type		
ODOT KEY	19188	Constr	uct a Compressed Natural Gas f	ueling station t	o dispense ren	ewable	Other		
MTIP ID	70815	natural	gas						
RTP ID									
Ph	nase	Year	Fund Type	Federal	Minimum	Other	Total Amount		
				Amount	Local Match	Amount			
Other		2017	OTHER	\$0	\$0	\$860,143	\$860,143		
Other		2017	CMAQ - State	\$891,381	\$102,023	\$0	\$993,404		
FY 15-18 Tota				\$891,381	\$102,023	\$860,143	\$1,853,547		
		E	Estimated Project Cost (YOE\$)	\$891,381	\$102,023	\$860,143	\$1,853,547		

LEAD /	AGENCY	Metr	0						
PROJEC	T NAME	Metro	Metro Drive Less Connect Outreach Program (15-17)						
Proje	ect IDs		Projec	t Description			Project Type		
ODOT KEY	19551	Promo	te & encourage the use of carp	ools vanpools t	ransit bicycling	walking and	Transportation		
MTIP ID	70823	telewoi commu	rking. Continues existing carpoon	ol matching regi	onal vanpool se	ervices and	System Management		
RTP ID							Operations		
Ph	nase	Year	Fund Type	Federal	Minimum	Other	Total Amount		
				Amount	Local Match	Amount			
Other		2015	State STP (M240)	\$47,235	\$5,406	\$0	\$52,641		
Other		2015	State - STP (97.5%)	\$318,000	\$8,154	\$0	\$326,154		
Other		2015	State STBG (100%)	\$159,826	\$0	\$0	\$159,826		
			FY 15-18 Totals	\$525,061	\$13,560	\$0	\$538,621		
	Estimated Project Cost (YOE\$)				\$13,560	\$0	\$538,621		

Monday, August 07, 2017 Page 13 of 104

Current Approved Project list with Approved Amendments



LEAD A	AGENCY	Metr	0							
PROJEC	TNAME	Metr	Metropolitan Mobility Funding Preparedness							
Proje	ect IDs		Projec	t Description			Project Type			
ODOT KEY	18017		funds would be used to prepare		-	•	System/corridor			
MTIP ID	70496	_	g applications to more successfunctions to more successfunctions to more successfunctions to more successfunctions.			•	planning			
RTP ID		areas.								
Ph	ase	Year	Fund Type	Federal Amount	Minimum Local Match	Other Amount	Total Amount			
Other		2017	STP - Urban	\$1,000,000	\$114,454	\$0	\$1,114,454			
			FY 15-18 Totals	\$1,000,000	\$114,454	\$0	\$1,114,454			
	Estimated Project Cost (YOE\$)				\$114,454	\$0	\$1,114,454			

LEAD A	AGENCY	Metr	0							
PROJEC	T NAME	Portland Metro 5303 Funding 2017								
Proje	ect IDs		Projec	t Description			Project Type			
ODOT KEY	19801	5303 F	unding for the Portland Metro	Region for 2017	7		System/corridor			
MTIP ID	70853						planning			
RTP ID										
Ph	ase	Year	Fund Type	Federal	Minimum	Other	Total Amount			
				Amount	Local Match	Amount				
Other		2017	5303	\$568,191	\$65,032	\$0	\$633,223			
			FY 15-18 Totals	\$568,191	\$65,032	\$0	\$633,223			
		_								
		Е	stimated Project Cost (YOE\$)	\$568,191	\$65,032	\$0	\$633,223			

LEAD A	AGENCY	Metr	0						
PROJEC	CT NAME	Portland Metro Planning 2017							
Proje	Project IDs		Projec	t Description			Project Type		
ODOT KEY	19800	2017 P	Planning for Portland Metro are		Other				
MTIP ID	70854								
RTP ID									
Ph	nase	Year	Fund Type	Federal	Minimum	Other	Total Amount		
				Amount	Local Match	Amount			
Planning		2017	Metro Planning (Z450)	\$1,787,113	\$204,543	\$0	\$1,991,656		
			FY 15-18 Totals	\$1,787,113	\$204,543	\$0	\$1,991,656		
Estimated Project Cost (YOE\$				\$1,787,113	\$204,543	\$0	\$1,991,656		

Monday, August 07, 2017 Page 14 of 104

Current Approved Project list with Approved Amendments



LEAD A	AGENCY	Metr	0						
PROJEC	CT NAME	Portla	Portland Metro Planning SFY 2018						
Proje	ect IDs		Projec	t Description			Project Type		
ODOT KEY	20722	Portlar	ortland Metro MPO planning funds for Federal fiscal year 2017. Projects will be						
MTIP ID	71019								
RTP ID									
Ph	nase	Year	Fund Type	Federal	Minimum	Other	Total Amount		
				Amount	Local Match	Amount			
Planning		2017	5303	\$576,355	\$65,966	\$0	\$642,321		
Planning		2017	Metro PL (5303)	\$1,801,345	\$206,172	\$0	\$2,007,517		
Planning		2017	STP - Urban	\$1,208,234	\$138,288	\$0	\$1,346,522		
FY 15-18 Totals			\$3,585,934	\$410,426	\$0	\$3,996,360			
					4	4 -	4		
		E	stimated Project Cost (YOE\$)	\$3,585,934	\$410,426	\$0	\$3,996,360		

LEAD A	AGENCY	Metr	0							
PROJEC	CT NAME	Regio	Regional Freight Analysis and Project Development							
Proje	ect IDs		Projec	t Description			Project Type			
ODOT KEY	19296		a bucket that may fund various	•	•	nalysis tools	System/corridor			
MTIP ID	70695	and pro	pject strategies that support fre	ight movement	in the region.		planning			
RTP ID										
Ph	nase	Year	Fund Type	Federal	Minimum	Other	Total Amount			
				Amount	Local Match	Amount				
Planning		2017	STP - Urban	\$150,000	\$17,168	\$0	\$167,168			
			FY 15-18 Totals	\$150,000	\$17,168	\$0	\$167,168			
Estimated Project Cost (YOE\$)				\$150,000	\$17,168	\$0	\$167,168			

LEAD A	AGENCY	Metr	0					
PROJEC	T NAME	Regional ITS Architectural Update						
Proje	Project IDs		Projec	t Description			Project Type	
ODOT KEY	18314	Update	e Regional ITS Architecture to m	neet latest FHW	'A standards		Transportation	
MTIP ID	70651	†					System	
IVITIF ID	70031						Management	
RTP ID							Operations	
Ph	ase	Year	Fund Type	Federal	Minimum	Other	Total Amount	
				Amount	Local Match	Amount		
Planning		2015	STP - Urban	\$50,000	\$5,723	\$0	\$55,723	
			FY 15-18 Totals	\$50,000	\$5,723	\$0	\$55,723	
		E	stimated Project Cost (YOE\$)	\$50,000	\$5,723	\$0	\$55,723	

Monday, August 07, 2017 Page 15 of 104

Current Approved Project list with Approved Amendments



LEAD A	AGENCY	Metr	0						
PROJEC	T NAME	Regio	Regional Planning						
Proje	ect IDs		Projec	t Description			Project Type		
ODOT KEY	19281		PO Planning program contribut		•		System/corridor		
MTIP ID	70669	Metro	that are linked to regional polic	y making and ic	ocai pianning su	pport	planning		
RTP ID	11103								
Ph	ase	Year	Fund Type	Federal	Minimum	Other	Total Amount		
				Amount	Local Match	Amount			
Planning		2016	STP - Urban	\$1,173,042	\$134,260	\$0	\$1,307,302		
FY 15-18 Totals				\$1,173,042	\$134,260	\$0	\$1,307,302		
							_		
Estimated Project Cost (YOE\$)				\$1,173,042	\$134,260	\$0	\$1,307,302		

LEAD A	AGENCY	Metr	0						
PROJEC	T NAME	Regio	Regional Planning						
Proje	ect IDs		Projec	t Description			Project Type		
ODOT KEY	19282		PO Planning program contribut		_		System/corridor		
MTIP ID	70669	Metro	that are linked to regional polic	y making and lo	ocal planning su	pport	planning		
RTP ID	11103								
Ph	iase	Year	Fund Type	Federal	Minimum	Other	Total Amount		
				Amount	Local Match	Amount			
Planning		2017	STP - Urban	\$1,208,234	\$138,288	\$0	\$1,346,522		
FY 15-18 Totals			\$1,208,234	\$138,288	\$0	\$1,346,522			
Estim			stimated Project Cost (YOE\$)	\$1,208,234	\$138,288	\$0	\$1,346,522		

LEAD AGENCY		Metr	·o						
PROJEC	T NAME	Regio	Regional Planning 2015						
Proje	ect IDs		Projec	t Description			Project Type		
ODOT KEY	18008		's work to meet federally m				System/corridor		
MTIP ID	70490	_	zation activities. Among these r ortation Plan (RTP) and the Me	· · ·	<del>-</del>	_	planning		
RTP ID	11103	Prograi	m (MTIP)	•					
Ph	nase	Year	Fund Type	Federal	Minimum	Other	Total Amount		
				Amount	Local Match	Amount			
Planning		2015	STP - Urban	\$1,138,500	\$130,306	\$0	\$1,268,806		
			FY 15-18 Totals	\$1,138,500	\$130,306	\$0	\$1,268,806		
		<u>-</u>							
		Е	stimated Project Cost (YOE\$)	\$1,138,500	\$130,306	\$0	\$1,268,806		

Monday, August 07, 2017 Page 16 of 104

Current Approved Project list with Approved Amendments



LEAD A	AGENCY	Metr	0						
PROJEC	T NAME	Regio	Regional Travel Options Program						
Proje	ect IDs		Projec	t Description			Project Type		
ODOT KEY	19290		gional Travel Options (RTO) pro	•	•	help	Regional travel		
MTIP ID	70672	aiversii	y trip choices reduce pollution	and improve m	obility.		options		
RTP ID	11054								
Ph	ase	Year	Fund Type	Federal	Minimum	Other	Total Amount		
				Amount	Local Match	Amount			
Other		2016	STP - Urban	\$1,769,576	\$202,536	\$0	\$1,972,112		
FY 15-18 Totals				\$1,769,576	\$202,536	\$0	\$1,972,112		
							·		
Estimated Project Cost (YOE\$)				\$1,769,576	\$202,536	\$0	\$1,972,112		

LEAD A	AGENCY	Metr	0						
PROJEC	T NAME	Regio	Regional Travel Options Program						
Proje	ect IDs		Projec	t Description			Project Type		
ODOT KEY	19291		gional Travel Options (RTO) pro	-	_	help	Regional travel		
MTIP ID	70672	diversif	y trip choices reduce pollution	and improve m	obility.		options		
RTP ID	11054	1							
Ph	iase	Year	Fund Type	Federal	Minimum	Other	Total Amount		
				Amount	Local Match	Amount			
Other		2017	STP - Urban	\$1,752,348	\$200,564	\$0	\$1,952,912		
FY 15-18 Totals				\$1,752,348	\$200,564	\$0	\$1,952,912		
		_				<u> </u>			
Estimated Project Cost (YOE\$)			\$1,752,348	\$200,564	\$0	\$1,952,912			

LEAD /	AGENCY	Metr	Metro							
PROJEC	CT NAME	Regio	Regional Travel Options Program							
Proje	ect IDs		Projec	t Description			Project Type			
ODOT KEY	19292	The Re	egional Travel Options (RTO) pro	ogram impleme	nts strategies to	help	Regional travel			
MTIP ID	70672	diversif	fy trip choices reduce pollution	and improve m	obility.		options			
RTP ID	11054									
Ph	nase	Year	Fund Type	Federal	Minimum	Other	Total Amount			
				Amount	Local Match	Amount				
Other		2018	STP - Urban	\$2,370,740	\$271,342	\$0	\$2,642,082			
FY 15-18 Totals			\$2,370,740	\$271,342	\$0	\$2,642,082				
Estimated Project Cost (YOE\$)				\$2,370,740	\$271,342	\$0	\$2,642,082			

Monday, August 07, 2017 Page 17 of 104

Current Approved Project list with Approved Amendments



LEAD A	AGENCY	Metr	·o						
PROJEC	T NAME	Regio	Regional Travel Options Program 2015						
Proje	ect IDs		Projec	t Description			Project Type		
ODOT KEY	18014		the region's tool to manage co	_	•		Transportation		
MTIP ID	70494		nents transportation demand m parking to help employees cho	-	-	•	System Management		
RTP ID	11054			·	_		Operations		
Ph	nase	Year	Fund Type	Federal Amount	Minimum Local Match	Other Amount	Total Amount		
Other		2015	STP - Urban	\$1,735,120	\$198,592	\$0	\$1,933,712		
			FY 15-18 Totals	\$1,735,120	\$198,592	\$0	\$1,933,712		
Estimated Project Cost (YOE\$)				\$1,735,120	\$198,592	\$0	\$1,933,712		

LEAD A	AGENCY	Metr	0						
PROJEC	T NAME	Regio	Regional TSMO Program (2016)						
Proje	ect IDs		Projec	t Description			Project Type		
ODOT KEY	21039	Facilita	ate implementation of Regional	TSMO Plan; gra	nt coordination	n and	Transportation		
MTIP ID	71008	manag	ement; performance data devel	opment and tra	acking		System Management		
RTP ID							Operations		
Ph	nase	Year	Fund Type	Federal	Minimum	Other	Total Amount		
				Amount	Local Match	Amount			
Other		2016	STP - Urban	\$60,000	\$6,867	\$0	\$66,867		
FY 15-18 Totals				\$60,000	\$6,867	\$0	\$66,867		
	·	E	Estimated Project Cost (YOE\$)	\$60,000	\$6,867	\$0	\$66,867		

LEAD A	AGENCY	Metr	·o				
PROJEC	T NAME	Regio	onal TSMO Program (2017)				
Proje	ect IDs		Projec	t Description			Project Type
ODOT KEY	21038		ate implementation of Regional	. •		n and	Transportation
MTIP ID	71010	manag	ement; performance data devel	lopment and tra	acking		System Management
RTP ID							Operations
Ph	iase	Year	Fund Type	Federal	Minimum	Other	Total Amount
				Amount	Local Match	Amount	
Other		2017	STP - Urban	\$65,454	\$7,492	\$0	\$72,946
FY 15-18 Totals				\$65,454	\$7,492	\$0	\$72,946
	<u> </u>	_				<u> </u>	
	<u> </u>	E	stimated Project Cost (YOE\$)	\$65,454	\$7,492	\$0	\$72,946

Monday, August 07, 2017 Page 18 of 104

Current Approved Project list with Approved Amendments



LEAD A	AGENCY	Metr	0						
PROJEC	T NAME	Regio	Regional TSMO Program 2015						
Proje	ect IDs		Projec	t Description			Project Type		
ODOT KEY	18313	Facilita	ate implementation of Regional	TSMO Plan; gra	nt coordination	n and	Transportation		
MTIP ID	70650	manag	ement; performace data develo	pment and trac	cking.		System Management		
RTP ID							Operations		
Ph	iase	Year	Fund Type	Federal Amount	Minimum Local Match	Other Amount	Total Amount		
Other		2015	STP - Urban	\$60,000	\$6,867	\$0	\$66,867		
FY 15-18 Totals			\$60,000	\$6,867	\$0	\$66,867			
Estimated Project Cost				\$60,000	\$6,867	\$0	\$66,867		

LEAD /	AGENCY	Metr	0						
PROJEC	T NAME	Regio	Regional TSMO Program 2018						
Proje	ect IDs		Projec	t Description			Project Type		
ODOT KEY	21041	Facilita	ite implementation of Regional	TSMO Plan; gra	ınt coordinatior	n and	Transportation		
MTIP ID	71012	manag	ement; performance data deve	lopment and tra	acking		System Management		
RTP ID							Operations		
Ph	nase	Year	Fund Type	Federal	Minimum	Other	Total Amount		
				Amount	Local Match	Amount			
Other		2018	STP - Urban	\$65,564	\$7,504	\$0	\$73,068		
FY 15-18 Totals				\$65,564	\$7,504	\$0	\$73,068		
Estimated Project Cost (YOE\$)				\$65,564	\$7,504	\$0	\$73,068		

Monday, August 07, 2017 Page 19 of 104

Current Approved Project list with Approved Amendments



LEAD A	AGENCY	Metr	·o						
PROJEC	T NAME	Trans	Transportation System Management & Operations (TSMO) Program						
Proje	ect IDs		Projec	t Description			Project Type		
ODOT KEY	19288		ansportation System Managem	•	. ,		Transportation		
MTIP ID	70671		nates both the planning and impement and operations strategie		-		System Management		
RTP ID	11104	people	and goods.			•	Operations		
Ph	iase	Year	Fund Type	Federal	Minimum	Other	Total Amount		
				Amount	Local Match	Amount			
Other		2017	STP - Urban	\$966,929	\$110,669	\$0	\$1,077,598		
FY 15-18 Totals				\$966,929	\$110,669	\$0	\$1,077,598		
		Е	Estimated Project Cost (YOE\$)	\$966,929	\$110,669	\$0	\$1,077,598		

LEAD A	AGENCY	Metr	0						
PROJEC	T NAME	Trans	Transportation System Management & Operations (TSMO) Program						
Proje	ect IDs		Projec	t Description			Project Type		
ODOT KEY	19289	The Tra	ansportation System Managem	ent & Operatio	ns (TSMO) prog	ram	Transportation		
MTIP ID	70671		ates both the planning and impenent and operations strategie		•	•	System Management		
RTP ID	11104	_	and goods.			•	Operations		
Ph	iase	Year	Fund Type	Federal	Minimum	Other	Total Amount		
				Amount	Local Match	Amount			
Other		2018	STP - Urban	\$454,799	\$52,054	\$0	\$506,853		
FY 15-18 Totals				\$454,799	\$52,054	\$0	\$506,853		
Estimated Project Cost (YOE\$)				\$454,799	\$52,054	\$0	\$506,853		

LEAD A	AGENCY	Metro	)						
PROJEC	CT NAME	Vehicl	Vehicle Electrification						
Proje	ect IDs		Projec	t Description			Project Type		
ODOT KEY 18006 Onetime set aside of \$500000 for el			•			Other			
MTIP ID	70489		ment. Efforts will focus on sup ng outreach.	port of fleet pu	rchases and ed	ucation and			
RTP ID			anneang out each						
Ph	nase	Year	Fund Type	Federal	Minimum	Other	Total Amount		
				Amount	Local Match	Amount			
Planning		2016	STP - Urban	\$200,000	\$22,891	\$0	\$222,891		
Other		2017	CMAQ	\$300,000	\$34,336	\$0	\$334,336		
			FY 15-18 Totals	\$500,000	\$57,227	\$0	\$557,227		
				·					
		Es	stimated Project Cost (YOE\$)	\$500,000	\$57,227	\$0	\$557,227		

Monday, August 07, 2017 Page 20 of 104

Current Approved Project list with Approved Amendments



LEAD A	AGENCY	Metr	0					
PROJEC	CT NAME	Willamette Greenway Trail: Columbia Blvd Bridge						
Proje	ect IDs		Project Description					
ODOT KEY	18832	Constr	uct a bicycle and pedestrian bri	idge			Trail	
MTIP ID	70774							
RTP ID		1						
Ph	nase	Year	Fund Type	Federal	Minimum	Other	Total Amount	
				Amount	Local Match	Amount		
Preliminary	engineering	2016	State STP (M240)	\$448,650	\$51,350	\$0	\$500,000	
Purchase rig	ght of way	2018	OTHER	\$0	\$0	\$20,000	\$20,000	
Constructio	n	2018	State STP (M240)	\$1,131,861	\$129,547	\$830,973	\$2,092,381	
FY 15-18 Totals			\$1,580,511	\$180,897	\$850,973	\$2,612,381		
	Estimated Project Cost (YOE\$)			\$1,580,511	\$180,897	\$850,973	\$2,612,381	

LEAD A	AGENCY	Milw	aukie						
PROJEC	T NAME	17th	17th Avenue Multi-use Trail: SE Ochoco - SE McLoughlin						
Proje	ect IDs		Projec	t Description			Project Type		
ODOT KEY	18018	Trail or	n west side of SE 17th Avenue b	Trail					
MTIP ID	70479		ard and possibly on-street bike ls; the Trolley Trail and the Spr			ional multi-			
RTP ID				J					
Ph	nase	Year	Fund Type	Federal	Minimum	Other	Total Amount		
				Amount	Local Match	Amount			
Purchase rig	ght of way	2015	STP - Urban	\$143,568	\$16,432	\$0	\$160,000		
Constructio	n	2016	STP - Urban	\$2,635,046	\$301,593	\$0	\$2,936,639		
FY 15-18 Totals			\$2,778,614	\$318,025	\$0	\$3,096,639			
	-	-	Prior Years' Totals	\$1,245,384	\$142,540	\$0	\$1,387,924		
	-	E	stimated Project Cost (YOE\$)	\$4,023,998	\$460,565	\$0	\$4,484,563		

LEAD A	AGENCY	Mult	nomah County							
PROJEC	CT NAME	Arata	Arata Rd - 223rd - 238th (Fairview/Wood Village)							
Proje	ect IDs		Projec	t Description			Project Type			
ODOT KEY	18019	-	ves pedestrian and bike safety a	along Arata Roa	d with the addi	tion of	Pedestrian			
MTIP ID	70484	sidewa	lks lighting and landscaping.							
RTP ID	10387									
Ph	nase	Year	Fund Type	Federal	Minimum	Other	Total Amount			
				Amount	Local Match	Amount				
Purchase rig	ght of way	2015	OTHER - LOCAL	\$0	\$0	\$65,616	\$65,616			
Purchase rig	ght of way	2015	State STP (L240)	\$502,488	\$57,512	\$0	\$560,000			
Constructio	n	2017	State STP (L240)	\$636,727	\$72,876	\$0	\$709,603			
Constructio	n	2017	OTHER	\$0	\$0	\$1,839,010	\$1,839,010			
Construction		2017	CMAQ	\$1,869,000	\$213,915	\$0	\$2,082,915			
FY 15-18 Totals			\$3,008,215	\$344,303	\$1,904,626	\$5,257,144				
	Prior Years' Totals			\$760,785	\$87,075	\$652,140	\$1,500,000			
		Е	Stimated Project Cost (YOE\$)	\$3,769,000	\$431,378	\$2,556,766	\$6,757,144			

Monday, August 07, 2017 Page 21 of 104

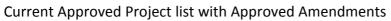
Current Approved Project list with Approved Amendments



LEAD /	AGENCY	Mult	nomah County						
PROJEC	CT NAME	Broad	Broadway Bridge - Willamette River						
Proje	ect IDs		Projec	ct Description			Project Type		
ODOT KEY	17410	Repair	Bridge #06757				Roadway and		
MTIP ID	70416						bridge		
RTP ID									
Ph	nase	Year	Fund Type	Federal	Minimum	Other	Total Amount		
				Amount	Local Match	Amount			
Other		2016	HBRR -85% ON/OFF	\$4,935,150	\$564,850	\$0	\$5,500,000		
Constructio	n	2016	State STP (L240)	\$260,217	\$29,783	\$0	\$290,000		
Constructio	n	2016	HBRR -85% ON/OFF	\$5,482,503	\$627,497	\$0	\$6,110,000		
			FY 15-18 Totals	\$10,677,870	\$1,222,130	\$0	\$11,900,000		
			Prior Years' Totals	\$1,435,680	\$164,320	\$0	\$1,600,000		
			stimated Project Cost (YOE\$)	\$12,113,550	\$1,386,450	\$0	\$13,500,000		

LEAD A	AGENCY	Mult	nomah County						
PROJEC	T NAME	Burns	Burnside St: Willamette River Br Painting & Rehabilitation						
Proje	ect IDs		Projec	ct Description			Project Type		
ODOT KEY	18383	Paint a	nd & rehab bridge #00511				Roadway and		
MTIP ID	70667						bridge		
RTP ID									
Ph	nase	Year	Fund Type	Federal	Minimum	Other	Total Amount		
				Amount	Local Match	Amount			
Purchase rig	ght of way	2015	State STP (M240)	\$560,812	\$64,187	\$0	\$624,999		
Other		2016	State STP (M240)	\$445,643	\$51,006	\$0	\$496,649		
Constructio	n	2016	State STP (M240)	\$21,859,440	\$2,501,911	\$0	\$24,361,351		
			FY 15-18 Totals	\$22,865,895	\$2,617,104	\$0	\$25,482,999		
			Prior Years' Totals	\$4,037,850	\$462,150	\$0	\$4,500,000		
		E	stimated Project Cost (YOE\$)	\$26,903,745	\$3,079,254	\$0	\$29,982,999		

Monday, August 07, 2017 Page 22 of 104





LEAD /	AGENCY	Mult	nomah County						
PROJEC	T NAME	Morrison Bridge Deck Lift Replacement							
Proje	ect IDs		Project Description						
ODOT KEY	19149	Replac	e Lift Deck bridge #08589	Roadway and					
MTIP ID	70822						bridge		
RTP ID									
Ph	nase	Year	Fund Type	Federal	Minimum	Other	<b>Total Amount</b>		
				Amount	Local Match	Amount			
Preliminary	engineering	2015	NHPP (Z001)	\$80,757	\$9,243	\$0	\$90,000		
Preliminary	engineering	2015	ACP0 - Advance CN	\$753,732	\$86,268	\$0	\$840,000		
Other		2016	NHPP (Z001)	\$257,647	\$29,489	\$32,864	\$320,000		
Constructio	n	2016	NHPP (Z001)	\$7,741,007	\$885,993	\$0	\$8,627,000		
Constructio	n	2016	OTHER	\$0	\$0	\$561,585	\$561,585		
FY 15-18 Totals			\$8,833,143	\$1,010,993	\$594,449	\$10,438,585			
	Estimated Project Cost (YOE\$)				\$1,010,993	\$594,449	\$10,438,585		

LEAD A	LEAD AGENCY		nomah County		Multnomah County							
PROJEC	CT NAME	NE 238th Dr: NE Halsey St - NE Glisan St										
Proje	Project IDs		Projec	t Description			Project Type					
ODOT KEY	18833	Multim	nodal roadway improvements	Roadway and								
MTIP ID	70775	1					bridge					
RTP ID												
Pł	nase	Year	Fund Type	Federal	Minimum	Other	Total Amount					
				Amount	Local Match	Amount						
Preliminary	engineering	2016	STP - Urban	\$1,000,000	\$114,454	\$0	\$1,114,454					
Purchase rig	ght of way	2017	State STP (M240)	\$669,449	\$76,621	\$891	\$746,961					
Constructio	n	2018	State STP (M240)	\$5,879,738	\$672,962	\$7,829	\$6,560,529					
FY 15-18 Totals		FY 15-18 Totals	\$7,549,187	\$864,037	\$8,720	\$8,421,944						
			stimated Project Cost (YOE\$)	\$7,549,187	\$864,037	\$8,720	\$8,421,944					

LEAD A	AGENCY	Mult	nomah County						
PROJEC	CT NAME	NE 24	NE 244th Ave Rail Crossing						
Project IDs			Projec	t Description			Project Type		
ODOT KEY	19043	Install	railroad automatic gate and pla	ce guardrail ard	ound the railroa	ad devices	Other		
MTIP ID	70699	1							
RTP ID		1							
Ph	nase	Year	Fund Type	Federal	Minimum	Other	Total Amount		
				Amount	Local Match	Amount			
Constructio	n	2015	STATE-GEN	\$0	\$0	\$60,000	\$60,000		
FY 15-18 Totals				\$0	\$0	\$60,000	\$60,000		
			Prior Years' Totals	\$0	\$0	\$350,000	\$350,000		
		E	stimated Project Cost (YOE\$)	\$0	\$0	\$410,000	\$410,000		

Monday, August 07, 2017 Page 23 of 104

Current Approved Project list with Approved Amendments



LEAD A	AGENCY	Mult	nomah County						
PROJEC	CT NAME	Sand	Sandy Blvd: NE 230th Ave - NE 238th Dr (Wood Village)						
Proje	ect IDs		Projec	t Description			Project Type		
ODOT KEY	18020	-	oject addresses the substandar				Roadway and		
MTIP ID	70485		existing freight access between ial lands and I-84 via Exit 16 at 2		oriented busin	esses and	bridge		
RTP ID									
Ph	nase	Year	Fund Type	Federal	Minimum	Other	Total Amount		
				Amount	Local Match	Amount			
Purchase rig	ght of way	2017	OTHER	\$0	\$0	\$575,000	\$575,000		
Constructio	n	2017	STP - Urban	\$501,297	\$57,376	\$0	\$558,673		
Constructio	n	2017	LOCAL	\$0	\$0	\$1,158,296	\$1,158,296		
			FY 15-18 Totals	\$501,297	\$57,376	\$1,733,296	\$2,291,969		
			Prior Years' Totals	\$157,702	\$18,050	\$0	\$175,752		
	-	Е	stimated Project Cost (YOE\$)	\$658,999	\$75,426	\$1,733,296	\$2,467,721		

LEAD A	AGENCY	Mult	nomah County						
PROJEC	T NAME	Stark	Stark St Beaver Creek Culvert						
Proje	ect IDs		Projec	t Description			Project Type		
ODOT KEY	14438	The pr	oject calls for the replacement	of 1 culvert alor	ng Beaver Creek	c Rd.	Roadway and		
MTIP ID	70096						bridge		
RTP ID									
Ph	nase	Year	Fund Type	Federal	Minimum	Other	Total Amount		
				Amount	Local Match	Amount			
Purchase rig	ght of way	2016	OTHER	\$0	\$0	\$100,000	\$100,000		
Constructio	n	2017	STP - Urban	\$811,567	\$92,887	\$0	\$904,454		
			FY 15-18 Totals	\$811,567	\$92,887	\$100,000	\$1,004,454		
	<u> </u>	Prior Years' Totals		\$188,433	\$21,567	\$10,000	\$220,000		
	-	Е	stimated Project Cost (YOE\$)	\$1,000,000	\$114,454	\$110,000	\$1,224,454		

LEAD A	AGENCY	ODO	Т						
PROJEC	CT NAME	2015	2015 Region 1 Curve Warning Sign Project						
Proje	ect IDs		Projec	t Description			Project Type		
ODOT KEY	19464	Install	enhanced curve warning signs				Roads and Bridges		
MTIP ID	70811								
RTP ID									
Ph	nase	Year	Fund Type	Federal	Minimum	Other	Total Amount		
				Amount	Local Match	Amount			
Preliminary	engineering	2015	TSP	\$162,047	\$0	\$0	\$162,047		
Constructio	n	2015	HSIP (100%)	\$556,790	\$0	\$0	\$556,790		
			FY 15-18 Totals	\$718,837	\$0	\$0	\$718,837		
		E	Estimated Project Cost (YOE\$)	\$718,837	\$0	\$0	\$718,837		

Monday, August 07, 2017 Page 24 of 104

Current Approved Project list with Approved Amendments




LEAD /	AGENCY	ODO	Т						
PROJEC	CT NAME	2016 Interstate Sign Replacement							
Proje	ect IDs		Project Description						
ODOT KEY	19201	FUNDI	NG TO REPLACE SIGNS ON INTE	RSTATE HWYS			Transportation		
MTIP ID	70821						System Management		
RTP ID							Operations		
Ph	nase	Year	Fund Type	Federal	Minimum	Other	Total Amount		
				Amount	Local Match	Amount			
Preliminary	engineering	2015	NHPP (Z001)	\$179,460	\$20,540	\$0	\$200,000		
Preliminary	engineering	2015	IM (L010)	\$737,760	\$62,240	\$0	\$800,000		
Constructio	n	2017	IM (L010)	\$230,069	\$19,409	\$0	\$249,478		
Constructio	n	2017	NHPP (92.22%)	\$3,319,921	\$280,080	\$0	\$3,600,001		
FY 15-18 Totals			\$4,467,210	\$382,269	\$0	\$4,849,479			
	Estimated Project Cost (YOE\$)				\$382,269	\$0	\$4,849,479		

LEAD A	AGENCY	ODO	T						
PROJEC	T NAME	2016	2016 Region 1 Curve Warning Signs						
Project IDs			Projec	t Description			Project Type		
ODOT KEY	19812 Install curve warning signs						Other		
MTIP ID	70863								
RTP ID									
Ph	nase	Year	Fund Type	Federal Amount	Minimum Local Match	Other Amount	Total Amount		
Preliminary	engineering	2016	HSIP (100%)	\$119,277	\$0	\$0	\$119,277		
Construction	n	2018	HSIP (100%)	\$795,178	\$0	\$0	\$795,178		
FY 15-18 Totals			\$914,455	\$0	\$0	\$914,455			
		E	Estimated Project Cost (YOE\$)	\$914,455	\$0	\$0	\$914,455		

LEAD A	AGENCY	ODO	ODOT							
PROJEC	CT NAME	2016 Region 1 Local Roads Signal Upgrades								
Proje	ect IDs		Projec	t Description			Project Type			
ODOT KEY	19528	Signal	safety enhancements and upgra	ades.			Transportation			
MTIP ID	70824	1					System			
WITTE ID	70024	1					Management			
RTP ID							Operations			
Ph	nase	Year	Fund Type	Federal	Minimum	Other	Total Amount			
				Amount	Local Match	Amount				
Preliminary	engineering	2015	HSIP	\$327,842	\$27,658	\$0	\$355,500			
Constructio	n	2016	HSIP	\$1,150,142	\$97,030	\$0	\$1,247,172			
FY 15-18 Totals			\$1,477,984	\$124,688	\$0	\$1,602,672				
						_				
	Estimated Project Cost (YOE\$)				\$124,688	\$0	\$1,602,672			

Monday, August 07, 2017 Page 25 of 104





LEAD /	AGENCY	ODO	Т						
PROJEC	CT NAME	FFO -	FFO - I-5: Interstate Bridge - Hassalo St						
Proje	ect IDs		Projec	t Description			Project Type		
ODOT KEY	17516	Pavem	ent preservation project				Roadway and		
MTIP ID	70445						bridge		
RTP ID									
Ph	nase	Year	Fund Type	Federal	Minimum	Other	Total Amount		
				Amount	Local Match	Amount			
Purchase rig	ght of way	2016	State STP - Interstate (92.22)	\$110,664	\$9,336	\$0	\$120,000		
Other		2017	State STP - Interstate (92.22)	\$431,893	\$36,436	\$0	\$468,329		
Constructio	n	2018	State STP - Interstate (92.22)	\$14,109,660	\$1,190,340	\$0	\$15,300,000		
Constructio	n	2018	NHPP (92.22%)	\$900,989	\$76,011	\$0	\$977,000		
FY 15-18 Totals			\$15,553,206	\$1,312,123	\$0	\$16,865,329			
			Prior Years' Totals	\$886,853	\$74,818	\$0	\$961,671		
		E	Estimated Project Cost (YOE\$)	\$16,440,059	\$1,386,941	\$0	\$17,827,000		

LEAD A	AGENCY	ODO	Т						
PROJEC	T NAME	FFO -	FFO - Sunrise Project - Industrial Way						
Proje	ect IDs		Projec	t Description			Project Type		
ODOT KEY	16602	Design	& acquire RW for extension of	Industrial Way	south to Lawnf	ield Rd	Roadway and		
MTIP ID	70455						bridge		
RTP ID									
Ph	iase	Year	Fund Type	Federal	Minimum	Other	Total Amount		
				Amount	Local Match	Amount			
Purchase rig	ght of way	2015	OTIA3	\$0	\$0	\$6,187	\$6,187		
			FY 15-18 Totals	\$0	\$0	\$6,187	\$6,187		
		-	Prior Years' Totals	\$0	\$0	\$709,187	\$709,187		
		Е	stimated Project Cost (YOE\$)	\$0	\$0	\$715,374	\$715,374		

LEAD A	AGENCY	ODO	Т						
PROJEC	TNAME	FFO C	FFO OR99W: Tualatin River Bridge #01417S Rehab						
Proje	ect IDs		Projec	t Description			Project Type		
ODOT KEY	17521	Rehab	Bridge #01417S				Roadway and		
MTIP ID	70472	1					bridge		
RTP ID		1							
Ph	ase	Year	Fund Type	Federal	Minimum	Other	Total Amount		
				Amount	Local Match	Amount			
Construction	n	2015	HBRR -85% ON/OFF	\$2,502,570	\$286,430	\$0	\$2,789,000		
FY 15-18 Totals				\$2,502,570	\$286,430	\$0	\$2,789,000		
	<u> </u>	_	Prior Years' Totals	\$301,493	\$34,507	\$0	\$336,000		
		E	stimated Project Cost (YOE\$)	\$2,804,063	\$320,937	\$0	\$3,125,000		

Monday, August 07, 2017 Page 26 of 104

Current Approved Project list with Approved Amendments



LEAD AGENCY		ODOT							
PROJEC	PROJECT NAME		Greater Portland TIM TEAM - TIM and TSMO						
Proje	ect IDs		Projec	t Description			Project Type		
ODOT KEY	20682		Develop & implement an Outreach/Education/Communication plan targeting the TSN						
MTIP ID	71013		der community elected officials ffic Incident Management (TIM	• ,	•				
RTP ID		7	Operations (TSMO) teams.						
Ph	Phase		Fund Type	Federal Amount	Minimum Local Match	Other Amount	Total Amount		
Other	Other		STBG - STATE	\$97,874	\$11,202	\$0	\$109,076		
			FY 15-18 Totals	\$97,874	\$11,202	\$0	\$109,076		
							`		
	Estimated Project Cost (YOE\$)				\$11,202	\$0	\$109,076		

LEAD AGENCY		ODO	Т						
PROJECT NAME		I-205	I-205 AT OR43						
Project IDs			Projec	t Description			Project Type		
ODOT KEY	20475	Design	for full illumination rebuild						
MTIP ID	71003	+							
RTP ID									
Ph	nase	Year	Fund Type	Federal	Minimum	Other	Total Amount		
				Amount	Local Match	Amount			
Preliminary	engineering	2017	STBG - STATE	\$128,353	\$14,691	\$0	\$143,044		
			FY 15-18 Totals	\$128,353	\$14,691	\$0	\$143,044		
		-							
		Е	stimated Project Cost (YOE\$)	\$128,353	\$14,691	\$0	\$143,044		

LEAD AGENCY		ODO.	Т							
PROJECT NAME		I-205	I-205 EXIT RAMPS AT SE DIVISION ST							
Proje	ect IDs		Projec	t Description			Project Type			
ODOT KEY	20480		improvements on NB and SB I-2	•			Roadway and			
MTIP ID	71006		cludes lane adjustments; ramp widening; safety islands; signal work; bridge umination; signing; and ADA improvements as necessary.							
RTP ID			, , , , , , , , , , , , , , , , , , ,							
Ph	nase	Year	Fund Type	Federal Amount	Minimum Local Match	Other Amount	Total Amount			
Preliminary	engineering	2017	HSIP (100%)	\$950,847	\$0	\$0	\$950,847			
			FY 15-18 Totals	\$950,847	\$0	\$0	\$950,847			
		Е	stimated Project Cost (YOE\$)	\$950,847	\$0	\$0	\$950,847			

Monday, August 07, 2017 Page 27 of 104

Current Approved Project list with Approved Amendments



LEAD AGENCY		ODOT							
PROJECT NAME		I-205	I-205 NB: MP13.3 - Sunnybrook Exit						
Proje	ect IDs		Projec	t Description			Project Type		
ODOT KEY	19721		northbound auxiliary lane from	Roadway and					
MTIP ID	70844	Sunnyb	unnybrook exit ramp. bridge						
RTP ID									
Ph	iase	Year	Fund Type	Federal	Minimum	Other	Total Amount		
				Amount	Local Match	Amount			
Preliminary	engineering	2016	JTA	\$0	\$0	\$500,000	\$500,000		
			FY 15-18 Totals	\$0	\$0	\$500,000	\$500,000		
		E	Estimated Project Cost (YOE\$)	\$0	\$0	\$500,000	\$500,000		

LEAD AGENCY		ODO	T							
PROJECT NAME		I-205	I-205 Pacific Hwy - Abernathy Bridge							
Proje	ect IDs		Projec	t Description			Project Type			
ODOT KEY	19204	1.5 inc	h Premix Polymer Concrete ove	erlay deck joint	and panel repai	r on bridges	Roadway and			
MTIP ID	70800		19735 09735A 09738 09738A. Inlet and manhole adjustments as needed. Replace mpacted ramp meter loops on Stafford 10th and OR42 with radar detection.							
RTP ID			·							
Ph	iase	Year	Fund Type	Federal	Minimum	Other	Total Amount			
				Amount	Local Match	Amount				
Preliminary	engineering	2015	State STP - Interstate (92.22)	\$131,060	\$11,057	\$0	\$142,117			
Preliminary	engineering	2015	Equity Bonus (92.22%)	\$625,200	\$52,744	\$0	\$677,944			
Purchase rig	ght of way	2017	State STP - Interstate (92.22)	\$4,611	\$389	\$0	\$5,000			
Construction	n	2017	NHPP (92.22%)	\$3,370,880	\$284,379	\$0	\$3,655,259			
Construction	n	2017	ACP0 (92.22%)	\$6,455,400	\$544,600	\$0	\$7,000,000			
FY 15-18 Totals			\$10,587,151	\$893,169	\$0	\$11,480,320				
	Estimated Project Cost (YOE\$)				\$893,169	\$0	\$11,480,320			

Monday, August 07, 2017 Page 28 of 104

Current Approved Project list with Approved Amendments



LEAD AGENCY		ODOT							
PROJECT NAME		I-205: Johnson Creek Blvd - Glenn Jackson Bridge							
Project IDs			Projec	t Description			Project Type		
ODOT KEY	18804	Constr	onstruct Auxiliary lanes on I-205 NB from I-84 EB to Killingsworth off-ramp &						
MTIP ID	70767						bridge		
RTP ID									
Ph	nase	Year	Fund Type	Federal	Minimum	Other	Total Amount		
				Amount	Local Match	Amount			
Preliminary	engineering	2015	State STP - Interstate (92.22)	\$1,003,972	\$84,699	\$0	\$1,088,671		
Preliminary	engineering	2015	IM (L020)	\$557,931	\$47,069	\$0	\$605,000		
Preliminary	engineering	2015	NHPP (92.22%)	\$540,416	\$45,591	\$0	\$586,007		
Purchase rig	ght of way	2017	NHPP (92.22%)	\$55,332	\$4,668	\$0	\$60,000		
Constructio	n	2017	NHPP (92.22%)	\$25,511,616	\$2,152,249	\$0	\$27,663,865		
Constructio	Construction		State STP - Interstate (92.22)	\$475,855	\$40,145	\$0	\$516,000		
FY 15-18 Totals				\$28,145,122	\$2,374,421	\$0	\$30,519,543		
					_				
		E	Estimated Project Cost (YOE\$)	\$28,145,122	\$2,374,421	\$0	\$30,519,543		

LEAD AGENCY		ODO	ODOT						
PROJECT NAME		I-205	I-205: Stafford Rd - OR99E						
Proje	ect IDs		Projec	t Description			Project Type		
ODOT KEY	19786		lanning activities to add a third lane in each direction between Stafford Road Roadwa						
MTIP ID	70859	and OR traffic.	and OR43 and a forth lane on the Abernethy Bridge to help separate through bridge traffic.						
RTP ID									
Ph	Phase		Fund Type	Federal Amount	Minimum Local Match	Other Amount	Total Amount		
Planning		2016	NHFP (Z460) 92.22%	\$2,305,500	\$194,500	\$0	\$2,500,000		
			FY 15-18 Totals	\$2,305,500	\$194,500	\$0	\$2,500,000		
		E	stimated Project Cost (YOE\$)	\$2,305,500	\$194,500	\$0	\$2,500,000		

LEAD AGENCY		ODOT							
PROJECT NAME		I-405	I-405 NB TO US26 WB OVER I-405 CONNECTION BRIDGE						
Proje	ect IDs		Projec	t Description			Project Type		
ODOT KEY	20482		verlay to seal the cracks and pr		l cover for the		Roadway and		
MTIP ID	70974	reintor	inforcement. Rail retrofit. Address leaking joints. bridge						
RTP ID		1							
Ph	ase	Year	Fund Type	Federal	Minimum	Other	Total Amount		
				Amount	Local Match	Amount			
Preliminary	engineering	2017	NHPP (Z001)	\$139,979	\$16,021	\$0	\$156,000		
			FY 15-18 Totals	\$139,979	\$16,021	\$0	\$156,000		
	Estimated Project Cost (YOE\$)				\$16,021	\$0	\$156,000		

Monday, August 07, 2017 Page 29 of 104

Current Approved Project list with Approved Amendments



LEAD /	LEAD AGENCY		Т						
PROJEC	CT NAME	I-405	I-405: FREMONT BRIDGE						
Proje	ect IDs		Projec	ct Description			Project Type		
ODOT KEY	19533	Replac	e modular joints and repair de	cks.			Roadway and		
MTIP ID	70836	1					bridge		
RTP ID									
Ph	nase	Year	Fund Type	Federal	Minimum	Other	Total Amount		
				Amount	Local Match	Amount			
Preliminary	engineering	2016	NHPP (92.22%)	\$1,890,510	\$159,490	\$0	\$2,050,000		
Constructio	n	2018	NHPP (92.22%)	\$17,660,130	\$1,489,870	\$0	\$19,150,000		
F			FY 15-18 Totals	\$19,550,640	\$1,649,360	\$0	\$21,200,000		
Estimated Project Cost (YOE\$)				\$19,550,640	\$1,649,360	\$0	\$21,200,000		

LEAD /	AGENCY	ODO.	Т						
PROJEC	CT NAME	I-5 &	I-5 & I-205 Shared Use Paths						
Proje	Project IDs		Projec	t Description			Project Type		
ODOT KEY 19265 Repave ADA drainage and address			e ADA drainage and address tre	e roots with str	ucture		Bike		
MTIP ID	70804	+							
RTP ID									
Pł	nase	Year	Fund Type	Federal Amount	Minimum Local Match	Other Amount	Total Amount		
Preliminary	engineering	2015	State STP (L240)	\$134,595	\$15,405	\$0	\$150,000		
Constructio	n	2018	State STP (M240)	\$533,894	\$61,107	\$0	\$595,001		
			FY 15-18 Totals	\$668,489	\$76,512	\$0	\$745,001		
				·			-		
		Е	stimated Project Cost (YOE\$)	\$668,489	\$76,512	\$0	\$745,001		

LEAD A	AGENCY	ODO	Т							
PROJEC	CT NAME	I-5 Br	I-5 Broadway/Weidler Interchange Improvements							
Proje	ect IDs		Projec	t Description			Project Type			
ODOT KEY	19071	Develo	p a project for future construct	ion funding			Roadway and			
MTIP ID	70784	-					bridge			
RTP ID										
Ph	nase	Year	Fund Type	Federal	Minimum	Other	Total Amount			
				Amount	Local Match	Amount				
Preliminary	engineering	2016	NHPP (92.22%)	\$2,305,500	\$194,500	\$0	\$2,500,000			
Preliminary	engineering	2016	ACP0 (92.22%)	\$1,500,000	\$126,545	\$0	\$1,626,545			
			FY 15-18 Totals	\$3,805,500	\$321,045	\$0	\$4,126,545			
						_				
		Е	stimated Project Cost (YOE\$)	\$3,805,500	\$321,045	\$0	\$4,126,545			

Monday, August 07, 2017 Page 30 of 104

Current Approved Project list with Approved Amendments



LEAD A	AGENCY	ODO	Т						
PROJEC	PROJECT NAME		I-5 SB: Broadway - Weidler Exit Ramp						
Proje	ect IDs		Projec	t Description			Project Type		
ODOT KEY	18262	Realig	nment of ramp intersection at B	roadway			Roadway and		
MTIP ID	70607	1					bridge		
RTP ID									
Pł	nase	Year	Fund Type	Federal	Minimum	Other	Total Amount		
				Amount	Local Match	Amount			
Purchase rig	ght of way	2015	State STP - Interstate (92.22)	\$36,888	\$3,112	\$0	\$40,000		
Other		2015	State STP (M240)	\$41,276	\$4,724	\$0	\$46,000		
Constructio	n	2015	State STP (M240)	\$1,579,944	\$180,832	\$0	\$1,760,776		
FY 15-18 Totals			\$1,658,108	\$188,668	\$0	\$1,846,776			
			Prior Years' Totals	\$441,355	\$39,415	\$0	\$480,770		
		Е	stimated Project Cost (YOE\$)	\$2,099,463	\$228,083	\$0	\$2,327,546		

LEAD /	AGENCY	ODO	Т						
PROJEC	CT NAME	I-5/O	I-5/OR217: BRIDGE DECK OVERLAYS						
Proje	ect IDs		Projec	t Description			Project Type		
<b>ODOT KEY 19535</b> Deck overlays bridges 18480 & 09519						Roadway and			
MTIP ID	70830						bridge		
RTP ID									
Ph	nase	Year	Fund Type	Federal Amount	Minimum Local Match	Other Amount	Total Amount		
Preliminary	engineering	2015	NHPP (Z001)	\$517,652	\$59,248	\$0	\$576,900		
Constructio	n	2016	NHPP (Z001)	\$2,358,104	\$269,896	\$0	\$2,628,000		
FY 15			FY 15-18 Totals	\$2,875,756	\$329,144	\$0	\$3,204,900		
		Е	stimated Project Cost (YOE\$)	\$2,875,756	\$329,144	\$0	\$3,204,900		

LEAD A	AGENCY	ODO	Т							
PROJEC	CT NAME	I-5: B	I-5: Bridge Deck Rehab (MP 301.00 to MP 302.00)							
Proje	ect IDs		Projec	t Description			Project Type			
ODOT KEY	18564	Deck overlay/joints/end panels - Bridge 08583					Roads and Bridges			
MTIP ID	70754	†								
RTP ID										
Ph	nase	Year	Fund Type	Federal	Minimum	Other	Total Amount			
				Amount	Local Match	Amount				
Preliminary	engineering	2015	NHPP (92.22%)	\$521,642	\$44,008	\$0	\$565,650			
Constructio	n	2017	NHPP (92.22%)	\$3,485,492	\$294,048	\$0	\$3,779,540			
			FY 15-18 Totals	\$4,007,134	\$338,056	\$0	\$4,345,190			
							_			
		E	stimated Project Cost (YOE\$)	\$4,007,134	\$338,056	\$0	\$4,345,190			

Monday, August 07, 2017 Page 31 of 104

Current Approved Project list with Approved Amendments



LEAD /	AGENCY	ODO	ODOT						
PROJEC	CT NAME	I-5: Interstate BR (NB) Trunnion Shaft Replacement							
Proje	ect IDs		Projec	t Description			Project Type		
ODOT KEY	19651	Replac	e trunnion shaft; bridge #0137	7A. ODOT is lead	d on project wi	th WSDOT	Roads and Bridges		
MTIP ID	70832	paying	50% of total.						
RTP ID									
Ph	nase	Year	Fund Type	Federal	Minimum	Other	Total Amount		
				Amount	Local Match	Amount			
Preliminary	engineering	2015	OTHER	\$0	\$0	\$1,284,000	\$1,284,000		
Preliminary	engineering	2015	NHPP (92.22%)	\$543,637	\$45,863	\$0	\$589,500		
Preliminary	engineering	2015	Redistribution 92.22%	\$640,468	\$54,032	\$0	\$694,500		
			FY 15-18 Totals	\$1,184,105	\$99,895	\$1,284,000	\$2,568,000		
Estimated Project Cost (YOE\$)			\$1,184,105	\$99,895	\$1,284,000	\$2,568,000			

LEAD A	AGENCY	ODO	Т						
PROJEC	CT NAME	I-5: N	I-5: MARQUAM BR ELECTRIC & LIGHTING SYSTEM REPLACE						
Proje	ect IDs		Projec	t Description			Project Type		
ODOT KEY	ODOT KEY 19652 Replace electrical & lighting system; bridge #08328					Roadway and			
MTIP ID	70833	1					bridge		
RTP ID									
Ph	nase	Year	Fund Type	Federal	Minimum	Other	Total Amount		
				Amount	Local Match	Amount			
Preliminary	engineering	2016	NHPP (92.22%)	\$224,602	\$18,948	\$0	\$243,550		
Constructio	n	2018	NHPP (Z001)	\$1,439,741	\$164,785	\$0	\$1,604,526		
FY 15-18 Totals			\$1,664,343	\$183,733	\$0	\$1,848,076			
	Estimated Project Cost (YOE				\$183,733	\$0	\$1,848,076		

LEAD A	AGENCY	ODO	Т						
PROJEC	PROJECT NAME		I-5: MP 303.27 - MP 308.63						
Proje	ect IDs		Projec	t Description			Project Type		
ODOT KEY	20430	Install	variable speed advisory signs o	n I-5 northboun	d and southboo	und from the	Roadway and		
MTIP ID	70972	Fremor	nt Bridge to Marine Drive				bridge		
RTP ID									
Ph	iase	Year	Fund Type	Federal	Minimum	Other	Total Amount		
				Amount	Local Match	Amount			
Preliminary	engineering	2017	HSIP (100%)	\$1,386,500	\$0	\$0	\$1,386,500		
FY 15-18 To			FY 15-18 Totals	\$1,386,500	\$0	\$0	\$1,386,500		
		-							
		E	stimated Project Cost (YOE\$)	\$1,386,500	\$0	\$0	\$1,386,500		

Monday, August 07, 2017 Page 32 of 104

Current Approved Project list with Approved Amendments



LEAD /	AGENCY	ODO	Т						
PROJEC	CT NAME	I-5: N	I-5: N Denver Ave NB Tunnel Illumination						
Proje	ect IDs		Projec	t Description			Project Type		
ODOT KEY	18760	Ilumina	ation upgrades	Roadway and					
MTIP ID	70759	+					bridge		
RTP ID									
Ph	nase	Year	Fund Type	Federal	Minimum	Other	Total Amount		
				Amount	Local Match	Amount			
Preliminary	engineering	2016	State STP (M240)	\$69,165	\$7,916	\$0	\$77,081		
Constructio	n	2018	State STP (M240)	\$226,861	\$25,965	\$0	\$252,826		
FY 15-18 Tota			FY 15-18 Totals	\$296,026	\$33,881	\$0	\$329,907		
Estimated Project Cost (YOI				\$296,026	\$33,881	\$0	\$329,907		

LEAD A	AGENCY	ODO	Т								
PROJEC	CT NAME	I-5: N	I-5: N Tigard Intchge - E Portland Fwy. Inchge Sec								
Proje	ect IDs		Projec	t Description			Project Type				
ODOT KEY	18836	Constr	ruct a SB auxiliary lane from Lov	5	Roadway and						
MTIP ID	70777						bridge				
RTP ID											
Ph	nase	Year	Fund Type	Federal Amount	Minimum Local Match	Other Amount	Total Amount				
Purchase rig	ght of way	2016	NHPP (92.22%)	\$30,500	\$2,573	\$0	\$33,073				
Preliminary	engineering	2016	NHPP (92.22%)	\$852,367	\$71,909	\$0	\$924,276				
Preliminary	engineering	2016	State STP - Interstate (92.22)	\$645,540	\$54,460	\$0	\$700,000				
Preliminary	engineering	2016	NHS (92.22%)	\$1,659,960	\$140,040	\$0	\$1,800,000				
Constructio	n	2017	NHPP (92.22%)	\$18,667,773	\$1,574,878	\$0	\$20,242,651				
Constructio	n	2017	State STP - Interstate (92.22)	\$5,192,175	\$438,030	\$0	\$5,630,205				
Construction		2017	State - STBG (92.22)	\$368,880	\$31,120	\$0	\$400,000				
FY 15-18 Totals			\$27,417,195	\$2,313,010	\$0	\$29,730,205					
		E	Estimated Project Cost (YOE\$)	\$27,417,195	\$2,313,010	\$0	\$29,730,205				

Monday, August 07, 2017 Page 33 of 104

Current Approved Project list with Approved Amendments



LEAD	AGENCY	ODO	Т						
PROJEC	CT NAME	I-84 A	I-84 AND I-205 BARRIER INSTALLATION						
Proje	Project IDs		Projec	t Description			Project Type		
ODOT KEY	19691	Install	median barriers on I-84 and I-2	Roadway and					
MTIP ID	70839						bridge		
RTP ID									
Ph	nase	Year	Fund Type	Federal	Minimum	Other	Total Amount		
				Amount	Local Match	Amount			
Preliminary	engineering	2016	ACP0 (92.22%)	\$553,320	\$46,680	\$0	\$600,000		
Preliminary	engineering	2016	HSIP (100%)	\$100,000	\$0	\$0	\$100,000		
Constructio	n	2016	ACP0 (92.22%)	\$4,611,000	\$389,000	\$0	\$5,000,000		
FY 15-18 Totals			\$5,264,320	\$435,680	\$0	\$5,700,000			
		E	Sstimated Project Cost (YOE\$)	\$5,264,320	\$435,680	\$0	\$5,700,000		

LEAD A	AGENCY	ODO	Т						
PROJEC	CT NAME	I-84 J	I-84 Jordan Rd - Multnomah Falls						
Proje	ect IDs		Projec	ct Description			Project Type		
ODOT KEY	18802	Pavem	ent preservation. Single lift inla	ау			Roadway and		
MTIP ID	70787						bridge		
RTP ID									
Ph	nase	Year	Fund Type	Federal	Minimum	Other	Total Amount		
				Amount	Local Match	Amount			
Constructio	n	2016	IM (L010)	\$12,121,397	\$1,022,603	\$0	\$13,144,000		
			FY 15-18 Totals	\$12,121,397	\$1,022,603	\$0	\$13,144,000		
	-	-	Prior Years' Totals	\$1,019,953	\$86,047	\$0	\$1,106,000		
		Е	stimated Project Cost (YOE\$)	\$13,141,350	\$1,108,650	\$0	\$14,250,000		

LEAD A	AGENCY	ODO	Т						
PROJEC	CT NAME	I-84/I-5: BANFIELD INTERCHANGE DECK OVERLAY & BRIDGE RAIL RETROFIT							
Proje	Project IDs		Projec	t Description			Project Type		
ODOT KEY	19531 Concrete deck overlay & bridge rail retrofit; br #08588A &						Roadway and		
MTIP ID	70835	-					bridge		
RTP ID									
Ph	nase	Year	Fund Type	Federal	Minimum	Other	Total Amount		
				Amount	Local Match	Amount			
Preliminary	engineering	2016	NHPP (92.22%)	\$1,018,109	\$85,891	\$0	\$1,104,000		
Constructio	n	2018	NHPP (92.22%)	\$6,939,555	\$585,445	\$0	\$7,525,000		
			FY 15-18 Totals	\$7,957,664	\$671,336	\$0	\$8,629,000		
		Е	stimated Project Cost (YOE\$)	\$7,957,664	\$671,336	\$0	\$8,629,000		

Monday, August 07, 2017 Page 34 of 104

Current Approved Project list with Approved Amendments



LEAD A	AGENCY	ODO	Т						
PROJEC	CT NAME	I-84: Graham Road Bridge Replacements							
Proje	Project IDs		Project Description						
ODOT KEY	19763	Replac	e bridges #07046 & 07046A	Roadway and					
MTIP ID	70858						bridge		
RTP ID									
Ph	nase	Year	Fund Type	Federal	Minimum	Other	Total Amount		
				Amount	Local Match	Amount			
Preliminary	engineering	2016	NHPP (92.22%)	\$2,766,600	\$233,400	\$0	\$3,000,000		
Preliminary	engineering	2016	JTA	\$0	\$0	\$400,000	\$400,000		
Constructio	n	2018	NHFP (Z460) 92.22%	\$6,824,280	\$575,720	\$0	\$7,400,000		
Constructio	n	2018	JTA	\$0	\$0	\$4,594,714	\$4,594,714		
FY 15-18 Totals			\$9,590,880	\$809,120	\$4,994,714	\$15,394,714			
	<u> </u>								
	Estimated Project Cost (YOE\$)				\$809,120	\$4,994,714	\$15,394,714		

LEAD A	AGENCY	ODO	Γ							
PROJEC	CT NAME	ITS Ne	ITS Network Equipment							
Proje	ect IDs		Projec	t Description			Project Type			
ODOT KEY	17458	Upgrad	les to Intelligent Transportation	n Systems (ITS)	network equipr	nent at	Transportation			
MTIP ID	70410	various	locations.				System			
IVIIII ID	70410						Management			
RTP ID							Operations			
Ph	nase	Year	Fund Type	Federal	Minimum	Other	Total Amount			
				Amount	Local Match	Amount				
Other		2016	CMAQ	\$60,000	\$6,867	\$0	\$66,867			
Other		2016	STP - Urban	\$5,000	\$572	\$0	\$5,572			
FY 1:			FY 15-18 Totals	\$65,000	\$7,439	\$0	\$72,439			
	-	E	stimated Project Cost (YOE\$)	\$65,000	\$7,439	\$0	\$72,439			

LEAD A	AGENCY	ODO	Т					
PROJEC	T NAME	MORRISON STREET: WILLAMETTE RIVER (MORRISON) BR						
Proje	ect IDs		Projec	t Description			Project Type	
ODOT KEY	20382		ve existing lead-based paint and		•			
MTIP ID	70959		t debris from bridge bearings; p ed river spans.	aint. Add a mai	ntenance acces	s catwalk for		
RTP ID			•					
Ph	iase	Year	Fund Type	Federal	Minimum	Other	Total Amount	
				Amount	Local Match	Amount		
Preliminary	engineering	2017	NHPP (Z001)	\$1,783,840	\$204,168	\$0	\$1,988,008	
FY 15			FY 15-18 Totals	\$1,783,840	\$204,168	\$0	\$1,988,008	
	<u> </u>	_				_		
	<u> </u>	E	Stimated Project Cost (YOE\$)	\$1,783,840	\$204,168	\$0	\$1,988,008	

Monday, August 07, 2017 Page 35 of 104

Current Approved Project list with Approved Amendments



LEAD AGENCY		ODO	Т						
PROJEC	TNAME	OR 2:	13 (82nd Ave): Sandy Blvd						
Proje	ect IDs		Projec	t Description			Project Type		
ODOT KEY	17707	-	ve Intersection Include Advance	Signal Head/Co	ountdown Ped :	Signals & Imp	Pedestrian		
MTIP ID	70560	Signing							
RTP ID									
Ph	ase	Year	Fund Type	Federal	Minimum	Other	Total Amount		
				Amount	Local Match	Amount			
Construction	n	2015	HSIP	\$698,056	\$58,890	\$0	\$756,946		
FY 15-18 Totals				\$698,056	\$58,890	\$0	\$756,946		
			Prior Years' Totals	\$375,335	\$31,665	\$0	\$407,000		
		E	stimated Project Cost (YOE\$)	\$1,073,391	\$90,555	\$0	\$1,163,946		

LEAD A	LEAD AGENCY		Т						
PROJEC	T NAME	OR 22	OR 213 (82nd Ave): SE Duke Street						
Proje	ect IDs		Projec	t Description			Project Type		
ODOT KEY	17708	•	ve Intersection Signal Upgrade/	Ped & Sidewalk	Improvements	/Install Bus	Roadway and		
MTIP ID	70561	Pull Ou	t				bridge		
RTP ID									
Ph	nase	Year	Fund Type	Federal	Minimum	Other	Total Amount		
				Amount	Local Match	Amount			
Purchase rig	ght of way	2015	HSIP	\$165,996	\$14,004	\$0	\$180,000		
Other		2015	HSIP	\$15,309	\$1,292	\$0	\$16,601		
Constructio	n	2015	HSIP	\$688,053	\$58,047	\$0	\$746,100		
Constructio	n	2015	BIKEWAYS	\$0	\$0	\$15,300	\$15,300		
			FY 15-18 Totals	\$869,358	\$73,343	\$15,300	\$958,001		
			Prior Years' Totals	\$248,994	\$21,006	\$0	\$270,000		
		Е	stimated Project Cost (YOE\$)	\$1,118,352	\$94,349	\$15,300	\$1,228,001		

LEAD AGENCY		ODO	Т							
PROJEC	T NAME	OR10	OR10: SW 103rd/SW Western Ave							
Proje	ect IDs		Projec	t Description			Project Type			
ODOT KEY	17706	Install	Traffic Separators/Ped Improve	ments/Square	Up Rt Turn Slip	Lanes	Pedestrian			
MTIP ID	70559									
RTP ID										
Ph	iase	Year	Fund Type	Federal	Minimum	Other	Total Amount			
				Amount	Local Match	Amount				
Constructio	n	2015	HSIP	\$383,755	\$32,375	\$0	\$416,130			
Constructio	n	2015	BIKEWAYS	\$12,870	\$0	\$0	\$12,870			
			FY 15-18 Totals	\$396,625	\$32,375	\$0	\$429,000			
		E	Estimated Project Cost (YOE\$)	\$396,625	\$32,375	\$0	\$429,000			

Monday, August 07, 2017 Page 36 of 104

Current Approved Project list with Approved Amendments



LEAD AGENCY		ODO	Т					
PROJEC	CT NAME	OR141 (SW Hall Blvd): Scholls Ferry Rd - Hemlock St						
Proje	ect IDs		Projec	t Description			Project Type	
ODOT KEY	19267	ADA Ra	amps		Pedestrian			
MTIP ID	70806							
RTP ID								
Pł	nase	Year	Fund Type	Federal	Minimum	Other	Total Amount	
				Amount	Local Match	Amount		
Preliminary	engineering	2015	State STP (M240)	\$278,163	\$31,837	\$0	\$310,000	
Purchase rig	ght of way	2017	State STP (M240)	\$134,595	\$15,405	\$0	\$150,000	
Constructio	n	2018	State STP (M240)	\$113,694	\$13,013	\$0	\$126,707	
FY 15-18 Totals			\$526,452	\$60,255	\$0	\$586,707		
		F	stimated Project Cost (YOE\$)	\$526,452	\$60,255	\$0	\$586,707	

LEAD /	AGENCY	ODO	Т						
PROJEC	CT NAME	OR212/214 Sunrise Corridor: 122nd Ave - 172nd Ave							
Proje	ect IDs		Projec	t Description			Project Type		
ODOT KEY	19719	19 Funding for RW protective purchases							
MTIP ID	70846	1					bridge		
RTP ID		1							
Ph	nase	Year	Fund Type	Federal	Minimum	Other	Total Amount		
				Amount	Local Match	Amount			
Preliminary	engineering	2016	JTA	\$0	\$0	\$5,000,000	\$5,000,000		
FY 15-18 Totals				\$0	\$0	\$5,000,000	\$5,000,000		
				•			_		
		E	Estimated Project Cost (YOE\$)	\$0	\$0	\$5,000,000	\$5,000,000		

LEAD A	AGENCY	ODO:	Т						
PROJEC	CT NAME	OR212: Rock Creek at Richey Rd							
Proje	ect IDs		Projec	t Description			Project Type		
ODOT KEY 19355 Repave roadway and upgrade ADA to				current standa	rds		Roadway and		
MTIP ID	70807	+					bridge		
RTP ID									
Ph	nase	Year	Fund Type	Federal	Minimum	Other	Total Amount		
				Amount	Local Match	Amount			
Preliminary	engineering	2016	NHS	\$448,650	\$51,350	\$0	\$500,000		
Preliminary	engineering	2016	NHPP (Z001)	\$280,855	\$32,145	\$0	\$313,000		
			FY 15-18 Totals	\$729,505	\$83,495	\$0	\$813,000		
		Е	Estimated Project Cost (YOE\$)				\$813,000		

Monday, August 07, 2017 Page 37 of 104

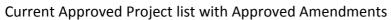
Current Approved Project list with Approved Amendments



LEAD /	AGENCY	ODO	Т					
PROJEC	CT NAME	OR212: SE Richey Rd - US26						
Proje	ect IDs		Projec	t Description			Project Type	
ODOT KEY	18772	Multi-l	ift paving of the highway in cor	ijunction with t	argeted deeper	pavement	Roadway and	
MTIP ID	70761	repairs					bridge	
RTP ID								
Ph	nase	Year	Fund Type	Federal	Minimum	Other	Total Amount	
				Amount	Local Match	Amount		
Preliminary	engineering	2015	NHS	\$241,374	\$27,626	\$0	\$269,000	
Preliminary	engineering	2015	NHPP (Z001)	\$496,656	\$56,845	\$0	\$553,501	
Purchase rig	ght of way	2018	NHPP (Z001)	\$143,568	\$16,432	\$0	\$160,000	
Constructio	n	2018	NHPP (Z001)	\$2,007,260	\$229,740	\$0	\$2,237,000	
FY 15-18 Totals			\$2,888,858	\$330,643	\$0	\$3,219,501		
		E	Estimated Project Cost (YOE\$)	\$2,888,858	\$330,643	\$0	\$3,219,501	

LEAD A	LEAD AGENCY		Т					
PROJEC	T NAME	OR212: UPRR Structure - Rock Creek						
Project IDs			Projec	t Description			Project Type	
ODOT KEY	19356	Pavem	ent Preservation	Roadway and				
MTIP ID	70808						bridge	
RTP ID								
Ph	nase	Year	Fund Type	Federal Amount	Minimum Local Match	Other Amount	Total Amount	
Preliminary	engineering	2016	NHPP (Z001)	\$672,975	\$77,025	\$0	\$750,000	
Preliminary	engineering	2016	NHS	\$131,006	\$14,994	\$0	\$146,000	
FY 15-18 Totals			\$803,981	\$92,019	\$0	\$896,000		
		E	Estimated Project Cost (YOE\$)	\$803,981	\$92,019	\$0	\$896,000	

Monday, August 07, 2017 Page 38 of 104





LEAD A	AGENCY	ODO	Т						
PROJEC	CT NAME	OR213 Operational Improvements							
Proje	ect IDs		Projec	t Description			Project Type		
ODOT KEY	18757		amps signal replacement audib	Roadway and					
MTIP ID	70756	tne inte	ersections of Foster Rd. Woodst	ock Bivd and Fi	avei St.		bridge		
RTP ID									
Ph	nase	Year	Fund Type	Federal	Minimum	Other	Total Amount		
				Amount	Local Match	Amount			
Preliminary	engineering	2015	State STP (M240)	\$945,754	\$108,246	\$0	\$1,054,000		
Purchase rig	ght of way	2016	ACP0 - Advance CN	\$315,330	\$36,091	\$0	\$351,421		
Purchase rig	ght of way	2016	Equity B (LZ2E)	\$24,025	\$2,750	\$0	\$26,775		
Purchase rig	ght of way	2016	State STP (M240)	\$199,025	\$22,779	\$0	\$221,804		
Other		2016	NHPP (Z001)	\$57,427	\$6,573	\$0	\$64,000		
Construction	n	2018	State STP (M240)	\$2,279,142	\$260,858	\$0	\$2,540,000		
FY 15-18 Totals				\$3,820,703	\$437,297	\$0	\$4,258,000		
		E	stimated Project Cost (YOE\$)	\$3,820,703	\$437,297	\$0	\$4,258,000		

LEAD A	AGENCY	ODO.	Т						
PROJEC	CT NAME	OR21	OR213: Intersection Improvements Couch - Division						
Proje	ect IDs		Projec	t Description			Project Type		
ODOT KEY	16150	Interse	ction/signal upgrade; access m	anagement; ins	tall median cur	bs on Stark	Roadway and		
MTIP ID	70380	and Wa	shington				bridge		
RTP ID									
Ph	nase	Year	Fund Type	Federal	Minimum	Other	Total Amount		
				Amount	Local Match	Amount			
Other		2015	HSIP	\$153,283	\$12,931	\$0	\$166,214		
Constructio	n	2015	HSIP	\$2,169,879	\$183,059	\$0	\$2,352,938		
Constructio	n	2015	State STP (M240)	\$2,291,976	\$262,327	\$5,500	\$2,559,803		
FY 15-18 Totals				\$4,615,138	\$458,317	\$5,500	\$5,078,955		
	Prior Years' Totals			\$2,490,287	\$224,427	\$0	\$2,714,714		
		Е	stimated Project Cost (YOE\$)	\$7,105,425	\$682,744	\$5,500	\$7,793,669		

Monday, August 07, 2017 Page 39 of 104

Current Approved Project list with Approved Amendments



LEAD A	AGENCY	ODO	Т					
PROJEC	CT NAME	OR213: King Rd - Mt Scott Creek Bridge and ADA Ramps						
Proje	ect IDs		Project Description					
ODOT KEY	19141	Constr	uct ADA Ramps	Pedestrian				
MTIP ID	70794							
RTP ID								
Ph	nase	Year	Fund Type	Federal	Minimum	Other	Total Amount	
				Amount	Local Match	Amount		
Purchase rig	ght of way	2015	State STP (M240)	\$476,466	\$54,534	\$0	\$531,000	
Preliminary	engineering	2015	BIKEWAYS	\$0	\$0	\$100,000	\$100,000	
Preliminary	engineering	2015	State STP (M240)	\$179,460	\$20,540	\$0	\$200,000	
Constructio	n	2016	State STP (M240)	\$538,380	\$61,620	\$0	\$600,000	
FY 15-18 Totals			\$1,194,306	\$136,694	\$100,000	\$1,431,000		
	-	Е	Stimated Project Cost (YOE\$)	\$1,194,306	\$136,694	\$100,000	\$1,431,000	

LEAD /	AGENCY	ODO	ODOT							
PROJEC	T NAME	OR21	OR213: SE Lindy St - SE King Rd							
Proje	ect IDs		Projec	t Description			Project Type			
ODOT KEY	18779	3R Pav	ement Preservation				Roadway and			
MTIP ID	70709						bridge			
RTP ID										
Ph	iase	Year	Fund Type	Federal	Minimum	Other	Total Amount			
				Amount	Local Match	Amount				
Purchase rig	ght of way	2016	BIKEWAYS	\$0	\$0	\$527,335	\$527,335			
Purchase rig	ght of way	2016	NHPP (Z001)	\$532,996	\$61,004	\$0	\$594,000			
Purchase rig	ght of way	2016	State STP (M240)	\$297,006	\$33,994	\$0	\$331,000			
Constructio	n	2017	BIKEWAYS	\$0	\$0	\$460,000	\$460,000			
Constructio	n	2017	NHPP (Z001)	\$2,018,414	\$231,017	\$0	\$2,249,431			
Constructio	n	2017	OTHER	\$0	\$0	\$28,500	\$28,500			
FY 15-18 Totals				\$2,848,416	\$326,015	\$1,015,835	\$4,190,266			
			Prior Years' Totals	\$666,759	\$76,314	\$0	\$743,073			
		Е	stimated Project Cost (YOE\$)	\$3,515,175	\$402,329	\$1,015,835	\$4,933,339			

Monday, August 07, 2017 Page 40 of 104

Current Approved Project list with Approved Amendments



LEAD A	AGENCY	ODO	Т							
PROJEC	T NAME	OR21	.7 at Greenburg Rd							
Proje	ect IDs		Projec	t Description			Project Type			
ODOT KEY	19905		op an ASCE 38-02 Quality Level				Roadway and			
MTIP ID	70861		designation 3D Quality level des GPR) or similar equipment and	-	_		bridge			
RTP ID		1	se in Mic							
Ph	iase	Year	Fund Type	Federal	Minimum	Other	Total Amount			
				Amount	Local Match	Amount				
Other		2016	HPSB (5L2E) 100%	\$41,431	\$0	\$0	\$41,431			
			FY 15-18 Totals	\$41,431	\$0	\$0	\$41,431			
Estimated Project Cost (YOE\$)				\$41,431	\$0	\$0	\$41,431			

LEAD /	AGENCY	ODO	Т						
PROJEC	CT NAME	OR21	OR217/OR224: Bridge Rail Retrofit						
Proje	ect IDs		Projec	t Description			Project Type		
ODOT KEY	<b>DOT KEY</b> 19918 Bridge rail retrofit bridges 16134 16143 09623						Roadway and		
MTIP ID	70867						bridge		
RTP ID									
Ph	nase	Year	Fund Type	Federal Amount	Minimum Local Match	Other Amount	Total Amount		
Preliminary	engineering	2017	State STP (M240)	\$291,623	\$33,378	\$0	\$325,001		
Constructio	n	2018	State STP (M240)	\$1,459,907	\$167,093	\$0	\$1,627,000		
FY 15-18 Totals			\$1,751,530	\$200,471	\$0	\$1,952,001			
							<u>-</u>		
		E	Estimated Project Cost (YOE\$)	\$1,751,530	\$200,471	\$0	\$1,952,001		

LEAD /	AGENCY	ODO:	Т					
PROJEC	CT NAME	OR217: SW Allen Blvd & SW Denny Rd Intrchgs						
Proje	Project IDs		Projec	t Description			Project Type	
ODOT KEY 18761 Illumination upgrades						Roadway and		
MTIP ID	70760	1					bridge	
RTP ID								
Ph	nase	Year	Fund Type	Federal	Minimum	Other	Total Amount	
				Amount	Local Match	Amount		
Preliminary	engineering	2015	State STP (M240)	\$43,070	\$4,930	\$0	\$48,000	
Constructio	n	2018	State STP (M240)	\$140,876	\$16,124	\$0	\$157,000	
FY 15-18 Totals				\$183,946	\$21,054	\$0	\$205,000	
	<u> </u>							
		Е	stimated Project Cost (YOE\$)	\$183,946	\$21,054	\$0	\$205,000	

Monday, August 07, 2017 Page 41 of 104

Current Approved Project list with Approved Amendments



LEAD /	AGENCY	ODO	Т					
PROJEC	CT NAME	OR219 at Laurel Midway and I-84 at Fairview Ramp						
Proje	ect IDs		Projec	t Description			Project Type	
ODOT KEY	20719	_	riction Surface Treatment (HFST	) application pi	lot project to re	educe the	Roadway and	
MTIP ID	71025	severity	1				bridge	
RTP ID								
Ph	nase	Year	Fund Type	Federal	Minimum	Other	Total Amount	
				Amount	Local Match	Amount		
Preliminary	engineering	2017	SEC 164 (100%)	\$5,000	\$0	\$0	\$5,000	
Constructio	n	2017	SEC 164 (100%)	\$167,000	\$0	\$0	\$167,000	
FY 15-18 Totals				\$172,000	\$0	\$0	\$172,000	
		E	stimated Project Cost (YOE\$)	\$172,000	\$0	\$0	\$172,000	

LEAD /	AGENCY	ODO	Т						
PROJEC	CT NAME	OR224 (Milwaukie Expressway): SE Rusk Rd - I-205							
Project IDs			Projec	t Description			Project Type		
ODOT KEY	19720	Add a	westbound lane and improve th	ne signals			Roads and Bridges		
MTIP ID	70845								
RTP ID									
Ph	nase	Year	Fund Type	Federal	Minimum	Other	Total Amount		
				Amount	Local Match	Amount			
Preliminary	engineering	2016	JTA	\$0	\$0	\$1,500,000	\$1,500,000		
			FY 15-18 Totals	\$0	\$0	\$1,500,000	\$1,500,000		
	<u> </u>	E	stimated Project Cost (YOE\$)	\$0	\$0	\$1,500,000	\$1,500,000		

LEAD A	AGENCY	ODO	Т					
PROJEC	T NAME	OR224/OR212 Corridor ITS						
Proje	ect IDs		Projec	t Description			Project Type	
ODOT KEY	19099	Design	ITS System	Transportation				
MTIP ID	70785						System Management Operations	
		Vasu	Fund Tune	Fadaval	N dispisas supp	Othor		
Pri	iase	Year	Fund Type	Federal Amount	Minimum Local Match	Other Amount	Total Amount	
Preliminary	engineering	2015	Equity B (LZ2E)	\$134,595	\$15,405	\$0	\$150,000	
Constructio	n	2017	ACP0 - Advance CN	\$628,110	\$71,890	\$0	\$700,000	
Constructio	n	2017	State STP (M240)	\$134,595	\$15,405	\$0	\$150,000	
FY 15-18 Totals			\$897,300	\$102,700	\$0	\$1,000,000		
	Estimated Project Cost (YOE\$)				\$102,700	\$0	\$1,000,000	

Monday, August 07, 2017 Page 42 of 104

Current Approved Project list with Approved Amendments



LEAD A	AGENCY	ODO	Т						
PROJEC	CT NAME	OR22	OR224: BRIDGE DECK OVERLAYS						
Proje	Project IDs		Projec	t Description			Project Type		
ODOT KEY	19534	Deck o	verlays bridges 09554 & 09719				Roadway and		
MTIP ID	70829						bridge		
RTP ID									
Ph	nase	Year	Fund Type	Federal Amount	Minimum Local Match	Other Amount	Total Amount		
Preliminary	engineering	2015	STATE-GEN	\$0	\$0	\$1,778	\$1,778		
			FY 15-18 Totals	\$0	\$0	\$1,778	\$1,778		
		E	stimated Project Cost (YOE\$)	\$0	\$0	\$1,778	\$1,778		

LEAD /	AGENCY	ODO.	Γ						
PROJEC	CT NAME	OR8 AT OR219 and SE 44TH Ave (Hillsboro)							
Proje	Project IDs		Projec	t Description			Project Type		
ODOT KEY	18791	System	atic safety improvements				Roadway and		
MTIP ID	70764						bridge		
RTP ID									
Ph	nase	Year	Fund Type	Federal	Minimum	Other	Total Amount		
				Amount	Local Match	Amount			
Preliminary	engineering	2016	HSIP	\$246,689	\$20,812	\$0	\$267,501		
Purchase rig	ght of way	2017	HSIP (100%)	\$11,500	\$0	\$0	\$11,500		
Constructio	n	2018	HSIP	\$934,189	\$78,811	\$0	\$1,013,000		
			FY 15-18 Totals	\$1,192,378	\$99,623	\$0	\$1,292,001		
				·					
		Е	stimated Project Cost (YOE\$)	\$1,192,378	\$99,623	\$0	\$1,292,001		

LEAD AGENCY		ODO	ODOT							
PROJEC	T NAME	OR8 Corridor Safety and Access to Transit								
Proje	ect IDs		Project Description							
ODOT KEY	18839	Improv	ve safety active transportation a	access and trans	sit operations		Pedestrian			
MTIP ID	70780									
RTP ID										
Ph	nase	Year	Fund Type	Federal	Minimum	Other	Total Amount			
				Amount	Local Match	Amount				
Preliminary	engineering	2016	State STP (M240)	\$289,648	\$33,152	\$0	\$322,800			
Purchase rig	ght of way	2017	State STP (M240)	\$206,379	\$23,621	\$0	\$230,000			
Constructio	n	2018	OTHER	\$0	\$0	\$230,000	\$230,000			
Constructio	n	2018	State STP (M240)	\$952,215	\$108,985	\$0	\$1,061,200			
FY 15-18 Totals			\$1,448,242	\$165,758	\$230,000	\$1,844,000				
		<u>'</u>		_			-			
		Е	Stimated Project Cost (YOE\$)	\$1,448,242	\$165,758	\$230,000	\$1,844,000			

Monday, August 07, 2017 Page 43 of 104

Current Approved Project list with Approved Amendments

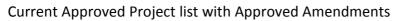


LEAD A	AGENCY	ODO	Т						
PROJEC	T NAME	OR8:	OR8: Minter Bridge Rd - SW 331st Ave SEC						
Proje	ect IDs		Projec	t Description			Project Type		
ODOT KEY	15044	Paving					Roadway and		
MTIP ID	70363						bridge		
RTP ID									
Ph	iase	Year	Fund Type	Federal	Minimum	Other	Total Amount		
				Amount	Local Match	Amount			
Other		2015	OTHER	\$0	\$0	\$375,000	\$375,000		
			FY 15-18 Totals	\$0	\$0	\$375,000	\$375,000		
			Prior Years' Totals	\$9,127,605	\$1,038,250	\$5,435,357	\$15,601,212		
		Е	Estimated Project Cost (YOE\$)	\$9,127,605	\$1,038,250	\$5,810,357	\$15,976,212		

LEAD /	AGENCY	ODO	Γ						
PROJEC	CT NAME	OR8: 9	OR8: SW 10TH - SW 110TH						
Proje	Project IDs		Projec	t Description			Project Type		
ODOT KEY	18794	System	atic safety improvements				Roadway and		
MTIP ID	70766						bridge		
RTP ID									
Ph	nase	Year	Fund Type	Federal	Minimum	Other	Total Amount		
				Amount	Local Match	Amount			
Preliminary	engineering	2016	HSIP (100%)	\$437,500	\$0	\$0	\$437,500		
Constructio	n	2018	State STP (M240)	\$333,796	\$38,204	\$0	\$372,000		
Constructio	n	2018	HSIP (100%)	\$1,053,100	\$0	\$0	\$1,053,100		
			FY 15-18 Totals	\$1,824,396	\$38,204	\$0	\$1,862,600		
				·					
		E:	stimated Project Cost (YOE\$)	\$1,824,396	\$38,204	\$0	\$1,862,600		

LEAD A	AGENCY	ODO	Т						
PROJEC	CT NAME	OR8:	OR8: SW 185TH Ave Sec						
Proje	ect IDs		Project Description						
ODOT KEY	17704	Install	traffic separators remove slip la	ne and rebuild	signal.		Roadway and		
MTIP ID	70474	1					bridge		
RTP ID									
Ph	nase	Year	Fund Type	Federal	Minimum	Other	Total Amount		
				Amount	Local Match	Amount			
Constructio	n	2015	HSIP	\$2,939,587	\$247,994	\$0	\$3,187,581		
Constructio	n	2015	OTHER	\$0	\$0	\$500,000	\$500,000		
Constructio	n	2015	STATE-GEN	\$0	\$0	\$6,000	\$6,000		
			FY 15-18 Totals	\$2,939,587	\$247,994	\$506,000	\$3,693,581		
			Prior Years' Totals	\$1,156,825	\$97,593	\$0	\$1,254,418		
		E	stimated Project Cost (YOE\$)	\$4,096,412	\$345,587	\$506,000	\$4,947,999		

Monday, August 07, 2017 Page 44 of 104





LEAD A	AGENCY	ODO:	Т				
PROJEC	T NAME	OR8:	SW Hocken Ave - SW Short St				
Proje	ect IDs			Project Type			
ODOT KEY	18758	Design	and construct streetscape safe	nts	Roadway and		
MTIP ID	70757						bridge
RTP ID							
Ph	iase	Year	Fund Type	Federal	Minimum	Other	Total Amount
				Amount	Local Match	Amount	
Preliminary	engineering	2015	STP - Urban	\$1,111,396	\$127,204	\$0	\$1,238,600
Preliminary	engineering	2015	State STP (M240)	\$119,382	\$13,664	\$0	\$133,046
Preliminary	engineering	2015	Equity B (LZ2E)	\$50,344	\$5,762	\$0	\$56,106
Preliminary	engineering	2015	Redistribution (Z030)	\$39,376	\$4,507	\$0	\$43,883
Preliminary	engineering	2015	NHS	\$25,452	\$2,913	\$0	\$28,365
Purchase rig	ght of way	2016	State STP (M240)	\$121,136	\$13,865	\$0	\$135,001
Purchase rig	ght of way	2016	STP - Urban	\$448,650	\$51,350	\$0	\$500,000
Construction	n	2018	STP - Urban	\$1,974,955	\$226,042	\$0	\$2,200,997
Construction	n	2018	OTHER - LOCAL	\$0	\$0	\$650,000	\$650,000
Construction		2018	State STP (M240)	\$595,807	\$68,193	\$0	\$664,000
FY 15-18 Total		FY 15-18 Totals	\$4,486,498	\$513,500	\$650,000	\$5,649,998	
		E	stimated Project Cost (YOE\$)	\$4,486,498	\$513,500	\$650,000	\$5,649,998

LEAD A	AGENCY	ODO	Т					
PROJEC	T NAME	OR99: WILLAMETTE RIVER (STEEL BRIDGE) LIFT SPAN						
Proje	ect IDs		Projec	t Description			Project Type	
ODOT KEY 19636 To pay ODOTs share of Railroad projection				ct on bridge 066		Roadway and		
MTIP ID	70831						bridge	
RTP ID								
Ph	iase	Year	Fund Type	Federal	Minimum	Other	Total Amount	
				Amount	Local Match	Amount		
Constructio	n	2015	STATE-GEN	\$0	\$0	\$3,211,580	\$3,211,580	
			FY 15-18 Totals	\$0	\$0	\$3,211,580	\$3,211,580	
				·			_	
		Е	stimated Project Cost (YOE\$)	\$0	\$0	\$3,211,580	\$3,211,580	

Monday, August 07, 2017 Page 45 of 104

Current Approved Project list with Approved Amendments



LEAD A	AGENCY	ODO	Т						
PROJEC	CT NAME	OR99	OR99E Railroad Tunnel Illumination and ITS						
Proje	ect IDs		Projec	t Description			Project Type		
ODOT KEY	18759	Ilumina	ation upgrades and queue warr	ning ITS.			Roadway and		
MTIP ID	70758	-					bridge		
RTP ID									
Ph	nase	Year	Fund Type	Federal	Minimum	Other	Total Amount		
				Amount	Local Match	Amount			
Preliminary	engineering	2016	State STP (M240)	\$406,477	\$46,523	\$0	\$453,000		
Constructio	n	2018	State STP (M240)	\$1,334,285	\$152,715	\$0	\$1,487,000		
·			FY 15-18 Totals	\$1,740,762	\$199,238	\$0	\$1,940,000		
	Estimated Project Cost (YOE\$			\$1,740,762	\$199,238	\$0	\$1,940,000		

LEAD A	AGENCY	ODO	Т						
PROJEC	CT NAME	OR99	OR99E: Crystal Springs Creek Bridge Replacement						
Proje	ect IDs		Projec	t Description			Project Type		
ODOT KEY	19442	Replac	e Bridge #02060				Roadway and		
MTIP ID	70810	-					bridge		
RTP ID									
Ph	nase	Year	Fund Type	Federal Amount	Minimum Local Match	Other Amount	Total Amount		
Preliminary	engineering	2015	NHPP (Z001)	\$36,769	\$4,208	\$0	\$40,977		
Preliminary	engineering	2015	Bridge Pgm (L1CE)	\$2,745	\$314	\$0	\$3,059		
			FY 15-18 Totals	\$39,514	\$4,522	\$0	\$44,036		
				•					
		E	Estimated Project Cost (YOE\$)	\$39,514	\$4,522	\$0	\$44,036		

LEAD /	AGENCY	ODO	Т					
PROJEC	CT NAME	OR99E: CLACKAMAS RIVER (MCLOUGHLIN) BRIDGE						
Proje	ect IDs		Projec	t Description			Project Type	
ODOT KEY	20472	Design	shelf ready plans to paint struc	cture.				
MTIP ID	71000							
RTP ID								
Ph	nase	Year	Fund Type	Federal	Minimum	Other	Total Amount	
				Amount	Local Match	Amount		
Preliminary	engineering	2017	NHPP (Z001)	\$224,325	\$25,675	\$0	\$250,000	
			FY 15-18 Totals	\$224,325	\$25,675	\$0	\$250,000	
		Е	stimated Project Cost (YOE\$)	\$224,325	\$25,675	\$0	\$250,000	

Monday, August 07, 2017 Page 46 of 104

Current Approved Project list with Approved Amendments



LEAD A	AGENCY	ODO	Т						
PROJEC	CT NAME	OR99	OR99E: Rockfall Mitigation MP12.62 - MP14.06						
Proje	ect IDs		Projec	t Description			Project Type		
ODOT KEY	18769	Rockfa	ll Mitigation				Roadway and		
MTIP ID	70801	1					bridge		
RTP ID									
Ph	nase	Year	Fund Type	Federal	Minimum	Other	Total Amount		
				Amount	Local Match	Amount			
Preliminary	engineering	2016	State STP (M240)	\$193,817	\$22,183	\$0	\$216,000		
Constructio	n	2018	State STP (M240)	\$1,501,183	\$171,817	\$0	\$1,673,000		
FY 15-18 Tota			FY 15-18 Totals	\$1,695,000	\$194,000	\$0	\$1,889,000		
					_				
		Е	stimated Project Cost (YOE\$)	\$1,695,000	\$194,000	\$0	\$1,889,000		

LEAD A	AGENCY	ODO	Т						
PROJEC	CT NAME	OR99	OR99E: SE Harold St - SE Harrison St						
Proje	ect IDs		Projec	t Description			Project Type		
ODOT KEY	18776	3R Pav	ement Preservation				Roadway and		
MTIP ID	70711						bridge		
RTP ID									
Ph	nase	Year	Fund Type	Federal	Minimum	Other	Total Amount		
				Amount	Local Match	Amount			
Purchase rig	ght of way	2016	NHPP (Z001)	\$137,287	\$15,713	\$0	\$153,000		
Other		2016	NHPP (Z001)	\$8,973	\$1,027	\$0	\$10,000		
Constructio	n	2016	NHPP (Z001)	\$8,131,333	\$930,667	\$0	\$9,062,000		
			FY 15-18 Totals	\$8,277,593	\$947,407	\$0	\$9,225,000		
Prior Years' Totals			\$1,274,134	\$145,831	\$0	\$1,419,965			
		Е	stimated Project Cost (YOE\$)	\$9,551,727	\$1,093,238	\$0	\$10,644,965		

LEAD /	LEAD AGENCY		Т							
PROJEC	CT NAME	OR99	OR99W SB Ramp to I-5 SB (Capital Hwy Intchg)							
Proje	ect IDs		Projec	t Description			Project Type			
ODOT KEY	20702	Preser	ve deck with structual overlay		Roadway and					
MTIP ID	71016						bridge			
RTP ID										
Ph	nase	Year	Fund Type	Federal	Minimum	Other	Total Amount			
				Amount	Local Match	Amount				
Preliminary	engineering	2017	NHPP (Z001)	\$35,892	\$4,108	\$0	\$40,000			
Constructio	n	2018	NHPP (Z001)	\$330,206	\$37,794	\$0	\$368,000			
			FY 15-18 Totals	\$366,098	\$41,902	\$0	\$408,000			
Estimated Project Cost (YOE\$)				\$366,098	\$41,902	\$0	\$408,000			

Monday, August 07, 2017 Page 47 of 104

Current Approved Project list with Approved Amendments



LEAD A	AGENCY	ODO	Т						
PROJEC	CT NAME	OR99W SW Naito Pkway - SW Huber St Phase 1							
Proje	ect IDs		Projec	t Description			Project Type		
ODOT KEY	20709	Implen	nent short and intermediate-te	rm safety impro	vements includ	ling	Roads and Bridges		
MTIP ID	71017	vegetat	tion						
RTP ID									
Pł	nase	Year	Fund Type	Federal	Minimum	Other	Total Amount		
				Amount	Local Match	Amount			
Preliminary	engineering	2017	STATE-GEN	\$0	\$0	\$31,937	\$31,937		
Constructio	n	2017	STATE-GEN	\$0	\$0	\$318,603	\$318,603		
			FY 15-18 Totals	\$0	\$0	\$350,540	\$350,540		
		E	stimated Project Cost (YOE\$)	\$0	\$0	\$350,540	\$350,540		

LEAD /	AGENCY	ODO	Т							
PROJEC	CT NAME	OR99	OR99W: CORRIDOR SAFETY AND ACCESS TO TRANSIT							
Proje	ect IDs		Projec	t Description			Project Type			
ODOT KEY	18838	Improv	ve safety active transportation a	access and trans	sit operations		Transit			
MTIP ID	70779									
RTP ID										
Ph	nase	Year	Fund Type	Federal	Minimum	Other	Total Amount			
				Amount	Local Match	Amount				
Purchase rig	ght of way	2017	State STP (M240)	\$132,221	\$15,133	\$0	\$147,354			
Preliminary	engineering	2017	State STP (M240)	\$620,509	\$71,020	\$0	\$691,529			
Constructio	n	2018	State STP (M240)	\$2,482,036	\$284,080	\$0	\$2,766,116			
FY 15-18 Totals			\$3,234,766	\$370,233	\$0	\$3,604,999				
		Е	Stimated Project Cost (YOE\$)	\$3,234,766	\$370,233	\$0	\$3,604,999			

LEAD /	AGENCY	ODO:	Т							
PROJEC	PROJECT NAME		OR99W: N Victory Blvd - N Argyle St (Portland)							
Proje	ect IDs		Projec	t Description			Project Type			
ODOT KEY	15190	Realign	n Denver Ave/N Schmeer Rd int	Roadway and						
MTIP ID	70370						bridge			
RTP ID										
Ph	nase	Year	Fund Type	Federal	Minimum	Other	Total Amount			
				Amount	Local Match	Amount				
Other		2016	STATE-GEN	\$0	\$0	\$245,000	\$245,000			
Constructio	n	2016	State STP (L240)	\$5,346,566	\$611,938	\$0	\$5,958,504			
Constructio	n	2016	STATE-GEN	\$0	\$0	\$1,000,000	\$1,000,000			
			FY 15-18 Totals	\$5,346,566	\$611,938	\$1,245,000	\$7,203,504			
	Prior Years'			\$2,126,602	\$243,399	\$26,000	\$2,396,001			
		E	stimated Project Cost (YOE\$)	\$7,473,168	\$855,337	\$1,271,000	\$9,599,505			

Monday, August 07, 2017 Page 48 of 104

Current Approved Project list with Approved Amendments



LEAD A	AGENCY	ODO	Т							
PROJEC	T NAME	Oregon Driver Removal Law (Move It) Signs								
Proje	ect IDs		Projec	t Description			Project Type			
ODOT KEY	19937	Install	Oregon Driver Removal Law (M	Other						
MTIP ID	70864									
RTP ID										
Ph	nase	Year	Fund Type	Federal Amount	Minimum Local Match	Other Amount	Total Amount			
Constructio	n	2016	SHRP2	\$30,000	\$0	\$0	\$30,000			
			FY 15-18 Totals	\$30,000	\$0	\$0	\$30,000			
		E	stimated Project Cost (YOE\$)	\$30,000	\$0	\$0	\$30,000			

LEAD /	AGENCY	ODO	Т						
PROJEC	CT NAME	REGIO	REGION 1 BIKE PED CROSSINGS						
Proje	ect IDs		Projec	t Description			Project Type		
ODOT KEY	20479		nd pedestrian improvements at		•	• •	Bike		
MTIP ID	71005	,	ghlin (OR-99E) and on Powell (L ation; crosswalks; tree trimming	•	•	•			
RTP ID		improv	ements.						
Ph	nase	Year	Fund Type	Federal Amount	Minimum Local Match	Other Amount	Total Amount		
Preliminary	engineering	2017	STBG - STATE	\$269,190	\$30,810	\$0	\$300,000		
Preliminary	engineering	2017	HSIP (100%)	\$281,600	\$0	\$0	\$281,600		
			FY 15-18 Totals	\$550,790	\$30,810	\$0	\$581,600		
		E	Estimated Project Cost (YOE\$)				\$581,600		

LEAD A	AGENCY	ODO:	Т					
PROJEC	CT NAME	Region 1 Bridge Screening Project						
Proje	ect IDs		Projec	t Description			Project Type	
ODOT KEY 21019 Installation of bridge protective scre				ning and bridge	rail repair/repl	acement	Roadway and	
MTIP ID	71023						bridge	
RTP ID								
Ph	nase	Year	Fund Type	Federal	Minimum	Other	Total Amount	
				Amount	Local Match	Amount		
Preliminary	engineering	2017	NHPP (Z001)	\$148,959	\$17,049	\$0	\$166,008	
Constructio	n	2018	NHPP (Z001)	\$2,444,958	\$279,836	\$0	\$2,724,794	
			FY 15-18 Totals	\$2,593,917	\$296,885	\$0	\$2,890,802	
		E	stimated Project Cost (YOE\$)	\$2,593,917	\$296,885	\$0	\$2,890,802	

Monday, August 07, 2017 Page 49 of 104

Current Approved Project list with Approved Amendments



LEAD /	AGENCY	ODO	Т						
PROJEC	CT NAME	Regio	Region 1 Mumble Strip Pilot Project						
Proje	Project IDs		Projec	t Description			Project Type		
ODOT KEY	19782	Add K1	19782 Region 1 Mumble Strip Pi	ilot Project with	\$75000 Sec 16	4 penalty	Roadway and		
MTIP ID	70852	funds f	rom K18502.				bridge		
RTP ID									
Ph	nase	Year	Fund Type	Federal	Minimum	Other	Total Amount		
				Amount	Local Match	Amount			
Preliminary	engineering	2016	HSIP (100%)	\$5,000	\$0	\$0	\$5,000		
Constructio	n	2016	HSIP (100%)	\$70,000	\$0	\$0	\$70,000		
			FY 15-18 Totals	\$75,000	\$0	\$0	\$75,000		
		E	stimated Project Cost (YOE\$)	\$75,000	\$0	\$0	\$75,000		

LEAD /	AGENCY	ODO:	Т							
PROJEC	CT NAME	Regio	Region 1 Rural Safety Improvements							
Proje	ect IDs		Projec	t Description			Project Type			
ODOT KEY 19502 Install delineators signing and rumbl			delineators signing and rumble	strips on rural	county roads.		Roadway and			
MTIP ID	70819						bridge			
RTP ID		Ī								
Ph	nase	Year	Fund Type	Federal Amount	Minimum Local Match	Other Amount	Total Amount			
Preliminary	engineering	2015	HSIP	\$377,034	\$31,808	\$0	\$408,842			
Constructio	n	2016	HSIP	\$1,267,630	\$106,942	\$0	\$1,374,572			
			FY 15-18 Totals	\$1,644,664	\$138,750	\$0	\$1,783,414			
		E	stimated Project Cost (YOE\$)	\$1,644,664	\$138,750	\$0	\$1,783,414			

LEAD A	AGENCY	ODO	Т					
PROJEC	T NAME	Regional ITS Communications Infrastructure (ODOT)						
Proje	ect IDs		Projec	t Description			Project Type	
ODOT KEY	18316	Compl	ete gaps and deficiencies ident	ified in the regi	on ITS commun	ications Plan	Transportation	
MTIP ID	70653	+					System	
IVITIF ID	70033						Management	
RTP ID							Operations	
Ph	ase	Year	Fund Type	Federal	Minimum	Other	Total Amount	
				Amount	Local Match	Amount		
Construction	n	2018	STP - Urban	\$530,000	\$60,661	\$0	\$590,661	
FY 15-18 Totals			\$530,000	\$60,661	\$0	\$590,661		
		E	Estimated Project Cost (YOE\$)	\$530,000	\$60,661	\$0	\$590,661	

Monday, August 07, 2017 Page 50 of 104

Current Approved Project list with Approved Amendments



LEAD /	AGENCY	ODO	Т						
PROJEC	CT NAME	SE 24	SE 242nd/Hogan: NE Burnside - E. Powell (Gresham)						
Proje	ect IDs		Projec	t Description			Project Type		
ODOT KEY	19120	Operat	cional improvements signal upg	rades bicycle ar	nd pedestrian ir	mprovements	Roadway and		
MTIP ID	70799						bridge		
RTP ID									
Ph	nase	Year	Fund Type	Federal	Minimum	Other	Total Amount		
				Amount	Local Match	Amount			
Preliminary	engineering	2015	Redistribution (Z030)	\$150,000	\$17,168	\$132,832	\$300,000		
Purchase rig	ght of way	2018	State STP (L240)	\$325,000	\$37,198	\$287,802	\$650,000		
Constructio	n	2018	State STP (L240)	\$1,025,001	\$117,316	\$1,407,683	\$2,550,000		
FY 15-18 To		FY 15-18 Totals	\$1,500,001	\$171,682	\$1,828,317	\$3,500,000			
		E	stimated Project Cost (YOE\$)	\$1,500,001	\$171,682	\$1,828,317	\$3,500,000		

LEAD A	AGENCY	ODO	Т						
PROJEC	CT NAME	Slides	Slides/Rockfalls - Rockfall Investigations						
Proje	ect IDs		Projec	t Description			Project Type		
ODOT KEY	17700	Investi	gate Rockfall Issues	Roadway and					
MTIP ID	70557	+					bridge		
RTP ID									
Ph	nase	Year	Fund Type	Federal	Minimum	Other	Total Amount		
				Amount	Local Match	Amount			
Preliminary	engineering	2015	State STP (M240)	\$89,730	\$10,270	\$0	\$100,000		
			FY 15-18 Totals	\$89,730	\$10,270	\$0	\$100,000		
		-				<u> </u>			
		E	Estimated Project Cost (YOE\$)	\$89,730	\$10,270	\$0	\$100,000		

LEAD /	AGENCY	ODO	Т				
PROJEC	CT NAME	SW MULTNOMAH BLVD OVER I-5					
Proje	ect IDs		Projec	t Description			Project Type
ODOT KEY	20484	Place a	structural overlay on the deck	; replace or rep	air leaking joint	s; and retrofit	Roadway and
MTIP ID	70976	the bri	dge rails to meet safety standar	ds.			bridge
RTP ID		1					
Ph	nase	Year	Fund Type	Federal	Minimum	Other	Total Amount
				Amount	Local Match	Amount	
Preliminary	engineering	2017	NHPP (Z001)	\$191,125	\$21,875	\$0	\$213,000
			FY 15-18 Totals	\$191,125	\$21,875	\$0	\$213,000
		E	stimated Project Cost (YOE\$)	\$191,125	\$21,875	\$0	\$213,000

Monday, August 07, 2017 Page 51 of 104

Current Approved Project list with Approved Amendments



LEAD A	AGENCY	ODO	Т						
PROJEC	T NAME	TTIP	TTIP Enhancement for Arterial Traveler Information						
Proje	ect IDs		Projec	t Description			Project Type		
ODOT KEY	17459	Update	e software and in field systems	for data transfe	er to TTIP.		Transportation		
MTIP ID	70411						System Management		
RTP ID							Operations		
Ph	nase	Year	Fund Type	Federal	Minimum	Other	Total Amount		
				Amount	Local Match	Amount			
Other		2016	CMAQ	\$287,000	\$32,848	\$0	\$319,848		
			FY 15-18 Totals	\$287,000	\$32,848	\$0	\$319,848		
		_							
Estimated Project Cost (YOE\$)				\$287,000	\$32,848	\$0	\$319,848		

LEAD A	AGENCY	ODO	T						
PROJEC	T NAME	US26	US26 - SE Cesar E Chavez Blvd - Wolf Dr						
Proje	ect IDs		Projec	t Description			Project Type		
ODOT KEY	18785	Systen	natic safety improvements inclu	ding signing sig	nals and stripin	g	Roadway and		
MTIP ID	70710						bridge		
RTP ID									
Ph	nase	Year	Fund Type	Federal	Minimum	Other	Total Amount		
				Amount	Local Match	Amount			
Constructio	n	2016	HSIP	\$993,209	\$83,791	\$0	\$1,077,000		
FY 15-18 Tota			FY 15-18 Totals	\$993,209	\$83,791	\$0	\$1,077,000		
			Prior Years' Totals	\$303,404	\$25,596	\$0	\$329,000		
		Е	Estimated Project Cost (YOE\$)	\$1,296,613	\$109,387	\$0	\$1,406,000		

LEAD A	AGENCY	ODO	Т						
PROJEC	T NAME	US26 (Powell Blvd) SE 20th - SE 34th							
Proje	ect IDs		Projec	t Description			Project Type		
ODOT KEY	18795	Crossw	alk signals RF Beacons striping	nation	Pedestrian				
MTIP ID	70713								
RTP ID									
Ph	iase	Year	Fund Type	Federal	Minimum	Other	<b>Total Amount</b>		
				Amount	Local Match	Amount			
Purchase rig	ght of way	2015	HSIP	\$368,880	\$31,120	\$0	\$400,000		
Preliminary	engineering	2015	HSIP (100%)	\$744,200	\$0	\$0	\$744,200		
Other		2017	HSIP (100%)	\$48,516	\$0	\$0	\$48,516		
Construction	n	2017	STATE-GEN	\$0	\$0	\$30,400	\$30,400		
Construction	n	2017	HSIP (100%)	\$2,841,941	\$0	\$0	\$2,841,941		
Construction 2017 State S			State STP (M240)	\$350,000	\$40,059	\$0	\$390,059		
FY 15-18 Totals			\$4,353,537	\$71,179	\$30,400	\$4,455,116			
		E	stimated Project Cost (YOE\$)	\$4,353,537	\$71,179	\$30,400	\$4,455,116		

Monday, August 07, 2017 Page 52 of 104

Current Approved Project list with Approved Amendments



LEAD /	AGENCY	ODO.	Т						
PROJEC	CT NAME	US26	US26 (Powell Blvd): SE 122nd Ave - 136th Ave						
Proje	ect IDs		Projec	ct Description			Project Type		
ODOT KEY	19690	Constr	uct sidewalks storm water facil	ane center	Active				
MTIP ID	70847		ne/median and 2x11-foot trave improvements are included.	l lanes. Mid-blo	ck pedestrian ci	rossings and	Transportation		
RTP ID			•						
Ph	nase	Year	Fund Type	Federal	Minimum	Other	Total Amount		
				Amount	Local Match	Amount			
Preliminary	engineering	2016	HSIP	\$2,766,600	\$233,400	\$0	\$3,000,000		
Purchase rig	ght of way	2017	HSIP	\$3,965,460	\$334,540	\$0	\$4,300,000		
Other		2018	Gen Bond Funds - State	\$200,000	\$0	\$0	\$200,000		
Constructio	n	2018	Gen Bond Funds - State	\$9,500,000	\$0	\$0	\$9,500,000		
Construction 2018 STP - Urban				\$3,000,000	\$343,363	\$0	\$3,343,363		
			FY 15-18 Totals	\$19,432,060	\$911,303	\$0	\$20,343,363		
		E	stimated Project Cost (YOE\$)	\$19,432,060	\$911,303	\$0	\$20,343,363		

LEAD A	AGENCY	ODO:	Т						
PROJEC	T NAME	US26	US26 ATMS/ITS						
Proje	ect IDs		Project Description						
ODOT KEY	19100	Design	ITS System	Transportation					
MTIP ID	70786						System		
	70700	<u> </u>					Management		
RTP ID					T		Operations		
Ph	iase	Year	Fund Type	Federal	Minimum	Other	Total Amount		
				Amount	Local Match	Amount			
Preliminary	engineering	2015	TIGER IV	\$200,000	\$0	\$0	\$200,000		
Preliminary	engineering	2015	STATE-GEN	\$1,237,225	\$0	\$0	\$1,237,225		
Preliminary	engineering	2015	OTHER	\$0	\$0	\$562,775	\$562,775		
Constructio	n	2016	TIGER IV	\$9,925,000	\$0	\$0	\$9,925,000		
Constructio	n	2016	ACP0 (92.22%)	\$2,245,557	\$189,443	\$0	\$2,435,000		
Constructio	n	2016	OTHER	\$0	\$0	\$937,225	\$937,225		
Constructio	n	2016	STATE-GEN	\$0	\$0	\$180,000	\$180,000		
Other 2017 NH			NHPP (92.22%)	\$59,943	\$5,057	\$0	\$65,000		
FY 15-18 Totals				\$13,667,725	\$194,500	\$1,680,000	\$15,542,225		
		E	stimated Project Cost (YOE\$)	\$13,667,725	\$194,500	\$1,680,000	\$15,542,225		

Monday, August 07, 2017 Page 53 of 104

Current Approved Project list with Approved Amendments



LEAD /	AGENCY	ODO	Т					
PROJEC	CT NAME	US26: Boring Road Bridge Overcrossing						
Proje	ect IDs		Projec	t Description			Project Type	
ODOT KEY	18583	Increas	se Vertical Clearance; Deck Ove	Roadway and				
MTIP ID	70817						bridge	
RTP ID								
Ph	nase	Year	Fund Type	Federal	Minimum	Other	Total Amount	
				Amount	Local Match	Amount		
Preliminary	engineering	2016	NHPP (Z001)	\$982,544	\$112,457	\$0	\$1,095,001	
Purchase rig	ght of way	2017	State STP (M240)	\$384,044	\$43,956	\$0	\$428,000	
Purchase rig	ght of way	2017	STBG - STATE	\$161,514	\$18,486	\$0	\$180,000	
Constructio	n	2018	State STP (M240)	\$4,208,337	\$481,663	\$0	\$4,690,000	
FY 15-18 Totals				\$5,736,439	\$656,562	\$0	\$6,393,001	
	Estimated Project Cost (YOE\$)				\$656,562	\$0	\$6,393,001	

LEAD A	AGENCY	ODO	Т					
PROJEC	T NAME	US26: Cornelius Pass Rd - NW 185th Ave						
Proje	ect IDs		Projec	ct Description			Project Type	
ODOT KEY	18806	Design	for adding a travel lane in eacl	n direction			Roadway and	
MTIP ID	70768						bridge	
RTP ID								
Ph	iase	Year	Fund Type	Federal	Minimum	Other	Total Amount	
				Amount	Local Match	Amount		
Purchase rig	ght of way	2015	State STP (M240)	\$225,222	\$25,778	\$0	\$251,000	
			FY 15-18 Totals	\$225,222	\$25,778	\$0	\$251,000	
	·	Prior Years' Totals \$17,836,378 \$2,041,453 \$15,139,6			\$15,139,63	\$35,017,470		
		Е	Stimated Project Cost (YOE\$)	\$18,061,600	\$2,067,231	\$15,139,639	\$35,268,470	

LEAD A	AGENCY	ODO:	Т						
PROJEC	T NAME	US26	US26: Ross Island Intchg NB Conn Deck Overlay						
Proje	ect IDs		Projec	t Description			Project Type		
ODOT KEY	18563	Deck o	verlay/joints Bridge 08194				Roadway and		
MTIP ID	70753						bridge		
RTP ID									
Ph	iase	Year	Fund Type	Federal	Minimum	Other	Total Amount		
				Amount	Local Match	Amount			
Construction	n	2016	NHPP (Z001)	\$953,830	\$109,170	\$0	\$1,063,000		
Construction	n	2016	STATE-GEN	\$0	\$0	\$11,000	\$11,000		
			FY 15-18 Totals	\$953,830	\$109,170	\$11,000	\$1,074,000		
	<u> </u>		Prior Years' Totals	\$209,699	\$24,001	\$0	\$233,700		
		E	stimated Project Cost (YOE\$)	\$1,163,529	\$133,171	\$11,000	\$1,307,700		

Monday, August 07, 2017 Page 54 of 104

Current Approved Project list with Approved Amendments



LEAD /	AGENCY	ODO.	Т							
PROJEC	CT NAME	US26	US26: SE Powell Blvd at 116th Ave							
Proje	ect IDs		Projec	t Description			Project Type			
ODOT KEY	17697	Signal	Upgrades				Transportation			
MTIP ID	70554	1					System			
WITTE ID	70554						Management			
RTP ID							Operations			
Ph	nase	Year	Fund Type	Federal	Minimum	Other	Total Amount			
				Amount	Local Match	Amount				
Constructio	n	2016	BIKEWAYS	\$0	\$0	\$50,000	\$50,000			
Constructio	n	2016	State STP (L240)	\$89,730	\$10,270	\$0	\$100,000			
			FY 15-18 Totals	\$89,730	\$10,270	\$50,000	\$150,000			
Prior Years'				\$0	\$0	\$80,000	\$80,000			
Estimated Project Cost (YOE\$) \$89,7					\$10,270	\$130,000	\$230,000			

LEAD /	AGENCY	ODO	Т					
PROJEC	CT NAME	US30: CORRIDOR (MP 9.08 TO 17.68)						
Proje	ect IDs		Projec	t Description			Project Type	
ODOT KEY 21128 Replace or repair culverts in critical or poor				poor condition	by open cut/co	over	Other	
MTIP ID	71024	replace	ement					
RTP ID								
Ph	nase	Year	Fund Type	Federal	Minimum	Other	Total Amount	
				Amount	Local Match	Amount		
Preliminary	engineering	2017	State STP (M240)	\$175,871	\$20,129	\$0	\$196,000	
FY 15-18 Totals			FY 15-18 Totals	\$175,871	\$20,129	\$0	\$196,000	
E			stimated Project Cost (YOE\$)	\$175,871	\$20,129	\$0	\$196,000	

LEAD /	AGENCY	ODO	Т					
PROJEC	T NAME	US30	US30: KITTRIDGE - ST JOHNS					
Proje	ect IDs		Projec	t Description			Project Type	
ODOT KEY	20208		e roadway; upgrade ADA ramps				Roadway and	
MTIP ID	70938	manage	ement; and address drainage as	s needed. Pave	Bridge Avenue.		bridge	
RTP ID		_						
Ph	iase	Year	Fund Type	Federal	Minimum	Other	Total Amount	
				Amount	Local Match	Amount		
Preliminary	engineering	2017	NHPP (Z001)	\$1,484,060	\$169,857	\$0	\$1,653,917	
FY 15-18 Totals			\$1,484,060	\$169,857	\$0	\$1,653,917		
Estimated			stimated Project Cost (YOE\$)	\$1,484,060	\$169,857	\$0	\$1,653,917	

Monday, August 07, 2017 Page 55 of 104

Current Approved Project list with Approved Amendments



LEAD /	AGENCY	ODO	ODOT								
PROJEC	T NAME	US30	US30: NW McNamee Rd - NW Bridge Ave								
Proje	ect IDs		Project Description								
ODOT KEY	18778	3R Pav	rement Preservation				Roadway and				
MTIP ID	70708						bridge				
RTP ID											
Ph	iase	Year	Fund Type	Federal	Minimum	Other	Total Amount				
				Amount	Local Match	Amount					
Purchase rig	ght of way	2015	State STP (M240)	\$121,136	\$13,865	\$0	\$135,001				
Purchase rig	ght of way	2015	NHPP (Z001)	\$26,919	\$3,081	\$0	\$30,000				
Other		2016	NHPP (Z001)	\$52,043	\$5,957	\$0	\$58,000				
Other		2016	State STP (M240)	\$55,862	\$6,394	\$0	\$62,256				
Constructio	n	2016	NHPP (Z001)	\$5,066,591	\$579,894	\$0	\$5,646,485				
Constructio	n	2016	OTHER	\$0	\$0	\$15,202	\$15,202				
Constructio	Construction		STATE-GEN	\$0	\$0	\$25,000	\$25,000				
			FY 15-18 Totals	\$5,322,551	\$609,191	\$40,202	\$5,971,944				
			Prior Years' Totals	\$589,024	\$67,417	\$0	\$656,441				
		E	stimated Project Cost (YOE\$)	\$5,911,575	\$676,608	\$40,202	\$6,628,385				

LEAD /	AGENCY	ODO	Т						
PROJEC	CT NAME	US30: SANDY RIVER (TROUTDALE) BRIDGE							
Proje	Project IDs		Projec	t Description			Project Type		
ODOT KEY	20703	Design	shelf ready plans to paint bridg	ge; replace side	walk and repair	foundation.	Roadway and		
MTIP ID	71007	-			bridge				
RTP ID		1							
Ph	nase	Year	Fund Type	Federal	Minimum	Other	Total Amount		
				Amount	Local Match	Amount			
Preliminary	engineering	2017	NHPP (Z001)	\$506,975	\$58,026	\$0	\$565,001		
FY 15-18 Totals			FY 15-18 Totals	\$506,975	\$58,026	\$0	\$565,001		
	-	Е	stimated Project Cost (YOE\$)	\$506,975	\$58,026	\$0	\$565,001		

LEAD /	AGENCY	ODO	ODOT						
PROJEC	CT NAME	US30BY (LOMBARD) SAFETY EXTENSION							
Proje	ect IDs		Projec	t Description			Project Type		
ODOT KEY	ODOT KEY 20413 Road diet between MP 3.50 and N W			lbur. Signal upg	rades at Fiske;	Woolsey;	Roadway and		
MTIP ID	70969		uqua; Wabash; Peninsular; and RRFB with pedestrian island nea	•	-		bridge		
RTP ID			management as needed.		•				
Ph	nase	Year	Fund Type	Federal Amount	Minimum Local Match	Other Amount	Total Amount		
Preliminary	engineering	2018	STBG - STATE	\$1,023,905	\$117,191	\$0	\$1,141,096		
Preliminary	engineering	2018	HSIP (100%)	\$441,400	\$0	\$0	\$441,400		
			FY 15-18 Totals	\$1,465,305	\$117,191	\$0	\$1,582,496		
		Е	stimated Project Cost (YOE\$)	\$1,465,305	\$117,191	\$0	\$1,582,496		

Monday, August 07, 2017 Page 56 of 104

Current Approved Project list with Approved Amendments



LEAD A	AGENCY	ODO	Т						
PROJEC	T NAME	US30	US30BY(Sandy Blvd): NE 105th Ave (Portland)						
Proje	ect IDs		Projec	t Description			Project Type		
ODOT KEY	18796	Add le	ft turn lane upgrade signal ADA	improvements	& remove med	ian	Roadway and		
MTIP ID	70712						bridge		
RTP ID									
Ph	iase	Year	Fund Type	Federal	Minimum	Other	Total Amount		
				Amount	Local Match	Amount			
Construction	n	2016	HSIP	\$280,349	\$23,651	\$0	\$304,000		
			FY 15-18 Totals	\$280,349	\$23,651	\$0	\$304,000		
			Prior Years' Totals	\$184,440	\$15,560	\$0	\$200,000		
		E	stimated Project Cost (YOE\$)	\$464,789	\$39,211	\$0	\$504,000		

LEAD /	AGENCY	Oreg	on City							
PROJEC	T NAME	Columbia Gorge Express								
Proje	ect IDs		Projec	t Description			Project Type			
ODOT KEY	ODOT KEY 20674 Transit project from Gateway Transit				nd with stops a	t various	Transit			
MTIP ID	71014	locatio	ns							
RTP ID										
Ph	nase	Year	Fund Type	Federal	Minimum	Other	Total Amount			
				Amount	Local Match	Amount				
Other		2017	FLAP (G20E)	\$2,269,590	\$259,765	\$0	\$2,529,355			
			FY 15-18 Totals	\$2,269,590	\$259,765	\$0	\$2,529,355			
		<u>'</u>					-			
		Е	stimated Project Cost (YOE\$)	\$2,269,590	\$259,765	\$0	\$2,529,355			

LEAD A	AGENCY	Oreg	on City						
PROJEC	T NAME	I-205	I-205 at SE Strawberry Lane Overcrossing						
Proje	ect IDs		Project	t Description			Project Type		
ODOT KEY	18801	Increas	Increase vertical clearance of freeway crossing						
MTIP ID	70698						bridge		
RTP ID									
Ph	iase	Year	Fund Type	Federal	Minimum	Other	Total Amount		
				Amount	Local Match	Amount			
Constructio	n	2015	JTA	\$0	\$0	\$2,500,000	\$2,500,000		
			FY 15-18 Totals	\$0	\$0	\$2,500,000	\$2,500,000		
			Prior Years' Totals	\$693,915	\$79,422	\$0	\$773,337		
		Е	Stimated Project Cost (YOE\$)	\$693,915	\$79,422	\$2,500,000	\$3,273,337		

Monday, August 07, 2017 Page 57 of 104

Current Approved Project list with Approved Amendments



LEAD /	AGENCY	Othe	Other							
PROJEC	CT NAME	Kerby	Kerby CNG & RNG Fueling Infrastructure (Portland)							
Proje	ect IDs		Projec	t Description			Project Type			
ODOT KEY	19187	Constr	uct a Compressed Natural Gas f	fueling station a	it an existing co	mmercial	Other			
MTIP ID	70820	fueling	site							
RTP ID										
Ph	nase	Year	Fund Type	Federal	Minimum	Other	Total Amount			
				Amount	Local Match	Amount				
Other		2015	OTHER	\$0	\$0	\$510,960	\$510,960			
Other		2015	CMAQ - State	\$577,000	\$66,040	\$0	\$643,040			
			FY 15-18 Totals	\$577,000	\$66,040	\$510,960	\$1,154,000			
				_						
		Е	stimated Project Cost (YOE\$)	\$577,000	\$66,040	\$510,960	\$1,154,000			

LEAD /	AGENCY	Othe	r								
PROJEC	T NAME	PORT	PORTAL Archived Data User Services								
Proje	ect IDs		Projec	t Description			Project Type				
ODOT KEY	18318	Suppor	t of archiving and analysis of re	eal time highwa	y traffic data by	OTREC at	System/corridor				
MTIP ID	70415	PSU.									
RTP ID											
Ph	nase	Year	Fund Type	Federal	Minimum	Other	Total Amount				
				Amount	Local Match	Amount					
Other		2015	STP - Urban	\$125,000	\$14,307	\$0	\$139,307				
FY 15-1			FY 15-18 Totals	\$125,000	\$14,307	\$0	\$139,307				
		·				<u> </u>					
		E	stimated Project Cost (YOE\$)	\$125,000	\$14,307	\$0	\$139,307				

LEAD A	AGENCY	Othe	r						
PROJEC	T NAME	Porta	Portal Regional Archived Data User Service 2016						
Proje	ect IDs		Projec	t Description			Project Type		
ODOT KEY	19673	Mainta	in and enhance the Portal arch	ive and databa	se. This project	will allow	Transportation		
MTIP ID	70834	Portal t	o gather data from new sensor	s and networks	clean data and	provide	System		
IVITIF ID	70834	analysis	5.				Management		
RTP ID							Operations		
Ph	nase	Year	Fund Type	Federal	Minimum	Other	Total Amount		
				Amount	Local Match	Amount			
Other		2016	STP - Urban	\$272,254	\$31,161	\$0	\$303,415		
			FY 15-18 Totals	\$272,254	\$31,161	\$0	\$303,415		
		E	stimated Project Cost (YOE\$)	\$272,254	\$31,161	\$0	\$303,415		

Monday, August 07, 2017 Page 58 of 104

Current Approved Project list with Approved Amendments



LEAD A	AGENCY	Othe	er						
PROJEC	T NAME	Porta	Portal Regional Archived Data User Service 2017						
Proje	ect IDs		Projec	t Description			Project Type		
ODOT KEY	21037		ain and enhance the Portal arch				Transportation		
MTIP ID	71009	Portal t	to gather data from new sensor s.	s and networks	clean data and	provide	System Management		
RTP ID							Operations		
Ph	ase	Year	Fund Type	Federal	Minimum	Other	Total Amount		
				Amount	Local Match	Amount			
Other		2017	STP - Urban	\$200,000	\$22,891	\$0	\$222,891		
			FY 15-18 Totals	\$200,000	\$22,891	\$0	\$222,891		
	-	E	Stimated Project Cost (YOE\$)	\$200,000	\$22,891	\$0	\$222,891		

LEAD A	AGENCY	Othe	r						
PROJEC	T NAME	Porta	Portal Regional Archived Data User Service 2018						
Proje	ect IDs		Projec	t Description			Project Type		
ODOT KEY	21040	Mainta	ain and enhance the Portal arch	ive and databas	se. This project	will allow	Transportation		
MTIP ID	71011	Portal t	o gather data from new sensor s.	s and networks	clean data and	provide	System Management		
RTP ID							Operations		
Ph	ase	Year	Fund Type	Federal	Minimum	Other	Total Amount		
				Amount	Local Match	Amount			
Other		2018	STP - Urban	\$200,000	\$22,891	\$0	\$222,891		
			FY 15-18 Totals	\$200,000	\$22,891	\$0	\$222,891		
	<u> </u>					<u> </u>			
Estimated Project Cost				\$200,000	\$22,891	\$0	\$222,891		

LEAD /	AGENCY	Othe	r						
PROJEC	CT NAME	Portla	Portland Metro Area Clean Diesel Upgrade						
Proje	ect IDs		Projec	t Description			Project Type		
ODOT KEY 19108 Retrofit diesel equipment with filters				and puchase LN	G trucks to red	luce emissions	Roadway and		
MTIP ID	70788						bridge		
RTP ID									
Ph	nase	Year	Fund Type	Federal	Minimum	Other	Total Amount		
				Amount	Local Match	Amount			
Other		2015	CMAQ - State	\$500,000	\$57,227	\$0	\$557,227		
Other		2015	OTHER	\$0	\$0	\$1,414,273	\$1,414,273		
			FY 15-18 Totals	\$500,000	\$57,227	\$1,414,273	\$1,971,500		
		E	stimated Project Cost (YOE\$)	\$500,000	\$57,227	\$1,414,273	\$1,971,500		

Monday, August 07, 2017 Page 59 of 104

Current Approved Project list with Approved Amendments



LEAD A	AGENCY	Othe	r	Other						
PROJEC	T NAME	Ride	Ride Connection - 5310 E&D Transit Captial STP Transfer (2015-2017)							
Proje	ect IDs		Projec	t Description			Project Type			
ODOT KEY	19557		nent Mobility Management Pre	ventive Mainte	nance Purchase	e Service and	Transit			
MTIP ID	70828	Vehicle	Purchase							
RTP ID										
Ph	ase	Year	Fund Type	Federal Amount	Minimum Local Match	Other Amount	Total Amount			
Other		2015	State STP (M240)	\$4,144,495	\$474,356	\$0	\$4,618,851			
			FY 15-18 Totals	\$4,144,495	\$474,356	\$0	\$4,618,851			
Estimated P			stimated Project Cost (YOE\$)	\$4,144,495	\$474,356	\$0	\$4,618,851			

LEAD /	AGENCY	Othe	r						
PROJEC	T NAME	Ride	Ride Connection-5310 E&D Transit Capital (17-19)						
Project IDs			Projec	t Description			Project Type		
ODOT KEY	21105	Vehicle	e purchase contracted service n	nobility manage	ement and prev	entative	Transit		
MTIP ID	71026								
RTP ID									
Ph	nase	Year	Fund Type	Federal	Minimum	Other	Total Amount		
				Amount	Local Match	Amount			
Other		2017	STBG - STATE	\$3,244,611	\$371,360	\$0	\$3,615,971		
FY 15-18 Totals				\$3,244,611	\$371,360	\$0	\$3,615,971		
		E	Estimated Project Cost (YOE\$)	\$3,244,611	\$371,360	\$0	\$3,615,971		

LEAD /	AGENCY	Othe	r						
PROJEC	CT NAME	Rock	Rock Creek CNG Fueling Infrastructure (Hillsboro)						
Proje	Project IDs		Projec	t Description			Project Type		
ODOT KEY	ODOT KEY 19185 Construct a Compressed Natural Gas			fueling station t	o dispense ren	ewable	Other		
MTIP ID	70816	natural	gas.						
RTP ID									
Ph	nase	Year	Fund Type	Federal	Minimum	Other	Total Amount		
				Amount	Local Match	Amount			
Other		2015	OTHER	\$0	\$0	\$1,966,536	\$1,966,536		
Other		2015	CMAQ - State	\$1,169,000	\$133,797	\$0	\$1,302,797		
			FY 15-18 Totals	\$1,169,000	\$133,797	\$1,966,536	\$3,269,333		
		E	stimated Project Cost (YOE\$)	\$1,169,000	\$133,797	\$1,966,536	\$3,269,333		

Monday, August 07, 2017 Page 60 of 104

Current Approved Project list with Approved Amendments



LEAD A	AGENCY	Othe	r							
PROJEC	T NAME	Rood	Rood Bridge Park Canoe Launch							
Proje	ect IDs		Projec	t Description			Project Type			
ODOT KEY	19858		elopment of an existing waterci		-		Trail			
MTIP ID	70860		e access to the upper Tualatin ri	-		-				
RTP ID		used.	•							
Ph	nase	Year	Fund Type	Federal Amount	Minimum Local Match	Other Amount	Total Amount			
Other		2017	Recreation Trails (80/20)	\$45,000	\$11,250	\$243,750	\$300,000			
			FY 15-18 Totals	\$45,000	\$11,250	\$243,750	\$300,000			
							·			
		E	stimated Project Cost (YOE\$)	\$45,000	\$11,250	\$243,750	\$300,000			

LEAD A	AGENCY	Othe	r						
PROJEC	T NAME	Schoo	School Bus Diesel Engine Emission Reduction						
Proje	ect IDs		Projec	t Description			Project Type		
ODOT KEY	17274	Purcha	se and installation of advanced	exhaust contro	ol devies on abo	ut 21 buses	Transit		
MTIP ID	70012	for the	Mult. Co David Douglas School	District					
RTP ID									
Ph	ase	Year	Fund Type	Federal	Minimum	Other	Total Amount		
				Amount	Local Match	Amount			
Other		2017	CMAQ	\$340,974	\$39,026	\$0	\$380,000		
FY 15-18 Totals			FY 15-18 Totals	\$340,974	\$39,026	\$0	\$380,000		
		_				<u> </u>			
			stimated Project Cost (YOE\$)	\$340,974	\$39,026	\$0	\$380,000		

LEAD A	AGENCY	Port	of Portland						
PROJEC	CT NAME	40 Mi	40 Mile Loop: Blue Lake Park - Sundial Rd						
Proje	Project IDs		Projec	t Description			Project Type		
ODOT KEY	17270		oject would construct a 1.7 mile		•		Trail		
MTIP ID	70007		tdale westerly to Marine Drive /3 mile west of 223rd Avenue.	and Blue Lake F	ark. The trail cr	osses Marine			
RTP ID	10408								
Ph	nase	Year	Fund Type	Federal	Minimum	Other	Total Amount		
				Amount	Local Match	Amount			
Preliminary	engineering	2016	STP - Urban	\$655,580	\$75,034	\$0	\$730,614		
Purchase rig	ght of way	2017	STP - Urban	\$412,758	\$47,242	\$0	\$460,000		
Constructio	n	2018	STP - Urban	\$2,004,083	\$229,376	\$0	\$2,233,459		
FY 15-18 Totals			\$3,072,421	\$351,652	\$0	\$3,424,073			
Estimated Project Cost (YOE\$)				\$3,072,421	\$351,652	\$0	\$3,424,073		

Monday, August 07, 2017 Page 61 of 104

Current Approved Project list with Approved Amendments



LEAD A	AGENCY	Port	of Portland						
PROJEC	CT NAME	NE Co	NE Columbia Blvd: Cully Blvd and Alderwood Rd						
Proje	ect IDs		Projec	t Description			Project Type		
ODOT KEY	18837	Interse	ection improvements		Roadway and				
MTIP ID	70778						bridge		
RTP ID									
Ph	nase	Year	Fund Type	Federal	Minimum	Other	Total Amount		
				Amount	Local Match	Amount			
Preliminary	engineering	2017	State STP (M240)	\$1,402,449	\$160,517	\$0	\$1,562,966		
Purchase rig	ght of way	2018	State STP (M240)	\$288,204	\$32,986	\$0	\$321,190		
Constructio	n	2018	State STP (M240)	\$2,848,203	\$325,990	\$0	\$3,174,193		
FY 15-18 Totals			\$4,538,856	\$519,493	\$0	\$5,058,349			
		E	Estimated Project Cost (YOE\$)	\$4,538,856	\$519,493	\$0	\$5,058,349		

LEAD A	AGENCY	Port	of Portland						
PROJEC	T NAME	NE G	NE Graham Dr Sundial Rd & Swigert Way (Troutdale)						
Proje	ect IDs		Projec	t Description			Project Type		
ODOT KEY	18227	Improv	e freight access to industrial la	ands to the nort	h of the Troute	dale	Roadway and		
MTIP ID	70649	interch	ange.				bridge		
RTP ID									
Ph	iase	Year	Fund Type	Federal	Minimum	Other	Total Amount		
				Amount	Local Match	Amount			
Construction	n	2015	JTA	\$0	\$0	\$11,854,500	\$11,854,500		
Construction	n	2015	LOCAL	\$0	\$0	\$5,609,935	\$5,609,935		
			FY 15-18 Totals	\$0	\$0	\$17,464,435	\$17,464,435		
			Prior Years' Totals	\$0	\$0	\$1,045,500	\$1,045,500		
		Е	stimated Project Cost (YOE\$)	\$0	\$0	\$18,509,935	\$18,509,935		

LEAD A	AGENCY	Portl	and						
PROJEC	T NAME	Activ	Active Corridor: (Powell/Glisan/Sandy/Division/122)						
Proje	ect IDs		Projec	t Description			Project Type		
ODOT KEY	17463	Provid	e real-time traveler informatior	n updates event	timing plans in	I-84 corridor.	Transportation		
MTIP ID	70413	+					System		
WITH ID	70413	1					Management		
RTP ID							Operations		
Ph	iase	Year	Fund Type	Federal	Minimum	Other	Total Amount		
				Amount	Local Match	Amount			
Construction	n	2015	CMAQ	\$1,097,139	\$125,572	\$0	\$1,222,711		
			FY 15-18 Totals	\$1,097,139	\$125,572	\$0	\$1,222,711		
		_	Prior Years' Totals	\$269,351	\$30,828	\$0	\$300,179		
		Е	stimated Project Cost (YOE\$)	\$1,366,490	\$156,400	\$0	\$1,522,890		

Monday, August 07, 2017 Page 62 of 104

Current Approved Project list with Approved Amendments



LEAD /	AGENCY	Portl	and						
PROJEC	T NAME	Burga	Burgard/Lombard @ North Time Oil Road Intersection						
Proje	ect IDs		Projec	t Description			Project Type		
ODOT KEY	18023		ection safety features to improv	•	•		Roadway and		
MTIP ID	70483	access lines.	by adding a turn lane bike lanes	s and sidewalks	and increasing	vehicle sight	bridge		
RTP ID	10218								
Ph	nase	Year	Fund Type	Federal	Minimum	Other	Total Amount		
				Amount	Local Match	Amount			
Purchase rig	ght of way	2015	STP - Urban	\$211,946	\$24,258	\$0	\$236,204		
Constructio	n	2017	STP - Urban	\$1,621,054	\$185,537	\$0	\$1,806,591		
			FY 15-18 Totals	\$1,833,000	\$209,795	\$0	\$2,042,795		
			Prior Years' Totals	\$530,000	\$60,661	\$0	\$590,661		
		E	stimated Project Cost (YOE\$)	\$2,363,000	\$270,456	\$0	\$2,633,456		

LEAD A	AGENCY	Portl	and					
PROJEC	CT NAME	CLEAN ENERGY PUBLIC-ACCESS CNG STATION (PORTLAND)						
Proje	ect IDs		Projec	t Description			Project Type	
ODOT KEY 19552 Construct a Compressed Natural Gas f				fueling station.			Other	
MTIP ID	70825							
RTP ID								
Ph	nase	Year	Fund Type	Federal	Minimum	Other	Total Amount	
				Amount	Local Match	Amount		
Other		2015	OTHER	\$0	\$0	\$912,702	\$912,702	
Other		2015	CMAQ - State	\$531,020	\$60,778	\$0	\$591,798	
			FY 15-18 Totals	\$531,020	\$60,778	\$912,702	\$1,504,500	
		E	Estimated Project Cost (YOE\$)	\$531,020	\$60,778	\$912,702	\$1,504,500	

LEAD /	AGENCY	Portl	and						
PROJEC	CT NAME	Conn	Connected Cully						
Proje	ect IDs		Projec	t Description			Project Type		
ODOT KEY	18814	Bicycle	e and pedestrian improvements				Pedestrian		
MTIP ID	70771								
RTP ID									
Ph	nase	Year	Fund Type	Federal	Minimum	Other	Total Amount		
				Amount	Local Match	Amount			
Preliminary	engineering	2016	State STP (M240)	\$207,191	\$23,714	\$0	\$230,905		
Purchase rig	ght of way	2017	State STP (M240)	\$807,332	\$92,403	\$0	\$899,735		
Constructio	n	2018	State STP (M240)	\$1,980,101	\$226,631	\$0	\$2,206,732		
FY 15-18 Totals			\$2,994,624	\$342,748	\$0	\$3,337,372			
				_			-		
	Estimated Project Cost (YOE\$)			\$2,994,624	\$342,748	\$0	\$3,337,372		

Monday, August 07, 2017 Page 63 of 104

Current Approved Project list with Approved Amendments



LEAD AGENCY		Portland							
PROJECT NAME		Downtown I-405 Ped Safety & Operational Improvmnts							
Project IDs			Project Type						
ODOT KEY	18818	Design	and construct various operation	ts	Pedestrian				
MTIP ID	70772								
RTP ID									
Ph	nase	Year	Fund Type	Federal	Minimum	Other	Total Amount		
				Amount	Local Match	Amount			
Preliminary	engineering	2016	TFIA (M040)	\$587,732	\$67,269	\$0	\$655,001		
Purchase rig	ght of way	2017	OTHER	\$0	\$0	\$40,000	\$40,000		
Constructio	n	2018	State STP (M240)	\$1,422,221	\$162,780	\$0	\$1,585,001		
FY 15			FY 15-18 Totals	\$2,009,953	\$230,049	\$40,000	\$2,280,002		
		Е	stimated Project Cost (YOE\$)	\$2,009,953	\$230,049	\$40,000	\$2,280,002		

LEAD AGENCY		Portl	and						
PROJECT NAME		East Portland Access to Employment and Education							
Project IDs			Project Description						
ODOT KEY	19297	-	The project will build and improve sidewalks crossings bus stops bike facilities and						
MTIP ID	70675		atety facilities in East Portland i Oster Road.	from I205 east to 174th Avenue south of I84					
RTP ID									
Ph	nase	Year	Fund Type	Federal	Minimum	Other	Total Amount		
				Amount	Local Match	Amount			
Preliminary	engineering	2017	STP - Urban	\$1,529,579	\$175,067	\$0	\$1,704,646		
Purchase rig	Purchase right of way		STP - Urban	\$58,706	\$6,719	\$0	\$65,425		
Construction		2018	STP - Urban	\$3,678,715	\$421,045	\$0	\$4,099,760		
			FY 15-18 Totals	\$5,267,000	\$602,831	\$0	\$5,869,831		
		E	stimated Project Cost (YOE\$)	\$5,267,000	\$602,831	\$0	\$5,869,831		

LEAD AGENCY		Portland							
PROJECT NAME		East Portland Active Transportation to Transit							
Project IDs			Project Type						
ODOT KEY	18021	Elevate	Elevate transit bicycling and walking rates in East Portland by developing a						
MTIP ID	70481		bikeway network that connects to light rail and improving the pedestrian-transit connection with sidewalk infill and street crossing improvements.						
RTP ID									
Ph	Phase		Fund Type	Federal	Minimum	Other	Total Amount		
				Amount	Local Match	Amount			
Purchase rig	ght of way	2016	STP - Urban	\$234,677	\$26,860	\$0	\$261,537		
Other		2017	OTHER	\$0	\$0	\$163,465	\$163,465		
Other	Other		STP - Urban	\$526,298	\$60,237	\$0	\$586,535		
Construction		2017	STP - Urban	\$2,612,025	\$298,958	\$0	\$2,910,983		
FY 15-18 Totals				\$3,373,000	\$386,055	\$163,465	\$3,922,520		
	Prior Years' Totals				\$73,251	\$0	\$713,251		
		E	stimated Project Cost (YOE\$)	\$4,013,000	\$459,306	\$163,465	\$4,635,771		

Monday, August 07, 2017 Page 64 of 104

Current Approved Project list with Approved Amendments



LEAD AGENCY		Portl	and					
PROJECT NAME		Foster Road Streetscape: SE 50th - SE 84th						
Project IDs			Project Type					
ODOT KEY	18022	_	• •		of the Foster Road Transportation and			
MTIP ID	70482	Streetscape Plan (2003) along SE Foster Rd focusing on pedestrian and bicycle crossing safety and access to transit.						
RTP ID	10187		o ,					
Ph	nase	Year	Fund Type	Federal	Minimum	Other	Total Amount	
				Amount	Local Match	Amount		
Preliminary	engineering	2016	STP - Urban	\$1,204,177	\$137,823	\$0	\$1,342,000	
Purchase rig	ght of way	2017	STP - Urban	\$67,297	\$7,702	\$0	\$74,999	
Constructio	n	2017	STP - Urban	\$2,041,927	\$233,708	\$0	\$2,275,635	
Construction		2017	OTHER	\$0	\$0	\$778,365	\$778,365	
FY 15-18 Totals			\$3,313,401	\$379,233	\$778,365	\$4,470,999		
	Estimated Project Cost (YOE\$)				\$379,233	\$778,365	\$4,470,999	

LEAD AGENCY		Portland						
PROJECT NAME		HSIP 2016 Signalized Improvements (Portland)						
Project IDs			Project Type					
ODOT KEY	<b>DDOT KEY</b> 19722 Upgrade signal heads to a larger size. I		Install reflector	Transportation				
MTIP ID	70843	countd	own pedestrian signals. Replac	e illumination w	illumination with LED fixtures.			
IVITII ID	70043	1						
RTP ID								
Ph	Phase		Fund Type	Federal	Minimum	Other	Total Amount	
				Amount	Local Match	Amount		
Preliminary engineering		2016	HSIP (100%)	\$778,423	\$0	\$0	\$778,423	
Constructio	Construction		HSIP (100%)	\$1,793,739	\$0	\$0	\$1,793,739	
FY 15-18 Totals				\$2,572,162	\$0	\$0	\$2,572,162	
						·		
		Е	stimated Project Cost (YOE\$)	\$2,572,162	\$0	\$0	\$2,572,162	

LEAD AGENCY		Portland							
PROJECT NAME		HSIP City of Portland BikePed							
Project IDs			Project Type						
ODOT KEY	19723	Pavem	ent markings and signs. Pedest	nd curb extension	ons and rapid	Bike			
MTIP ID	70840	flash be	eacon.						
RTP ID									
Pł	Phase		Fund Type	Federal	Minimum	Other	Total Amount		
				Amount	Local Match	Amount			
Preliminary	engineering	2016	HSIP	\$432,689	\$36,503	\$0	\$469,192		
Constructio	n	2018	HSIP	\$917,357	\$77,391	\$0	\$994,748		
			FY 15-18 Totals	\$1,350,046	\$113,894	\$0	\$1,463,940		
		E	stimated Project Cost (YOE\$)	\$1,350,046	\$113,894	\$0	\$1,463,940		

Monday, August 07, 2017 Page 65 of 104

Current Approved Project list with Approved Amendments



LEAD A	AGENCY	Portl	and						
PROJEC	PROJECT NAME		I-205 at NE Killingsworth St. SB On-Ramp						
Proje	Project IDs		Projec	t Description			Project Type		
ODOT KEY	18413	Add a	third ramp meter lane				Roadway and		
MTIP ID	70632						bridge		
RTP ID									
Ph	iase	Year	Fund Type	Federal	Minimum	Other	Total Amount		
				Amount	Local Match	Amount			
Construction	n	2017	IOF (S600)	\$0	\$0	\$250,000	\$250,000		
FY 15-18 Totals			FY 15-18 Totals	\$0	\$0	\$250,000	\$250,000		
		E	stimated Project Cost (YOE\$)	\$0	\$0	\$250,000	\$250,000		

LEAD A	AGENCY	Portl	and							
PROJEC	T NAME	Marii	Marine Dr. Path: NE 112th Ave-NE 185th Ave							
Proje	ect IDs		Projec	t Description			Project Type			
ODOT KEY	14409		segments of off-street path and	l one segment o	of on-street patl	n with signal	Trail			
MTIP ID	70063	crossin	gs							
RTP ID										
Ph	nase	Year	Fund Type	Federal	Minimum	Other	Total Amount			
				Amount	Local Match	Amount				
Constructio	n	2017	CMAQ	\$715,653	\$81,910	\$0	\$797,563			
FY 15-18 Totals \$715,653				\$81,910	\$0	\$797,563				
			Prior Years' Totals	\$250,347	\$28,653	\$0	\$279,000			
		Е	Estimated Project Cost (YOE\$)	\$966,000	\$110,563	\$0	\$1,076,563			

LEAD /	AGENCY	Portla	and					
PROJEC	CT NAME	N. Going to the Island Freight Project						
Proje	ect IDs		Projec	t Description			Project Type	
ODOT KEY	19303	The pro	oject will improve the safety an	d efficiency of t	he N Going Stre	eet corridor	Transportation	
MTIP ID	70694	by impl	ementing several intelligent tra	insportation sys	stem (ITS) treat	ments.	System Management	
RTP ID							Operations	
Pł	nase	Year	Fund Type	Federal	Minimum	Other	Total Amount	
				Amount	Local Match	Amount		
Preliminary	engineering	2017	STP - Urban	\$70,000	\$8,012	\$0	\$78,012	
Other		2017	STP - Urban	\$30,000	\$3,434	\$0	\$33,434	
Constructio	n	2017	STP - Urban	\$400,000	\$45,782	\$0	\$445,782	
			FY 15-18 Totals	\$500,000	\$57,228	\$0	\$557,228	
Estimated Pr			stimated Project Cost (YOE\$)	\$500,000	\$57,228	\$0	\$557,228	

Monday, August 07, 2017 Page 66 of 104

Current Approved Project list with Approved Amendments



LEAD /	AGENCY	Portl	and					
PROJEC	T NAME	N/NE Columbia Blvd Traffic/Transit Signal Upgrade						
Proje	ect IDs		Projec	t Description			Project Type	
ODOT KEY	18308	Constr	uct upgrade to traffic signal har	dware commu	nications and si	gnal timing	Transportation	
MTIP ID	70646	1					System	
IVITIP ID	70040						Management	
RTP ID							Operations	
Ph	nase	Year	Fund Type	Federal	Minimum	Other	Total Amount	
				Amount	Local Match	Amount		
Preliminary	engineering	2016	STP - Urban	\$188,433	\$21,567	\$0	\$210,000	
Other		2016	STP - Urban	\$67,298	\$7,703	\$0	\$75,001	
Constructio	n	2017	STP - Urban	\$844,269	\$96,630	\$0	\$940,899	
FY 15-18 Totals				\$1,100,000	\$125,900	\$0	\$1,225,900	
		Е	stimated Project Cost (YOE\$)	\$1,100,000	\$125,900	\$0	\$1,225,900	

LEAD AGENCY		Portl	and					
PROJEC	CT NAME	NE Columbia Blvd at MLK Jr. Blvd						
Proje	ect IDs		Projec	t Description			Project Type	
ODOT KEY	13502	Constr	uction right turn lane sidewalk	ADA ramps and	planting strip		Roads and Bridges	
MTIP ID	70110							
RTP ID								
Ph	nase	Year	Fund Type	Federal	Minimum	Other	Total Amount	
				Amount	Local Match	Amount		
Purchase rig	ght of way	2015	STP - Urban	\$650,543	\$74,458	\$0	\$725,001	
Other		2017	STP - Urban	\$44,865	\$5,135	\$0	\$50,000	
Constructio	n	2017	STP - Urban	\$821,344	\$94,006	\$0	\$915,350	
Constructio	n	2017	State STP (M240)	\$179,460	\$20,540	\$0	\$200,000	
FY 15-18 Totals			\$1,696,212	\$194,139	\$0	\$1,890,351		
	Prior Years' Totals			\$1,242,466	\$142,206	\$0	\$1,384,672	
		E	stimated Project Cost (YOE\$)	\$2,938,678	\$336,345	\$0	\$3,275,023	

Monday, August 07, 2017 Page 67 of 104

Current Approved Project list with Approved Amendments



LEAD AGENCY		Portl	and						
PROJEC	CT NAME	North Rivergate Freight Project							
Proje	ect IDs		Projec	ct Description			Project Type		
ODOT KEY	19300	The No	orth Rivergate Freight Project w	ill construct a t	wo-lane overcr	ossing at the	Roadway and		
MTIP ID	70678	+							
RTP ID	10214								
Ph	nase	Year	Fund Type	Federal Amount	Minimum Local Match	Other Amount	Total Amount		
Preliminary	engineering	2017	OTHER	\$0	\$0	\$3,000,000	\$3,000,000		
Purchase rig	ght of way	2018	STP - Urban	\$300,000	\$34,336	\$0	\$334,336		
Other		2018	STP - Urban	\$1,000,000	\$114,454	\$0	\$1,114,454		
Constructio	n	2018	LOCAL	\$0	\$0	\$5,413,997	\$5,413,997		
Constructio	n	2018	TIGER VIII (BTDG)	\$7,329,000	\$1,832,250	\$0	\$9,161,250		
Constructio	n	2018	STP - Urban	\$1,922,000	\$219,982	\$0	\$2,141,982		
Constructio	n	2018	State STP (M240)	\$987,030	\$112,970	\$0	\$1,100,000		
FY 15-18 Totals			\$11,538,030	\$2,313,992	\$8,413,997	\$22,266,019			
		Е	stimated Project Cost (YOE\$)	\$11,538,030	\$2,313,992	\$8,413,997	\$22,266,019		

LEAD /	AGENCY	Portl	and						
PROJEC	CT NAME	NW T	NW Thurman St: Macleay Park Bridge Rehab						
Proje	ect IDs		Projec	t Description			Project Type		
ODOT KEY	18340	Replac	e Steel floor beams timber strir	ngs deck & railir	ng Bridge #25B1	.5	Roads and Bridges		
MTIP ID	70599								
RTP ID									
Ph	nase	Year	Fund Type	Federal	Minimum	Other	Total Amount		
				Amount	Local Match	Amount			
Purchase rig	ght of way	2015	State STP (M240)	\$35,892	\$4,108	\$0	\$40,000		
			FY 15-18 Totals	\$35,892	\$4,108	\$0	\$40,000		
			Prior Years' Totals	\$3,404,069	\$389,611	\$706,320	\$4,500,000		
		E	stimated Project Cost (YOE\$)	\$3,439,961	\$393,719	\$706,320	\$4,540,000		

Monday, August 07, 2017 Page 68 of 104

Current Approved Project list with Approved Amendments



LEAD /	AGENCY	Portl	and					
PROJEC	CT NAME	OR 99W: SW 26th Ave-SW 19th (Portland)						
Proje	ect IDs		Projec	t Description			Project Type	
ODOT KEY	19298	This pr	oject will build missing gaps in	the sidewalks a	nd bike lanes ai	nd make	Transportation	
MTIP ID	70676	enhanc	ements to existing intersection	s along SW Barl	our Boulevard.		System Management	
RTP ID							Operations	
Ph	nase	Year	Fund Type	Federal	Minimum	Other	Total Amount	
				Amount	Local Match	Amount		
Purchase rig	ght of way	2017	STP - Urban	\$100,000	\$11,445	\$0	\$111,445	
Preliminary	engineering	2017	STP - Urban	\$400,000	\$45,782	\$0	\$445,782	
Constructio	n	2018	STP - Urban	\$1,294,000	\$148,104	\$0	\$1,442,104	
FY 15-18 Totals			\$1,794,000	\$205,331	\$0	\$1,999,331		
		Е	stimated Project Cost (YOE\$)	\$1,794,000	\$205,331	\$0	\$1,999,331	

LEAD /	AGENCY	Portl	and						
PROJEC	CT NAME	Portla	Portland Central City Safety Project - Phase 2						
Proje	ect IDs		Projec	t Description			Project Type		
ODOT KEY	19299		oject will develop a strategy that		ltimodal safety	projects and	Bike		
MTIP ID	70677	prioriti	zes investments in the Portland	Central City.					
RTP ID	10232								
Ph	nase	Year	Fund Type	Federal	Minimum	Other	Total Amount		
				Amount	Local Match	Amount			
Planning		2016	CMAQ	\$852,000	\$97,515	\$0	\$949,515		
Purchase rig	ght of way	2017	CMAQ	\$100,000	\$11,445	\$0	\$111,445		
Preliminary	engineering	2017	CMAQ	\$648,000	\$74,166	\$0	\$722,166		
Constructio	n	2018	CMAQ - URBAN	\$3,900,000	\$446,372	\$0	\$4,346,372		
FY 15-18 Totals		\$5,500,000	\$629,498	\$0	\$6,129,498				
	·	E	stimated Project Cost (YOE\$)	\$5,500,000	\$629,498	\$0	\$6,129,498		

LEAD A	AGENCY	Portl	and						
PROJEC	T NAME	Red E	Red Electric Trail: SW Bertha - SW Vermont Sec						
Proje	ect IDs		Project Description						
ODOT KEY	17268		e east-west route for pedestria	Trail					
MTIP ID	70005		railan on-street bike boulevard et sidewalk around SW Bertha		and potentially	y a widened			
RTP ID	10354								
Ph	nase	Year	Fund Type	Federal	Minimum	Other	Total Amount		
				Amount	Local Match	Amount			
Constructio	n	2017	STP - Urban	\$196,160	\$22,451	\$0	\$218,611		
Constructio	n	2017	OTHER	\$0	\$0	\$1,361,766	\$1,361,766		
Constructio	n	2017	CMAQ	\$1,359,410	\$155,591	\$0	\$1,515,001		
			FY 15-18 Totals	\$1,555,570	\$178,042	\$1,361,766	\$3,095,378		
			Prior Years' Totals	\$576,644	\$65,999	\$253,271	\$895,914		
		Е	stimated Project Cost (YOE\$)	\$2,132,214	\$244,041	\$1,615,037	\$3,991,292		

Monday, August 07, 2017 Page 69 of 104

Current Approved Project list with Approved Amendments



LEAD A	AGENCY	Portl	and							
PROJEC	T NAME	Regio	Regional Over-dimensional Truck Route Plan							
Proje	ect IDs		Projec	t Description			Project Type			
ODOT KEY	18024		oject will identify the most com	•	•		Roadway and			
MTIP ID	70487		vement of over-dimensional ve ace requirements to accommod				bridge			
RTP ID			salanse region en en esta de accommodate en el esta notado in tile metro regioni							
Ph	iase	Year	Fund Type	Federal	Minimum	Other	Total Amount			
				Amount	Local Match	Amount				
Planning		2015	STP - Urban	\$125,000	\$14,307	\$0	\$139,307			
			FY 15-18 Totals	\$125,000	\$14,307	\$0	\$139,307			
		E	Estimated Project Cost (YOE\$)	\$125,000	\$14,307	\$0	\$139,307			

LEAD A	AGENCY	Portl	and						
PROJEC	T NAME	Regio	Regional Signal System-ConOps & Implementation						
Proje	ect IDs		Projec	t Description			Project Type		
ODOT KEY	19702	Initiate	e and implement the upgrade/r	eplacement of t	the regional tra	ffic central	Transportation		
MTIP ID	70838	signal s	ystem				System		
WITH ID	70838						Management		
RTP ID							Operations		
Ph	iase	Year	Fund Type	Federal	Minimum	Other	Total Amount		
				Amount	Local Match	Amount			
Other		2017	STP - Urban	\$1,000,000	\$114,454	\$0	\$1,114,454		
FY 15-18 Totals				\$1,000,000	\$114,454	\$0	\$1,114,454		
		E	Estimated Project Cost (YOE\$)	\$1,000,000	\$114,454	\$0	\$1,114,454		

LEAD /	AGENCY	Portl	and						
PROJEC	CT NAME	SE 12	SE 122nd Ave: Johnson Creek Bridge Replacement						
Proje	ect IDs		Projec	t Description			Project Type		
ODOT KEY 19794 Emergency replacement of bridge #51C20				.C20			Roadway and		
MTIP ID	70851	1					bridge		
RTP ID									
Ph	nase	Year	Fund Type	Federal	Minimum	Other	Total Amount		
				Amount	Local Match	Amount			
Preliminary	engineering	2016	STBG - STATE	\$538,380	\$61,620	\$0	\$600,000		
Other		2017	STBG - STATE	\$132,845	\$15,205	\$0	\$148,050		
Constructio	n	2018	ACP0 - Advance CN	\$1,974,060	\$225,940	\$0	\$2,200,000		
FY 15-18 Totals			FY 15-18 Totals	\$2,645,285	\$302,765	\$0	\$2,948,050		
		E	stimated Project Cost (YOE\$)	\$2,645,285	\$302,765	\$0	\$2,948,050		

Monday, August 07, 2017 Page 70 of 104

Current Approved Project list with Approved Amendments



LEAD A	AGENCY	Portl	and							
PROJEC	T NAME	SE Ho	SE Holgate & Ramona 122nd-136th Ave Sdwk/Portland							
Proje	ect IDs		Projec	t Description			Project Type			
ODOT KEY	17888	Install	Sidewalks				Pedestrian			
MTIP ID	70477									
RTP ID										
Ph	nase	Year	Fund Type	Federal	Minimum	Other	Total Amount			
				Amount	Local Match	Amount				
Other		2015	TAP Metro	\$40,378	\$4,621	\$0	\$44,999			
Constructio	n	2015	TAP Metro	\$845,889	\$96,816	\$0	\$942,705			
Constructio	n	2015	Local (COP)	\$0	\$0	\$723	\$723			
Constructio	n	2015	TAP - State	\$43,070	\$4,930	\$0	\$48,000			
FY 15-18 Totals			\$929,337	\$106,367	\$723	\$1,036,427				
Prior Years' Totals			\$456,428	\$52,240	\$33,666	\$542,334				
Estimated Project Cost (YOE\$) \$1,385,765 \$158,607 \$34,38						\$34,389	\$1,578,761			

LEAD /	AGENCY	Portl	and					
PROJEC	CT NAME	Southwest in Motion (SWIM)						
Proje	ect IDs		Projec	t Description			Project Type	
ODOT KEY	19301	The pr	oject will develop a 5â€ <b>ÿ</b> ear act	ive transportati	on implementa	tion	System/corridor	
MTIP ID	70679	strateg	y for all of Southwest Portland.	planning				
RTP ID	10226							
Ph	nase	Year	Fund Type	Federal	Minimum	Other	Total Amount	
				Amount	Local Match	Amount		
Design option	on alternative	2016	STP - Urban	\$272,000	\$31,132	\$0	\$303,132	
			FY 15-18 Totals	\$272,000	\$31,132	\$0	\$303,132	
		Е	stimated Project Cost (YOE\$)	\$272,000	\$31,132	\$0	\$303,132	

LEAD /	AGENCY	Portl	Portland						
PROJEC	CT NAME	Spring	Springwater Trail Gap: SE Umatilla - SE 13th Ave						
Proje	ect IDs		Projec	t Description			Project Type		
ODOT KEY	18416		Construct a 12ft trail following the mainline of the railraod tracks to close the						
MTIP ID	70639	approxi	mately one half mile gap in the	e existing multiu	ise trail				
RTP ID									
Ph	nase	Year	Fund Type	Federal	Minimum	Other	Total Amount		
				Amount	Local Match	Amount			
Other		2017	CMAQ	\$94,217	\$10,784	\$0	\$105,001		
Constructio	n	2018	OTHER	\$0	\$0	\$164,296	\$164,296		
Constructio	n	2018	HPP	\$256,364	\$29,342	\$0	\$285,706		
Constructio	n	2018	CMAQ	\$847,571	\$97,008	\$0	\$944,579		
			FY 15-18 Totals	\$1,198,152	\$137,134	\$164,296	\$1,499,582		
			Prior Years' Totals	\$293,482	\$45,518	\$0	\$339,000		
		E	Estimated Project Cost (YOE\$) \$1,491,634 \$182,652				\$1,838,582		

Monday, August 07, 2017 Page 71 of 104

Current Approved Project list with Approved Amendments



LEAD AGENCY		Portl	Portland							
PROJEC	CT NAME	St Johns Truck Strategy Phase II								
Proje	ect IDs		Project Type							
ODOT KEY	18819	Freight	t mobility - bicycle and pedestri	Roadway and						
MTIP ID	70773						bridge			
RTP ID										
Ph	nase	Year	Fund Type	Federal	Minimum	Other	Total Amount			
				Amount	Local Match	Amount				
Preliminary	engineering	2016	State STP (M240)	\$733,764	\$83,983	\$0	\$817,747			
Purchase rig	ght of way	2017	State STP (M240)	\$78,334	\$8,966	\$0	\$87,300			
Constructio	n	2018	State STP (M240)	\$2,190,258	\$250,685	\$0	\$2,440,943			
FY 15-18 Totals			\$3,002,356	\$343,634	\$0	\$3,345,990				
							`			
		E	stimated Project Cost (YOE\$)	\$3,002,356	\$343,634	\$0	\$3,345,990			

LEAD /	AGENCY	Portl	Portland						
PROJEC	CT NAME	Twenties Bikeway: NE Lombard - SE Crystal Springs							
Proje	ect IDs		Projec	t Description			Project Type		
ODOT KEY	17267		les of bicycle boulevard improv	_		_	Bike		
MTIP ID	70004	the No	rtheast and Southeast Twenties	s blocks as throu	ugh movements	s permit.			
RTP ID	10230								
Ph	nase	Year	Fund Type	Federal	Minimum	Other	Total Amount		
				Amount	Local Match	Amount			
Preliminary	engineering	2016	STP - Urban	\$775,504	\$88,760	\$0	\$864,264		
Preliminary	engineering	2016	OTHER	\$0	\$0	\$14,615	\$14,615		
Constructio	n	2016	STP - Urban	\$1,322,346	\$151,348	\$0	\$1,473,694		
Constructio	n	2016	OTHER	\$0	\$0	\$1,747,160	\$1,747,160		
FY 15-18 Totals			\$2,097,850	\$240,108	\$1,761,775	\$4,099,733			
	·	Е	Estimated Project Cost (YOE\$)	\$2,097,850	\$240,108	\$1,761,775	\$4,099,733		

LEAD A	AGENCY	Sherv	wood						
PROJEC	T NAME	Cedar Creek/Tonquin Trail: OR99W - Murdock Rd.							
Proje	ect IDs		Projec	t Description			Project Type		
ODOT KEY	18026		ail will provide a major multi-mo				Bike		
MTIP ID	70480		ting sections of the City current rian connections.	tly separated ar	nd without adec	quate			
RTP ID		<u> </u>							
Ph	iase	Year	Fund Type	Federal	Minimum	Other	Total Amount		
				Amount	Local Match	Amount			
Preliminary	engineering	2015	CMAQ	\$949,483	\$108,673	\$0	\$1,058,156		
Purchase rig	ght of way	2017	CMAQ	\$500,000	\$57,227	\$0	\$557,227		
Constructio	n	2018	CMAQ	\$3,243,478	\$371,231	\$0	\$3,614,709		
			FY 15-18 Totals	\$4,692,961	\$537,131	\$0	\$5,230,092		
		E	stimated Project Cost (YOE\$)	\$4,692,961	\$537,131	\$0	\$5,230,092		

Monday, August 07, 2017 Page 72 of 104

Current Approved Project list with Approved Amendments



LEAD A	AGENCY	Sher	wood							
PROJEC	T NAME	Ceda	Cedar Creek/Tonquin Trail: Roy Rogers Rd - OR99W							
Proje	ect IDs		Projec	t Description			Project Type			
ODOT KEY 18280 Design and construct a multi-use trail t				through Sherw	ood		Bike			
MTIP ID	70661									
RTP ID										
Ph	ase	Year	Fund Type	Federal	Minimum Local Match	Other	Total Amount			
				Amount		Amount				
Planning		2015	CMAQ	\$419,039	\$47,961	\$0	\$467,000			
			FY 15-18 Totals	\$419,039	\$47,961	\$0	\$467,000			
		E	Estimated Project Cost (YOE\$)	\$419,039	\$47,961	\$0	\$467,000			

LEAD A	AGENCY	SMA	RT						
PROJEC	T NAME	2009	2009 Wilsonville/SMART Employer Program						
Proje	ect IDs		Projec	t Description			Project Type		
ODOT KEY	18119	Assist	employers in development of p	rograms that re	duce number o	f vehicle	Transportation		
MTIP ID	70222	miles tı	raveled				System		
IVITIF ID	70222						Management		
RTP ID							Operations		
Ph	nase	Year	Fund Type	Federal	Minimum	Other	Total Amount		
				Amount	Local Match	Amount			
Transit		2016	STP - Urban	\$70,136	\$8,027	\$0	\$78,163		
			FY 15-18 Totals	\$70,136	\$8,027	\$0	\$78,163		
		Е	stimated Project Cost (YOE\$)	\$70,136	\$8,027	\$0	\$78,163		

LEAD AGENCY		SMA	RT						
PROJEC	T NAME	5310	5310 FY15 - Senior & Disabled						
Proje	ect IDs		Projec	t Description			Project Type		
ODOT KEY	19313	Service	es & Facility Improvements for E	Elderly & Disabl	ed Customers F	Y15	Transit		
MTIP ID	70723								
RTP ID									
Ph	iase	Year	Fund Type	Federal	Minimum	Other	Total Amount		
				Amount	Local Match	Amount			
Transit		2017	5310 (80/20)	\$33,000	\$8,250	\$0	\$41,250		
			FY 15-18 Totals	\$33,000	\$8,250	\$0	\$41,250		
		Е	stimated Project Cost (YOE\$)	\$33,000	\$8,250	\$0	\$41,250		

Monday, August 07, 2017 Page 73 of 104

Current Approved Project list with Approved Amendments



LEAD A	AGENCY	SMA	RT						
PROJEC	T NAME	5310	5310 FY16 - Senior & Disabled						
Proje	ect IDs		Projec	t Description			Project Type		
ODOT KEY	19314	Service	es & Facility Improvements for E	Elderly & Disabl	ed Customers F	Y16	Transit		
MTIP ID	70724								
RTP ID									
Ph	ase	Year	Fund Type	Federal	Minimum	Other	Total Amount		
				Amount	Local Match	Amount			
Transit		2017	5310 (80/20)	\$36,000	\$9,000	\$0	\$45,000		
			FY 15-18 Totals	\$36,000	\$9,000	\$0	\$45,000		
		Е	stimated Project Cost (YOE\$)	\$36,000	\$9,000	\$0	\$45,000		

LEAD /	AGENCY	SMA	RT						
PROJEC	T NAME	5310	5310 FY17 - Senior & Disabled						
Project IDs			Projec	t Description			Project Type		
ODOT KEY	DDOT KEY 19315 Services & Facility Improvements for Elderly & Disabled Customers FY17					Transit			
MTIP ID	70725								
RTP ID									
Ph	nase	Year	Fund Type	Federal	Minimum	Other	Total Amount		
				Amount	Local Match	Amount			
Transit		2017	5310 (80/20)	\$39,000	\$9,750	\$0	\$48,750		
			FY 15-18 Totals	\$39,000	\$9,750	\$0	\$48,750		
				•		•			
		Е	stimated Project Cost (YOE\$)	\$39,000	\$9,750	\$0	\$48,750		

LEAD A	AGENCY	SMA	RT						
PROJEC	T NAME	5310	5310 FY18 - Senior & Disabled						
Proje	ect IDs		Projec	t Description			Project Type		
ODOT KEY	19316	Service	es & Facility Improvements for E	Iderly & Disable	ed Customers F	Y18	Transit		
MTIP ID	70726								
RTP ID									
Ph	iase	Year	Fund Type	Federal	Minimum	Other	Total Amount		
				Amount	Local Match	Amount			
Transit		2018	5310 (80/20)	\$41,000	\$10,250	\$0	\$51,250		
			FY 15-18 Totals	\$41,000	\$10,250	\$0	\$51,250		
							·		
		E	stimated Project Cost (YOE\$)	\$41,000	\$10,250	\$0	\$51,250		

Monday, August 07, 2017 Page 74 of 104

Current Approved Project list with Approved Amendments



LEAD A	AGENCY	SMA	RT							
PROJEC	T NAME	5339	5339 FY15 - Bus and Bus Facilities (Capital)							
Proje	ect IDs		Projec	t Description			Project Type			
ODOT KEY	19318	Bus an	d Bus Facility Upgrades (FY15)	Transit						
MTIP ID	70728									
RTP ID										
Ph	iase	Year	Fund Type	Federal Amount	Minimum Local Match	Other Amount	Total Amount			
Transit		2017	5339 FTA Alt Analysis	\$55,000	\$13,750	\$0	\$68,750			
FY 15-18 Totals			\$55,000	\$13,750	\$0	\$68,750				
		E	stimated Project Cost (YOE\$)	\$55,000	\$13,750	\$0	\$68,750			

LEAD A	AGENCY	SMA	RT					
PROJEC	T NAME	5339 FY16 - Bus and Bus Facilities (Capital)						
Proje	Project IDs		Projec	t Description			Project Type	
ODOT KEY	19319	Bus an	d Bus Facility Upgrades (FY16)	Transit				
MTIP ID	70729	1						
RTP ID								
Ph	ase	Year	Fund Type	Federal	Minimum	Other	Total Amount	
				Amount	Local Match	Amount		
Transit		2017	5339 FTA Alt Analysis	\$60,000	\$15,000	\$0	\$75,000	
FY 15-18 Totals			\$60,000	\$15,000	\$0	\$75,000		
		Е	stimated Project Cost (YOE\$)	\$60,000	\$15,000	\$0	\$75,000	

LEAD AGENCY		SMA	RT							
PROJEC	T NAME	5339	5339 FY17 - Bus and Bus Facilities (Capital)							
Project IDs			Project Description							
ODOT KEY	19320	Bus an	d Bus Facility Upgrades (FY17)				Transit			
MTIP ID	70730									
RTP ID										
Ph	iase	Year	Fund Type	Federal	Minimum	Other	Total Amount			
				Amount	Local Match	Amount				
Transit		2017	5339 FTA Alt Analysis	\$65,000	\$16,250	\$0	\$81,250			
FY 15-18 Totals				\$65,000	\$16,250	\$0	\$81,250			
							·			
		E	stimated Project Cost (YOE\$)	\$65,000	\$16,250	\$0	\$81,250			

Monday, August 07, 2017 Page 75 of 104

Current Approved Project list with Approved Amendments



LEAD A	AGENCY	SMA	RT							
PROJEC	T NAME	5339 FY18 - Bus and Bus Facilities (Capital)								
Project IDs			Projec	t Description			Project Type			
ODOT KEY	19321	Bus an	d Bus Facility Upgrades (FY18)	Transit						
MTIP ID	70731	1								
RTP ID		1								
Ph	ase	Year	Fund Type	Federal Amount	Minimum Local Match	Other Amount	Total Amount			
Transit		2018	5339 FTA Alt Analysis	\$70,000	\$17,500	\$0	\$87,500			
FY 15-18 Totals			\$70,000	\$17,500	\$0	\$87,500				
		E	stimated Project Cost (YOE\$)	\$70,000	\$17,500	\$0	\$87,500			

LEAD A	AGENCY	SMA	RT					
PROJEC	T NAME	FY 13 Bus and Bus Facilities (SMART)						
Proje	Project IDs		Project Description					
ODOT KEY	DDOT KEY 19135 Funds for Bus and Bus Facilities					Transit		
MTIP ID	70790							
RTP ID								
Ph	ase	Year	Fund Type	Federal	Minimum	Other	Total Amount	
				Amount	Local Match	Amount		
Transit		2015	5339 FTA Alt Analysis	\$41,640	\$10,410	\$0	\$52,050	
FY 15-18 Totals			\$41,640	\$10,410	\$0	\$52,050		
				·				
		Е	Estimated Project Cost (YOE\$)	\$41,640	\$10,410	\$0	\$52,050	

LEAD A	AGENCY	SMA	RT					
PROJEC	CT NAME	FY 13 Enhanced Mobility Program (SMART)						
Proje	ect IDs		Project Description					
ODOT KEY 19134 Enhance mobility for seniors and individuals with disabilites							Transit	
MTIP ID	70791							
RTP ID		1						
Pł	nase	Year	Fund Type	Federal	Minimum	Other	Total Amount	
				Amount	Local Match	Amount		
Transit		2015	5310 (80/20)	\$16,113	\$4,028	\$0	\$20,141	
FY 15-18 Totals				\$16,113	\$4,028	\$0	\$20,141	
		Е	stimated Project Cost (YOE\$)	\$16,113	\$4,028	\$0	\$20,141	

Monday, August 07, 2017 Page 76 of 104

Current Approved Project list with Approved Amendments



LEAD A	AGENCY	SMA	RT						
PROJEC	T NAME	FY14 Bus and Bus Facilities (SMART)							
Proje	Project IDs		Project Description						
ODOT KEY	19137	Funds	for Bus and Bus Facilities	Transit					
MTIP ID	70793								
RTP ID									
Ph	ase	Year	Fund Type	Federal Amount	Minimum Local Match	Other Amount	Total Amount		
Transit		2015	5339 FTA Alt Analysis	\$45,471	\$11,368	\$0	\$56,839		
FY 15-18 Totals			\$45,471	\$11,368	\$0	\$56,839			
							·		
		E	Estimated Project Cost (YOE\$)	\$45,471	\$11,368	\$0	\$56,839		

LEAD /	AGENCY	SMA	RT					
PROJEC	T NAME	FY14 Enhanced Mobility Program (SMART)						
Proje	Project IDs		Projec	t Description			Project Type	
ODOT KEY	EY 19136 Enhanced mobility for seniors and individuals with disabilities						Transit	
MTIP ID	70792	1						
RTP ID		1						
Ph	nase	Year	Fund Type	Federal	Minimum	Other	Total Amount	
				Amount	Local Match	Amount		
Transit		2015	5310 (80/20)	\$15,573	\$3,893	\$0	\$19,466	
FY 15-18 Totals			\$15,573	\$3,893	\$0	\$19,466		
				·				
		Е	stimated Project Cost (YOE\$)	\$15,573	\$3,893	\$0	\$19,466	

LEAD	AGENCY	SMA	BT							
	T NAME	• • • • • • • • • • • • • • • • • • • •	SMART ASSOCIATED IMPROVEMENTS & PREVENTATIVE MAINT 2014							
Proje	ect IDs		Projec	t Description			Project Type			
ODOT KEY	18029	1% Of	Sec 5307 Appropriations For Tra	ansit Amenities	Improvements	and	Transit			
MTIP ID	70502	Preven	tative Maintenance.							
RTP ID										
Ph	iase	Year	Fund Type	Federal	Minimum	Other	Total Amount			
				Amount	Local Match	Amount				
Other		2017	5307	\$3,500	\$875	\$0	\$4,375			
FY 15-18 Totals				\$3,500	\$875	\$0	\$4,375			
		<u> </u>				_				
		E	Estimated Project Cost (YOE\$)	\$3,500	\$875	\$0	\$4,375			

Monday, August 07, 2017 Page 77 of 104

Current Approved Project list with Approved Amendments



LEAD A	AGENCY	SMA	SMART							
PROJEC	T NAME	SMART ASSOCIATED IMPROVEMENTS & PREVENTATIVE MAINT 2015								
Proje	ect IDs		Projec	t Description			Project Type			
ODOT KEY	18030	1% of !	5307 Funds for Transit Amenitie	Transit						
MTIP ID	70503									
RTP ID										
Ph	ase	Year	Fund Type	Federal Amount	Minimum Local Match	Other Amount	Total Amount			
Other		2017	5307	\$3,500	\$875	\$0	\$4,375			
FY 15-18 Totals				\$3,500	\$875	\$0	\$4,375			
		E	stimated Project Cost (YOE\$)	\$3,500	\$875	\$0	\$4,375			

LEAD A	AGENCY	SMA	RT							
PROJEC	T NAME	SMAI	SMART ASSOCIATED IMPROVEMENTS & PREVENTATIVE MAINT 2016							
Proje	ect IDs		Projec	t Description			Project Type			
ODOT KEY	19305	5307 F	unds for Preventative Maintena	Transit						
MTIP ID	70716	Fleet R	eplacement FY16							
RTP ID										
Ph	nase	Year	Fund Type	Federal	Minimum	Other	<b>Total Amount</b>			
				Amount	Local Match	Amount				
Transit		2017	5307	\$440,000	\$110,000	\$0	\$550,000			
FY 15-18 Totals				\$440,000	\$110,000	\$0	\$550,000			
		E	stimated Project Cost (YOE\$)	\$440,000	\$110,000	\$0	\$550,000			

LEAD A	AGENCY	SMA	RT				Į.			
PROJEC	T NAME	SMAI	SMART ASSOCIATED IMPROVEMENTS & PREVENTATIVE MAINT 2017							
Proje	ect IDs		Projec	t Description			Project Type			
ODOT KEY	19306	5307 F	unds for Preventative Maintena	ance Associated	I Improvements	and Bus	Transit			
MTIP ID	70717	Fleet R	eplacement FY17							
RTP ID										
Ph	nase	Year	Fund Type	Federal	Minimum	Other	Total Amount			
				Amount	Local Match	Amount				
Transit		2017	5307	\$480,000	\$120,000	\$0	\$600,000			
FY 15-18 Totals			\$480,000	\$120,000	\$0	\$600,000				
		E	Estimated Project Cost (YOE\$)	\$480,000	\$120,000	\$0	\$600,000			

Monday, August 07, 2017 Page 78 of 104

Current Approved Project list with Approved Amendments



LEAD A	AGENCY	SMA	RT							
PROJEC	T NAME	SMAI	SMART ASSOCIATED IMPROVEMENTS & PREVENTATIVE MAINT 2018							
Proje	ect IDs		Projec	t Description			Project Type			
ODOT KEY	19307		unds for Preventative Maintena	ance Associated	Improvements	and Bus	Transit			
MTIP ID	70718	Fleet R	eplacement FY18							
RTP ID										
Ph	ase	Year	Fund Type	Federal	Minimum	Other	Total Amount			
				Amount	Local Match	Amount				
Transit		2018	5307	\$500,000	\$125,000	\$0	\$625,000			
FY 15-18 Totals			FY 15-18 Totals	\$500,000	\$125,000	\$0	\$625,000			
		E	stimated Project Cost (YOE\$)	\$500,000	\$125,000	\$0	\$625,000			

LEAD /	AGENCY	SMA	RT							
PROJEC	T NAME	SMART Bus Capital Associated Improvements & Preventative Maint 2014								
Proje	ect IDs		Projec	t Description			Project Type			
ODOT KEY	18027	5307 F	5307 Funds for maintenance assorted improvements and bus fleet replacement.							
MTIP ID	70500	1								
RTP ID		1								
Ph	nase	Year	Fund Type	Federal	Minimum	Other	Total Amount			
				Amount	Local Match	Amount				
Other		2016	5307 (FF91 - 80/20)	\$376,000	\$94,000	\$0	\$470,000			
FY 15-18 To			FY 15-18 Totals	\$376,000	\$94,000	\$0	\$470,000			
							·			
		Е	stimated Project Cost (YOE\$)	\$376,000	\$94,000	\$0	\$470,000			

LEAD /	AGENCY	SMA	RT							
PROJEC	T NAME	SMA	SMART Bus Capital Associated Improvements & Preventative Maint 2015							
Proje	ect IDs		Projec	t Description			Project Type			
ODOT KEY	18028	5307 F	unds for maintenance improve	ments and bus	fleet replaceme	nt.	Transit			
MTIP ID	70501	1								
RTP ID		1								
Ph	nase	Year	Fund Type	Federal	Minimum	Other	Total Amount			
				Amount	Local Match	Amount				
Other		2016	5307	\$352,000	\$88,000	\$0	\$440,000			
FY 15-18 Totals			\$352,000	\$88,000	\$0	\$440,000				
		Е	stimated Project Cost (YOE\$)	\$352,000	\$88,000	\$0	\$440,000			

Monday, August 07, 2017 Page 79 of 104

Current Approved Project list with Approved Amendments



LEAD A	AGENCY	SMA	RT						
PROJEC	TNAME	SMAI	SMART Bus Maintenance & Bus Related Improvements 2013						
Proje	ect IDs		Projec	t Description			Project Type		
ODOT KEY	17302		aintenance and Bus related Sof	tware Planning	Security & Ame	enity	Transit		
MTIP ID	70335	improv	ements						
RTP ID									
Ph	ase	Year	Fund Type	Federal	Minimum	Other	Total Amount		
				Amount	Local Match	Amount			
Transit		2015	5307	\$470,292	\$117,573	\$0	\$587,865		
FY 15-18 Totals			FY 15-18 Totals	\$470,292	\$117,573	\$0	\$587,865		
		E	Estimated Project Cost (YOE\$)	\$470,292	\$117,573	\$0	\$587,865		

LEAD /	AGENCY	SMA	RT						
PROJEC	CT NAME	SMART Bus/Rail Transit Enhancements FY13							
Proje	ect IDs		Projec	t Description			Project Type		
ODOT KEY	17304	1% Of	Sec 5307 Appropriations For Tra	Transit					
MTIP ID	70337								
RTP ID									
Ph	nase	Year	Fund Type	Federal	Minimum	Other	Total Amount		
				Amount	Local Match	Amount			
Transit		2015	5307	\$5,600	\$1,400	\$0	\$7,000		
			FY 15-18 Totals	\$5,600	\$1,400	\$0	\$7,000		
				•			·		
		Е	stimated Project Cost (YOE\$)	\$5,600	\$1,400	\$0	\$7,000		

LEAD A	AGENCY	SMA	RT						
PROJEC	T NAME	SMART Employer Program 2016							
Proje	ect IDs		Projec	t Description			Project Type		
ODOT KEY	19707	TDM S	trategies to manage congestion	and reduce air	pollution		TSMO/TDM		
MTIP ID	70842								
RTP ID									
Ph	ase	Year	Fund Type	Federal	Minimum	Other	Total Amount		
				Amount	Local Match	Amount			
Other		2016	STP - Urban	\$76,639	\$8,772	\$0	\$85,411		
			FY 15-18 Totals	\$76,639	\$8,772	\$0	\$85,411		
	·	E	stimated Project Cost (YOE\$)	\$76,639	\$8,772	\$0	\$85,411		

Monday, August 07, 2017 Page 80 of 104

Current Approved Project list with Approved Amendments



LEAD A	AGENCY	SMA	RT							
PROJEC	T NAME	SMART Mass Transit Vehicle Replacement (13-15)								
Proje	Project IDs		Projec	t Description			Project Type			
ODOT KEY	18727	Mass t	ransit vehicle replacement		Transit					
MTIP ID	70641									
RTP ID										
Ph	iase	Year	Fund Type	Federal Amount	Minimum Local Match	Other Amount	Total Amount			
Other		2015	State STP (M240)	\$637,084	\$72,917	\$0	\$710,001			
			FY 15-18 Totals	\$637,084	\$72,917	\$0	\$710,001			
		<u>'</u>		·			<u>-</u>			
		E	Estimated Project Cost (YOE\$)	\$637,084	\$72,917	\$0	\$710,001			

LEAD /	AGENCY	SMA	RT						
PROJEC	T NAME	SMAI	SMART Regional Travel Options Program (2017)						
Proje	Project IDs		Project Description						
ODOT KEY	21123	The Re	gional Travel Options (RTO) pro	gram impleme	nts				
MTIP ID	71022	1							
RTP ID									
Ph	nase	Year	Fund Type	Federal	Minimum	Other	Total Amount		
				Amount	Local Match	Amount			
Other		2017	STP - Urban	\$78,938	\$9,035	\$0	\$87,973		
			FY 15-18 Totals	\$78,938	\$9,035	\$0	\$87,973		
				•		•			
		Е	stimated Project Cost (YOE\$)	\$78,938	\$9,035	\$0	\$87,973		

LEAD /	AGENCY	SMA	RT							
PROJEC	T NAME	Wilsonville - 5310 E&D Transit Capital STP Transfer (2015-2017)								
Proje	ect IDs		Project Description							
ODOT KEY	19559	Vehicle	e Purchase	Transit						
MTIP ID	70827									
RTP ID										
Ph	nase	Year	Fund Type	Federal	Minimum	Other	Total Amount			
				Amount	Local Match	Amount				
Other		2015	STP - Urban	\$68,195	\$7,805	\$0	\$76,000			
FY 15-18 Totals				\$68,195	\$7,805	\$0	\$76,000			
		E	stimated Project Cost (YOE\$)	\$68,195	\$7,805	\$0	\$76,000			

Monday, August 07, 2017 Page 81 of 104

Current Approved Project list with Approved Amendments



LEAD A	AGENCY	SMA	RT						
PROJEC	T NAME	Wilsonville SMART Employer Program - 2014							
Proje	ect IDs		Projec	t Description			Project Type		
ODOT KEY	19056	TDM st	trategies to manage congestion	and reduce air	pollution		Transportation		
MTIP ID	70700						System Management		
RTP ID							Operations		
Ph	nase	Year	Fund Type	Federal Amount	Minimum Local Match	Other Amount	Total Amount		
Other		2016	STP - Urban	\$72,240	\$8,268	\$0	\$80,508		
F			FY 15-18 Totals	\$72,240	\$8,268	\$0	\$80,508		
		Е	stimated Project Cost (YOE\$)	\$72,240	\$8,268	\$0	\$80,508		

LEAD A	AGENCY	SMA	RT					
PROJEC	T NAME	Wilsonville SMART Employer Program - 2015						
Proje	ect IDs		Projec	t Description			Project Type	
ODOT KEY	19054	TDM s	trategies to manage congestion	and reduce air	pollution		Transportation	
MTIP ID	70702	+					System	
IVITIF ID	70702						Management	
RTP ID							Operations	
Ph	iase	Year	Fund Type	Federal	Minimum	Other	Total Amount	
				Amount	Local Match	Amount		
Other		2015	STP - Urban	\$74,407	\$8,516	\$0	\$82,923	
FY 15-18			FY 15-18 Totals	\$74,407	\$8,516	\$0	\$82,923	
		E	Estimated Project Cost (YOE\$)	\$74,407	\$8,516	\$0	\$82,923	

LEAD A	AGENCY	SMA	RT						
PROJEC	CT NAME	Wilso	Wilsonville SMART: CNG Fueling Station						
Proje	Project IDs		Projec	t Description			Project Type		
ODOT KEY	19193		Construct a Compressed Natural Gas fueling station to dispense renewable Other						
MTIP ID	70814	natural	gas.						
RTP ID									
Ph	nase	Year	Fund Type	Federal	Minimum	Other	Total Amount		
				Amount	Local Match	Amount			
Other		2015	CMAQ - State	\$96,000	\$10,988	\$0	\$106,988		
Other		2015	OTHER	\$53,012	\$0	\$0	\$53,012		
			FY 15-18 Totals	\$149,012	\$10,988	\$0	\$160,000		
		E	stimated Project Cost (YOE\$)	\$149,012	\$10,988	\$0	\$160,000		

Monday, August 07, 2017 Page 82 of 104

Current Approved Project list with Approved Amendments



LEAD /	AGENCY	Tigar	<sup>-</sup> d						
PROJEC	CT NAME	Durh	Durham Rd/Upper Boones Ferry Rd. OR99W - I-5						
Proje	ect IDs		Projec	t Description			Project Type		
ODOT KEY	18311	Design	upgrades to signal hardware a	nd communicat	ion. Add adapt	ive signal	Transportation		
MTIP ID	70647	timing	and detection				System Management		
RTP ID							Operations		
Ph	nase	Year	Fund Type	Federal Amount	Minimum Local Match	Other Amount	Total Amount		
Other		2015	STP - Urban	\$262,909	\$30,091	\$0	\$293,000		
Preliminary	engineering	2016	STP - Urban	\$291,300	\$33,341	\$0	\$324,641		
Constructio	n	2017	STP - Urban	\$445,790	\$51,023	\$0	\$496,813		
Constructio	n	2017	OTHER	\$0	\$0	\$123,641	\$123,641		
			FY 15-18 Totals	\$999,999	\$114,455	\$123,641	\$1,238,095		
						<u> </u>			
		E	Stimated Project Cost (YOE\$)	\$999,999	\$114,455	\$123,641	\$1,238,095		

LEAD /	AGENCY	Tigar	Tigard						
PROJEC	CT NAME	Fanno Crk Trail: Woodard Pk to Bonita Rd/85th Ave - Tualatin BR							
Proje	ect IDs		Projec	t Description			Project Type		
ODOT KEY	19327		oject will construct four section				Roads and Bridges		
MTIP ID	70690	Park to	Bonita Road and 85th Avenue	to Tualatin Rive	er Bridge in Tiga	rd.			
RTP ID	10766								
Ph	nase	Year	Fund Type	Federal	Minimum	Other	Total Amount		
				Amount	Local Match	Amount			
Preliminary	engineering	2017	STP - Urban	\$51,424	\$5,886	\$0	\$57,310		
Preliminary	engineering	2017	CMAQ	\$1,100,000	\$125,900	\$0	\$1,225,900		
Purchase rig	ght of way	2018	CMAQ - URBAN	\$250,000	\$28,614	\$0	\$278,614		
Constructio	n	2018	CMAQ	\$3,000,000	\$343,363	\$0	\$3,343,363		
			FY 15-18 Totals	\$4,401,424	\$503,763	\$0	\$4,905,187		
		Е	Stimated Project Cost (YOE\$)	\$4,401,424	\$503,763	\$0	\$4,905,187		

Monday, August 07, 2017 Page 83 of 104

Current Approved Project list with Approved Amendments



LEAD A	AGENCY	Tigar	rd							
PROJEC	PROJECT NAME		Main St Ph2: Rail Corridor-Scoffins							
Proje	Project IDs		Project Description							
ODOT KEY	17757	Green	street retrofit pedestrian amen	ities street light	ts		Pedestrian			
MTIP ID	70594									
RTP ID										
Ph	nase	Year	Fund Type	Federal	Minimum	Other	Total Amount			
				Amount	Local Match	Amount				
Preliminary	engineering	2017	Local (Tigard)	\$0	\$0	\$445,782	\$445,782			
Purchase rig	ght of way	2018	Local (Tigard)	\$0	\$0	\$167,168	\$167,168			
Constructio	n	2018	Local (Tigard)	\$0	\$0	\$1,612,050	\$1,612,050			
			FY 15-18 Totals	\$0	\$0	\$2,225,000	\$2,225,000			
Estimated Project Cost (YOE\$)			\$0	\$0	\$2,225,000	\$2,225,000				

LEAD /	AGENCY	Tigar	rd						
PROJEC	PROJECT NAME		SW Walnut St (Teideman-116th)						
Proje	ect IDs		Project Description						
ODOT KEY	17538	Widen	roadway to 5 lanes				Roadway and		
MTIP ID	70440	1					bridge		
RTP ID		1							
Ph	nase	Year	Fund Type	Federal	Minimum	Other	Total Amount		
				Amount	Local Match	Amount			
Constructio	n	2015	Local (Tigard)	\$0	\$0	\$1,404,000	\$1,404,000		
			FY 15-18 Totals	\$0	\$0	\$1,404,000	\$1,404,000		
			Prior Years' Totals \$0 \$0 \$446,000			\$446,000	\$446,000		
		E	stimated Project Cost (YOE\$)	\$0	\$0	\$1,850,000	\$1,850,000		

Monday, August 07, 2017 Page 84 of 104

Current Approved Project list with Approved Amendments



LEAD A	AGENCY	TriM	et								
PROJEC	T NAME	2015	2015 Regional High Capacity Transit Bond Payment								
Proje	Project IDs		Projec	t Description			Project Type				
ODOT KEY	18043		ng to meet the existing commitr	• •			Transit				
MTIP ID	70529		regional contribution to the I-7 ville commuter rail projects.	205/Maii light r	ail and Beaverto	on to					
RTP ID			noontine commuter ran projecte.								
Ph	ase	Year	Fund Type	Federal Amount	Minimum Local Match	Other Amount	Total Amount				
Other		2015	CMAQ	\$9,300,000	\$1,064,427	\$0	\$10,364,427				
FY 15-18 Totals			\$9,300,000	\$1,064,427	\$0	\$10,364,427					
		<u>'</u>									
			Estimated Project Cost (YOE\$)	\$9,300,000	\$1,064,427	\$0	\$10,364,427				

LEAD A	AGENCY	TriM	et							
PROJEC	T NAME	2015	2015 Regional High Capacity Transit Bond Payment							
Proje	ect IDs		Projec	t Description			Project Type			
ODOT KEY	18047		g to meet the existing commitr		Transit					
MTIP ID	70513		regional contribution to the I-2 ville commuter rail projects.	205/Mall light ra	ail and Beaverto	on to				
RTP ID			isolivine commuter run projects.							
Ph	ase	Year	Fund Type	Federal	Minimum	Other	Total Amount			
				Amount	Local Match	Amount				
Other		2015	CMAQ	\$700,000	\$80,118	\$0	\$780,118			
FY 15-18 Totals			\$700,000	\$80,118	\$0	\$780,118				
	<u> </u>	<u> </u>								
			Estimated Project Cost (YOE\$) \$700,000 \$80,118 \$0 \$780				\$780,118			

LEAD /	AGENCY	TriM	et						
PROJEC	CT NAME	2015 State of Good Repair Program							
Proje	Project IDs		Projec	t Description			Project Type		
ODOT KEY	18454	Mainta	ain and refurbish light rail vehic	es tracking and	l stations		Transit		
MTIP ID	70628								
RTP ID									
Ph	nase	Year	Fund Type	Federal	Minimum	Other	Total Amount		
				Amount	Local Match	Amount			
Other		2015	5337	\$585,000	\$146,250	\$0	\$731,250		
FY 15-18 Totals			\$585,000	\$146,250	\$0	\$731,250			
				·			·		
		E	stimated Project Cost (YOE\$)	\$585,000	\$146,250	\$0	\$731,250		

Monday, August 07, 2017 Page 85 of 104

Current Approved Project list with Approved Amendments



LEAD /	AGENCY	TriM	et					
PROJEC	CT NAME	2015 TriMet Bus and Bus Facilities (5339)						
Proje	ect IDs		Projec	t Description			Project Type	
ODOT KEY	18704	Replac	e rehabilitate purchase buses a	nd related equi	pment		Transit	
MTIP ID	70637	1						
RTP ID								
Ph	nase	Year	Fund Type	Federal	Minimum	Other	Total Amount	
				Amount	Local Match	Amount		
Other		2015	OTHER	\$0	\$0	\$25,000,000	\$25,000,000	
Other		2015	5339 FTA Alt Analysis	\$2,900,000	\$725,000	\$0	\$3,625,000	
			FY 15-18 Totals	\$2,900,000	\$725,000	\$25,000,000	\$28,625,000	
		E	stimated Project Cost (YOE\$)	\$2,900,000	\$725,000	\$25,000,000	\$28,625,000	

LEAD /	AGENCY	TriM	et						
PROJEC	T NAME	2015	2015 Trimet Enhance Mobility Program						
Proje	ect IDs		Projec	t Description			Project Type		
ODOT KEY	18049	Service	es And Facility Improvements In		Transit				
MTIP ID	70515	1							
RTP ID									
Ph	nase	Year	Fund Type	Federal	Minimum	Other	Total Amount		
				Amount	Local Match	Amount			
Other		2015	5310 (50/50)	\$1,931,250	\$1,931,250	\$0	\$3,862,500		
FY 15-18 Totals			\$1,931,250	\$1,931,250	\$0	\$3,862,500			
		E	stimated Project Cost (YOE\$)	\$1,931,250	\$1,931,250	\$0	\$3,862,500		

LEAD A	AGENCY	TriM	et								
PROJEC	T NAME	2015 TriMet Preventative Maintenance (TOD)									
Project IDs			Projec	t Description			Project Type				
ODOT KEY	18010	The TC	DD program works directly with	developers and	l local jurisdiction	ons to create	Transit oriented				
MTIP ID	70492		downtowns main streets and s	tation areas by	helping to char	nge land use	development				
RTP ID			accins near transic.								
Ph	ase	Year	Fund Type	Federal	Minimum	Other	Total Amount				
				Amount	Local Match	Amount					
Other		2015	STP - Urban	\$2,975,000	\$340,502	\$0	\$3,315,502				
FY 15-18 Totals				\$2,975,000	\$340,502	\$0	\$3,315,502				
						<u> </u>					
		E	stimated Project Cost (YOE\$)	\$2,975,000	\$340,502	\$0	\$3,315,502				

Monday, August 07, 2017 Page 86 of 104

Current Approved Project list with Approved Amendments



LEAD A	AGENCY	TriM	et							
PROJEC	T NAME	2015 TriMet Rail Prev Maint (Reg Transit Bond Pmt)								
Proje	Project IDs		Projec	t Description			Project Type			
ODOT KEY	18045	Capita	l Maintenance for Bus and Rail				Transit			
MTIP ID	70511									
RTP ID										
Ph	nase	Year	Fund Type	Federal Amount	Minimum Local Match	Other Amount	Total Amount			
Other		2015	STP - Urban	\$5,000,000	\$572,272	\$0	\$5,572,272			
FY 15-18 Totals			\$5,000,000	\$572,272	\$0	\$5,572,272				
							`			
		E	Estimated Project Cost (YOE\$)	\$5,000,000	\$572,272	\$0	\$5,572,272			

LEAD /	AGENCY	TriM	et						
PROJEC	T NAME	2016 TriMet Enhance Mobility Program							
Proje	ect IDs		Projec	t Description			Project Type		
ODOT KEY	19345	Service	es & Facility Improvements In Ex	Transit					
MTIP ID	70747	1							
RTP ID		1							
Ph	nase	Year	Fund Type	Federal	Minimum	Other	Total Amount		
				Amount	Local Match	Amount			
Transit		2017	5310 (80/20)	\$2,000,000	\$500,000	\$0	\$2,500,000		
FY 15-18 Totals			\$2,000,000	\$500,000	\$0	\$2,500,000			
		Е	stimated Project Cost (YOE\$)	\$2,000,000	\$500,000	\$0	\$2,500,000		

LEAD AGENCY		TriM	et							
PROJEC	T NAME	2017	2017 TriMet Enhance Mobility Program							
Proje	ect IDs		Projec	t Description			Project Type			
ODOT KEY	19346	Service	es & Facility Improvements In Ex	cess Of ADA Re	equire		Transit			
MTIP ID	70748									
RTP ID										
Ph	ase	Year	Fund Type	Federal	Minimum	Other	Total Amount			
				Amount	Local Match	Amount				
Transit		2017	5310 (80/20)	\$2,048,863	\$512,216	\$0	\$2,561,079			
FY 15-18 Totals				\$2,048,863	\$512,216	\$0	\$2,561,079			
							`			
		E	stimated Project Cost (YOE\$)	\$2,048,863	\$512,216	\$0	\$2,561,079			

Monday, August 07, 2017 Page 87 of 104

Current Approved Project list with Approved Amendments



LEAD A	AGENCY	TriM	et							
PROJEC	T NAME	2018	2018 TriMet Enhance Mobility Program							
Proje	ect IDs		Projec	t Description			Project Type			
ODOT KEY	19347	Service	es & Facility Improvements In Ex	xcess Of ADA Re	equire		Transit			
MTIP ID	70749									
RTP ID										
Ph	ase	Year	Fund Type	Federal	Minimum	Other	Total Amount			
				Amount	Local Match	Amount				
Transit		2018	5310 (80/20)	\$1,881,494	\$470,374	\$0	\$2,351,868			
FY 15-18 Totals			\$1,881,494	\$470,374	\$0	\$2,351,868				
Estimated Project Cost (YOE\$)				\$1,881,494	\$470,374	\$0	\$2,351,868			

LEAD A	AGENCY	TriM	et					
PROJEC	T NAME	Bus & Rail Preventive Maintenance (FY15)						
Proje	ect IDs		Projec	ct Description			Project Type	
ODOT KEY 18039 Capital Maintenance For Bus And Rail							Transit	
MTIP ID	70525							
RTP ID								
Ph	ase	Year	Fund Type	Federal	Minimum	Other	Total Amount	
				Amount	Local Match	Amount		
Transit		2015	5307	\$37,468,200	\$9,367,050	\$0	\$46,835,250	
FY 15-18 Totals			\$37,468,200	\$9,367,050	\$0	\$46,835,250		
							_	
	<u> </u>	E	Estimated Project Cost (YOE\$)	\$37,468,200	\$9,367,050	\$0	\$46,835,250	

LEAD AGENCY		TriM	et							
PROJEC	T NAME	Bus a	Bus and Rail Preventive Maintenance (RFFA-2018)							
Proje	ect IDs		Projec	t Description			Project Type			
ODOT KEY	20839	_	Maintenance For Bus and Rail	(Regional Flexib	ole Fund Allocat	ion Fund	Transit			
MTIP ID	70937	Exchan	ge)							
RTP ID										
Ph	iase	Year	Fund Type	Federal	Minimum	Other	Total Amount			
				Amount	Local Match	Amount				
Transit		2018	STBG-URBAN	\$2,354,155	\$269,444	\$0	\$2,623,599			
			FY 15-18 Totals	\$2,354,155	\$269,444	\$0	\$2,623,599			
				_			-			
		Е	stimated Project Cost (YOE\$)	\$2,354,155	\$269,444	\$0	\$2,623,599			

Monday, August 07, 2017 Page 88 of 104

Current Approved Project list with Approved Amendments



LEAD A	AGENCY	TriM	et						
PROJEC	T NAME	Bus Purchase (5339 Funds)							
Proje	ect IDs		Projec	t Description			Project Type		
ODOT KEY	19329	Bus Pu	rchase				Transit		
MTIP ID	70732								
RTP ID									
Ph	ase	Year	Fund Type	Federal	Minimum	Other	Total Amount		
				Amount	Local Match	Amount			
Transit		2017	5339 FTA Alt Analysis	\$3,168,908	\$792,227	\$25,000,000	\$28,961,135		
FY 15-18 Totals			\$3,168,908	\$792,227	\$25,000,000	\$28,961,135			
		E	stimated Project Cost (YOE\$)	\$3,168,908	\$792,227	\$25,000,000	\$28,961,135		

LEAD A	AGENCY	TriM	et						
PROJEC	T NAME	Bus Purchase (5339 Funds)							
Proje	ect IDs		Projec	t Description			Project Type		
ODOT KEY	19330	Bus Pu	rchase				Transit		
MTIP ID	70733								
RTP ID									
Ph	ase	Year	Fund Type	Federal	Minimum	Other	Total Amount		
				Amount	Local Match	Amount			
Transit		2017	5339 FTA Alt Analysis	\$3,263,976	\$815,994	\$25,000,000	\$29,079,970		
FY 15-18 Totals			FY 15-18 Totals	\$3,263,976	\$815,994	\$25,000,000	\$29,079,970		
							_		
		E	Estimated Project Cost (YOE\$)	\$3,263,976	\$815,994	\$25,000,000	\$29,079,970		

LEAD A	AGENCY	TriM	et							
PROJEC	T NAME	Bus P	urchase (5339 Funds)							
Proje	Project IDs		Projec	t Description			Project Type			
ODOT KEY 19331 Bus Purchase						Transit				
MTIP ID	70734	†								
RTP ID										
Ph	iase	Year	Fund Type	Federal	Minimum	Other	Total Amount			
				Amount	Local Match	Amount				
Transit		2018	5339 FTA Alt Analysis	\$3,361,895	\$840,474	\$25,000,000	\$29,202,369			
FY 15-18 Totals				\$3,361,895	\$840,474	\$25,000,000	\$29,202,369			
	<u> </u>	E	stimated Project Cost (YOE\$)	\$3,361,895	\$840,474	\$25,000,000	\$29,202,369			

Monday, August 07, 2017 Page 89 of 104

Current Approved Project list with Approved Amendments



LEAD A	AGENCY	TriM	et							
PROJEC	T NAME	Comr	Community Job Connector Shuttle 2018							
Proje	ect IDs		Projec	t Description			Project Type			
ODOT KEY	19712	-	nent a new job connector shutt		-		Transit			
MTIP ID	70857	District	d middle wage workers transit r	needs within the	e North Hillsboi	ro industrial				
RTP ID			Strict							
Ph	iase	Year	Fund Type	Federal	Minimum	Other	Total Amount			
				Amount	Local Match	Amount				
Transit		2018	5307 (50/50)	\$620,000	\$620,000	\$0	\$1,240,000			
FY 15-18 Totals				\$620,000	\$620,000	\$0	\$1,240,000			
		Е	Estimated Project Cost (YOE\$)	\$620,000	\$620,000	\$0	\$1,240,000			

LEAD A	AGENCY	TriM	et							
PROJEC	T NAME	FY16 Bus & Rail Preventive Maint								
Proje	Project IDs		Projec	ct Description			Project Type			
ODOT KEY	<b>DOT KEY</b> 19339 Capital Maintenance For Bus and Rail						Transit			
MTIP ID	70741									
RTP ID										
Ph	ase	Year	Fund Type	Federal	Minimum	Other	Total Amount			
				Amount	Local Match	Amount				
Transit		2016	5337	\$18,510,000	\$4,627,500	\$29,200,000	\$52,337,500			
FY 15-18 Totals			\$18,510,000	\$4,627,500	\$29,200,000	\$52,337,500				
	<u> </u>	E	Estimated Project Cost (YOE\$)	\$18,510,000	\$4,627,500	\$29,200,000	\$52,337,500			

LEAD AGENCY		TriM	et							
PROJEC	T NAME	FY16	FY16 Bus & Rail Preventive Maint (5307)							
Proje	ect IDs		Projec	t Description			Project Type			
ODOT KEY	19332	Capita	l Maintenance For Bus And Rail				Transit			
MTIP ID	70735									
RTP ID										
Ph	iase	Year	Fund Type	Federal	Minimum	Other	Total Amount			
				Amount	Local Match	Amount				
Transit		2017	5307	\$37,844,293	\$9,461,073	\$0	\$47,305,366			
FY 15-18 Totals			\$37,844,293	\$9,461,073	\$0	\$47,305,366				
						_				
	·	E	stimated Project Cost (YOE\$)	\$37,844,293	\$9,461,073	\$0	\$47,305,366			

Monday, August 07, 2017 Page 90 of 104

Current Approved Project list with Approved Amendments



LEAD A	AGENCY	TriM	et							
PROJEC	T NAME	FY17	FY17 Bus & Rail Preventive Maint							
Proje	ect IDs		Projec	t Description			Project Type			
ODOT KEY	19340	Capita	l Maintenance For Bus and Rail				Transit			
MTIP ID	70742									
RTP ID										
Ph	ase	Year	Fund Type	Federal	Minimum	Other	Total Amount			
				Amount	Local Match	Amount				
Transit		2017	5337	\$21,069,068	\$5,267,267	\$29,200,000	\$55,536,335			
FY 15-18 Totals			\$21,069,068	\$5,267,267	\$29,200,000	\$55,536,335				
Estimated Project Cost (YOE\$				\$21,069,068	\$5,267,267	\$29,200,000	\$55,536,335			

LEAD /	AGENCY	TriM	et					
PROJEC	T NAME	FY17 Bus & Rail Preventive Maint (5307)						
Proje	ect IDs		Projec	ct Description			Project Type	
ODOT KEY	19333	Capita	l Maintenance For Bus And Rail				Transit	
MTIP ID	70736							
RTP ID								
Ph	iase	Year	Fund Type	Federal	Minimum	Other	Total Amount	
				Amount	Local Match	Amount		
Transit		2017	5307	\$38,870,812	\$9,717,703	\$0	\$48,588,515	
FY 15-18 Totals			\$38,870,812	\$9,717,703	\$0	\$48,588,515		
		<u>'</u>						
Estimated Project Cost (YOE\$)				\$38,870,812	\$9,717,703	\$0	\$48,588,515	

LEAD A	AGENCY	TriM	et						
PROJEC	CT NAME	FY18	FY18 Bus & Rail Preventive Maint						
Project IDs			Projec	ct Description			Project Type		
ODOT KEY	19341	Capita	l Maintenance For Bus and Rail				Transit		
MTIP ID	70743								
RTP ID									
Pł	nase	Year	Fund Type	Federal	Minimum	Other	Total Amount		
				Amount	Local Match	Amount			
Transit		2018	5337	\$25,887,564	\$6,471,891	\$29,200,000	\$61,559,455		
FY 15-18 Totals				\$25,887,564	\$6,471,891	\$29,200,000	\$61,559,455		
					-				
Estimated Project Cost (YOE\$)				\$25,887,564	\$6,471,891	\$29,200,000	\$61,559,455		

Monday, August 07, 2017 Page 91 of 104

Current Approved Project list with Approved Amendments



LEAD A	AGENCY	TriM	et								
PROJEC	T NAME	FY18	FY18 Bus & Rail Preventive Maint (5307)								
Proje	ect IDs		Projec	ct Description			Project Type				
ODOT KEY	19334	Capita	l Maintenance For Bus And Rail	Transit							
MTIP ID	70737										
RTP ID											
Ph	ase	Year	Fund Type	Federal Amount	Minimum Local Match	Other Amount	Total Amount				
Transit		2018	5307 (FF91 - 80/20)	\$38,757,589	\$9,689,397	\$0	\$48,446,986				
FY 15-18 Totals				\$38,757,589	\$9,689,397	\$0	\$48,446,986				
				· ·			·				
		E	stimated Project Cost (YOE\$)	\$38,757,589	\$9,689,397	\$0	\$48,446,986				

LEAD A	AGENCY	TriM	et							
PROJEC	T NAME	FY18	FY18 TriMet Prevent Maint (Tod Fund Exchange)							
Proje	ect IDs		Projec	t Description			Project Type			
ODOT KEY	21126	Enable	s the annual Transit Oriented D	evelopment (To	OD) fund excha	nge to occur	Transit			
MTIP ID	71020	per								
RTP ID										
Ph	nase	Year	Fund Type	Federal	Minimum	Other	Total Amount			
				Amount	Local Match	Amount				
Other		2018	STP - Urban	\$3,105,713	\$355,463	\$0	\$3,461,176			
FY 15-18 Totals				\$3,105,713	\$355,463	\$0	\$3,461,176			
Estimated Project Cost (YOE				\$3,105,713	\$355,463	\$0	\$3,461,176			

LEAD /	AGENCY	TriMe	et						
PROJEC	CT NAME	High (	High Capacity Transit Bond - 2016						
Proje	ect IDs		Projec	ct Description			Project Type		
ODOT KEY 19351 Funding for development and const				action of the reg	gion's high capa	city transit	Transit		
MTIP ID	70715	system.	•						
RTP ID									
Ph	nase	Year	Fund Type	Federal	Minimum	Other	Total Amount		
				Amount	Local Match	Amount			
Other		2016	STP - Urban	\$5,000,000	\$572,272	\$0	\$5,572,272		
Other		2016	CMAQ	\$11,000,000	\$1,258,999	\$0	\$12,258,999		
FY 15-18 Tot			FY 15-18 Totals	\$16,000,000	\$1,831,271	\$0	\$17,831,271		
		·							
	<u> </u>	E	stimated Project Cost (YOE\$)	\$16,000,000	\$1,831,271	\$0	\$17,831,271		

Monday, August 07, 2017 Page 92 of 104

Current Approved Project list with Approved Amendments



LEAD /	AGENCY	TriMe	TriMet						
PROJEC	CT NAME	High (	High Capacity Transit Bond - 2017						
Proje	ect IDs		Projec	ct Description			Project Type		
ODOT KEY	19352	Fundin	g for the regions long term cor	nmitment to pa	y for developm	ent of the	Transit		
MTIP ID	70796	high ca	pacity transit (HCT) system.						
RTP ID									
Ph	nase	Year	Fund Type	Federal	Minimum	Other	Total Amount		
				Amount	Local Match	Amount			
Other		2017	STP - Urban	\$5,000,000	\$572,272	\$0	\$5,572,272		
Other		2017	CMAQ	\$11,000,000	\$1,258,999	\$0	\$12,258,999		
			FY 15-18 Totals	\$16,000,000	\$1,831,271	\$0	\$17,831,271		
Estimated Project Cost (YOE\$)				\$16,000,000	\$1,831,271	\$0	\$17,831,271		

LEAD A	AGENCY	TriMo	et						
PROJEC	CT NAME	High (	High Capacity Transit Bond - 2018						
Proje	ect IDs		Projec	ct Description			Project Type		
ODOT KEY	<b>ODOT KEY</b> 19353 Funding for the region's long term				o pay for develo	pment of the	Transit		
MTIP ID	70797	high ca	pacity transit (HCT) system.						
RTP ID		1							
Ph	nase	Year	Fund Type	Federal Amount	Minimum Local Match	Other Amount	Total Amount		
Other		2018	STP - Urban	\$5,000,000	\$572,272	\$0	\$5,572,272		
Other		2018	CMAQ - URBAN	\$11,000,000	\$1,258,999	\$0	\$12,258,999		
FY 15-18 Totals				\$16,000,000	\$1,831,271	\$0	\$17,831,271		
		E	stimated Project Cost (YOE\$)	\$16,000,000	\$1,831,271	\$0	\$17,831,271		

LEAD /	AGENCY	TriM	et					
PROJEC	CT NAME	Low or No-Emission (Lo-No) Bus Program - FY 16						
Proje	ect IDs		Projec	t Description			Project Type	
ODOT KEY	20578	Purcha	se zero emission battery electr	Transit				
MTIP ID	70868							
RTP ID								
Ph	nase	Year	Fund Type	Federal	Minimum	Other	Total Amount	
				Amount	Local Match	Amount		
Transit		2017	OTHER	\$0	\$0	\$3,258,235	\$3,258,235	
Transit		2017	5339 (c)	\$3,405,750	\$601,015	\$0	\$4,006,765	
FY 15-18 Total			FY 15-18 Totals	\$3,405,750	\$601,015	\$3,258,235	\$7,265,000	
Estimated Project Cost (YOE\$)				\$3,405,750	\$601,015	\$3,258,235	\$7,265,000	

Monday, August 07, 2017 Page 93 of 104

Current Approved Project list with Approved Amendments



LEAD A	AGENCY	TriM	et							
PROJEC	T NAME	North	North Hillsboro Job Connector Shuttle 2016							
Proje	ect IDs		Projec	t Description			Project Type			
ODOT KEY	19710		19710 North Hillsboro Job Conn		•	•	Transit			
MTIP ID	70849	K18309	om K18039 and K19332 per Me ).	tro resolution 1	L4-4665. Correc	t rounding on				
RTP ID		1								
Ph	ase	Year	Fund Type	Federal	Minimum	Other	Total Amount			
				Amount	Local Match	Amount				
Other		2017	5307 (50/50)	\$350,000	\$350,000	\$0	\$700,000			
FY 15-18 Totals				\$350,000	\$350,000	\$0	\$700,000			
Estimated Project Cost (YOE\$)				\$350,000	\$350,000	\$0	\$700,000			

LEAD A	AGENCY	TriM	et							
PROJEC	T NAME	North	North Hillsboro Job Connector Shuttle 2017							
Proje	ect IDs		Projec	t Description			Project Type			
ODOT KEY	19711	Implen	nent a new job connector shutt	Transit						
MTIP ID	70856	1	ting low and middle wage work ial District	ers transit need	ls within the No	rth Hillsboro				
RTP ID			Addition District							
Ph	ase	Year	Fund Type	Federal	Minimum	Other	Total Amount			
				Amount	Local Match	Amount				
Other		2017	5307 (50/50)	\$175,000	\$175,000	\$0	\$350,000			
FY 15-18 Totals				\$175,000	\$175,000	\$0	\$350,000			
						-				
		E	stimated Project Cost (YOE\$)	\$175,000	\$175,000	\$0	\$350,000			

LEAD /	AGENCY	TriM	et						
PROJEC	CT NAME	Open	Open Trip Planner (OTP) Project - FY16						
Proje	Project IDs		Projec	t Description			Project Type		
ODOT KEY	<b>POT KEY</b> 20665 Complete open platform for the integral				t and shared-us	e mobility	Other		
MTIP ID	70869	options	i.						
RTP ID									
Ph	nase	Year	Fund Type	Federal	Minimum	Other	Total Amount		
				Amount	Local Match	Amount			
Transit		2017	OTHER	\$0	\$0	\$114,500	\$114,500		
Transit		2017	5312 (80%)	\$678,000	\$169,500	\$0	\$847,500		
FY 15			FY 15-18 Totals	\$678,000	\$169,500	\$114,500	\$962,000		
		E	stimated Project Cost (YOE\$)	\$678,000	\$169,500	\$114,500	\$962,000		

Monday, August 07, 2017 Page 94 of 104

Current Approved Project list with Approved Amendments



LEAD A	AGENCY	TriM	et						
PROJEC	T NAME	Portla	Portland to Milwaukie Light Rail (FY15)						
Proje	ect IDs		Proje	ct Description			Project Type		
ODOT KEY	18055	Capita	l Project	Transit					
MTIP ID	70521								
RTP ID									
Ph	ase	Year	Fund Type	Federal Amount	Minimum Local Match	Other Amount	Total Amount		
Other		2015	5309 (50/50)	\$100,000,000	100,000,000	\$0	\$200,000,000		
			FY 15-18 Totals	\$100,000,000	100,000,000	\$0	\$200,000,000		
Estimated Project Cost (YOE\$)				\$100,000,000	100,000,000	\$0	\$200,000,000		

LEAD A	AGENCY	TriM	et					
PROJEC	T NAME	Portland to Milwaukie Light Rail (FY16)						
Project IDs			Proje	ct Description			Project Type	
ODOT KEY	19348	Capita	l Project	Transit				
MTIP ID	70750	†						
RTP ID		<u> </u>						
Ph	ase	Year	Fund Type	Federal	Minimum	Other	Total Amount	
				Amount	Local Match	Amount		
Transit		2016	5309 (50/50)	\$115,000,000	115,000,000	\$0	\$230,000,000	
FY 15-18 Totals			\$115,000,000	115,000,000	\$0	\$230,000,000		
		E	stimated Project Cost (YOE\$)	\$115,000,000	115,000,000	\$0	\$230,000,000	

LEAD AGENCY		TriM	et								
PROJEC	T NAME	Portla	Portland to Milwaukie Light Rail (FY17)								
Proje	ect IDs		Proje	ct Description			Project Type				
ODOT KEY	19349	1	oject extends light rail from PS				Transit				
MTIP ID	70751		Clackamas County. It includes a ar buses bicycles and pedestria		idge carrying lig	ht rail					
RTP ID			00000 2.07 0.00 0.00 0.00								
Ph	ase	Year	Fund Type	Federal	Minimum	Other	Total Amount				
				Amount	Local Match	Amount					
Transit		2017	5309 (50/50)	\$100,000,000	100,000,000	\$0	\$200,000,000				
FY 15-18 Totals				\$100,000,000	100,000,000	\$0	\$200,000,000				
						<u> </u>					
Estimated Project Cost (YOE\$)				\$100,000,000	100,000,000	\$0	\$200,000,000				

Monday, August 07, 2017 Page 95 of 104

Current Approved Project list with Approved Amendments



LEAD A	AGENCY	TriM	et							
PROJEC	T NAME	Portla	Portland to Milwaukie Light Rail (FY18)							
Proje	ect IDs		Proje	ct Description			Project Type			
ODOT KEY	19350		oject extends light rail from PS				Transit			
MTIP ID	70752		Clackamas County. It includes a ar buses bicycles and pedestria		idge carrying lig	ht rail				
RTP ID		1								
Ph	ase	Year	Fund Type	Federal Amount	Minimum Local Match	Other Amount	Total Amount			
Transit		2018	5309 (50/50)	\$100,000,000	100,000,000	\$0	\$200,000,000			
FY 15-18 Totals				\$100,000,000	100,000,000	\$0	\$200,000,000			
						<u> </u>				
Estimated Project Cost (YOE\$)				\$100,000,000	100,000,000	\$0	\$200,000,000			

LEAD /	AGENCY	TriM	et					
PROJEC	CT NAME	Powell-Division Corridor Safety & Access to Transit						
Proje	ect IDs		Projec	t Description			Project Type	
ODOT KEY	18840	Improv	ve safety active transportation a	access and trans	sit operations		System/corridor	
MTIP ID	70781						planning	
RTP ID								
Ph	nase	Year	Fund Type	Federal Amount	Minimum Local Match	Other Amount	Total Amount	
Preliminary	engineering	2016	State STP (M240)	\$502,488	\$57,512	\$0	\$560,000	
Constructio	n	2016	State STP (M240)	\$1,435,680	\$164,320	\$0	\$1,600,000	
FY 15-18 Totals			\$1,938,168	\$221,832	\$0	\$2,160,000		
		<u>'</u>		_			-	
		E	stimated Project Cost (YOE\$)	\$1,938,168	\$221,832	\$0	\$2,160,000	

LEAD /	AGENCY	TriM	TriMet							
PROJEC	CT NAME	Rail Preventive Maintenance (FY15)								
Proje	ect IDs		Projec	t Description			Project Type			
ODOT KEY	18041	Capita	l Maintenance For Rail				Transit			
MTIP ID	70527									
RTP ID										
Ph	nase	Year	Fund Type	Federal	Minimum	Other	Total Amount			
				Amount	Local Match	Amount				
Other		2015	5337	\$18,500,000	\$4,625,000	\$0	\$23,125,000			
Other		2015	OTHER	\$0	\$0	\$29,200,000	\$29,200,000			
			FY 15-18 Totals	\$18,500,000	\$4,625,000	\$29,200,000	\$52,325,000			
		E	stimated Project Cost (YOE\$)	\$18,500,000	\$4,625,000	\$29,200,000	\$52,325,000			

Monday, August 07, 2017 Page 96 of 104

Current Approved Project list with Approved Amendments



LEAD A	AGENCY	TriM	et							
PROJEC	T NAME	TriMe	TriMet - 5310 E&D Capital STP Transfer (2015-2017)							
Proje	ect IDs		Projec	t Description			Project Type			
ODOT KEY	19558	Mobili	ty Mgmt Purchase Service & Ve	hicle Purchase			Transit			
MTIP ID	70826									
RTP ID										
Ph	iase	Year	Fund Type	Federal Amount	Minimum Local Match	Other Amount	Total Amount			
Other		2015	State STP (M240)	\$2,284,757	\$261,501	\$0	\$2,546,258			
FY 15-18 Totals			\$2,284,757	\$261,501	\$0	\$2,546,258				
							`			
		E	Estimated Project Cost (YOE\$)	\$2,284,757	\$261,501	\$0	\$2,546,258			

LEAD AGENCY		TriM	et						
PROJEC	T NAME	TriMe	TriMet Bus/Rail Transit Enhancements (FY14)						
Proje	ect IDs		Projec	t Description			Project Type		
ODOT KEY	18050	1% Of	Sec 5307 Appropriations For Tra	ansit Amenities	Improvements	Such As Real-	Transit		
MTIP ID	70516	Time Si	gnage						
RTP ID									
Ph	nase	Year	Fund Type	Federal	Minimum	Other	<b>Total Amount</b>		
				Amount	Local Match	Amount			
Other		2017	5307 (FF91 - 80/20)	\$368,320	\$92,080	\$0	\$460,400		
FY 15-18 Totals			\$368,320	\$92,080	\$0	\$460,400			
							·		
		Е	stimated Project Cost (YOE\$)	\$368,320	\$92,080	\$0	\$460,400		

LEAD A	AGENCY	TriM	et							
PROJEC	T NAME	TriMo	TriMet Bus/Rail Transit Enhancements (FY15)							
Proje	ect IDs		Projec	t Description			Project Type			
ODOT KEY	18051	1% Of	Sec 5307 Appropriations For Tra	ansit Amenities	Improvements	Such As Real-	Transit			
MTIP ID	70517	Time Si	gnage							
RTP ID										
Ph	iase	Year	Fund Type	Federal	Minimum	Other	Total Amount			
				Amount	Local Match	Amount				
Other		2017	5307	\$380,000	\$95,000	\$0	\$475,000			
FY 15-18 Totals				\$380,000	\$95,000	\$0	\$475,000			
		E	stimated Project Cost (YOE\$)	\$380,000	\$95,000	\$0	\$475,000			

Monday, August 07, 2017 Page 97 of 104

Current Approved Project list with Approved Amendments



LEAD A	AGENCY	TriM	et						
PROJEC	T NAME	TriMe	TriMet Employer Program - 2015						
Proje	ect IDs		Projec	t Description			Project Type		
ODOT KEY	19053	TDM S	trategies to manage congestior	and reduce air	pollution		Transportation		
MTIP ID	70703						System Management		
RTP ID							Operations		
Ph	nase	Year	Fund Type	Federal Amount	Minimum Local Match	Other Amount	Total Amount		
				Amount	LOCAL IVIALCIT				
Other		2015	STP - Urban	\$459,973	\$52,646	\$0	\$512,619		
FY 15-18 Totals				\$459,973	\$52,646	\$0	\$512,619		
		_				<u> </u>			
		Е	stimated Project Cost (YOE\$)	\$459,973	\$52,646	\$0	\$512,619		

LEAD /	AGENCY	TriM	et					
PROJEC	CT NAME	TriMet Employer Program 2016						
Proje	ect IDs		Projec	t Description			Project Type	
ODOT KEY	19706	TDM S	trategies to manage congestion	and reduce air	pollution		TSMO/TDM	
MTIP ID	70841							
RTP ID								
Ph	nase	Year	Fund Type	Federal	Minimum	Other	Total Amount	
				Amount	Local Match	Amount		
Other		2016	STP - Urban	\$473,773	\$54,225	\$0	\$527,998	
FY 15-18 Totals				\$473,773	\$54,225	\$0	\$527,998	
		<u>'</u>		_				
		Е	stimated Project Cost (YOE\$)	\$473,773	\$54,225	\$0	\$527,998	

LEAD AGENCY		TriM	et							
PROJEC	T NAME	TriMo	TriMet Mass Transit Program (15-17)							
Proje	Project IDs		Projec	t Description			Project Type			
ODOT KEY	19912	19912 CATEGORY A VEHICLE REPLACEMENT - 5 VEHICLES								
MTIP ID	70866									
RTP ID										
Ph	iase	Year	Fund Type	Federal	Minimum	Other	Total Amount			
				Amount	Local Match	Amount				
Other		2017	State STP (M240)	\$2,018,924	\$231,075	\$0	\$2,249,999			
FY 15-18 Totals				\$2,018,924	\$231,075	\$0	\$2,249,999			
							`			
		E	Estimated Project Cost (YOE\$)	\$2,018,924	\$231,075	\$0	\$2,249,999			

Monday, August 07, 2017 Page 98 of 104

Current Approved Project list with Approved Amendments



LEAD AGENCY		TriM	et							
PROJEC	T NAME	TriMet Preventive Maintenance (TOD Program)								
Proje	ect IDs		Projec	t Description			Project Type			
ODOT KEY	19284	Bus an	d rail preventive maintenance.				Transit oriented			
MTIP ID	70670						development			
RTP ID										
Ph	nase	Year	Fund Type	Federal Amount	Minimum Local Match	Other Amount	Total Amount			
Other		2016	STP - Urban	\$3,021,148	\$345,784	\$0	\$3,366,932			
FY 15-18 Totals			\$3,021,148	\$345,784	\$0	\$3,366,932				
						<u> </u>				
Estimated Pro			Stimated Project Cost (YOE\$)	\$3,021,148	\$345,784	\$0	\$3,366,932			

LEAD A	AGENCY	TriM	et							
PROJEC	T NAME	TriMet Preventive Maintenance (TOD Program)								
Proje	Project IDs		Projec	t Description			Project Type			
ODOT KEY	19285	Bus an	d rail preventive maintenance.				Transit oriented			
MTIP ID	70670						development			
RTP ID										
Ph	nase	Year	Fund Type	Federal	Minimum	Other	Total Amount			
				Amount	Local Match	Amount				
Other		2017	STP - Urban	\$3,063,139	\$350,590	\$0	\$3,413,729			
FY 15-18 Totals			\$3,063,139	\$350,590	\$0	\$3,413,729				
	Estimated Project Cost (YOE				\$350,590	\$0	\$3,413,729			

LEAD A	AGENCY	TriM	et							
PROJEC	T NAME	TriMe	TriMet Preventive Maintenance (TOD Program)							
Proje	ect IDs		Projec	t Description			Project Type			
ODOT KEY	19286	Bus an	d rail preventive maintenance.				Transit oriented			
MTIP ID	70670	1					development			
RTP ID										
Ph	iase	Year	Fund Type	Federal	Minimum	Other	Total Amount			
				Amount	Local Match	Amount				
Other		2018	STP - Urban	\$3,105,713	\$355,463	\$0	\$3,461,176			
FY 15-18 Totals			\$3,105,713	\$355,463	\$0	\$3,461,176				
	<u> </u>	-								
			stimated Project Cost (YOE\$)	\$3,105,713	\$355,463	\$0	\$3,461,176			

Monday, August 07, 2017 Page 99 of 104

Current Approved Project list with Approved Amendments



LEAD A	AGENCY	TriM	et							
PROJEC	T NAME	TriMe	TriMet Regional Travel Options Program (2017)							
Proje	ect IDs		Projec	t Description			Project Type			
ODOT KEY	21122	The Re	gional Travel Options (RTO) pro		Other					
MTIP ID	71021									
RTP ID										
Ph	iase	Year	Fund Type	Federal Amount	Minimum Local Match	Other Amount	Total Amount			
Other		2017	STP - Urban	\$487,986	\$55,852	\$0	\$543,838			
FY 15-18 Totals				\$487,986	\$55,852	\$0	\$543,838			
							`			
Estimated			stimated Project Cost (YOE\$)	\$487,986	\$55,852	\$0	\$543,838			

LEAD /	AGENCY	TriM	et						
PROJEC	CT NAME	TriMe	TriMet-5310 E&D Transit Capital (17-19)						
Proje	Project IDs		Projec	t Description			Project Type		
ODOT KEY	21106	Vehicle	e Purchase and contracted serv	Transit					
MTIP ID	71027								
RTP ID									
Ph	nase	Year	Fund Type	Federal	Minimum	Other	Total Amount		
				Amount	Local Match	Amount			
Other		2017	STBG - STATE	\$3,201,779	\$366,458	\$0	\$3,568,237		
FY 15-18 Totals			\$3,201,779	\$366,458	\$0	\$3,568,237			
				_					
Estimated Project Cost (YOE\$)				\$3,201,779	\$366,458	\$0	\$3,568,237		

LFAD A	AGENCY	Tuala	tin Hills PRD						
	T NAME		Beaverton Creek Trail: Westside Trail - SW Hocken Ave						
Proje	ect IDs		Projec	t Description			Project Type		
ODOT KEY	19357	The pro	oject will design and construct a	a 1.4-mile multi	use off-street ti	rail along the	Trail		
MTIP ID	70689		iMet light rail corridor between the Westside Regional Trail and SW Hocken venue in Beaverton.						
RTP ID	10811								
Ph	iase	Year	Fund Type	Federal	Minimum	Other	Total Amount		
				Amount	Local Match	Amount			
Planning		2016	STP - Urban	\$800,000	\$91,564	\$0	\$891,564		
FY 15-18 Totals			\$800,000	\$91,564	\$0	\$891,564			
		<u> </u>							
Estimated Project Cost (			stimated Project Cost (YOE\$)	\$800,000	\$91,564	\$0	\$891,564		

Monday, August 07, 2017 Page 100 of 104

Current Approved Project list with Approved Amendments



LEAD A	AGENCY	Tuala	atin Hills PRD							
PROJEC	TNAME	West	Westside Trail: Rock Creek Trail - Bronson Creek Trail							
Proje	ect IDs		Projec	t Description			Project Type			
ODOT KEY	17273		oposed project is to design and	construct a ter	n-foot wide pav	ed multiple-	Trail			
MTIP ID	70010	use tra	rail.							
RTP ID	10813									
Ph	iase	Year	Fund Type	Federal	Minimum	Other	Total Amount			
				Amount	Local Match	Amount				
Construction	n	2015	TAP Metro	\$1,597,491	\$182,840	\$0	\$1,780,331			
FY 15			FY 15-18 Totals	\$1,597,491	\$182,840	\$0	\$1,780,331			
			Prior Years' Totals	\$801,847	\$91,776	\$0	\$893,623			
			Estimated Project Cost (YOE\$)	\$2,399,338	\$274,616	\$0	\$2,673,954			

LEAD /	AGENCY	Was	hington County								
PROJEC	CT NAME	Basalt Creek Ext: Grahams Ferry Rd - Boones Ferry Rd.									
Proje	ect IDs		Projec	t Description			Project Type				
ODOT KEY	19358		I the new east-west arterial from		•	•	Roadway and				
MTIP ID	70789	Road a	nd provide access between I-5 a	and the Basalt C	Creek industrial	area.	bridge				
RTP ID											
Ph	nase	Year	Fund Type	Federal	Minimum	Other	Total Amount				
				Amount	Local Match	Amount					
Preliminary	engineering	2016	STP - Urban	\$2,132,000	\$244,017	\$0	\$2,376,017				
FY 15-18 Totals			FY 15-18 Totals	\$2,132,000	\$244,017	\$0	\$2,376,017				
		E	Estimated Project Cost (YOE\$)	\$2,132,000	\$244,017	\$0	\$2,376,017				

LEAD /	AGENCY	Wash	nington County						
PROJEC	CT NAME	Beef	Beef Bend Culvert Replacement						
Proje	Project IDs		Projec	t Description			Project Type		
ODOT KEY	19749	Replac	e culvert repair embankment a	nd repave dama	aged area		Other		
MTIP ID	70848								
RTP ID									
Ph	nase	Year	Fund Type	Federal	Minimum	Other	<b>Total Amount</b>		
				Amount	Local Match	Amount			
Preliminary	engineering	2016	Emergency Relief	\$227,017	\$25,983	\$0	\$253,000		
Purchase rig	ght of way	2017	Emergency Relief	\$12,562	\$1,438	\$0	\$14,000		
Constructio	n	2017	Emergency Relief	\$1,094,706	\$125,294	\$0	\$1,220,000		
FY 15-18 Totals		\$1,334,285	\$152,715	\$0	\$1,487,000				
		E	stimated Project Cost (YOE\$)	\$1,334,285	\$152,715	\$0	\$1,487,000		

Monday, August 07, 2017 Page 101 of 104

Current Approved Project list with Approved Amendments



LEAD A	AGENCY	Wash	nington County							
PROJEC	CT NAME	Corne	Cornell Rd/Cornelius Pass Rd Adaptive System							
Proje	ect IDs		Projec	t Description			Project Type			
ODOT KEY	18317	Design	expansion of adaptive traffic si	gnal system; ad	ld bicycle detec	tion	Transportation			
MTIP ID	70654	<del>-</del>		System Management						
RTP ID							Operations			
Pł	nase	Year	Fund Type	Federal	Minimum	Other	Total Amount			
				Amount	Local Match	Amount				
Preliminary	engineering	2015	OTHER	\$0	\$0	\$111,445	\$111,445			
Constructio	n	2015	OTHER	\$0	\$0	\$334,336	\$334,336			
FY 15-18 Totals				\$0	\$0	\$445,781	\$445,781			
	Estimated Project Cost (YOE\$				\$0	\$445,781	\$445,781			

LEAD A	AGENCY	Wash	Washington County								
PROJEC	CT NAME	NW Brookwood Pkwy: NW Meek Rd - NW Shute Rd									
Proje	ect IDs		Projec	t Description			Project Type				
ODOT KEY	19466		Viden roadway to 7 lanes with bike lanes and sidewalks. Close off Meek Rd								
MTIP ID	70813	access	to Brookwood				bridge				
RTP ID											
Ph	nase	Year	Fund Type	Federal	Minimum	Other	Total Amount				
				Amount	Local Match	Amount					
Preliminary	engineering	2015	OTHER	\$0	\$0	\$252,000	\$252,000				
Preliminary	engineering	2015	JTA	\$0	\$0	\$1,148,000	\$1,148,000				
Constructio	n	2015	OTHER	\$0	\$0	\$1,388,000	\$1,388,000				
Constructio	n	2015	JTA	\$0	\$0	\$8,212,000	\$8,212,000				
Purchase rig	ght of way	2016	JTA	\$0	\$0	\$1,640,000	\$1,640,000				
Purchase rig	ght of way	2016	OTHER	\$0	\$0	\$360,000	\$360,000				
			FY 15-18 Totals	\$0	\$0	\$13,000,000	\$13,000,000				
		E	stimated Project Cost (YOE\$)	\$0	\$0	\$13,000,000	\$13,000,000				

LEAD A	AGENCY	Wash	nington County						
PROJEC	CT NAME	SW O	SW Oleson Road: Fanno Creek Bridge						
Proje	ect IDs		Projec	t Description			Project Type		
ODOT KEY	17414	Bridge	Replacement (BR #671201) and	d project develo	pment for road	d realignment	Roadway and		
MTIP ID	70417						bridge		
RTP ID									
Ph	nase	Year	Fund Type	Federal	Minimum	Other	Total Amount		
				Amount	Local Match	Amount			
Constructio	n	2015	HBRR -85% ON/OFF	\$2,692,007	\$308,112	\$0	\$3,000,119		
Constructio	n	2015	HPP	\$538,380	\$61,620	\$0	\$600,000		
			FY 15-18 Totals	\$3,230,387	\$369,732	\$0	\$3,600,119		
			Prior Years' Totals	\$1,674,770	\$191,684	\$315,000	\$2,181,454		
	<u> </u>	E	stimated Project Cost (YOE\$)	\$4,905,157	\$561,416	\$315,000	\$5,781,573		

Monday, August 07, 2017 Page 102 of 104

Current Approved Project list with Approved Amendments



LEAD A	AGENCY	Wash	nington County					
PROJEC	T NAME	Tualatin - Sherwood Rd OR99W - Teton Ave						
Proje	ect IDs		Project Description					
ODOT KEY	17461	Upgrad	de traffic signal systems and ins	tall video detec	tion system.		Transportation	
MTIP ID	70412						System	
IVITIF ID	70412						Management	
RTP ID							Operations	
Pł	iase	Year	Fund Type	Federal	Minimum	Other	Total Amount	
				Amount	Local Match	Amount		
Other		2015	STP - Urban	\$224,325	\$25,675	\$0	\$250,000	
Constructio	n	2015	STP - Urban	\$911,795	\$104,359	\$0	\$1,016,154	
Constructio	n	2015	OTHER	\$0	\$0	\$233,846	\$233,846	
FY 15-18 Totals			\$1,136,120	\$130,034	\$233,846	\$1,500,000		
			Prior Years' Totals	\$538,380	\$61,620	\$0	\$600,000	
		E	stimated Project Cost (YOE\$)	\$1,674,500	\$191,654	\$233,846	\$2,100,000	

LEAD AGENCY		Washington County						
PROJECT NAME		Washington County Arterial Pedestrian Crossings						
Project IDs		Project Description					Project Type	
ODOT KEY	19359	-	The project will look at specific roadway segments to enhance existing and create				Pedestrian	
MTIP ID	70691		new designated arterial crossings along Walker Road Baseline Road Cornell Road  85th and 170th Avenues.					
RTP ID	10851							
Ph	nase	Year	Fund Type	Federal	Minimum	Other	Total Amount	
				Amount	Local Match	Amount		
Design option alternative		2016	STP - Urban	\$636,000	\$72,793	\$0	\$708,793	
FY 15-18 Totals				\$636,000	\$72,793	\$0	\$708,793	
Estimated Project Cost (YOE\$)				\$636,000	\$72,793	\$0	\$708,793	

LEAD AGENCY		Wilsonville						
PROJECT NAME		French Prairie Bridge: Boones Ferry Rd - Butteville Rd						
Project IDs		Project Description					Project Type	
ODOT KEY	17264		Planning and project development work to prepare for the construction of a new					
MTIP ID	70001	bicycle	bicycle/pedestrian/emergency vehicle only bridge crossing the Willamette River.					
RTP ID	10133							
Ph	nase	Year	Fund Type	Federal	Minimum	Other	<b>Total Amount</b>	
				Amount	Local Match	Amount		
Design option alternative		2015	STP - Urban	\$1,250,000	\$143,068	\$0	\$1,393,068	
FY 15-18 Totals			\$1,250,000	\$143,068	\$0	\$1,393,068		
		·						
Estimated Project Cost (YOE\$)				\$1,250,000	\$143,068	\$0	\$1,393,068	

Monday, August 07, 2017 Page 103 of 104

Current Approved Project list with Approved Amendments



LEAD AGENCY		Wilsonville							
PROJECT NAME		Kinsman Road: SW Boeckman to SW Barbur							
Project IDs			Project Type						
ODOT KEY	14429	This pr	This project would extend Kinsman Road from Barber Street on the south to				Roadway and		
MTIP ID	70093	Boeckm	Boeckman Road on the north.				bridge		
RTP ID		1							
Pł	Phase		Fund Type	Federal	Minimum	Other	Total Amount		
				Amount	Local Match	Amount			
Purchase rig	ght of way	2015	OTHER	\$0	\$0	\$816,000	\$816,000		
Constructio	n	2016	State STP (M240)	\$2,230,000	\$255,233	\$0	\$2,485,233		
Constructio	Construction		OTHER	\$8,671,667	\$0	\$0	\$8,671,667		
			FY 15-18 Totals	\$10,901,667	\$255,233	\$816,000	\$11,972,900		
		_	Prior Years' Totals	\$1,400,000	\$160,236	\$455	\$1,560,691		
		E	stimated Project Cost (YOE\$)	\$12,301,667	\$415,469	\$816,455	\$13,533,591		

LEAD AGENCY		Wilso	onville					
PROJECT NAME		Tooze Rd: 110th Ave - Grahams Ferry Rd (Wilsonville)						
Project IDs			Project Type					
ODOT KEY	17212	Improv	mprovements to a portion of Tooze Road				Roadway and	
MTIP ID	70112	_						
RTP ID								
Ph	iase	Year	Fund Type	Federal	Minimum	Other	Total Amount	
				Amount	Local Match	Amount		
Construction		2017	OTHER	\$0	\$0	\$5,944,840	\$5,944,840	
			FY 15-18 Totals	\$0	\$0	\$5,944,840	\$5,944,840	
			Prior Years' Totals	\$799,863	\$0	\$492,960	\$1,292,823	
		E	stimated Project Cost (YOE\$)	\$799,863	\$0	\$6,437,800	\$7,237,663	

LEAD AGENCY		Wilsonville						
PROJECT NAME		Wilsonville Mass Transit Program (15-17)						
Project IDs			Project Type					
ODOT KEY	19911	CATEG	CATEGORY A VEHICLE REPLACEMENT - 1 VEHICLE				Transit	
MTIP ID	70865							
RTP ID								
Ph	iase	Year	Fund Type	Federal	Minimum	Other	Total Amount	
				Amount	Local Match	Amount		
Other		2017	State STP (M240)	\$381,353	\$43,648	\$0	\$425,001	
FY 15-18 Totals			\$381,353	\$43,648	\$0	\$425,001		
Estimated Project Cost (YOE\$)				\$381,353	\$43,648	\$0	\$425,001	

Monday, August 07, 2017 Page 104 of 104