

Amended as of August 31, 2017

oregonmetro.gov

Metro 600 NE Grand Ave. Portland, OR 97232-2736 503-797-1700 As the metropolitan planning organization for the Portland region, Metro is required to prepare the MTIP, documenting funded projects scheduled for the next four years.

The MTIP is incorporated without change into the <u>State Transportation Improvement Program</u>, Oregon's statewide four-year transportation capital improvement program. Like the MTIP, Oregon's STIP covers a four-year construction period, and is updated every two to three years.

The MTIP (and STIP) are "living" documents, subject to updates through an amendment process. The project programming tables in this report have been updated to include the MTIP amendments approved and processed prior to the date of this report. The adopted version of the 2015-18 MTIP can be found in its entirety here: 2015-18 MTIP

## **MTIP** Content and Timeline

The 2015-2018 MTIP represents an overall capital expenditure program for the regional transportation system in a four-year timeframe. The transportation investments identified in the MTIP serves as a snapshot of the transportation expenditures for the Portland urbanized area during the four-year period beginning October 1, 2014 and ending September 30, 2018 (federal fiscal years 2015 through 2018). Context within the MTIP includes: the amount and type of federal funding being allocated to a specific transportation project, the amount of local dollars provided as match, and how much is estimated to be spent in each year. All transportation investments (i.e. projects) in the MTIP must address federally funded highway, public transit, and state or locally funded projects which have measurable affects to the region's air quality. The most detailed information is required for federally funded projects. For federal projects, the MTIP must:

- describe the projects sufficiently to determine their air quality effects;
- identify the type of federal funding that will be used, and the amount of local matching funds;
- schedule the anticipated year in which money will be committed to a particular project; and specify the phases of work to be supported by identified funds (e.g., construction, right-of-way acquisition or design);
- include total project cost; and
- show prior allocations.

### **MTIP Programming**

Programming of funds refers to the assignment of transportation investments by phase (planning, project development, preliminary engineering, final design, right-of-way and construction) to the types of federal funds and expected years of expenditure. Metro works in cooperation with all of the region's local agencies, the regional transportation agencies, and ODOT to incorporate all the federally funded and regionally significant projects into the MTIP. Metro staff coordinates with sponsoring agencies to determine the expected timing of project phases and seeks to schedule expected revenue to planned work phases in each year of the program. The goal is to assure that all regionally funded projects are able to advance in a timely, logical fashion. Typically, this involves transportation funding being split into different fiscal years with preliminary engineering in year one, right-of-way acquisition in year two and construction in year three. It is very rare that a project can execute more than one phase of work in a single year.

#### **MTIP Amendments**

#### **Background: The Need for MTIP Amendments**

23 CFR 450.324 identifies MTIP requirements when the MTIP updated. In between MTIP Updates, US DOT authorizes modifications to the MTIP that do not result or contribute to increases mobile emissions and negatively regional air conformity, or negatively impact the fiscal constraint to the degree that the MTIP fiscal constraint finding would be invalidated. From initial federal award/allocation through programming and fund obligation to implementation and final project delivery, the federal transportation process could be described as living and ever changing. 23 CFR 450.326 acknowledges that periodic project modifications in scope, funding, work elements, etc.

will need to occur and modifications to projects programmed in the MTIP via amendments will have to be completed.

Projects programmed in the MTIP are to be maintained as accurately as currently approved. Therefore, if a required change to a project emerges during project development, or other implementation phases, the project in the MTIP also needs to be amended to reflect the change. However, USDOT has placed limits on the degree and types of changes allowed through an MTIP amendment process. Generally, the MTIP amendment process is governed under the following basic rules for project changes:

- Any and all changes must result in the project still being consistent with the original approved project in the RTP.
- The changes result in a project that still supports the goals and strategies of the RTP.
- The impact of the changes does not negatively result in higher emissions or negatively impact air conformity.
- The changes do not negatively impact the fiscal constraint finding for the RTP and/or MTIP.
- The changes will be made in a transparent and open process allowing necessary public review/and comment for major and significant project changes that are allowed through an MTIP amendment.
- The changes are necessary to ensure the MTIP and the draft environmental document match.

#### **Objectives of the MTIP Amendment Process**

Developing, implementing, and managing MTIP amendments must adhere to the above basic rules and meet seven key objectives. The objectives are:

- 1. Ensure that federal requirements are properly met for use of available federal funds, including the requirement that projects using federal funds, and all projects of regional significance are included in the TIP and that the projects are consistent with the financially constrained element of the RTP.
- 2. Ensure regional consideration of proposed amendments having an impact on the priority for use of limited available resources or having an effect on other parts of the transportation system, other modes of transportation or other jurisdictions.
- 3. Ensure that the responsibilities for project management and cost control remain with the agency sponsoring the project.
- 4. Authorize routine amendments to the MTIP to proceed expeditiously to avoid unnecessary delays and committee activity.
- 5. Provide for dealing with emergency situations.
- 6. Ensure projects are progressing to fully obligate annual funding in order to avoid a lapse of funds.
- 7. The changes required through the amendment do not violate any of the six core amendment rules stated on the previous page.

# Frequently Used Terms in the MTIP Programming Table

ODOT Key	This is a unique identification number assigned to a program or a project
	by the ODOT to organize all transportation projects within the State
	Transportation Improvement Program (STIP).
MTIP ID	This is a unique identification number assigned to a program or project by
	the MPO (Metro) to organize all transportation projects within the
	Metropolitan Transportation Improvement Program (MTIP).
RTP ID	This is a unique identification number assigned to a program or project by
	the MPO (Metro) to organize all transportation projects within the long
	range Regional Transportation Plan.
Project Type	This is the primary mode for the project.
Lead Agency	The agency that is contractually responsible for managing and delivering
	the project.
Phase	The type of work being completed on the project with funds programmed
	for the fiscal year identified. Includes:
	Planning: activities associated with preparing for projects for
	implementation, from broad systems planning to project development
	activities.
	Preliminary engineering: work to create construction and
	environmental documents.
	<b>Right of way:</b> activities associated with investigating needs for use of land
	for the construction or operation of a project.
	<b>Construction:</b> activities associated with the physical construction of a
	project.
	<b>Other:</b> Activities for programs or projects not defined by one of the other
	phase activities defined above.
Year	The programming year is the federal fiscal year funds are expected to be
	available for the project. The federal fiscal year begins October 1st of the
	year prior to the identified year (FFY 2018 is October 1, 2017 through
Fund Tyme	September 30, 2018). Description of the federal, state or local funds assigned to a project phase
Fund Type	
Federal	Federal funding authority made available to a project to reimburse eligible
Amount	project related expenses.
Minimum	Funding required to be provided by the lead agency to qualify for the
Local Match	federal funding authority programmed to the project.
Other	Additional funding from non-federal sources identified as available to the
Amount	project.
<b>Total Amount</b>	The amount of funding programmed as available to the project within the
	timeframe of the 2015-2018 Metropolitan Transportation Improvement
	Program.
Estimated	This includes cost of the project spent prior to 2015 and costs that may be
<b>Total Project</b>	necessary to complete the project after 2018.
Cost	
YOE\$	All funds programmed in the FY15-18 MTIP are represented in year of
	expenditure (YOE) dollars.

## List of Acronyms

AC Advance Construct (State Fund Type) **ADA** Americans with Disabilities Act **AQMA** Air Quality Maintenance Area **ARTS** All Roads Transportation Safety **ATMS** Advanced Traffic Management System CAAA Clean Air Act Amendments of 1990 (Federal) **CMAQ** Congestion Mitigation and Air Quality (Federal Program/Fund Type) **CONS** Construction (Project Phase) **DEIS** Draft Environmental Impact Statement **DEQ** Department of Environmental Quality (State) DOA Design Option Alternatives (Project Phase) **EPA** Environmental Protection Agency FAST Fixing America's Surface Transportation (Federal Authorization Bill) FDE Final Design and Engineering (Project Phase) **FEIS** Final Environmental Impact Statement **FFO** Full Federal Oversight FHWA Federal Highway Administration FTA Federal Transit Administration HCT High-Capacity Transit **HOV** High-Occupancy Vehicle HSIP Highway Safety Improvement Program (Federal Program/Fund Type) **IOF** Immediate Opportunity Fund (State Fund Type) **ISTEA** Intermodal Surface Transportation Efficiency Act of 1991 (Federal Authorization Bill) **ITS** Intelligent Transportation System JPACT Joint Policy Advisory Committee on Transportation JTA Jobs and Transportation Act (State Program and Fund Type) LCDC Land Conservation and Development Commission (State) LOS Level of Service LRT Light Rail Transit (MAX) MAP-21 Moving Ahead Towards Progress in the 21st Century (Federal Authorization Bill) MAX Metropolitan Area Express (TriMet's Light Rail System)

**MIS** Major Investment Study **MPO** Metropolitan Planning Organization (Metro) **MSTIP** Major Streets Improvement Program **MTIP** Metropolitan Transportation Improvement Program NAAQS National Ambient Air Quality Standards (Federal) **NEPA** National Environmental Protection Act (Federal) **NHFP** National Highway Freight Program (Federal Program/Fund Type) **NHPP** National Highway Performance Program (Federal Program/Fund Type) **NHS** National Highway System **OAR** Oregon Administrative Rules **ODOT** Oregon Department of Transportation (State) **ORS** Oregon Revised Statutes (State) **OTC** Oregon Transportation Commission (State) **PD** Project Development (Project Phase) **PE** Preliminary Engineering (Project Phase) **PERC** Public Engagement Review Committee **RFP** Regional Framework Plan (Metro) **ROW** Right-of-Way (Project Phase) **RTC** Regional Transportation Council (MPO for Southwest Washington) **RTO** Regional Travel Options (Metro Program) **RTP** Regional Transportation Plan (Metro) **RUGGO** Regional Urban Growth Goals and **Objectives** (Metro) SIP Oregon State (Air Quality) Implementation Plan **SMART** South Metro Area Regional Transit (Wilsonville) **SOV** Single-Occupancy Vehicle SPR State Planning and Research (Federal Program/Fund Type) **STBG** Surface Transportation Block Grant (Federal Program/Fund Type) **STIP** Statewide Transportation Improvement Program **STP** Surface Transportation Program (Federal Fund Type)

- TA Transportation Alternatives (Federal Program/Fund Type) TAZ Transportation Analysis Zones TCM Transportation Control Measures TDM Transportation Demand Management TMA Transportation Management Area (Federal) TMA Transportation Management Association (Local) TOD Transit-Oriented Development TPAC Transportation Policy Alternatives Committee (Regional) TPR Transportation Planning Rule (State)
- TRILOC TriMet Local Funds TriMet Tri-County Metropolitan Transportation District TSM Transportation System Management TSMO Transportation System Management and Operations (Metro Program) USDOT United States Department of Transportation VMT Vehicle Miles Traveled WSDOT Washington State Department of Transportation YOE Year of Expenditure (dollars)



LEAD AGENCY		Amtr	ak						
PROJEC	T NAME	AMTE	AMTRAK CASCADES PASSENGER RAIL OPERATION 2015-2018						
Proje	ect IDs		Projec	t Description			Project Type		
ODOT KEY	19633		perations and maintenance costs for Amtrak Cascades passenger rail service in Other e Portland Metro area						
MTIP ID	70837	the Por							
RTP ID									
Ph	ase	Year	Fund Type	Federal Amount	Minimum Local Match	Other Amount	Total Amount		
Other		2016	CMAQ - State	\$8,588,799	\$983,026	\$0	\$9,571,825		
			FY 15-18 Totals	\$8,588,799	\$983,026	\$0	\$9,571,825		
		E	stimated Project Cost (YOE\$)	\$8,588,799	\$983,026	\$0	\$9,571,825		

LEAD AGENCY		Beav	erton					
PROJEC	CT NAME	Cresc	ent Connection: Cedar Hills Bl	vd Lombard				
Proje	ect IDs		Projec	t Description			Project Type	
ODOT KEY	18173	Bike ar	nd Pedestrian Facilities		Bike			
MTIP ID	70601							
RTP ID		1						
Pł	nase	Year	Fund Type	Federal	Minimum	Other	Total Amount	
				Amount	Local Match	Amount		
Purchase rig	ght of way	2015	State STP (L240)	\$441,619	\$50,545	\$0	\$492,164	
Constructio	n	2015	State STP (L240)	\$160,763	\$18,400	\$0	\$179,163	
Constructio	n	2015	OTHER	\$0	\$0	\$2,162,837	\$2,162,837	
			FY 15-18 Totals	\$602,382	\$68,945	\$2,162,837	\$2,834,164	
	Prior Years' Totals         \$597,618         \$68,400         \$0						\$666,018	
	Estimated Project Cost (YOE\$) \$1,200,000 \$137,345 \$2,162,837							

LEAD /	AGENCY	Beav	erton				
PROJEC		OR21	0: SW Scholls Ferry Rd to SW H	Iall ITS			
Proje	ect IDs		Projec	t Description			Project Type
ODOT KEY	21121	Throug	gh this project the city of Beave	ignal Control	Transportation		
MTIP ID	71018	+					System
	/1018	-					Management
RTP ID							Operations
Ph	nase	Year	Fund Type	Federal	Minimum	Other	Total Amount
				Amount	Local Match	Amount	
Preliminary	engineering	2017	STP - Urban	\$134,595	\$15,405	\$0	\$150,000
Other		2017	STP - Urban	\$310,466	\$35,534	\$0	\$346,000
Constructio	n	2018	STP - Urban	\$305,082	\$34,918	\$0	\$340,000
	FY 15-18 Totals				\$85,857	\$0	\$836,000
		E	stimated Project Cost (YOE\$)	\$750,143	\$85,857	\$0	\$836,000



LEAD /	AGENCY	Clack	amas County						
PROJEC	CT NAME	Clack	Clackamas County Regional Freight ITS Project						
Proje	ect IDs		Projec	t Description			Project Type		
ODOT KEY	18001		ves the reliability of the regiona	•	Roadway and				
MTIP ID	70478	delay ir	lay in known congested areas though a variety of ITS system enhancements. bridge						
RTP ID									
Ph	nase	Year	Fund Type	Federal	Minimum	Other	Total Amount		
				Amount	Local Match	Amount			
Preliminary	engineering	2017	STP - Urban	\$311,542	\$35,657	\$0	\$347,199		
Constructio	n	2018	STP - Urban	\$1,524,620	\$174,500	\$0	\$1,699,120		
			FY 15-18 Totals	\$1,836,162	\$210,157	\$0	\$2,046,319		
			Prior Years' Totals	\$183,838	\$21,041	\$0	\$204,879		
		E	stimated Project Cost (YOE\$)	\$2,020,000	\$231,198	\$0	\$2,251,198		

LEAD AGENCY		amas County						
T NAME	Jennir	ngs Ave: OR 99E to Oatfield Rd						
ect IDs		Projec	t Description			Project Type		
19276	The pro	oject will construct curb tight si	ennings Ave	Pedestrian				
70674	betwee	een OR 99E (McLoughlin Blvd) and Oatfield Rd.						
	1							
ase	Year	Fund Type	Federal	Minimum	Other	Total Amount		
			Amount	Local Match	Amount			
engineering	2017	STP - Urban	\$583,245	\$66,755	\$0	\$650,000		
ht of way	2018	STP - Urban	\$403,785	\$46,215	\$0	\$450,000		
า	2018	STP - Urban	\$2,638,253	\$301,960	\$0	\$2,940,213		
		FY 15-18 Totals	\$3,625,283	\$414,930	\$0	\$4,040,213		
	E	stimated Project Cost (YOE\$)	\$3,625,283	\$414,930	\$0	\$4,040,213		
	T NAME ct IDs 19276 70674 ase engineering ht of way	T NAMEJenninct IDsThe product19276The product70674betweenaseYearengineering2017ht of way201802018	T NAMEJennings Ave: OR 99E to Oatfield Rdct IDsProject19276The project will construct curb tight si between OR 99E (McLoughlin Blvd) and70674YearaseYearFund Typeengineering2017STP - Urbanht of way2018STP - Urbann2018STP - Urban	T NAME       Jennings Ave: OR 99E to Oatfield Rd         ct IDs       Project Description         19276       The project will construct curb tight sidewalks and bil         70674       between OR 99E (McLoughlin Blvd) and Oatfield Rd.         ase       Year       Fund Type       Federal Amount         engineering       2017       STP - Urban       \$583,245         ht of way       2018       STP - Urban       \$403,785         n       2018       STP - Urban       \$2,638,253         FY 15-18 Totals       \$3,625,283	T NAME       Jennings Ave: OR 99E to Oatfield Rd         ct IDs       Project Description         19276       The project will construct curb tight sidewalks and bike lanes along Jack between OR 99E (McLoughlin Blvd) and Oatfield Rd.         70674       Year       Fund Type       Federal Amount       Minimum Local Match         ase       Year       Yurban       \$583,245       \$66,755         ht of way       2018       STP - Urban       \$403,785       \$46,215         n       2018       STP - Urban       \$2,638,253       \$301,960         FY 15-18 Totals       \$3,625,283       \$414,930	T NAME ct IDsJennings Ave: OR 99E to Oatfield Rd19276 19276The project will construct curb tight sidewalks and bike lanes along Jennings Ave between OR 99E (McLoughlin Blvd) and Oatfield Rd.70674YearFund TypeFederal AmountMinimum Local MatchaseYearFund TypeFederal AmountMinimum Local MatchOther Amountengineering2017STP - Urban\$583,245\$66,755\$00ht of way2018STP - Urban\$403,785\$46,215\$0002018STP - Urban\$2,638,253\$301,960\$00FY 15-18 Totals\$3,625,283\$414,930\$0		

LEAD A	AGENCY	Clack	amas County					
PROJEC	T NAME	SE 12	Oth Ave Extension: S of SE Cap	os Rd.				
Proje	ect IDs		Projec	t Description			Project Type	
ODOT KEY	18414	Constru	uct new section of public road v	Roadway and				
MTIP ID	70633		bridge					
RTP ID								
Ph	ase	Year	Fund Type	Federal	Minimum	Other	Total Amount	
				Amount	Local Match	Amount		
Construction	n	2016	IOF (S600)	\$0	\$0	\$500,000	\$500,000	
			FY 15-18 Totals	\$0	\$0	\$500,000	\$500,000	
		E	stimated Project Cost (YOE\$)	\$0	\$0	\$500,000	\$500,000	



LEAD									
PROJEC		SE 12	2nd Ave & 132nd Avenue: Side	walk Connection	ons				
Proje	ect IDs		Project Description						
ODOT KEY	17881	Add sig	dewalks				Pedestrian		
MTIP ID	70469								
RTP ID									
Pł	nase	Year	Fund Type	Federal	Minimum	Other	Total Amount		
				Amount	Local Match	Amount			
Purchase rig	ght of way	2015	TAP Metro	\$233,298	\$26,702	\$0	\$260,000		
Constructio	n	2015	TAP Metro	\$10,695	\$1,224	\$0	\$11,919		
Constructio	n	2015	STP - Urban	\$304,000	\$34,794	\$0	\$338,794		
Constructio	n	2015	TAP - State	\$219,014	\$25,067	\$0	\$244,081		
			FY 15-18 Totals	\$767,007	\$87,787	\$0	\$854,794		
			Prior Years' Totals	\$200,239	\$22,918	\$17,927	\$241,084		
	Estimated Project Cost (YOE\$) \$967,246 \$110,705 \$17,927								

LEAD AGENCY		Clack	amas County						
PROJEC	CT NAME	Sunny	Sunnyside Rd Adaptive Signal System						
Proje	ect IDs		Projec	t Description			Project Type		
ODOT KEY	18305	Design	adaptive traffic signal system a	and transit signa	al priority on Su	nnyside Rd.	Transportation		
MTIP ID	70645				System Management				
RTP ID							Operations		
Ph	iase	Year	Fund Type	Federal Amount	Minimum Local Match	Other Amount	Total Amount		
Constructio	n	2017	STP - Urban	\$1,021,623	\$116,929	\$0	\$1,138,552		
		<u>.</u>	FY 15-18 Totals	\$1,021,623	\$116,929	\$0	\$1,138,552		
			Prior Years' Totals	\$227,507	\$26,039	\$0	\$253,546		
	Estimated Project Cost (YOE\$) \$1,249,130 \$142,968 \$0						\$1,392,098		

LEAD A	AGENCY	Clack	amas County						
PROJEC	T NAME	Sunri	se System: Industrial Area Frei	ght Access					
Project IDs Proj				t Description			Project Type		
ODOT KEY	19354	The pr	oject will construct a new two-	ane state highw	vay to provide f	reight access	Roadway and		
MTIP ID	70681		b the Clackamas Industrial Area and a multi-use path connecting to the I-205 bridge bulti-use path.						
RTP ID									
Ph	ase	Year	Fund Type	Federal	Minimum	Other	Total Amount		
				Amount	Local Match	Amount			
Construction	n	2018	STP - Urban	\$8,267,000	\$946,195	\$0	\$9,213,195		
			FY 15-18 Totals	\$8,267,000	\$946,195	\$0	\$9,213,195		
	Estimated Project Cost (YOE\$)				\$946,195	\$0	\$9,213,195		



LEAD AGENCY		Clack	amas County						
PROJEC	T NAME	Trolle	Trolley Trail Bridge: Gladstone to Oregon Cityâ€,						
Proje	ect IDs		Projec	t Description			Project Type		
ODOT KEY	19278	-	oject will study the feasibility of		Trail				
MTIP ID	70682	-	lley Bridge as an extension of the Trolley Trail a shared-use path for bicyclists pedestrians.						
RTP ID	10151								
Ph	ase	Year	Fund Type	Federal Amount	Minimum Local Match	Other Amount	Total Amount		
Design optic	on alternative	2017	STP - Urban	\$201,892	\$23,107	\$0	\$224,999		
			FY 15-18 Totals	\$201,892	\$23,107	\$0	\$224,999		
		E	stimated Project Cost (YOE\$)	\$201,892	\$23,107	\$0	\$224,999		

LEAD /	AGENCY	Fore	st Grove						
PROJEC	CT NAME	B Str	B Street: 23rd Ave - Primrose Ln (Forest Grove)						
Proje	ect IDs		Projec	t Description			Project Type		
ODOT KEY	16063	Install	sidewalks		Pedestrian				
MTIP ID	70580								
RTP ID									
Ph	nase	Year	Fund Type	Federal	Minimum	Other	Total Amount		
				Amount	Local Match	Amount			
Purchase rig	ght of way	2015	TAP - State	\$897	\$103	\$0	\$1,000		
Constructio	n	2015	TAP Metro	\$35,000	\$4,006	\$0	\$39,006		
Constructio	n	2015	TAP - State	\$258,665	\$29,605	\$0	\$288,270		
Constructio	n	2015	OTHER	\$0	\$0	\$20,484	\$20,484		
			FY 15-18 Totals	\$294,562	\$33,714	\$20,484	\$348,760		
	Prior Years' Totals				\$0	\$0	\$121,438		
		E	Stimated Project Cost (YOE\$)	\$416,000	\$33,714	\$20,484	\$470,198		

🛱 Metro

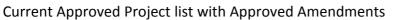
LEAD A	AGENCY	Fores	st Grove						
PROJEC	TNAME	OR8 at Quince St. (Forest Grove) Sec							
Proje	ect IDs		Projec	t Description			Project Type		
ODOT KEY	18003	This pr	oject will reduce freight vehicle	eck at an	Roadway and				
MTIP ID	70486		ction of two freight routes and rian crossing where currently ne	• •	strian safety by	adding a	bridge		
RTP ID	10780	-	- · ·						
Ph	ase	Year	Fund Type	Federal	Minimum	Other	Total Amount		
				Amount	Local Match	Amount			
Preliminary	engineering	2015	STP - Urban	\$321,882	\$36,841	\$0	\$358,723		
Preliminary	engineering	2015	State STP (M240)	\$247,006	\$28,271	\$0	\$275,277		
Other		2015	STP - Urban	\$89,730	\$10,270	\$0	\$100,000		
Other		2015	State STP (M240)	\$291,374	\$33,349	\$0	\$324,723		
Purchase rig	ght of way	2016	State STP (M240)	\$61,374	\$7,025	\$0	\$68,399		
Purchase rig	ght of way	2016	STP - Urban	\$701,331	\$80,270	\$0	\$781,601		
Constructio	n	2016	State STP (M240)	\$1,741,628	\$199,337	\$0	\$1,940,965		
Construction		2016	OTHER	\$0	\$0	\$99,853	\$99,853		
FY 15-18 Totals				\$3,454,325	\$395,363	\$99,853	\$3,949,541		
	Prior Years' Totals				\$22,783	\$0	\$221,841		
		E	stimated Project Cost (YOE\$)	\$3,653,383	\$418,146	\$99,853	\$4,171,382		

LEAD	AGENCY	Gres	ham							
PROJECT NAME		Cleve	Cleveland St: NE Stark to SE Powell							
Proj	ect IDs		Projec	t Description			Project Type			
ODOT KEY	14393		oject will reconstruct and stand		s of Cleveland A	Avenue	Roadway and			
MTIP ID	70086	through	n the Gresham Regional Center				bridge			
RTP ID										
Pł	nase	Year	Fund Type	Federal	Minimum	Other	Total Amount			
				Amount	Local Match	Amount				
Purchase rig	ght of way	2015	STP - Urban	\$157,028	\$17,973	\$0	\$175,001			
Constructio	n	2016	STP - Urban	\$563,014	\$64,439	\$770,546	\$1,397,999			
FY 15-18 Totals				\$720,042	\$82,412	\$770,546	\$1,573,000			
	Prior Years'				\$32,042	\$0	\$312,000			
Estimated Project Cost (YOE\$)				\$1,000,000	\$114,454	\$770,546	\$1,885,000			



LEAD	AGENCY	Gres	ham							
PROJEC	CT NAME	East I	East Metro Connections ITS							
Proje	ect IDs		Projec	t Description			Project Type			
ODOT KEY	18306	Update	e traffic signal hardware and co	mmunications:	intsall changeal	ble message	Transportation			
MTIP ID	70609	sign.		System						
	70005	-					Management			
RTP ID							Operations			
Pł	nase	Year	Fund Type	Federal	Minimum	Other	Total Amount			
				Amount	Local Match	Amount				
Preliminary	engineering	2015	State STP (M240)	\$20,487	\$2,345	\$0	\$22,832			
Preliminary	engineering	2015	NHS	\$118,595	\$13,574	\$0	\$132,169			
Preliminary	engineering	2015	CMAQ - State	\$179,460	\$20,540	\$0	\$200,000			
Other		2018	NHS	\$10,918	\$1,250	\$0	\$12,168			
Other		2018	State STP (M240)	\$56,379	\$6,453	\$0	\$62,832			
Constructio	n	2018	OTHER	\$0	\$0	\$127,714	\$127,714			
Constructio	n	2018	CMAQ	\$200,000	\$22,891	\$0	\$222,891			
Construction		2018	State STP (M240)	\$264,161	\$30,234	\$0	\$294,395			
			FY 15-18 Totals	\$850,000	\$97,287	\$127,714	\$1,075,001			
		E	stimated Project Cost (YOE\$)	\$850,000	\$97,287	\$127,714	\$1,075,001			

LEAD A	AGENCY	Gres	ham						
PROJEC	CT NAME	Hood Ave Extension (Gresham)							
Proje	ect IDs		Projec	t Description			Project Type		
ODOT KEY	18724	Extend	Hood Ave to provide economic	c development :	access		Roadway and		
MTIP ID	70640						bridge		
RTP ID									
Ph	lase	Year	Fund Type	Federal	Minimum	Other	Total Amount		
				Amount	Local Match	Amount			
Constructio	n	2015	IOF (S600)	\$0	\$0	\$280,374	\$280,374		
FY 15-18 Totals				\$0	\$0	\$280,374	\$280,374		
Estimated Project Cost (YOE\$)				\$0	\$0	\$280,374	\$280,374		





LEAD AGENCY		Gresh	Gresham							
PROJEC	CT NAME	NE Ka	NE Kane Drive at Kelly Creek Culvert							
Proje	ect IDs		Projec	t Description			Project Type			
ODOT KEY	19787		e existing temporary culvert. Ir				Roadway and			
MTIP ID	70850	repair re mitigati	oadway. Work includes upstrea on.	am restoration	and downstrear	n pond	bridge			
RTP ID		-								
Pł	nase	Year	Fund Type	Federal	Minimum	Other	Total Amount			
				Amount	Local Match	Amount				
Preliminary	engineering	2016	Emergency Relief	\$1,070,479	\$122,521	\$0	\$1,193,000			
Purchase rig	ght of way	2017	Emergency Relief	\$246,758	\$28,243	\$0	\$275,001			
Constructio	n	2018	Emergency Relief	\$3,864,671	\$442,329	\$0	\$4,307,000			
FY 15-18 To			FY 15-18 Totals	\$5,181,908	\$593,093	\$0	\$5,775,001			
		E	stimated Project Cost (YOE\$)	\$5,181,908	\$593,093	\$0	\$5,775,001			

LEAD AGENCY		Gres	Gresham						
PROJEC	CT NAME	Sandy Blvd: NE 181st Ave to E Gresham City Limit							
Proje	ect IDs		Projec	t Description			Project Type		
ODOT KEY	19279		oject will construct multimodal	-		•	Roadway and		
MTIP ID	70684	along S	andy Boulevard between 181st	Avenue and ea	ist Gresham city	/ limits.	bridge		
RTP ID	10443								
Ph	nase	Year	Fund Type	Federal	Minimum	Other	Total Amount		
				Amount	Local Match	Amount			
Preliminary	engineering	2015	STP - Urban	\$596,350	\$68,255	\$0	\$664,605		
Purchase rig	ght of way	2018	STP - Urban	\$895,750	\$102,523	\$0	\$998,273		
Constructio	n	2018	STP - Urban	\$2,091,000	\$239,324	\$0	\$2,330,324		
FY 15-18 Totals			\$3,583,100	\$410,102	\$0	\$3,993,202			
		E	stimated Project Cost (YOE\$)	\$3,583,100	\$410,102	\$0	\$3,993,202		

LEAD	AGENCY	Gres	nam								
PROJE		SE 19	SE 190th Dr: Pleasant View/Highland Willow Parkway								
Proj	Project IDs		Projec	t Description			Project Type				
ODOT KEY	15601	Project	to widen SE 190th Drive and p	rovide intersec	tion improveme	ents at	Roadway and				
MTIP ID	70048	Highlan	d and Pleasant View Drive.				bridge				
RTP ID											
Pł	nase	Year	Fund Type	Federal	Minimum	Other	Total Amount				
				Amount	Local Match	Amount					
Constructio	n	2015	LOCAL	\$0	\$0	\$867,706	\$867,706				
Constructio	n	2015	STP - Urban	\$442,973	\$50,700	\$0	\$493,673				
			FY 15-18 Totals	\$442,973	\$50,700	\$867,706	\$1,361,379				
			Prior Years' Totals	\$157,028	\$17,973	\$0	\$175,001				
		E	stimated Project Cost (YOE\$)	\$600,001	\$68,673	\$867,706	\$1,536,380				



LEAD /	AGENCY	Нарр	by Valley								
PROJEC	CT NAME	SE 12	SE 129th Avenue - Bike Lane and Sidewalk Project								
Proje	ect IDs		Projec	t Description			Project Type				
ODOT KEY	19280	The pr	oject will build a sidewalk and a	idd bike lanes a	long SE 129th A	venue.	Roadway and				
MTIP ID	70683				bridge						
RTP ID	10081										
Ph	nase	Year	Fund Type	Federal	Minimum	Other	Total Amount				
				Amount	Local Match	Amount					
Preliminary	engineering	2016	TAP Metro	\$803,084	\$91,917	\$0	\$895,001				
Purchase rig	ght of way	2017	TAP Metro	\$89,730	\$10,270	\$0	\$100,000				
Constructio	n	2018	TAP Metro	\$474,104	\$54,263	\$0	\$528,367				
Constructio	n	2018	STP - Urban	\$1,738,727	\$199,005	\$0	\$1,937,732				
Constructio	n	2018	OTHER	\$0	\$0	\$339,901	\$339,901				
			FY 15-18 Totals	\$3,105,645	\$355,455	\$339,901	\$3,801,001				
			stimated Project Cost (YOE\$)	\$3,105,645	\$355,455	\$339,901	\$3,801,001				
<u> </u>		E		33,103,043	şsss,455	2229,901	\$3,801,001				

LEAD AGENCY		Hillst	Hillsboro						
PROJEC		Hillsboro Bike and Ride (Orenco Station) 2011							
Proje	ect IDs		Projec	t Description			Project Type		
ODOT KEY	17905	Bike &	Ride at the MAX light-rail Oren	co Station in Hi	llsboro		Other		
MTIP ID	70467	-							
RTP ID									
Ph	ase	Year	Fund Type	Federal Amount	Minimum Local Match	Other Amount	Total Amount		
Other		2015	State STP (M240)	\$80,000	\$9,156	\$0	\$89,156		
FY 15-18 Totals				\$80,000	\$9,156	\$0	\$89,156		
		E	stimated Project Cost (YOE\$)	\$80,000	\$9,156	\$0	\$89,156		



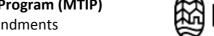
LEAD AGENCY		Hills	Hillsboro								
PROJEC	CT NAME	NWH	NW Huffman St and 253rd Ave (Hillsboro)								
Proje	ect IDs		Projec	t Description			Project Type				
ODOT KEY	19465	Constr	uct roadway on NW Huffman S	od Pkwy and	Roadway and						
MTIP ID	70812	on NW	253rd Ave to Meek Rd to Everg	reen Rd			bridge				
RTP ID											
Ph	iase	Year	Fund Type	Federal Amount	Minimum Local Match	Other Amount	Total Amount				
Preliminary	engineering	2015	JTA	\$0	\$0	\$1,377,000	\$1,377,000				
Preliminary	engineering	2015	OTHER	\$0	\$0	\$243,000	\$243,000				
Purchase rig	ght of way	2016	OTHER	\$0	\$0	\$673,500	\$673,500				
Purchase rig	ght of way	2016	JTA	\$0	\$0	\$3,816,500	\$3,816,500				
Constructio	n	2017	OTHER	\$0	\$0	\$883,500	\$883,500				
Construction		2017	JTA	\$0	\$0	\$5,076,500	\$5,076,500				
			FY 15-18 Totals	\$0	\$0	\$12,070,000	\$12,070,000				
		E	stimated Project Cost (YOE\$)	\$0	\$0	\$12,070,000	\$12,070,000				

LEAD /	AGENCY	Hills	ooro							
PROJEC		Oak a	and Baseline: S 1st – SE 10th	(Hillsboro)			n			
Proje	ect IDs		Projec	t Description			Project Type			
ODOT KEY	18004	The Oa	ak/Baseline road diet will enhar	Pedestrian						
MTIP ID	70497		ures reducing vehicle speeds possibly reducing the number of travel lanes 3 to 2 lanes (on each street) and improving pedestrian and bicycle access.							
RTP ID										
Ph	iase	Year	Fund Type	Federal Amount	Minimum Local Match	Other Amount	Total Amount			
Planning		2017	STP - Urban	\$500,000	\$57,227	\$0	\$557,227			
FY 15-18 Totals				\$500,000	\$57,227	\$0	\$557,227			
		E	stimated Project Cost (YOE\$)	\$500,000	\$57,227	\$0	\$557,227			



LEAD AGENCY		King	City							
PROJEC	CT NAME	OR99	OR99W: SW Beef Bend Rd - SW Durham Rd							
Proje	ect IDs		Project Description							
ODOT KEY	18807	Install	sidewalk on the west side of OF		Pedestrian					
MTIP ID	70769									
RTP ID		-								
Ph	lase	Year	Fund Type	Federal Amount	Minimum Local Match	Other Amount	Total Amount			
Preliminary	engineering	2015	State STP (M240)	\$133,787	\$15,313	\$0	\$149,100			
Preliminary	engineering	2015	OTHER	\$0	\$0	\$15,313	\$15,313			
Purchase rig	ght of way	2018	State STP (M240)	\$26,919	\$3,081	\$0	\$30,000			
Constructio	n	2018	State STP (M240)	\$753,133	\$86,199	\$0	\$839,332			
Constructio	n	2018	OTHER	\$0	\$0	\$107,275	\$107,275			
			FY 15-18 Totals	\$913,839	\$104,593	\$122,588	\$1,141,020			
		E	stimated Project Cost (YOE\$)	\$913,839	\$104,593	\$122,588	\$1,141,020			

LEAD A	LEAD AGENCY		Oswego				
PROJEC		Boon	es Ferry Rd: Oakridge/Reese-N	ladrona St			
Proje	ect IDs		Projec		Project Type		
ODOT KEY	18809	Bicycle	and pedestrian improvements				Bike
MTIP ID	70770	Ť					
RTP ID							
Ph	nase	Year	Fund Type	Federal	Minimum	Other	Total Amount
				Amount	Local Match	Amount	
Preliminary	engineering	2015	Redistribution (Z030)	\$392,923	\$44,972	\$0	\$437,895
Preliminary	engineering	2015	Equity Bonus (89.73%)	\$2,225,317	\$254,697	\$0	\$2,480,014
Preliminary	engineering	2015	OTHER	\$0	\$0	\$1,732,091	\$1,732,091
Purchase rig	ght of way	2016	ACP0 - Advance CN	\$1,100,000	\$125,900	\$0	\$1,225,900
Purchase rig	ght of way	2016	OTHER	\$0	\$0	\$4,074,100	\$4,074,100
Constructio	n	2018	OTHER	\$0	\$0	\$19,690,000	\$19,690,000
	FY 15-18 Totals				\$425,569	\$25,496,191	\$29,640,000
		E	stimated Project Cost (YOE\$)	\$3,718,240	\$425,569	\$25,496,191	\$29,640,000





LEAD /	LEAD AGENCY Metro									
PROJEC	CT NAME	Corrido	or & Systems Planning							
Proje	ect IDs		Project	t Description			Project Type			
ODOT KEY	19293	Corridor	rs and Systems Planning Progra	rk in	System/corridor					
MTIP ID	70673		ridors. Emphasizes the integration of land use and transportation. Determines planning planning							
RTP ID			vestment strategies.							
Ph	Phase		Fund Type	Federal Amount	Minimum Local Match	Other Amount	Total Amount			
Planning		2016	STP - Urban	\$507,427	\$58,077	\$0	\$565,504			
			FY 15-18 Totals	\$507,427	\$58,077	\$0	\$565,504			
		Est	timated Project Cost (YOE\$)	\$507,427	\$58,077	\$0	\$565,504			
L			,	. ,		1 -	/			

LEAD /	AGENCY	Metr	0							
PROJEC		Corrie	dor & Systems Planning							
Proje	ect IDs		Projec	t Description			Project Type			
ODOT KEY	19294	Corrido	ors and Systems Planning Progra	am conducts pl	anning level wo	rk in	System/corridor			
MTIP ID	70673		ridors. Emphasizes the integration of land use and transportation. Determines planning gional system needs functions desired outcomes performance measures							
RTP ID		investr	nvestment strategies.							
Ph	nase	Year	Fund Type	Federal Amount	Minimum Local Match	Other Amount	Total Amount			
Planning		2017	STP - Urban	\$514,963	\$58,940	\$0	\$573,903			
			FY 15-18 Totals	\$514,963	\$58,940	\$0	\$573,903			
	Estimated Project Cost (YOE\$)				\$58,940	\$0	\$573,903			

LEAD A	AGENCY	Metr	0							
PROJEC	CT NAME	Corrio	lor & Systems Planning							
Proje	ect IDs		Projec	t Description			Project Type			
ODOT KEY	19295	Corrido	ors and Systems Planning Progr	am conducts pla	anning level wo	rk in	System/corridor			
MTIP ID	70673		ridors. Emphasizes the integration of land use and transportation. Determines planning jional system needs functions desired outcomes performance measures							
RTP ID			ivestment strategies.							
Ph	lase	Year	Fund Type	Federal	Minimum	Other	Total Amount			
				Amount	Local Match	Amount				
Planning		2018	STP - Urban	\$522,610	\$59,815	\$0	\$582,425			
		<u></u>	FY 15-18 Totals	\$522,610	\$59,815	\$0	\$582,425			
		E	stimated Project Cost (YOE\$)	\$522,610	\$59,815	\$0	\$582,425			



LEAD A	LEAD AGENCY Metro								
PROJEC	T NAME	ECON	ECONOMIC VALUE ATLAS PLANNING STUDY (UPWP)						
Proje	ect IDs		Projec	t Description			Project Type		
ODOT KEY	19902	-	udy to develop a geographic picture of the region's value economy to provide						
MTIP ID	70862	an ecor	economic lens to regional development.						
RTP ID		-							
Ph	lase	Year	Fund Type	Federal Amount	Minimum Local Match	Other Amount	Total Amount		
Planning		2017	STP - Urban	\$325,000	\$37,198	\$27,111	\$389,309		
			FY 15-18 Totals	\$325,000	\$37,198	\$27,111	\$389,309		
		E	stimated Project Cost (YOE\$)	\$325,000	\$37,198	\$27,111	\$389,309		

LEAD A	AGENCY	Metr	0							
PROJEC	CT NAME	I-84 N	Aultimodal Integrated Corridor	Mgmt Project						
Proje	ect IDs		Projec	t Description			Project Type			
ODOT KEY	19529		al concept of transportation op		Transportation					
MTIP ID	70818		compassing over 45 square miles. Will include light rail street car routes local reets bus and bikes routes.							
RTP ID			0							
Ph	nase	Year	Fund Type	Federal Amount	Minimum Local Match	Other Amount	Total Amount			
Planning		2015	MT20	\$191,680	\$47,920	\$0	\$239,600			
			FY 15-18 Totals	\$191,680	\$47,920	\$0	\$239,600			
		E	stimated Project Cost (YOE\$)	\$191,680	\$47,920	\$0	\$239,600			

LEAD /	AGENCY	Metro	0							
PROJEC	CT NAME	Livabl	Livable Streets Policy & Guidebook Update							
Proje	Project IDs Proje						Project Type			
ODOT KEY	19843		e and provide new design guida	Other						
MTIP ID	70855	support	ipport achieving regional land use and transportation goals and policies.							
RTP ID										
Ph	lase	Year	Fund Type	Federal	Minimum	Other	Total Amount			
				Amount	Local Match	Amount				
Planning		2017	STP - Urban	\$250,000	\$28,614	\$0	\$278,614			
			FY 15-18 Totals	\$250,000	\$28,614	\$0	\$278,614			
		E	stimated Project Cost (YOE\$)	\$250,000	\$28,614	\$0	\$278,614			



LEAD A	AGENCY	Metr	0							
PROJEC	CT NAME	LO-Po	LO-Portland Trail: Tryon Cr - Elk Rock Tunnel							
Proje	ect IDs		Projec	t Description			Project Type			
ODOT KEY	17466	Study t	o select a preferred trail alignm		Trail					
MTIP ID	70436									
RTP ID		-								
Ph	lase	Year	Fund Type	Federal Amount	Minimum Local Match	Other Amount	Total Amount			
Planning		2016	STP - Urban	\$100,000	\$11,445	\$0	\$111,445			
			FY 15-18 Totals	\$100,000	\$11,445	\$0	\$111,445			
		E	stimated Project Cost (YOE\$)	\$100,000	\$11,445	\$0	\$111,445			

LEAD .	LEAD AGENCY		Metro							
PROJE	CT NAME	Metro	Metro Central Transfer Station: CNG Fueling							
Proj	ect IDs		Project Description							
ODOT KEY	19188		ict a Compressed Natural Gas f	Other						
MTIP ID	70815	natural	cural gas							
RTP ID										
Pł	nase	Year	Fund Type	Federal Amount	Minimum Local Match	Other Amount	Total Amount			
Other		2017	OTHER	\$0	\$0	\$860,143	\$860,143			
Other		2017	CMAQ - State	\$891,381	\$102,023	\$0	\$993,404			
			FY 15-18 Totals	\$891,381	\$102,023	\$860,143	\$1,853,547			
		Es	stimated Project Cost (YOE\$)	\$891,381	\$102,023	\$860,143	\$1,853,547			

LEAD /	AGENCY	Metr	0							
PROJEC	CT NAME	Metro	Metro Drive Less Connect Outreach Program (15-17)							
Proje	ect IDs		Projec	t Description			Project Type			
ODOT KEY	19551	Promo	te & encourage the use of carp	Transportation						
MTIP ID	70823		eworking. Continues existing carpool matching regional vanpool services and mmunity							
RTP ID			,							
Ph	nase	Year	Fund Type	Federal	Minimum	Other	Total Amount			
				Amount	Local Match	Amount				
Other		2015	State - STP (97.5%)	\$318,000	\$8,154	\$0	\$326,154			
Other		2015	State STP (M240)	\$47,235	\$5,406	\$0	\$52,641			
Other		2015	State STBG (100%)	\$159,826	\$0	\$0	\$159,826			
			FY 15-18 Totals	\$525,061	\$13,560	\$0	\$538,621			
		E	\$13,560	\$0	\$538,621					



LEAD AGENCY Metro									
NAME	Metro	politan Mobility Funding Prep	aredness						
Project IDs Proje						Project Type			
18017	These f	unds would be used to prepare	ategy and	System/corridor					
70496	-								
	areas.								
se	Year	Fund Type	Federal Amount	Minimum Local Match	Other Amount	Total Amount			
	2017	STP - Urban	\$1,000,000	\$114,454	\$0	\$1,114,454			
		FY 15-18 Totals	\$1,000,000	\$114,454	\$0	\$1,114,454			
	Es	stimated Project Cost (YOE\$)	\$1,000,000	\$114,454	\$0	\$1,114,454			
	NAME t IDs 18017 70496	NAMEMetrot IDsThese f18017These f70496funding regions areas.seYear2017	NAMEMetropolitan Mobility Funding Prept IDsProjec18017These funds would be used to prepare70496funding applications to more successfuregions for state and federal funding ta areas.seYearFund Type2017STP - Urban	NAME         Metropolitan Mobility Funding Preparedness           t IDs         Project Description           18017         These funds would be used to prepare consensus-base           70496         funding applications to more successfully compete agregions for state and federal funding targeted to mobe areas.           se         Year         Fund Type         Federal Amount           2017         STP - Urban         \$1,000,000	NAMEMetropolitan Mobility Funding Preparednesst IDsProject Description18017These funds would be used to prepare consensus-based regional strate70496funding applications to more successfully compete against other met regions for state and federal funding targeted to mobility projects in areas.seYearFund TypeFederal Amount2017STP - Urban\$1,000,000\$114,454FY 15-18 Totals\$1,000,000	NAME       Metropolitan Mobility Funding Preparedness         t IDs       Project Description         18017       These funds would be used to prepare consensus-based regional strategy and funding applications to more successfully compete against other metropolitan regions for state and federal funding targeted to mobility projects in metropolitan areas.         See       Year       Fund Type       Federal Amount       Minimum Local Match       Other Amount         2017       STP - Urban       \$1,000,000       \$114,454       \$0         FY 15-18 Totals         \$1,000,000			

LEAD /	AGENCY	Metr	0							
PROJEC	CT NAME	Portla	Portland Metro 5303 Funding 2017							
Proje	ect IDs		Projec	t Description			Project Type			
ODOT KEY	19801	5303 F	unding for the Portland Metro	Region for 2017	7		System/corridor			
MTIP ID	70853	-					planning			
RTP ID										
Ph	lase	Year	Fund Type	Federal Amount	Minimum Local Match	Other Amount	Total Amount			
Other		2017	5303	\$568,191	\$65,032	\$0	\$633,223			
			FY 15-18 Totals	\$568,191	\$65,032	\$0	\$633,223			
		E	stimated Project Cost (YOE\$)	\$568,191	\$65,032	\$0	\$633,223			

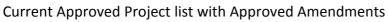
LEAD A	LEAD AGENCY		Metro						
PROJEC	CT NAME	Portla	and Metro Planning 2017						
Project IDs			Projec	t Description			Project Type		
ODOT KEY	19800	2017 P	lanning for Portland Metro are		Other				
MTIP ID	70854								
RTP ID									
Ph	lase	Year	Fund Type	Federal	Minimum	Other	Total Amount		
				Amount	Local Match	Amount			
Planning		2017	Metro Planning (Z450)	\$1,787,113	\$204,543	\$0	\$1,991,656		
			FY 15-18 Totals	\$1,787,113	\$204,543	\$0	\$1,991,656		
		E	stimated Project Cost (YOE\$)	\$1,787,113	\$204,543	\$0	\$1,991,656		

🛱 Metro

LEAD /	AGENCY	Metr	0							
PROJEC	CT NAME	Portla	Portland Metro Planning SFY 2018							
Proje	ect IDs		Projec	t Description			Project Type			
ODOT KEY 20722 Portland Metro MPO planning fund				or Federal fisca	l year 2017. Pro	jects will be	Other			
MTIP ID	71019									
RTP ID										
Pł	nase	Year	Fund Type	Federal	Minimum	Other	Total Amount			
				Amount	Local Match	Amount				
Planning		2017	Metro PL (5303)	\$1,801,345	\$206,172	\$0	\$2,007,517			
Planning		2017	STP - Urban	\$1,208,234	\$138,288	\$0	\$1,346,522			
Planning		2017	5303	\$576,355	\$65,966	\$0	\$642,321			
			FY 15-18 Totals	\$3,585,934	\$410,426	\$0	\$3,996,360			
		E	stimated Project Cost (YOE\$)	\$3,585,934	\$410,426	\$0	\$3,996,360			

LEAD A	AGENCY	Metr	0							
PROJEC	CT NAME	Regio	Regional Freight Analysis and Project Development							
Proje	ect IDs		Projec	t Description			Project Type			
ODOT KEY	19296		a bucket that may fund various			nalysis tools	System/corridor			
MTIP ID	70695	and pro	project strategies that support freight movement in the region. planning							
RTP ID										
Ph	lase	Year	Fund Type	Federal Amount	Minimum Local Match	Other Amount	Total Amount			
Planning		2017	STP - Urban	\$150,000	\$17,168	\$0	\$167,168			
			FY 15-18 Totals	\$150,000	\$17,168	\$0	\$167,168			
		E	stimated Project Cost (YOE\$)	\$150,000	\$17,168	\$0	\$167,168			

LEAD A	AGENCY	Metr	0							
PROJEC	CT NAME	Regio	Regional ITS Architectural Update							
Proje	ect IDs		Projec	t Description			Project Type			
ODOT KEY	18314	Update	e Regional ITS Architecture to m	neet latest FHW	A standards		Transportation			
MTIP ID	70651	+					System			
	70051						Management			
RTP ID							Operations			
Ph	lase	Year	Fund Type	Federal	Minimum	Other	Total Amount			
				Amount	Local Match	Amount				
Planning		2015	STP - Urban	\$50,000	\$5,723	\$0	\$55,723			
			FY 15-18 Totals	\$50,000	\$5,723	\$0	\$55,723			
		E	Estimated Project Cost (YOE\$)	\$50,000	\$5,723	\$0	\$55,723			





GENCY	Metr	0						
T NAME	Regio	Regional Planning						
ct IDs		Projec	t Description			Project Type		
19281		<b>..</b>		-		System/corridor		
MTIP ID 70669 Metro that are linked to regional policy making and local plan						planning		
11103	-							
Phase		Fund Type	Federal Amount	Minimum Local Match	Other Amount	Total Amount		
	2016	STP - Urban	\$1,173,042	\$134,260	\$0	\$1,307,302		
		FY 15-18 Totals	\$1,173,042	\$134,260	\$0	\$1,307,302		
	E	stimated Project Cost (YOE\$)	\$1,173,042	\$134,260	\$0	\$1,307,302		
	T NAME ct IDs 19281 70669 11103	T NAMERegioct IDsThe MI19281The MI70669Metro t11103YearaseYear2016	T NAMERegional Planningct IDsProject19281The MPO Planning program contribut70669Metro that are linked to regional polict11103YearaseYear2016STP - Urban	Regional Planning         Ct IDs       Project Description         19281       The MPO Planning program contributes to a broad rational policy making and loce         70669       Metro that are linked to regional policy making and loce         11103       Project Description         ase       Year       Fund Type         2016       STP - Urban       \$1,173,042         FY 15-18 Totals       \$1,173,042	Regional Planning         Ct IDs       Project Description         19281       The MPO Planning program contributes to a broad range of activities         70669       Metro that are linked to regional policy making and local planning su         11103       Project Description         ase       Year       Fund Type         2016       STP - Urban       \$1,173,042       \$134,260         FY 15-18 Totals         \$1,173,042       \$134,260	T NAME       Regional Planning         ct IDs       Project Description         19281       The MPO Planning program contributes to a broad range of activities within Metro that are linked to regional policy making and local planning support         70669       Metro that are linked to regional policy making and local planning support         ase       Year       Fund Type       Federal Amount       Minimum Local Match       Other Amount         2016       STP - Urban       \$1,173,042       \$134,260       \$0         FY 15-18 Totals		

LEAD /	AGENCY	Metr	0							
PROJEC	CT NAME	Regio	Regional Planning							
Proje	ect IDs		Projec	t Description			Project Type			
ODOT KEY	19282		PO Planning program contribut		0		System/corridor			
MTIP ID	70669	Metro	tro that are linked to regional policy making and local planning support							
RTP ID	11103									
Ph	nase	Year	Fund Type	Federal	Minimum	Other	Total Amount			
				Amount	Local Match	Amount				
Planning		2017	STP - Urban	\$1,208,234	\$138,288	\$0	\$1,346,522			
FY 15-18 Tota				\$1,208,234	\$138,288	\$0	\$1,346,522			
		E	Estimated Project Cost (YOE\$) \$1,208,234 \$138,288 \$0				\$1,346,522			

LEAD A	AGENCY	Metr	0							
PROJEC	CT NAME	Regio	Regional Planning 2015							
Proje	ect IDs		Projec	t Description			Project Type			
ODOT KEY	18008	Metro	's work to meet federally ma	andated Metro	politan Planning	S	System/corridor			
MTIP ID	70490	-	ganization activities. Among these requirements are to develop the Regional planning nsportation Plan (RTP) and the Metropolitan Transportation Improvement							
RTP ID	11103	Program	m (MTIP)	•						
Ph	lase	Year	Fund Type	Federal	Minimum	Other	Total Amount			
				Amount	Local Match	Amount				
Planning		2015	STP - Urban	\$1,138,500	\$130,306	\$0	\$1,268,806			
FY 15-18 Totals				\$1,138,500	\$130,306	\$0	\$1,268,806			
		E	stimated Project Cost (YOE\$)	\$1,138,500	\$130,306	\$0	\$1,268,806			



LEAD A	LEAD AGENCY		Metro							
PROJEC	T NAME	Regior	Regional Travel Options Program							
Proje	ect IDs		Projec	t Description			Project Type			
ODOT KEY	19290	-	gional Travel Options (RTO) pro	• .	-	help	Regional travel			
MTIP ID	70672	diversify	rsify trip choices reduce pollution and improve mobility.							
RTP ID	11054	1								
Ph	lase	Year	Fund Type	Federal Amount	Minimum Local Match	Other Amount	Total Amount			
Other		2016	STP - Urban	\$1,752,348	\$200,564	\$0	\$1,952,912			
			FY 15-18 Totals	\$1,752,348	\$200,564	\$0	\$1,952,912			
		Es	stimated Project Cost (YOE\$)	\$1,752,348	\$200,564	\$0	\$1,952,912			

LEAD	AGENCY	Metr	0							
PROJEC	CT NAME	Regio	Regional Travel Options Program							
Proje	ect IDs		Projec	t Description			Project Type			
ODOT KEY	19291		gional Travel Options (RTO) pro	•	-	o help	Regional travel			
MTIP ID	70672	diversif	rsify trip choices reduce pollution and improve mobility.							
RTP ID	11054									
Pł	Phase		Fund Type	Federal Amount	Minimum Local Match	Other Amount	Total Amount			
Other		2017	STP - Urban	\$1,769,576	\$202,536	\$0	\$1,972,112			
FY 15-18 Totals			\$1,769,576	\$202,536	\$0	\$1,972,112				
		E	Estimated Project Cost (YOE\$) \$1,769,576 \$202,			\$0	\$1,972,112			

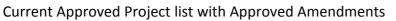
LEAD /	LEAD AGENCY		0							
PROJEC	CT NAME	Regio	Regional Travel Options Program							
Proje	ect IDs		Projec	t Description			Project Type			
ODOT KEY	19292		gional Travel Options (RTO) pro		-	help	Regional travel			
MTIP ID	70672	diversit	ersify trip choices reduce pollution and improve mobility. options							
RTP ID	11054									
Ph	nase	Year	Fund Type	Federal	Minimum	Other	Total Amount			
				Amount	Local Match	Amount				
Other		2018	STP - Urban	\$2,370,740	\$271,342	\$0	\$2,642,082			
			FY 15-18 Totals	\$2,370,740	\$271,342	\$0	\$2,642,082			
		E	stimated Project Cost (YOE\$)	\$2,370,740	\$271,342	\$0	\$2,642,082			



LEAD A	AGENCY	Metr	0						
PROJEC	T NAME	Regio	Regional Travel Options Program 2015						
Proje	ect IDs		Projec	t Description			Project Type		
ODOT KEY	18014	RTO is	the region's tool to manage co	ngestion and re	duce air pollutio	on. It	Transportation		
MTIP ID	70494		carpool and alone.	System Management					
RTP ID	11054		vicycle parking to help employees choose options other than driving alone. Ma						
Ph	ase	Year	Fund Type	Federal Amount	Minimum Local Match	Other Amount	Total Amount		
Other		2015	STP - Urban	\$1,735,120	\$198,592	\$0	\$1,933,712		
			FY 15-18 Totals	\$1,735,120	\$198,592	\$0	\$1,933,712		
		E	stimated Project Cost (YOE\$)	\$1,735,120	\$198,592	\$0	\$1,933,712		

LEAD /	AGENCY	Metr	0							
PROJEC	CT NAME	Regio	Regional TSMO Program (2016)							
Proje	ect IDs		Projec	t Description			Project Type			
ODOT KEY	<b>DOOT KEY 21039</b> Facilitate implementation of Regional TSMO Plan; grant coordination and						Transportation			
MTIP ID	71008	manage	ement; performance data devel	opment and tra	acking		System Management			
RTP ID							Operations			
Ph	nase	Year	Fund Type	Federal Amount	Minimum Local Match	Other Amount	Total Amount			
Other		2017	STP - Urban	\$60,000	\$6,867	\$0	\$66,867			
			FY 15-18 Totals	\$60,000	\$6,867	\$0	\$66,867			
		E	stimated Project Cost (YOE\$)	\$60,000	\$6,867	\$0	\$66,867			

LEAD AGENCY		Metr	0								
PROJEC		Regio	Regional TSMO Program (2017)								
Proje	ect IDs		Projec	t Description			Project Type				
ODOT KEY	21038	Facilita	te implementation of Regional	Transportation							
MTIP ID	71010	manage	ement; performance data devel	opment and tra	acking		System Management				
RTP ID											
Ph	nase	Year	Fund Type	Federal	Minimum	Other	Total Amount				
				Amount	Local Match	Amount					
Other		2017	STP - Urban	\$65,454	\$7,492	\$0	\$72,946				
FY 15-18 Totals				\$65,454	\$7,492	\$0	\$72,946				
		E	stimated Project Cost (YOE\$)	\$65,454	\$7,492	\$0	\$72,946				





LEAD /	AGENCY	Metro	Metro							
PROJEC	CT NAME	Regio	Regional TSMO Program 2015							
Proje	ect IDs		Projec	t Description			Project Type			
ODOT KEY	18313	Facilita	te implementation of Regional	TSMO Plan; gra	ant coordinatior	n and	Transportation			
MTIP ID	70650	manage	ment; performace data develo	pment and trac	cking.		System Management			
RTP ID							Operations			
Pł	nase	Year	Fund Type	Federal Amount	Minimum Local Match	Other Amount	Total Amount			
Other		2015	STP - Urban	\$60,000	\$6,867	\$0	\$66,867			
FY 15-18 Totals				\$60,000	\$6,867	\$0	\$66,867			
		E	stimated Project Cost (YOE\$)	\$60,000	\$6,867	\$0	\$66,867			

LEAD /	AGENCY	Metr	0							
PROJEC	CT NAME	Regio	Regional TSMO Program 2018							
Proje	ect IDs		Projec	t Description			Project Type			
ODOT KEY	21041	Facilita	te implementation of Regional	TSMO Plan; gra	ant coordination	n and	Transportation			
MTIP ID	71012	manage	ement; performance data devel	opment and tra	acking		System Management			
RTP ID							Operations			
Ph	nase	Year	Fund Type	Federal	Minimum	Other	Total Amount			
				Amount	Local Match	Amount				
Other		2018	STP - Urban	\$65,564	\$7,504	\$0	\$73,068			
			FY 15-18 Totals	\$65,564	\$7,504	\$0	\$73,068			
		E	stimated Project Cost (YOE\$)	\$65,564	\$7,504	\$0	\$73,068			



LEAD A	AGENCY	Metr	0						
PROJEC	T NAME	Trans	Transportation System Management & Operations (TSMO) Program						
Proje	ect IDs		Projec	t Description			Project Type		
ODOT KEY	19288		ansportation System Managem				Transportation		
MTIP ID	70671		ates both the planning and imp ement and operations strategie		-	•	System Management		
RTP ID	11104	-	and goods.				Operations		
Ph	lase	Year	Fund Type	Federal Amount	Minimum Local Match	Other Amount	Total Amount		
Other		2017	STP - Urban	\$966,929	\$110,669	\$0	\$1,077,598		
FY 15-18 Totals				\$966,929	\$110,669	\$0	\$1,077,598		
		E	stimated Project Cost (YOE\$)	\$966,929	\$110,669	\$0	\$1,077,598		

LEAD A	AGENCY	Metr	0						
PROJEC	CT NAME	Trans	Transportation System Management & Operations (TSMO) Program						
Proje	ect IDs		Projec	t Description			Project Type		
ODOT KEY	19289		ansportation System Managem	•			Transportation		
MTIP ID	70671		nates both the planning and imp ement and operations strategie				System Management		
RTP ID	11104	people	and goods.			-	Operations		
Ph	nase	Year	Fund Type	Federal Amount	Minimum Local Match	Other Amount	Total Amount		
Other		2018	STP - Urban	\$454,799	\$52,054	\$0	\$506,853		
		·	FY 15-18 Totals	\$454,799	\$52,054	\$0	\$506,853		
		E	stimated Project Cost (YOE\$)	\$454,799	\$52,054	\$0	\$506,853		

LEAD	AGENCY	Metr	Metro							
PROJEC		Vehic	Vehicle Electrification							
Proje	ect IDs		Projec	t Description			Project Type			
ODOT KEY	18006		ne set aside of \$500000 for elec				Other			
MTIP ID	70489		oment. Efforts will focus on sup ing outreach.	port of fleet pu	rchases and edu	ucation and				
RTP ID										
Pł	nase	Year	Fund Type	Federal	Minimum	Other	Total Amount			
				Amount	Local Match	Amount				
Planning		2016	STP - Urban	\$200,000	\$22,891	\$0	\$222,891			
Other		2017	CMAQ	\$300,000	\$34,336	\$0	\$334,336			
FY 15-18 Totals				\$500,000	\$57,227	\$0	\$557,227			
		E	stimated Project Cost (YOE\$)	\$500,000	\$57,227	\$0	\$557,227			



LEAD AGENCY		Metr	Metro							
PROJEC	CT NAME	Willamette Greenway Trail: Columbia Blvd Bridge								
Project IDs			Project Description							
ODOT KEY	18832	Constr	uct a bicycle and pedestrian bri		Trail					
MTIP ID	70774	Ī								
RTP ID										
Phase		Year	Fund Type	Federal Amount	Minimum Local Match	Other Amount	Total Amount			
Preliminary	engineering	2016	State STP (M240)	\$448,650	\$51,350	\$0	\$500,000			
Purchase rig	ght of way	2018	OTHER	\$0	\$0	\$20,000	\$20,000			
Constructio	n	2018	State STP (M240)	\$1,131,861	\$129,547	\$830,973	\$2,092,381			
FY 15-18 Totals				\$1,580,511	\$180,897	\$850,973	\$2,612,381			
		E	stimated Project Cost (YOE\$)	\$1,580,511	\$180,897	\$850,973	\$2,612,381			

LEAD	AGENCY	Milwa	Milwaukie							
PROJEC	CT NAME	17th A	17th Avenue Multi-use Trail: SE Ochoco - SE McLoughlin							
Proje	ect IDs		Projec	t Description			Project Type			
ODOT KEY	18018		west side of SE 17th Avenue k	Trail						
MTIP ID	70479		rd and possibly on-street bike ls; the Trolley Trail and the Spr		0 0	ional multi-				
RTP ID			· · ·							
Pł	nase	Year	Fund Type	Federal Amount	Minimum Local Match	Other Amount	Total Amount			
Purchase rig	ght of way	2015	STP - Urban	\$143,568	\$16,432	\$0	\$160,000			
Constructio	n	2016	STP - Urban	\$2,635,046	\$301,593	\$0	\$2,936,639			
FY 15-18 Totals				\$2,778,614	\$318,025	\$0	\$3,096,639			
	Prior Years' Tota				\$142,540	\$0	\$1,387,924			
		Es	stimated Project Cost (YOE\$)	\$4,023,998	\$460,565	\$0	\$4,484,563			

LEAD	AGENCY	Mult	nomah County							
PROJEC		Arata	Arata Rd - 223rd - 238th (Fairview/Wood Village)							
Proje	ect IDs		Projec	t Description			Project Type			
ODOT KEY	18019	-	ves pedestrian and bike safety a	Pedestrian						
MTIP ID	70484	sidewa	lks lighting and landscaping.							
RTP ID	10387									
Pł	nase	Year	Fund Type	Federal	Minimum	Other	Total Amount			
				Amount	Local Match	Amount				
Purchase rig	ght of way	2015	OTHER - LOCAL	\$0	\$0	\$65,616	\$65,616			
Purchase rig	ght of way	2015	State STP (L240)	\$502,488	\$57,512	\$0	\$560,000			
Constructio	n	2017	CMAQ	\$1,869,000	\$213,915	\$0	\$2,082,915			
Constructio	n	2017	OTHER	\$0	\$0	\$1,839,010	\$1,839,010			
Constructio	n	2017	State STP (L240)	\$636,727	\$72,876	\$0	\$709,603			
			FY 15-18 Totals	\$3,008,215	\$344,303	\$1,904,626	\$5,257,144			
			Prior Years' Totals	\$760,785	\$87,075	\$652,140	\$1,500,000			
		E	stimated Project Cost (YOE\$)	\$3,769,000	\$431,378	\$2,556,766	\$6,757,144			



LEAD AGENCY		Mult	nomah County							
PROJECT NAME		Broad	Broadway Bridge - Willamette River							
Proje	ect IDs		Projec	ct Description			Project Type			
ODOT KEY	17410	Repair	Bridge #06757	Roadway and						
MTIP ID	70416	1					bridge			
RTP ID										
Pł	nase	Year	Fund Type	Federal	Minimum	Other	Total Amount			
				Amount	Local Match	Amount				
Other		2016	HBRR -85% ON/OFF	\$4,935,150	\$564,850	\$0	\$5,500,000			
Constructio	n	2016	HBRR -85% ON/OFF	\$5,482,503	\$627,497	\$0	\$6,110,000			
Constructio	n	2016	State STP (L240)	\$260,217	\$29,783	\$0	\$290,000			
			FY 15-18 Totals	\$10,677,870	\$1,222,130	\$0	\$11,900,000			
	Prior Years' Totals				\$164,320	\$0	\$1,600,000			
			stimated Project Cost (YOE\$)	\$12,113,550	\$1,386,450	\$0	\$13,500,000			

LEAD	AGENCY	Mult	nomah County							
PROJEC	CT NAME	Burns	Burnside St: Willamette River Br Painting & Rehabilitation							
Proje	ect IDs		Projec	ct Description			Project Type			
ODOT KEY	18383	Paint a	nd & rehab bridge #00511	Roadway and						
MTIP ID	70667						bridge			
RTP ID										
Pł	nase	Year	Fund Type	Federal	Minimum	Other	Total Amount			
				Amount	Local Match	Amount				
Purchase rig	ght of way	2015	State STP (M240)	\$560,812	\$64,187	\$0	\$624,999			
Other		2016	State STP (M240)	\$445,643	\$51,006	\$0	\$496,649			
Constructio	n	2016	State STP (M240)	\$21,859,440	\$2,501,911	\$0	\$24,361,351			
			FY 15-18 Totals	\$22,865,895	\$2,617,104	\$0	\$25,482,999			
	Prior Years' Totals				\$462,150	\$0	\$4,500,000			
		E	stimated Project Cost (YOE\$)	\$26,903,745	\$3,079,254	\$0	\$29,982,999			



LEAD AGENCY		Mult	nomah County							
PROJEC	CT NAME	Morr	Morrison Bridge Deck Lift Replacement							
Proje	ect IDs		Projec	t Description			Project Type			
ODOT KEY	19149	Replac	e Lift Deck bridge #08589				Roadway and			
MTIP ID	70822			bridge						
RTP ID										
Ph	nase	Year	Fund Type	Federal	Minimum	Other	Total Amount			
				Amount	Local Match	Amount				
Preliminary	engineering	2015	NHPP (Z001)	\$80,757	\$9,243	\$0	\$90,000			
Preliminary	engineering	2015	ACP0 - Advance CN	\$753,732	\$86,268	\$0	\$840,000			
Other		2016	NHPP (Z001)	\$257,647	\$29,489	\$32,864	\$320,000			
Constructio	n	2016	NHPP (Z001)	\$7,741,007	\$885,993	\$0	\$8,627,000			
Constructio	n	2016	OTHER	\$0	\$0	\$561,585	\$561,585			
			FY 15-18 Totals	\$8,833,143	\$1,010,993	\$594 <i>,</i> 449	\$10,438,585			
<u> </u>	Estimated Project Cost (YOE\$) \$8,833,143 \$1,010,993 \$594,449									

LEAD AGENCY		Multi	nomah County						
PROJEC		NE 23	8th Dr: NE Halsey St - NE Glisa	n St					
Proje	Project IDs		Project Description						
ODOT KEY	18833	Multim	odal roadway improvements				Roadway and		
MTIP ID	70775			bridge					
RTP ID		+							
Pł	nase	Year	Fund Type	Federal	Minimum	Other	Total Amount		
				Amount	Local Match	Amount			
Preliminary	engineering	2016	STP - Urban	\$1,000,000	\$114,454	\$0	\$1,114,454		
Purchase rig	ght of way	2017	State STP (M240)	\$669,449	\$76,621	\$891	\$746,961		
Constructio	n	2018	State STP (M240)	\$5,879,738	\$672,962	\$7,829	\$6,560,529		
			FY 15-18 Totals	\$7,549,187	\$864,037	\$8,720	\$8,421,944		
		E	stimated Project Cost (YOE\$)	\$7,549,187	\$864,037	\$8,720	\$8,421,944		

LEAD AGENCY		Mult	nomah County							
PROJECT NAME		NE 24	NE 244th Ave Rail Crossing							
Proje	ect IDs		Projec	t Description			Project Type			
ODOT KEY	19043	Install	railroad automatic gate and pla	ad devices	Other					
MTIP ID	70699									
RTP ID										
Ph	nase	Year	Fund Type	Federal	Minimum	Other	Total Amount			
				Amount	Local Match	Amount				
Constructio	n	2015	STATE-GEN	\$0	\$0	\$60,000	\$60,000			
			FY 15-18 Totals	\$0	\$0	\$60,000	\$60,000			
			Prior Years' Totals	\$0	\$0	\$350,000	\$350,000			
		E	stimated Project Cost (YOE\$)	\$0	\$0	\$410,000	\$410,000			

🛱 Metro

Current Approved	Project list with Approve	d Amendments
------------------	---------------------------	--------------

LEAD AGENCY		Mult	nomah County							
PROJE	CT NAME	Sandy	Sandy Blvd: NE 230th Ave - NE 238th Dr (Wood Village)							
Proj	ect IDs		Projec	t Description			Project Type			
ODOT KEY	18020		oject addresses the substandar	Roadway and						
MTIP ID	70485		ect existing freight access between existing freight-oriented businesses and brid							
RTP ID										
Pł	nase	Year	Fund Type	Federal	Minimum	Other	Total Amount			
				Amount	Local Match	Amount				
Purchase rig	ght of way	2017	OTHER	\$0	\$0	\$575,000	\$575,000			
Constructio	'n	2017	STP - Urban	\$501,297	\$57,376	\$0	\$558,673			
Constructio	'n	2017	LOCAL	\$0	\$0	\$1,158,296	\$1,158,296			
			FY 15-18 Totals	\$501,297	\$57,376	\$1,733,296	\$2,291,969			
			Prior Years' Totals	\$157,702	\$18,050	\$0	\$175,752			
	Estimated Project Cost (YOE\$) \$658,999 \$75,426 \$1,733,296									

LEAD	AGENCY	Mult	nomah County								
PROJECT NAME		Stark	Stark St Beaver Creek Culvert								
Proj	ect IDs		Projec	t Description			Project Type				
ODOT KEY	14438	The pro	oject calls for the replacement	of 1 culvert alor	ng Beaver Creek	Rd.	Roadway and				
MTIP ID	70096		bridge								
RTP ID											
Pł	nase	Year	Fund Type	Federal	Minimum	Other	Total Amount				
				Amount	Local Match	Amount					
Purchase rig	ght of way	2016	OTHER	\$0	\$0	\$100,000	\$100,000				
Constructio	'n	2017	STP - Urban	\$811,567	\$92,887	\$0	\$904,454				
			FY 15-18 Totals	\$811,567	\$92,887	\$100,000	\$1,004,454				
			Prior Years' Totals	\$188,433	\$21,567	\$10,000	\$220,000				
		E	stimated Project Cost (YOE\$)	\$1,000,000	\$114,454	\$110,000	\$1,224,454				

LEAD AGENCY		ODO	Т							
PROJEC	CT NAME	2015	2015 Region 1 Curve Warning Sign Project							
Proje	ect IDs		Project Description							
ODOT KEY	19464	Install	enhanced curve warning signs	Roads and Bridges						
MTIP ID	70811	Ť								
RTP ID		+								
Pł	nase	Year	Fund Type	Federal	Minimum	Other	Total Amount			
				Amount	Local Match	Amount				
Preliminary	engineering	2015	TSP	\$162,047	\$0	\$0	\$162,047			
Constructio	n	2015	HSIP (100%)	\$556,790	\$0	\$0	\$556,790			
			FY 15-18 Totals	\$718,837	\$0	\$0	\$718,837			
		E	stimated Project Cost (YOE\$)	\$718,837	\$0	\$0	\$718,837			



LEAD AGENCY		ODO.	Т							
PROJEC	CT NAME	2016	2016 Interstate Sign Replacement							
Project IDs			Project Description							
ODOT KEY	19201	FUNDI	NG TO REPLACE SIGNS ON INTE		Transportation					
MTIP ID	70821	+					System			
	70021	+					Management			
RTP ID							Operations			
Ph	nase	Year	Fund Type	Federal	Minimum	Other	Total Amount			
				Amount	Local Match	Amount				
Preliminary	engineering	2015	IM (L010)	\$737,760	\$62,240	\$0	\$800,000			
Preliminary	engineering	2015	NHPP (Z001)	\$179,460	\$20,540	\$0	\$200,000			
Constructio	n	2017	IM (L010)	\$230,069	\$19,409	\$0	\$249,478			
Constructio	n	2017	NHPP (92.22%)	\$3,319,921	\$280,080	\$0	\$3,600,001			
			FY 15-18 Totals	\$4,467,210	\$382,269	\$0	\$4,849,479			
		E	stimated Project Cost (YOE\$)	\$4,467,210	\$382,269	\$0	\$4,849,479			

LEAD AGENCY		OD0	Т							
PROJEC	PROJECT NAME		2016 Region 1 Curve Warning Signs							
Proje	ect IDs		Project Description							
ODOT KEY	19812	Install	curve warning signs				Other			
MTIP ID	70863	+								
RTP ID		-								
Pł	nase	Year	Fund Type	Federal	Minimum	Other	Total Amount			
				Amount	Local Match	Amount				
Preliminary	engineering	2016	HSIP (100%)	\$119,277	\$0	\$0	\$119,277			
Constructio	n	2018	HSIP (100%)	\$795,178	\$0	\$0	\$795,178			
			FY 15-18 Totals	\$914,455	\$0	\$0	\$914,455			
		E	stimated Project Cost (YOE\$)	\$914,455	\$0	\$0	\$914,455			

LEAD AGENCY		OD0	Т								
PROJEC		2016	2016 Region 1 Local Roads Signal Upgrades								
Proje	ect IDs		Project Description								
ODOT KEY	19528	Signal s	safety enhancements and upgr	Transportation							
MTIP ID	70824	+		System Management							
RTP ID							Operations				
Pł	nase	Year	Fund Type	Federal	Minimum	Other	Total Amount				
				Amount	Local Match	Amount					
Preliminary	engineering	2015	HSIP	\$327,842	\$27,658	\$0	\$355,500				
Constructio	n	2016	HSIP	\$1,150,142	\$97,030	\$0	\$1,247,172				
			FY 15-18 Totals	\$1,477,984	\$124,688	\$0	\$1,602,672				
		E	stimated Project Cost (YOE\$)	\$1,477,984	\$124,688	\$0	\$1,602,672				



LEAD AGENCY		ODO	Т							
PROJEC		FFO -	FFO - I-5: Interstate Bridge - Hassalo St							
Proje	ect IDs		Project Description							
ODOT KEY	17516	Pavem	ent preservation project				Roadway and			
MTIP ID	70445				bridge					
RTP ID										
Ph	nase	Year	Fund Type	Federal	Minimum	Other	Total Amount			
				Amount	Local Match	Amount				
Purchase rig	ght of way	2016	State STP - Interstate (92.22)	\$110,664	\$9,336	\$0	\$120,000			
Other		2017	State STP - Interstate (92.22)	\$431,893	\$36,436	\$0	\$468,329			
Constructio	n	2018	NHPP (92.22%)	\$900,989	\$76,011	\$0	\$977,000			
Constructio	n	2018	State STP - Interstate (92.22)	\$14,109,660	\$1,190,340	\$0	\$15,300,000			
			FY 15-18 Totals	\$15,553,206	\$1,312,123	\$0	\$16,865,329			
			Prior Years' Totals	\$886,853	\$74,818	\$0	\$961,671			
	Estimated Project Cost (YOE\$) \$16,440,059 \$1,386,941 \$0									

LEAD AGENCY		OD0	Т						
PROJEC	CT NAME	FFO -	FFO - Sunrise Project - Industrial Way						
Proje	ect IDs		Projec	t Description			Project Type		
ODOT KEY	16602	Design	& acquire RW for extension of	Roadway and					
MTIP ID	70455		bridge						
RTP ID									
Ph	nase	Year	Fund Type	Federal Amount	Minimum Local Match	Other Amount	Total Amount		
							40.00		
Purchase rig	ght of way	2015	OTIA3	\$0	\$0	\$6,187	\$6,187		
			FY 15-18 Totals	\$0	\$0	\$6,187	\$6,187		
			Prior Years' Totals	\$0	\$0	\$709,187	\$709,187		
		E	stimated Project Cost (YOE\$)	\$0	\$0	\$715,374	\$715,374		

LEAD A	AGENCY	ODO	ODOT							
PROJEC	CT NAME	FFO C	FFO OR99W: Tualatin River Bridge #01417S Rehab							
Proje	ect IDs		Projec	t Description			Project Type			
ODOT KEY	17521	Rehab	Bridge #01417S				Roadway and			
MTIP ID	70472		b							
RTP ID										
Ph	nase	Year	Fund Type	Federal	Minimum	Other	Total Amount			
				Amount	Local Match	Amount				
Constructio	n	2015	HBRR -85% ON/OFF	\$2,502,570	\$286,430	\$0	\$2,789,000			
	FY 15-18 Totals \$2,502,570 \$286,430 \$0									
			Prior Years' Totals	\$301,493	\$34,507	\$0	\$336,000			
	Estimated Project Cost (YOE\$) \$2,804,063 \$320,937 \$0									



LEAD AGENCY		ODOT									
PROJEC	T NAME	Greater	Greater Portland TIM TEAM - TIM and TSMO								
Proje	ect IDs		Projec	t Description			Project Type				
ODOT KEY	20682		& implement an Outreach/Ec		-		TSMO/TDM				
MTIP ID	71013		esponder community elected officials and agency leadership and motorists for he Traffic Incident Management (TIM) and Traffic System Management &								
RTP ID			ns (TSMO) teams.		0						
Ph	lase	Year	Fund Type	Federal Amount	Minimum Local Match	Other Amount	Total Amount				
Other		2017	STBG - STATE	\$97,874	\$11,202	\$0	\$109,076				
			FY 15-18 Totals	\$97,874	\$11,202	\$0	\$109,076				
		Est	imated Project Cost (YOE\$)	\$97,874	\$11,202	\$0	\$109,076				

LEAD AGENCY		ODO	Т							
PROJECT NAME		I-205	I-205 AT OR43							
Project IDs			Projec	t Description			Project Type			
ODOT KEY	20475	Design	for full illumination rebuild							
MTIP ID	71003	-								
RTP ID										
Pł	nase	Year	Fund Type	Federal	Minimum	Other	Total Amount			
				Amount	Local Match	Amount				
Preliminary	engineering	2017	STBG - STATE	\$128,353	\$14,691	\$0	\$143,044			
			FY 15-18 Totals	\$128,353	\$14,691	\$0	\$143,044			
		E	stimated Project Cost (YOE\$)	\$128,353	\$14,691	\$0	\$143,044			

LEAD AGENCY		ODO1	Г								
PROJEC	PROJECT NAME		I-205 EXIT RAMPS AT SE DIVISION ST								
Proje	ect IDs		Project	t Description			Project Type				
ODOT KEY	20480		improvements on NB and SB I-2	•			Roadway and				
MTIP ID	71006		cludes lane adjustments; ramp widening; safety islands; signal work; bridge umination; signing; and ADA improvements as necessary.								
RTP ID											
Ph	lase	Year	Fund Type	Federal Amount	Minimum Local Match	Other Amount	Total Amount				
Preliminary	engineering	2017	HSIP (100%)	\$950,847	\$0	\$0	\$950,847				
			FY 15-18 Totals	\$950,847	\$0	\$0	\$950,847				
		E	stimated Project Cost (YOE\$)	\$950,847	\$0	\$0	\$950,847				

🛱 Metro

LEAD AGENCY		ODOT								
PROJECT NAME		I-205	I-205 NB: MP13.3 - Sunnybrook Exit							
Proje	ect IDs		Projec	t Description			Project Type			
ODOT KEY	19721		northbound auxiliary lane from	westbound Sur	nrise entrance r	amp to	Roadway and			
MTIP ID	70844	Sunnyb	Innybrook exit ramp. bridge							
RTP ID		1								
Ph	lase	Year	Fund Type	Federal Amount	Minimum Local Match	Other Amount	Total Amount			
Preliminary	engineering	2016	JTA	\$0	\$0	\$590,000	\$590,000			
			FY 15-18 Totals	\$0	\$0	\$590,000	\$590,000			
		E	stimated Project Cost (YOE\$)	\$0	\$0	\$590,000	\$590,000			

LEAD AGENCY		ODO	Т							
PROJEC		I-205	I-205 Pacific Hwy - Abernathy Bridge							
Proje	ect IDs		Projec	t Description			Project Type			
ODOT KEY	19204		h Premix Polymer Concrete ove		• •	-	Roadway and			
MTIP ID	70800		09735A 09738 09738A. Inlet an ed ramp meter loops on Staffor				bridge			
RTP ID										
Ph	lase	Year	Fund Type	Federal	Minimum	Other	Total Amount			
				Amount	Local Match	Amount				
Preliminary	engineering	2015	State STP - Interstate (92.22)	\$131,060	\$11,057	\$0	\$142,117			
Preliminary	engineering	2015	Equity Bonus (92.22%)	\$625,200	\$52,744	\$0	\$677,944			
Purchase rig	ght of way	2017	State STP - Interstate (92.22)	\$4,611	\$389	\$0	\$5,000			
Constructio	n	2017	ACP0 (92.22%)	\$6,455,400	\$544,600	\$0	\$7,000,000			
Constructio	n	2017	NHPP (92.22%)	\$3,370,880	\$284,379	\$0	\$3,655,259			
FY 15-18 Totals			\$10,587,151	\$893,169	\$0	\$11,480,320				
		E	Stimated Project Cost (YOE\$)	\$10,587,151	\$893,169	\$0	\$11,480,320			



LEAD /	AGENCY	ODO	Т							
PROJEC		I-205	I-205: Johnson Creek Blvd - Glenn Jackson Bridge							
Project IDs			Projec	t Description			Project Type			
ODOT KEY	18804	Constr	Construct Auxiliary lanes on I-205 NB from I-84 EB to Killingsworth off-ramp &							
MTIP ID	70767						bridge			
RTP ID		t I								
Ph	nase	Year	Fund Type	Federal	Minimum	Other	Total Amount			
				Amount	Local Match	Amount				
Preliminary	engineering	2015	State STP - Interstate (92.22)	\$1,003,972	\$84,699	\$0	\$1,088,671			
Preliminary	engineering	2015	IM (L020)	\$557,931	\$47,069	\$0	\$605,000			
Preliminary	engineering	2015	NHPP (92.22%)	\$540,416	\$45,591	\$0	\$586,007			
Purchase rig	ght of way	2017	NHPP (92.22%)	\$55,332	\$4,668	\$0	\$60,000			
Constructio	n	2017	NHPP (92.22%)	\$25,511,616	\$2,152,249	\$0	\$27,663,865			
Constructio	n	2017	State STP - Interstate (92.22)	\$752,515	\$63,485	\$0	\$816,000			
FY 15-18 Totals			\$28,421,782	\$2,397,761	\$0	\$30,819,543				
		E	stimated Project Cost (YOE\$)	\$28,421,782	\$2,397,761	\$0	\$30,819,543			

LEAD AGENCY		ODO	Т							
PROJEC		I-205	: Stafford Rd - OR99E							
Proje	ect IDs		Projec	t Description			Project Type			
ODOT KEY	19786	Planniı	ng activities to add a third lane	in each directio	n between Staf	ford Road	Roadway and			
MTIP ID	70859	and OR traffic.	nd OR43 and a forth lane on the Abernethy Bridge to help separate through bridge							
RTP ID										
Ph	lase	Year	Fund Type	Federal	Minimum	Other	Total Amount			
				Amount	Local Match	Amount				
Planning		2016	NHFP (Z460) 92.22%	\$2,305,500	\$194,500	\$0	\$2,500,000			
			FY 15-18 Totals	\$2,305,500	\$194,500	\$0	\$2,500,000			
		E	stimated Project Cost (YOE\$)	\$2,305,500	\$194,500	\$0	\$2,500,000			

LEAD AGENCY		ODO	ODOT								
PROJECT NAME		I-405	I-405 NB TO US26 WB OVER I-405 CONNECTION BRIDGE								
Project IDs			Projec	t Description			Project Type				
ODOT KEY	20482	Deck o	verlay to seal the cracks and pr	ovide additiona	l cover for the		Roadway and				
MTIP ID	70974	reinfor	inforcement. Rail retrofit. Address leaking joints. brid								
RTP ID		-									
Ph	nase	Year	Fund Type	Federal	Minimum	Other	Total Amount				
				Amount	Local Match	Amount					
Preliminary	engineering	2017	NHPP (Z001)	\$139,979	\$16,021	\$0	\$156,000				
			FY 15-18 Totals	\$139,979	\$16,021	\$0	\$156,000				
		E	stimated Project Cost (YOE\$)	\$139,979	\$16,021	\$0	\$156,000				



AGENCY	ODO	Т						
PROJECT NAME I-405: FREMONT BRIDGE								
ect IDs		Projec	ct Description			Project Type		
19533	Replac	e modular joints and repair de	Roadway and					
70836	+					bridge		
lase	Year	Fund Type	Federal	Minimum	Other	Total Amount		
			Amount	Local Match	Amount			
engineering	2016	NHPP (92.22%)	\$1,890,510	\$159,490	\$0	\$2,050,000		
n	2018	NHPP (92.22%)	\$17,660,130	\$1,489,870	\$0	\$19,150,000		
FY 15-18 Totals			\$19,550,640	\$1,649,360	\$0	\$21,200,000		
	E	stimated Project Cost (YOE\$)	\$19,550,640	\$1,649,360	\$0	\$21,200,000		
	<b>T NAME</b> ect IDs <b>19533</b> 70836 ase engineering	T NAMEI-405act IDs1953319533Replac7083670836aseYearengineering2016n2018	I-405: FREMONT BRIDGE       I-405: FREMONT BRIDGE       Project       19533     Replace modular joints and repair der       70836     Fund Type       asse     Year     Fund Type       engineering     2016     NHPP (92.22%)       n     2018     NHPP (92.22%)	I-405: FREMONT BRIDGE       19533       19533       70836       Aase       Year       Fund Type       Federal       Amount       engineering       2016       NHPP (92.22%)       \$17,660,130       FY 15-18 Totals	I-405: FREMONT BRIDGE         Project Description         19533         Replace modular joints and repair decks.         70836         Year       Fund Type       Federal Amount       Minimum Local Match         engineering       2016       NHPP (92.22%)       \$1,890,510       \$159,490         n       2018       NHPP (92.22%)       \$17,660,130       \$1,489,870         FY 15-18 Totals       \$19,550,640       \$1,649,360	I-405: FREMONT BRIDGE         Project Description         19533         Replace modular joints and repair decks.         70836         Project Description         Minimum       Other         Amount       Local Match       Amount         Project Description       State       State       State         Project Description       State       State       State       State         Project Description       State       State       State       State       State         Project Description       State       St		

LEAD AGENCY		OD0	Т							
PROJEC	CT NAME	I-5 &	I-5 & I-205 Shared Use Paths							
Proje	ect IDs		Projec	t Description			Project Type			
ODOT KEY	19265	Repave	e ADA drainage and address tre	e roots with str	ucture		Bike			
MTIP ID	70804	Ť								
RTP ID										
Pł	nase	Year	Fund Type	Federal Amount	Minimum Local Match	Other Amount	Total Amount			
Preliminary	engineering	2015	State STP (L240)	\$134,595	\$15,405	\$0	\$150,000			
Constructio	n	2018	State STP (M240)	\$533,894	\$61,107	\$0	\$595,001			
FY 15-18 Totals			\$668,489	\$76,512	\$0	\$745,001				
		E	stimated Project Cost (YOE\$)	\$668,489	\$76,512	\$0	\$745,001			

LEAD	AGENCY	ODO	Т							
PROJEC	CT NAME	I-5 Br	I-5 Broadway/Weidler Interchange Improvements							
Proje	ect IDs		Projec	t Description			Project Type			
ODOT KEY	ODOT KEY         19071         Develop a project for future construction funding									
MTIP ID	70784	-		bridge						
RTP ID										
Pł	nase	Year	Fund Type	Federal	Minimum	Other	Total Amount			
				Amount	Local Match	Amount				
Preliminary	engineering	2016	ACP0 (92.22%)	\$1,500,000	\$126,545	\$0	\$1,626,545			
Preliminary	engineering	2016	NHPP (92.22%)	\$2,305,500	\$194,500	\$0	\$2,500,000			
FY 15-18 Totals				\$3,805,500	\$321,045	\$0	\$4,126,545			
		E	stimated Project Cost (YOE\$)	\$3,805,500	\$321,045	\$0	\$4,126,545			



LEAD AGENCY ODOT										
PROJEC	PROJECT NAME I-5 SB: Broadway - Weidler Exit Ramp									
Proje	ect IDs		Projec	t Description			Project Type			
ODOT KEY	DOT KEY 18262 Realignment of ramp intersection at Broadway									
MTIP ID	70607	1					bridge			
RTP ID										
Pł	nase	Year	Fund Type	Federal	Minimum	Other	Total Amount			
				Amount	Local Match	Amount				
Purchase rig	ght of way	2015	State STP - Interstate (92.22)	\$36,888	\$3,112	\$0	\$40,000			
Other		2015	State STP (M240)	\$41,276	\$4,724	\$0	\$46,000			
Constructio	n	2015	State STP (M240)	\$1,579,944	\$180,832	\$0	\$1,760,776			
FY 15-18 Totals \$1,658,108					\$188,668	\$0	\$1,846,776			
Prior Years' Totals \$441,355 \$39,415						\$0	\$480,770			
		E	stimated Project Cost (YOE\$)	\$2,099,463	\$228,083	\$0	\$2,327,546			

LEAD A	AGENCY	ODO.	Т						
PROJEC	CT NAME	I-5/0	I-5/OR217: BRIDGE DECK OVERLAYS						
Project IDs			Projec	t Description			Project Type		
ODOT KEY19535Deck overlays bridges 18480 & 09519							Roadway and		
MTIP ID	70830	-					bridge		
RTP ID		- -							
Ph	lase	Year	Fund Type	Federal Amount	Minimum Local Match	Other Amount	Total Amount		
Preliminary	engineering	2015	NHPP (Z001)	\$517,652	\$59,248	\$0	\$576,900		
Construction	n	2016	NHPP (Z001)	\$2,358,104	\$269,896	\$0	\$2,628,000		
			FY 15-18 Totals	\$2,875,756	\$329,144	\$0	\$3,204,900		
		E	stimated Project Cost (YOE\$)	\$2,875,756	\$329,144	\$0	\$3,204,900		

LEAD	AGENCY	ODO	Т							
PROJEC	CT NAME	I-5: B	I-5: Bridge Deck Rehab (MP 301.00 to MP 302.00)							
Proje	ect IDs		Projec	t Description			Project Type			
ODOT KEY	<b>ODOT KEY18564</b> Deck overlay/joints/end panels - Bridge 08583									
MTIP ID	70754	-								
RTP ID		-								
Pł	nase	Year	Fund Type	Federal	Minimum	Other	Total Amount			
				Amount	Local Match	Amount				
Preliminary	engineering	2015	NHPP (92.22%)	\$521,642	\$44,008	\$0	\$565,650			
Constructio	n	2017	NHPP (92.22%)	\$3,485,492	\$294,048	\$0	\$3,779,540			
FY 15-18 Totals				\$4,007,134	\$338,056	\$0	\$4,345,190			
	Estimated Project Cost (YOE\$)				\$338,056	\$0	\$4,345,190			



LEAD	AGENCY	ODO	ODOT						
PROJEC		I-5: Ir	nterstate BR (NB) Trunnion Sha	ft Replacement	t				
Proje	ect IDs		Projec	t Description			Project Type		
ODOT KEY	19651		e trunnion shaft; bridge #01377	7A. ODOT is lead	d on project wi	th WSDOT	Roads and Bridges		
MTIP ID	70832	paying	50% of total.						
RTP ID		+							
Pł	nase	Year	Fund Type	Federal	Minimum	Other	Total Amount		
				Amount	Local Match	Amount			
Preliminary	engineering	2015	OTHER	\$0	\$0	\$1,284,000	\$1,284,000		
Preliminary	engineering	2015	NHPP (92.22%)	\$543,637	\$45,863	\$0	\$589,500		
Preliminary	engineering	2015	Redistribution 92.22%	\$640,468	\$54,032	\$0	\$694,500		
FY 15-18 Totals				\$1,184,105	\$99,895	\$1,284,000	\$2,568,000		
		E	stimated Project Cost (YOE\$)	\$1,184,105	\$99,895	\$1,284,000	\$2,568,000		

LEAD	AGENCY	ODOT								
PROJEC	CT NAME	I-5: MA	RQUAM BR ELECTRIC & LIGH	TING SYSTEM I	REPLACE					
Proje	ect IDs		Project Description							
ODOT KEY	19652	Replace	electrical & lighting system; b		Roadway and					
MTIP ID	70833						bridge			
RTP ID		-								
Pł	nase	Year	Fund Type	Federal	Minimum	Other	Total Amount			
				Amount	Local Match	Amount				
Preliminary	engineering	2016	NHPP (92.22%)	\$224,602	\$18,948	\$0	\$243,550			
Constructio	n	2018	NHPP (Z001)	\$1,439,741	\$164,785	\$0	\$1,604,526			
			FY 15-18 Totals	\$1,664,343	\$183,733	\$0	\$1,848,076			
		Est	imated Project Cost (YOE\$)	\$1,664,343	\$183,733	\$0	\$1,848,076			

LEAD AGENCY ODOT										
PROJEC	CT NAME	I-5: №	1P 303.27 - MP 308.63							
Proje	ect IDs		Projec	t Description			Project Type			
ODOT KEY	ODOT KEY 20430 Install variable speed advisory signs on I-5 northbound and southbound from the									
MTIP ID	70972	Fremor	nt Bridge to Marine Drive				bridge			
RTP ID										
Ph	iase	Year	Fund Type	Federal Amount	Minimum Local Match	Other Amount	Total Amount			
Preliminary	engineering	2017	HSIP (100%)	\$1,386,500	\$0	\$0	\$1,386,500			
			FY 15-18 Totals	\$1,386,500	\$0	\$0	\$1,386,500			
		E	stimated Project Cost (YOE\$)	\$1,386,500	\$0	\$0	\$1,386,500			



LEAD	AGENCY	OD0	Г							
PROJEC	CT NAME	I-5: N	I-5: N Denver Ave NB Tunnel Illumination							
Proje	ect IDs		Projec	t Description			Project Type			
ODOT KEY	18760	Ilumina	ation upgrades		Roadway and					
MTIP ID	70759						bridge			
RTP ID										
Pł	nase	Year	Fund Type	Federal Amount	Minimum Local Match	Other Amount	Total Amount			
Preliminary	engineering	2016	State STP (M240)	\$69,165	\$7,916	\$0	\$77,081			
Constructio	n	2018	State STP (M240)	\$226,861	\$25,965	\$0	\$252,826			
			FY 15-18 Totals	\$296,026	\$33,881	\$0	\$329,907			
		E	stimated Project Cost (YOE\$)	\$296,026	\$33,881	\$0	\$329,907			

LEAD /	LEAD AGENCY ODOT							
PROJEC	CT NAME	I-5: N	Tigard Intchge - E Portland Fw	y. Inchge Sec				
Proje	ect IDs		Projec	t Description			Project Type	
ODOT KEY	18836	Constr	uct a SB auxiliary lane from Lov	5	Roadway and			
MTIP ID	70777	+					bridge	
RTP ID		Ť						
Ph	nase	Year	Fund Type	Federal	Minimum	Other	Total Amount	
				Amount	Local Match	Amount		
Purchase rig	ght of way	2016	NHPP (92.22%)	\$30,500	\$2,573	\$0	\$33,073	
Preliminary	engineering	2016	NHS (92.22%)	\$1,659,960	\$140,040	\$0	\$1,800,000	
Preliminary	engineering	2016	NHPP (92.22%)	\$852,367	\$71,909	\$0	\$924,276	
Preliminary	engineering	2016	State STP - Interstate (92.22)	\$645,540	\$54,460	\$0	\$700,000	
Constructio	n	2017	State STP - Interstate (92.22)	\$5,192,175	\$438,030	\$0	\$5,630,205	
Constructio	n	2017	State - STBG (92.22)	\$368,880	\$31,120	\$0	\$400,000	
Constructio	n	2017	NHPP (92.22%)	\$18,667,773	\$1,574,878	\$0	\$20,242,651	
			FY 15-18 Totals	\$27,417,195	\$2,313,010	\$0	\$29,730,205	
		E	stimated Project Cost (YOE\$)	\$27,417,195	\$2,313,010	\$0	\$29,730,205	

🛱 Metro

LEAD /	AGENCY	ODO.	Т				
PROJEC	CT NAME	I-84 A	ND I-205 BARRIER INSTALLATI	ON			
Proje	ect IDs		Projec	t Description			Project Type
ODOT KEY	19691	Install	median barriers on I-84 and I-2	05.			Roadway and
MTIP ID	70839			bridge			
RTP ID		1					
Ph	nase	Year	Fund Type	Federal	Minimum	Other	Total Amount
				Amount	Local Match	Amount	
Preliminary	engineering	2016	HSIP (100%)	\$100,000	\$0	\$0	\$100,000
Preliminary	engineering	2016	ACP0 (92.22%)	\$553,320	\$46,680	\$0	\$600,000
Constructio	n	2016	ACP0 (92.22%)	\$4,611,000	\$389,000	\$0	\$5,000,000
	FY 15-18 Totals			\$5,264,320	\$435,680	\$0	\$5,700,000
		E	stimated Project Cost (YOE\$)	\$5,264,320	\$435,680	\$0	\$5,700,000

LEAD AGENCY		ODO	Т							
PROJEC	CT NAME	I-84 J	I-84 Jordan Rd - Multnomah Falls							
Proje	ect IDs		Projec	t Description			Project Type			
ODOT KEY	18802	Pavem	ent preservation. Single lift inla	ау			Roadway and			
MTIP ID	70787						bridge			
RTP ID										
Ph	nase	Year	Fund Type	Federal Amount	Minimum Local Match	Other Amount	Total Amount			
Constructio	n	2016	IM (L010)	\$12,121,397	\$1,022,603	\$0	\$13,144,000			
FY 15-18 Totals \$12,121,397 \$1,022,603 \$0						\$0	\$13,144,000			
			Prior Years' Totals	\$1,019,953	\$86,047	\$0	\$1,106,000			
	Estimated Project Cost (YOE\$) \$13,141,350 \$1,108,650 \$0									

LEAD AGENCY		ODO.	Т						
PROJEC	CT NAME	I-84/I-5: BANFIELD INTERCHANGE DECK OVERLAY & BRIDGE RAIL RETROFIT							
Proje	ect IDs		Projec	t Description			Project Type		
ODOT KEY	19531	Concre	te deck overlay & bridge rail re	trofit; br #0858	8A & 08588C		Roadway and		
MTIP ID	70835	-					bridge		
RTP ID									
Pł	nase	Year	Fund Type	Federal	Minimum	Other	Total Amount		
				Amount	Local Match	Amount			
Preliminary	engineering	2016	NHPP (92.22%)	\$1,018,109	\$85,891	\$0	\$1,104,000		
Constructio	n	2018	NHPP (92.22%)	\$6,939,555	\$585,445	\$0	\$7,525,000		
FY 15-18 Totals				\$7,957,664	\$671,336	\$0	\$8,629,000		
	Estimated Project Cost (YOE\$)				\$671,336	\$0	\$8,629,000		



LEAD AGENCY		ODOT							
T NAME	I-84: Graham Road Bridge Replacements								
ect IDs		Project Description							
19763	Replac	e bridges #07046 & 07046A				Roadway and			
70858	-					bridge			
	Ť								
ase	Year	Fund Type	Federal	Minimum	Other	Total Amount			
			Amount	Local Match	Amount				
engineering	2016	NHPP (92.22%)	\$2,766,600	\$233,400	\$0	\$3,000,000			
engineering	2016	JTA	\$0	\$0	\$400,000	\$400,000			
า	2018	NHFP (Z460) 92.22%	\$6,824,280	\$575,720	\$0	\$7,400,000			
า	2018	JTA	\$0	\$0	\$4,594,714	\$4,594,714			
		FY 15-18 Totals	\$9,590,880	\$809,120	\$4,994,714	\$15,394,714			
	E	stimated Project Cost (YOE\$)	\$9,590,880	\$809,120	\$4,994,714	\$15,394,714			
	T NAME ect IDs 19763 70858 ase engineering engineering	T NAMEI-84: 0ict IDs1976319763Replac7085870858aseYearengineering2016engineering2016in2018in2018	T NAMEI-84: Graham Road Bridge Replacem Project19763Project19763Replace bridges #07046 & 07046A70858ProjectaseYearFund Typeengineering20162016NHPP (92.22%)n2018NHFP (Z460) 92.22%n2018JTA	T NAMEI-84: Graham Road Bridge ReplacementsProject Description19763197637085870858aseYearFund TypeFederal Amountengineering20162016NHPP (92.22%)\$2,766,600engineering2018NHFP (Z460) 92.22%\$6,824,280n2018StringStringProject DescriptionProject DescriptionProject DescriptionAmountProject DescriptionProject Description <t< td=""><td>T NAMEI-84: Graham Road Bridge ReplacementsProject Description19763197637085870858aseYearYearFund TypeFederal AmountAmountLocal Matchengineering20162016NHPP (92.22%)\$2,766,600\$233,400engineering2016NHFP (Z460) 92.22%\$6,824,280\$575,720n2018JTA\$0\$0\$0\$174\$0\$0\$0\$0\$175-18 Totals\$9,590,880\$809,120</td><td>T NAME         I-84: Graham Road Bridge Replacements           Project Description         Project Description           19763         Replace bridges #07046 &amp; 07046A           70858         Federal Amount           ase         Year         Fund Type         Federal Amount         Minimum Local Match         Other Amount           engineering         2016         NHPP (92.22%)         \$2,766,600         \$233,400         \$0           and         2018         NHFP (Z460) 92.22%         \$6,824,280         \$575,720         \$0           and         2018         JTA         \$0         \$0         \$400,000           and         2018         JTA         \$0         \$0         \$4,594,714           FY 15-18 Totals         \$9,590,880         \$809,120         \$4,994,714</td></t<>	T NAMEI-84: Graham Road Bridge ReplacementsProject Description19763197637085870858aseYearYearFund TypeFederal AmountAmountLocal Matchengineering20162016NHPP (92.22%)\$2,766,600\$233,400engineering2016NHFP (Z460) 92.22%\$6,824,280\$575,720n2018JTA\$0\$0\$0\$174\$0\$0\$0\$0\$175-18 Totals\$9,590,880\$809,120	T NAME         I-84: Graham Road Bridge Replacements           Project Description         Project Description           19763         Replace bridges #07046 & 07046A           70858         Federal Amount           ase         Year         Fund Type         Federal Amount         Minimum Local Match         Other Amount           engineering         2016         NHPP (92.22%)         \$2,766,600         \$233,400         \$0           and         2018         NHFP (Z460) 92.22%         \$6,824,280         \$575,720         \$0           and         2018         JTA         \$0         \$0         \$400,000           and         2018         JTA         \$0         \$0         \$4,594,714           FY 15-18 Totals         \$9,590,880         \$809,120         \$4,994,714			

LEAD .	AGENCY	ODOT	ODOT							
PROJE	CT NAME	ITS Ne	ITS Network Equipment							
Proj	ect IDs		Projec	t Description			Project Type			
ODOT KEY	17458	Upgrad	es to Intelligent Transportation	n Systems (ITS)	network equipr	nent at	Transportation			
MTIP ID	70410	various	locations.				System Management			
RTP ID							Operations			
Pł	nase	Year	Fund Type	Federal Amount	Minimum Local Match	Other Amount	Total Amount			
Other		2016	CMAQ	\$60,000	\$6,867	\$0	\$66,867			
Other		2016	STP - Urban	\$5,000	\$572	\$0	\$5,572			
		÷ ÷	FY 15-18 Totals	\$65,000	\$7,439	\$0	\$72,439			
		E	stimated Project Cost (YOE\$)	\$65,000	\$7,439	\$0	\$72,439			

LEAD A	AGENCY	ODO	Т						
PROJEC	CT NAME	MOR	MORRISON STREET: WILLAMETTE RIVER (MORRISON) BR						
Proje	ect IDs		Projec	t Description			Project Type		
ODOT KEY	20382		e existing lead-based paint and		•				
MTIP ID	70959		: debris from bridge bearings; p ed river spans.	aint. Add a mai	ntenance acces	s catwalk for			
RTP ID		_	•						
Ph	lase	Year	Fund Type	Federal	Minimum	Other	Total Amount		
				Amount	Local Match	Amount			
Preliminary	engineering	2017	NHPP (Z001)	\$1,783,840	\$204,168	\$0	\$1,988,008		
			FY 15-18 Totals	\$1,783,840	\$204,168	\$0	\$1,988,008		
Estimated Project Cost (YOE\$)				\$1,783,840	\$204,168	\$0	\$1,988,008		



LEAD A	AGENCY	ODO.	Г							
PROJEC	CT NAME	OR 21	OR 213 (82nd Ave): Sandy Blvd							
Proje	ect IDs		Projec	t Description			Project Type			
ODOT KEY	17707		e Intersection Include Advance	e Signal Head/Co	ountdown Ped S	Signals & Imp	Pedestrian			
MTIP ID	70560	Signing								
RTP ID										
Ph	nase	Year	Fund Type	Federal Amount	Minimum Local Match	Other Amount	Total Amount			
Constructio	n	2015	HSIP	\$698,056	\$58,890	\$0	\$756,946			
FY 15-18 Totals \$698,056 \$58,890					\$0	\$756,946				
			Prior Years' Totals	\$375,335	\$31,665	\$0	\$407,000			
		E	stimated Project Cost (YOE\$)	\$1,073,391	\$90,555	\$0	\$1,163,946			

LEAD	AGENCY	OD0	Т							
PROJEC		OR 21	OR 213 (82nd Ave): SE Duke Street							
Proje	ect IDs		Projec	t Description			Project Type			
ODOT KEY	17708		ve Intersection Signal Upgrade/	Ped & Sidewalk	Improvements	/Install Bus	Roadway and			
MTIP ID	70561	Pull Ou	t				bridge			
RTP ID										
Pł	nase	Year	Fund Type	Federal Amount	Minimum Local Match	Other Amount	Total Amount			
Purchase rig	ght of way	2015	HSIP	\$165,996	\$14,004	\$0	\$180,000			
Other		2015	HSIP	\$15,309	\$1,292	\$0	\$16,601			
Constructio	n	2015	BIKEWAYS	\$0	\$0	\$15,300	\$15,300			
Constructio	n	2015	HSIP	\$688,053	\$58,047	\$0	\$746,100			
			FY 15-18 Totals	\$869 <i>,</i> 358	\$73,343	\$15,300	\$958,001			
			Prior Years' Totals	\$248,994	\$21,006	\$0	\$270,000			
		E	stimated Project Cost (YOE\$)	\$1,118,352	\$94,349	\$15,300	\$1,228,001			

LEAD A	AGENCY	ODO.	Т							
PROJECT NAME		OR10	OR10: SW 103rd/SW Western Ave							
Proje	ect IDs		Projec	t Description			Project Type			
ODOT KEY	17706	Install <sup>·</sup>	Traffic Separators/Ped Improve	ments/Square	Up Rt Turn Slip	Lanes	Pedestrian			
MTIP ID	70559									
RTP ID										
Ph	lase	Year	Fund Type	Federal	Minimum	Other	Total Amount			
				Amount	Local Match	Amount				
Constructio	n	2015	BIKEWAYS	\$12,870	\$0	\$0	\$12,870			
Constructio	n	2015	HSIP	\$383,755	\$32,375	\$0	\$416,130			
			FY 15-18 Totals	\$396,625	\$32,375	\$0	\$429,000			
		E	stimated Project Cost (YOE\$)	\$396,625	\$32,375	\$0	\$429,000			

Metro

LEAD AGENCY PROJECT NAME		ODO	Т					
		OR14	OR141 (Hall Blvd): Scholls Ferry Rd - Hemlock St					
Proje	ect IDs		Projec	t Description			Project Type	
ODOT KEY	19267	ADA Ra	amps and sidewalk fill				Pedestrian	
MTIP ID	70806	1						
RTP ID		-						
Ph	iase	Year	Fund Type	Federal Amount	Minimum Local Match	Other Amount	Total Amount	
Preliminary	engineering	2015	Redistribution (Z030)	\$278,163	\$31,837	\$0	\$310,000	
Preliminary	engineering	2015	STBG - STATE	\$17,946	\$2,054	\$0	\$20,000	
Purchase rig	ght of way	2018	STBG - STATE	\$61,016	\$6,984	\$0	\$68,000	
Purchase rig	ght of way	2018	State STP (M240)	\$134,595	\$15,405	\$0	\$150,000	
Constructio	n	2018	State STP (M240)	\$113,694	\$13,013	\$0	\$126,707	
Constructio	n	2018	STBG - STATE	\$50,697	\$5,802	\$0	\$56,499	
			FY 15-18 Totals	\$656,111	\$75,095	\$0	\$731,206	
		E	stimated Project Cost (YOE\$)	\$656,111	\$75,095	\$0	\$731,206	

LEAD /	AGENCY	ODO	Т							
PROJEC		OR21	OR212/214 Sunrise Corridor: 122nd Ave - 172nd Ave							
Proje	ect IDs		Projec	t Description			Project Type			
ODOT KEY	19719	Fundin	ng for RW protective purchases				Roadway and			
MTIP ID	70846	+					bridge			
RTP ID		İ								
Ph	lase	Year	Fund Type	Federal Amount	Minimum Local Match	Other Amount	Total Amount			
Preliminary	engineering	2016	JTA	\$0	\$0	\$4,640,000	\$4,640,000			
FY 15-18 Totals				\$0	\$0	\$4,640,000	\$4,640,000			
		E	stimated Project Cost (YOE\$)	\$0	\$0	\$4,640,000	\$4,640,000			

LEAD	AGENCY	OD0	ODOT							
PROJEC	PROJECT NAME		OR212: Rock Creek at Richey Rd							
Proje	ect IDs		Projec	t Description			Project Type			
ODOT KEY	19355	Repave	e roadway and upgrade ADA to	current standa	rds		Roadway and			
MTIP ID	70807	+					bridge			
RTP ID		İ								
Pł	nase	Year	Fund Type	Federal	Minimum	Other	Total Amount			
				Amount	Local Match	Amount				
Preliminary	engineering	2016	NHS	\$448,650	\$51,350	\$0	\$500,000			
Preliminary	engineering	2016	NHPP (Z001)	\$280,855	\$32,145	\$0	\$313,000			
FY 15-18 Totals			FY 15-18 Totals	\$729,505	\$83,495	\$0	\$813,000			
		E	stimated Project Cost (YOE\$)	\$729,505	\$83,495	\$0	\$813,000			



AGENCY	ODO	Т						
T NAME	OR212: SE Richey Rd - US26							
ect IDs		Project Description						
18772		ift paving of the highway in cor	ijunction with t	argeted deeper	pavement	Roadway and		
70761	repairs					bridge		
	Ī							
ase	Year	Fund Type	Federal	Minimum	Other	Total Amount		
			Amount	Local Match	Amount			
engineering	2015	NHPP (Z001)	\$496,656	\$56,845	\$0	\$553,501		
engineering	2015	NHS	\$241,374	\$27,626	\$0	\$269,000		
ht of way	2018	NHPP (Z001)	\$143,568	\$16,432	\$0	\$160,000		
ı	2018	NHPP (Z001)	\$2,007,260	\$229,740	\$0	\$2,237,000		
		FY 15-18 Totals	\$2,888,858	\$330,643	\$0	\$3,219,501		
	E	stimated Project Cost (YOE\$)	\$2,888,858	\$330,643	\$0	\$3,219,501		
	T NAME ect IDs 18772 70761 ase engineering engineering tht of way	T NAMEOR21ect IDsImage: Section of the secti	T NAMEOR212: SE Richey Rd - US26act IDsProject18772Multi-lift paving of the highway in correpairs70761repairsaseYearFund Typeengineering2015NHPP (Z001)engineering2018NHPP (Z001)ht of way2018NHPP (Z001)	T NAMEOR212: SE Richey Rd - US26ect IDsProject Description18772Multi-lift paving of the highway in conjunction with t repairs70761repairsaseYearFund TypeFederal Amountengineering20152015NHPP (Z001)\$496,656engineering2018NHPP (Z001)\$143,568n2018NHPP (Z001)\$2,007,260FY 15-18 Totals	T NAMEOR212: SE Richey Rd - US26ect IDsProject Description18772Multi-lift paving of the highway in conjunction with targeted deeper repairs70761repairsaseYearFund TypeaseYearFund Typeengineering2015NHPP (Z001)\$496,656\$56,845engineering2015NHS\$241,374\$27,626tht of way2018NHPP (Z001)\$143,568\$16,432n2018NHPP (Z001)\$2,007,260\$229,740FY 15-18 Totals\$2,888,858\$330,643	T NAMEOR212: SE Richey Rd - US26Project Description18772Multi-lift paving of the highway in conjunction with targeted deeper pavement repairs70761aseYearYearFund TypeFederal AmountMinimum Local MatchOther Amountengineering20152015NHPP (Z001)\$496,656\$56,845\$0engineering20152018NHPP (Z001)\$143,568\$16,432\$0ht of way20182018NHPP (Z001)\$2,888,858\$330,643\$0FY 15-18 Totals\$2,888,858\$330,643\$0		

LEAD	AGENCY	ODO	Т						
PROJE	CT NAME	OR21	2: UPRR Structure - Rock Creek	4					
Proj	ect IDs		Project Description						
ODOT KEY	19356	Pavem	ent Preservation				Roadway and		
MTIP ID	70808	+		bridge					
RTP ID									
Pł	nase	Year	Fund Type	Federal	Minimum	Other	Total Amount		
				Amount	Local Match	Amount			
Preliminary	engineering	2016	NHPP (Z001)	\$672,975	\$77,025	\$0	\$750,000		
Preliminary	engineering	2016	NHS	\$131,006	\$14,994	\$0	\$146,000		
			FY 15-18 Totals	\$803,981	\$92,019	\$0	\$896,000		
		E	stimated Project Cost (YOE\$)	\$803,981	\$92,019	\$0	\$896,000		

A Metro

LEAD AGENCY		ODO	Т							
PROJEC		OR21	OR213 Operational Improvements							
Proje	ect IDs		Projec	t Description			Project Type			
ODOT KEY	18757		amps signal replacement audib			rainage at	Roadway and			
MTIP ID	70756	the inte	ersections of Foster Rd. Woods		bridge					
RTP ID		1								
Pł	nase	Year	Fund Type	Federal Amount	Minimum Local Match	Other Amount	Total Amount			
Preliminary	engineering	2015	State STP (M240)	\$945,754	\$108,246	\$0	\$1,054,000			
Purchase rig	ght of way	2016	ACP0 - Advance CN	\$315,330	\$36,091	\$0	\$351,421			
Purchase rig	ght of way	2016	State STP (M240)	\$199,025	\$22,779	\$0	\$221,804			
Purchase rig	ght of way	2016	Equity B (LZ2E)	\$24,025	\$2,750	\$0	\$26,775			
Other		2016	NHPP (Z001)	\$57,427	\$6,573	\$0	\$64,000			
Constructio	n	2018	State STP (M240)	\$2,279,142	\$260,858	\$0	\$2,540,000			
			FY 15-18 Totals	\$3,820,703	\$437,297	\$0	\$4,258,000			
		E	stimated Project Cost (YOE\$)	\$3,820,703	\$437,297	\$0	\$4,258,000			

LEAD	AGENCY	ODO.	Т						
PROJEC		OR21	OR213: Intersection Improvements Couch - Division						
Proje	ect IDs		Projec	t Description			Project Type		
ODOT KEY	16150		ction/signal upgrade; access m	Roadway and					
MTIP ID	70380	and Wa	shington				bridge		
RTP ID									
Pł	nase	Year	Fund Type	Federal	Minimum	Other	Total Amount		
				Amount	Local Match	Amount			
Other		2015	HSIP	\$153,283	\$12,931	\$0	\$166,214		
Constructio	n	2015	State STP (M240)	\$2,291,976	\$262,327	\$5,500	\$2,559,803		
Constructio	n	2015	HSIP	\$2,169,879	\$183,059	\$0	\$2,352,938		
			FY 15-18 Totals	\$4,615,138	\$458,317	\$5,500	\$5,078,955		
			Prior Years' Totals	\$2,490,287	\$224,427	\$0	\$2,714,714		
		E	stimated Project Cost (YOE\$)	\$7,105,425	\$682,744	\$5,500	\$7,793,669		



LEAD AGENCY		ODO	Т						
PROJEC	CT NAME	OR213: King Rd - Mt Scott Creek Bridge and ADA Ramps							
Proje	ect IDs		Projec		Project Type				
ODOT KEY	19141	Constr	uct ADA Ramps				Pedestrian		
MTIP ID	70794	-							
RTP ID		-							
Ph	nase	Year	Fund Type	Federal	Minimum	Other	Total Amount		
				Amount	Local Match	Amount			
Purchase rig	ght of way	2015	State STP (M240)	\$476,466	\$54,534	\$0	\$531,000		
Preliminary	engineering	2015	State STP (M240)	\$179,460	\$20,540	\$0	\$200,000		
Preliminary	engineering	2015	BIKEWAYS	\$0	\$0	\$100,000	\$100,000		
Constructio	n	2016	State STP (M240)	\$538,380	\$61,620	\$0	\$600,000		
			FY 15-18 Totals	\$1,194,306	\$136,694	\$100,000	\$1,431,000		
		E	stimated Project Cost (YOE\$)	\$1,194,306	\$136,694	\$100,000	\$1,431,000		

LEAD A	AGENCY	ODO.	Т							
PROJECT NAME		OR21	OR213: SE Lindy St - SE King Rd							
Proje	Project IDs		Projec		Project Type					
ODOT KEY	18779	3R Pav	ement Preservation		Roadway and					
MTIP ID	70709				bridge					
RTP ID										
Ph	nase	Year	Fund Type	Federal	Minimum	Other	Total Amount			
				Amount	Local Match	Amount				
Purchase rig	ght of way	2016	NHPP (Z001)	\$532 <i>,</i> 996	\$61,004	\$0	\$594,000			
Purchase rig	ght of way	2016	BIKEWAYS	\$0	\$0	\$527,335	\$527,335			
Purchase rig	ght of way	2016	State STP (M240)	\$297,006	\$33,994	\$0	\$331,000			
Construction	n	2017	NHPP (Z001)	\$2,018,414	\$231,017	\$0	\$2,249,431			
Construction	n	2017	OTHER	\$0	\$0	\$28,500	\$28,500			
Construction	n	2017	BIKEWAYS	\$0	\$0	\$460,000	\$460,000			
			FY 15-18 Totals	\$2,848,416	\$326,015	\$1,015,835	\$4,190,266			
			Prior Years' Totals	\$666,759	\$76,314	\$0	\$743,073			
		E	stimated Project Cost (YOE\$)	\$3,515,175	\$402,329	\$1,015,835	\$4,933,339			



LEAD AGENCY		ODOT								
PROJEC	CT NAME	OR217	7 at Greenburg Rd							
Proje	ect IDs		Project Description							
ODOT KEY	19905	-	o an ASCE 38-02 Quality Level E				Roadway and			
MTIP ID	70861		<ul> <li>/ designation 3D Quality level designation using SPAR 300 ground penetrating</li> <li>bridge</li> <li>(GPR) or similar equipment and 3D existing utility model development for</li> </ul>							
RTP ID		- ·	se in Mic							
Ph	lase	Year	Fund Type	Federal Amount	Minimum Local Match	Other Amount	Total Amount			
Other		2016	HPSB (5L2E) 100%	\$41,431	\$0	\$0	\$41,431			
			FY 15-18 Totals	\$41,431	\$0	\$0	\$41,431			
<u> </u>		Es	stimated Project Cost (YOE\$)	\$41,431	\$0	\$0	\$41,431			

LEAD	AGENCY	ODO	Т							
PROJE	CT NAME	OR21	OR217/OR224: Bridge Rail Retrofit							
Proj	ect IDs		Projec	t Description			Project Type			
ODOT KEY	19918	Bridge	rail retrofit bridges 16134 1614	13 09623			Roadway and			
MTIP ID	70867	-		bridge						
RTP ID										
Pł	nase	Year	Fund Type	Federal	Minimum	Other	Total Amount			
				Amount	Local Match	Amount				
Preliminary	engineering	2017	State STP (M240)	\$291,623	\$33,378	\$0	\$325,001			
Constructio	'n	2018	State STP (M240)	\$1,459,907	\$167,093	\$0	\$1,627,000			
			FY 15-18 Totals	\$1,751,530	\$200,471	\$0	\$1,952,001			
		E	stimated Project Cost (YOE\$)	\$200,471	\$0	\$1,952,001				

LEAD /	AGENCY	OD0	Т						
PROJEC	CT NAME	OR21	7: SW Allen Blvd & SW Denny	Rd Intrchgs					
Proje	ect IDs		Project Description						
ODOT KEY	18761	Ilumina	ation upgrades		Roadway and				
MTIP ID	70760	-		bridge					
RTP ID									
Ph	nase	Year	Fund Type	Federal	Minimum	Other	Total Amount		
				Amount	Local Match	Amount			
Preliminary	engineering	2015	State STP (M240)	\$43,070	\$4,930	\$0	\$48,000		
Constructio	n	2018	State STP (M240)	\$140,876	\$16,124	\$0	\$157,000		
			FY 15-18 Totals	\$183,946	\$21,054	\$0	\$205,000		
Estimated Project Cost (YOE\$) \$183,946 \$21,0						\$0	\$205,000		



LEAD	LEAD AGENCY		Т						
PROJEC	CT NAME	OR21	OR219 at Laurel Midway and I-84 at Fairview Ramp						
Project IDs			Project Description						
ODOT KEY	20719	-	iction Surface Treatment (HFST	) application pi	lot project to re	duce the	Roadway and		
MTIP ID	71025	severity	everity bridge						
RTP ID									
Ph	nase	Year	Fund Type	Federal	Minimum	Other	Total Amount		
				Amount	Local Match	Amount			
Preliminary	engineering	2017	SEC 164 (100%)	\$5,000	\$0	\$0	\$5,000		
Constructio	n	2017	SEC 164 (100%)	\$167,000	\$0	\$0	\$167,000		
			FY 15-18 Totals	\$172,000	\$0	\$0	\$172,000		
		E	stimated Project Cost (YOE\$)	\$172,000	\$0	\$0	\$172,000		

LEAD AGENCY		ODO	ODOT							
PROJEC	PROJECT NAME		OR224 (Milwaukie Expressway): SE Rusk Rd - I-205							
Proje	ect IDs		Projec		Project Type					
ODOT KEY	19720	Add a	westbound lane and improve th	e signals			Roads and Bridges			
MTIP ID	70845	-								
RTP ID										
Pł	nase	Year	Fund Type	Federal Amount	Minimum Local Match	Other Amount	Total Amount			
Preliminary	engineering	2016	JTA	\$0	\$0	\$1,770,000	\$1,770,000			
			FY 15-18 Totals	\$0	\$0	\$1,770,000	\$1,770,000			
					4.0	4				
		E	stimated Project Cost (YOE\$)	\$0	\$0	\$1,770,000	\$1,770,000			

LEAD	AGENCY	ODO	Т							
PROJEC	PROJECT NAME		OR224/OR212 Corridor ITS							
Proje	ect IDs		Projec	t Description			Project Type			
ODOT KEY	19099	Design	ITS System	Transportation						
MTIP ID	70785	+		System						
	70785	-		Management						
RTP ID				Operations						
Pł	nase	Year	Fund Type	Federal	Minimum	Other	Total Amount			
				Amount	Local Match	Amount				
Preliminary	engineering	2015	Equity B (LZ2E)	\$134,595	\$15,405	\$0	\$150,000			
Constructio	n	2017	State STP (M240)	\$134,595	\$15,405	\$0	\$150,000			
Constructio	n	2017	ACP0 - Advance CN	\$628,110	\$71,890	\$0	\$700,000			
			FY 15-18 Totals	\$897,300	\$102,700	\$0	\$1,000,000			
		E	stimated Project Cost (YOE\$)	\$897,300	\$102,700	\$0	\$1,000,000			



LEAD AGENCY		ODO.	Т						
PROJEC	CT NAME	OR22	OR224: BRIDGE DECK OVERLAYS						
Proje	ect IDs		Projec	t Description			Project Type		
ODOT KEY	19534	Deck o	verlays bridges 09554 & 09719		Roadway and				
MTIP ID	70829	-					bridge		
RTP ID									
Pł	nase	Year	Fund Type	Federal Amount	Minimum Local Match	Other Amount	Total Amount		
Preliminary	engineering	2015	STATE-GEN	\$0	\$0	\$1,778	\$1,778		
FY 15-18			FY 15-18 Totals	\$0	\$0	\$1,778	\$1,778		
Estimated Project Cost (YOE\$)			stimated Project Cost (YOE\$)	\$0	\$0	\$1,778	\$1,778		

LEAD AGENCY		ODO.	Т						
PROJEC	CT NAME	OR8 AT OR219 and SE 44TH Ave (Hillsboro)							
Proje	ect IDs		Projec	t Description			Project Type		
ODOT KEY	18791	System	atic safety improvements				Roadway and		
MTIP ID	70764	-		bridge					
RTP ID		-							
Pł	nase	Year	Fund Type	Federal	Minimum	Other	Total Amount		
				Amount	Local Match	Amount			
Preliminary	engineering	2016	HSIP	\$246,689	\$20,812	\$0	\$267,501		
Purchase rig	ght of way	2017	HSIP (100%)	\$11,500	\$0	\$0	\$11,500		
Constructio	'n	2018	HSIP	\$934,189	\$78,811	\$0	\$1,013,000		
			FY 15-18 Totals	\$1,192,378	\$99,623	\$0	\$1,292,001		
		E	stimated Project Cost (YOE\$)	\$1,192,378	\$99,623	\$0	\$1,292,001		

LEAD	AGENCY	ODO	ODOT						
PROJEC	CT NAME	OR8 Corridor Safety and Access to Transit							
Proje	ect IDs		Projec	t Description			Project Type		
ODOT KEY	18839	Improv	ve safety active transportation a		Pedestrian				
MTIP ID	70780	Ī							
RTP ID		Ť							
Pł	nase	Year	Fund Type	Federal	Minimum	Other	Total Amount		
				Amount	Local Match	Amount			
Preliminary	engineering	2016	State STP (M240)	\$289,648	\$33,152	\$0	\$322,800		
Purchase rig	ght of way	2017	State STP (M240)	\$206,379	\$23,621	\$0	\$230,000		
Constructio	n	2018	OTHER	\$0	\$0	\$230,000	\$230,000		
Constructio	Construction 2018 State STP (M240)		State STP (M240)	\$952,215	\$108,985	\$0	\$1,061,200		
FY 15-18 Totals				\$1,448,242	\$165,758	\$230,000	\$1,844,000		
		E	stimated Project Cost (YOE\$)	\$1,448,242	\$165,758	\$230,000	\$1,844,000		



LEAD AGENCY		ODO	ODOT							
PROJEC	CT NAME	OR8:	OR8: Minter Bridge Rd - SW 331st Ave SEC							
Proje	ect IDs		Projec	t Description			Project Type			
ODOT KEY	15044	Paving		Roadway and						
MTIP ID	70363						bridge			
RTP ID						-				
Ph	lase	Year	Fund Type	Federal Amount	Minimum Local Match	Other Amount	Total Amount			
Other		2015	OTHER	\$0	\$0	\$375,000	\$375,000			
FY 15-18 Totals \$0 \$0 \$375,000					\$375,000					
			Prior Years' Totals	\$9,127,605	\$1,038,250	\$5,435,357	\$15,601,212			
Estimated Project Cost (YOE\$) \$9,127,605 \$1,038,250 \$5,810,357						\$15,976,212				

LEAD AGENCY		ODO.	Т							
PROJEC	PROJECT NAME		OR8: SW 10TH - SW 110TH							
Proje	ect IDs		Projec	t Description			Project Type			
ODOT KEY	18794	System	natic safety improvements				Roadway and			
MTIP ID	70766	+					bridge			
RTP ID		-								
Pł	nase	Year	Fund Type	Federal	Minimum	Other	Total Amount			
				Amount	Local Match	Amount				
Preliminary	engineering	2016	HSIP (100%)	\$437,500	\$0	\$0	\$437,500			
Constructio	'n	2018	State STP (M240)	\$333,796	\$38,204	\$0	\$372,000			
Constructio	'n	2018	HSIP (100%)	\$1,053,100	\$0	\$0	\$1,053,100			
FY 15-18 Totals				\$1,824,396	\$38,204	\$0	\$1,862,600			
		E	stimated Project Cost (YOE\$)	\$1,824,396	\$38,204	\$0	\$1,862,600			

LEAD /	AGENCY	ODO	Т							
PROJEC		OR8:	OR8: SW 185TH Ave Sec							
Proje	ect IDs		Projec	t Description			Project Type			
ODOT KEY	17704	Install	traffic separators remove slip la	Roadway and						
MTIP ID	70474	-					bridge			
RTP ID		1								
Ph	lase	Year	Fund Type	Federal	Minimum	Other	Total Amount			
				Amount	Local Match	Amount				
Constructio	n	2015	OTHER	\$0	\$0	\$500,000	\$500,000			
Constructio	n	2015	HSIP	\$2,939,587	\$247,994	\$0	\$3,187,581			
Constructio	n	2015	STATE-GEN	\$0	\$0	\$6,000	\$6,000			
FY 15-18 Tota			FY 15-18 Totals	\$2,939,587	\$247,994	\$506,000	\$3,693,581			
			Prior Years' Totals	\$1,156,825	\$97,593	\$0	\$1,254,418			
		E	stimated Project Cost (YOE\$)	\$4,096,412	\$345,587	\$506,000	\$4,947,999			

🛱 Metro

LEAD A	AGENCY	ODO	Т				
PROJEC	T NAME	OR8:	SW Hocken Ave - SW Short St				
Proje	ect IDs		Projec		Project Type		
ODOT KEY	18758	Design	and construct streetscape safe	ty and operation	onal improveme	nts	Roadway and
MTIP ID	70757	Ī					bridge
RTP ID		+					
Ph	ase	Year	Fund Type	Federal	Minimum	Other	Total Amount
				Amount	Local Match	Amount	
Preliminary	engineering	2015	Redistribution (Z030)	\$39,376	\$4,507	\$0	\$43,883
Preliminary	engineering	2015	STP - Urban	\$1,111,396	\$127,204	\$0	\$1,238,600
Preliminary	engineering	2015	Equity B (LZ2E)	\$50,344	\$5,762	\$0	\$56,106
Preliminary	engineering	2015	NHS	\$25,452	\$2,913	\$0	\$28,365
Preliminary	engineering	2015	State STP (M240)	\$119,382	\$13,664	\$0	\$133,046
Purchase rig	ght of way	2016	STP - Urban	\$448,650	\$51,350	\$0	\$500,000
Purchase rig	ght of way	2016	State STP (M240)	\$121,136	\$13,865	\$0	\$135,001
Constructio	n	2018	OTHER - LOCAL	\$0	\$0	\$650,000	\$650,000
Constructio	n	2018	STP - Urban	\$1,974,955	\$226,042	\$0	\$2,200,997
Construction		2018	State STP (M240)	\$595,807	\$68,193	\$0	\$664,000
FY 15-18 Totals			\$4,486,498	\$513,500	\$650,000	\$5,649,998	
		E	stimated Project Cost (YOE\$)	\$4,486,498	\$513,500	\$650,000	\$5,649,998

LEAD A	AGENCY	ODO	Т					
PROJEC	CT NAME	OR99: WILLAMETTE RIVER (STEEL BRIDGE) LIFT SPAN						
Proje	ect IDs		Projec	t Description			Project Type	
ODOT KEY	19636	То рау	ODOTs share of Railroad proje	ct on bridge 066	583		Roadway and	
MTIP ID	70831	-					bridge	
RTP ID								
Ph	nase	Year	Fund Type	Federal	Minimum	Other	Total Amount	
				Amount	Local Match	Amount		
Constructio	n	2015	STATE-GEN	\$0	\$0	\$3,211,580	\$3,211,580	
			FY 15-18 Totals	\$0	\$0	\$3,211,580	\$3,211,580	
		E	Estimated Project Cost (YOE\$)	\$0	\$0	\$3,211,580	\$3,211,580	



LEAD AGENCY		ODO	ODOT							
PROJEC	CT NAME	OR99E Railroad Tunnel Illumination and ITS								
Proje	ect IDs		Projec	t Description			Project Type			
ODOT KEY	18759	Ilumina	ation upgrades and queue warr		Roadway and					
MTIP ID	70758	+					bridge			
RTP ID										
Ph	nase	Year	Fund Type	Federal Amount	Minimum Local Match	Other Amount	Total Amount			
Preliminary	engineering	2016	State STP (M240)	\$406,477	\$46,523	\$0	\$453,000			
Constructio	n	2018	State STP (M240)	\$1,334,285	\$152,715	\$0	\$1,487,000			
FY 15-18 Totals				\$1,740,762	\$199,238	\$0	\$1,940,000			
		E	stimated Project Cost (YOE\$)	\$1,740,762	\$199,238	\$0	\$1,940,000			

LEAD AGENCY		ODO.	Т							
PROJE	CT NAME	OR99	OR99E: Crystal Springs Creek Bridge Replacement							
Project IDs			Projec	t Description			Project Type			
ODOT KEY	19442	Replac	e Bridge #02060		Roadway and					
MTIP ID	70810	-		bridge						
RTP ID										
Pł	nase	Year	Fund Type	Federal Amount	Minimum Local Match	Other Amount	Total Amount			
Preliminary	engineering	2015	Bridge Pgm (L1CE)	\$2,745	\$314	\$0	\$3,059			
Preliminary	engineering	2015	NHPP (Z001)	\$36,769	\$4,208	\$0	\$40,977			
			FY 15-18 Totals	\$39,514	\$4,522	\$0	\$44,036			
		E	stimated Project Cost (YOE\$)	\$39,514	\$4,522	\$0	\$44,036			

LEAD AGENCY		ODO	Т						
PROJEC	CT NAME	OR99	OR99E: CLACKAMAS RIVER (MCLOUGHLIN) BRIDGE						
Proje	Project IDs		Projec	t Description			Project Type		
ODOT KEY	<b>ODOT KEY20472</b> Design shelf ready plans to paint structure.								
MTIP ID	71000								
RTP ID									
Ph	nase	Year	Fund Type	Federal	Minimum	Other	Total Amount		
				Amount	Local Match	Amount			
Preliminary	engineering	2017	NHPP (Z001)	\$224,325	\$25,675	\$0	\$250,000		
			FY 15-18 Totals	\$224,325	\$25,675	\$0	\$250,000		
		E	Estimated Project Cost (YOE\$)	\$224,325	\$25,675	\$0	\$250,000		



LEAD AGENCY		ODO	Т						
PROJEC	CT NAME	OR99E: Rockfall Mitigation MP12.62 - MP14.06							
Project IDs			Projec	t Description			Project Type		
ODOT KEY	18769	Rockfa	ll Mitigation	Roadway and					
MTIP ID	70801						bridge		
RTP ID		-							
Pł	nase	Year	Fund Type	Federal Amount	Minimum Local Match	Other Amount	Total Amount		
Preliminary	engineering	2016	State STP (M240)	\$193,817	\$22,183	\$0	\$216,000		
Constructio	n	2018	State STP (M240)	\$1,501,183	\$171,817	\$0	\$1,673,000		
			FY 15-18 Totals	\$1,695,000	\$194,000	\$0	\$1,889,000		
		E	stimated Project Cost (YOE\$)	\$1,695,000	\$194,000	\$0	\$1,889,000		

LEAD AGENCY		ODO.	Г							
PROJE	CT NAME	OR99	OR99E: SE Harold St - SE Harrison St							
Proj	ect IDs		Projec	t Description			Project Type			
ODOT KEY	18776	3R Pav	ement Preservation				Roadway and			
MTIP ID	70711	-		bridge						
RTP ID		-								
Pł	nase	Year	Fund Type	Federal	Minimum	Other	Total Amount			
				Amount	Local Match	Amount				
Purchase rig	ght of way	2016	NHPP (Z001)	\$137,287	\$15,713	\$0	\$153,000			
Other		2016	NHPP (Z001)	\$8,973	\$1,027	\$0	\$10,000			
Constructio	'n	2016	NHPP (Z001)	\$8,131,333	\$930,667	\$0	\$9,062,000			
			FY 15-18 Totals	\$8,277,593	\$947,407	\$0	\$9,225,000			
			Prior Years' Totals	\$1,274,134	\$145,831	\$0	\$1,419,965			
		E	stimated Project Cost (YOE\$)	\$9,551,727	\$1,093,238	\$0	\$10,644,965			

LEAD .	AGENCY	ODO.	Т							
PROJE	CT NAME	OR99	OR99W SB Ramp to I-5 SB (Capital Hwy Intchg)							
Project IDs			Projec	t Description			Project Type			
ODOT KEY	20702	Preserv	ve deck with structual overlay				Roadway and			
MTIP ID	71016	-					bridge			
RTP ID										
Pł	nase	Year	Fund Type	Federal	Minimum	Other	Total Amount			
				Amount	Local Match	Amount				
Preliminary	engineering	2017	NHPP (Z001)	\$35,892	\$4,108	\$0	\$40,000			
Constructio	'n	2018	NHPP (Z001)	\$330,206	\$37,794	\$0	\$368,000			
FY 15-18 Totals			\$366,098	\$41,902	\$0	\$408,000				
		E	stimated Project Cost (YOE\$)	\$366,098	\$41,902	\$0	\$408,000			



LEAD	AGENCY	ODOT								
PROJE	CT NAME	OR99W SW Naito Pkway - SW Huber St Phase 1								
Proj	ect IDs		Projec	t Description			Project Type			
ODOT KEY	<b>20709</b> Implement short and intermediate-term safety improvements including						Roads and Bridges			
MTIP ID	71017	vegetati	on							
RTP ID										
Pł	nase	Year	Fund Type	Federal Amount	Minimum Local Match	Other Amount	Total Amount			
Preliminary	engineering	2017	STATE-GEN	\$0	\$0	\$31,937	\$31,937			
Constructio	n	2017	STATE-GEN	\$0	\$0	\$318,603	\$318,603			
FY 15-18 Tota			FY 15-18 Totals	\$0	\$0	\$350,540	\$350,540			
	Estimated Project Cost (YOE\$)				\$0	\$350,540	\$350,540			

LEAD AGENCY		ODO	ODOT							
PROJEC	CT NAME	OR99W: CORRIDOR SAFETY AND ACCESS TO TRANSIT								
Proje	ect IDs		Project Description							
ODOT KEY	18838	Improv	ve safety active transportation	sit operations		Transit				
MTIP ID	70779									
RTP ID		-								
Ph	nase	Year	Fund Type	Federal Amount	Minimum Local Match	Other Amount	Total Amount			
Purchase rig	ght of way	2017	State STP (M240)	\$132,221	\$15,133	\$0	\$147,354			
Preliminary	engineering	2017	State STP (M240)	\$620,509	\$71,020	\$0	\$691,529			
Constructio	n	2018	State STP (M240)	\$2,482,036	\$284,080	\$0	\$2,766,116			
FY 15-18 Totals			\$3,234,766	\$370,233	\$0	\$3,604,999				
		E	stimated Project Cost (YOE\$)	\$3,234,766	\$370,233	\$0	\$3,604,999			

LEAD AGENCY		ODOT								
PROJEC	CT NAME	OR99	OR99W: N Victory Blvd - N Argyle St (Portland)							
Proje	ect IDs		Projec	t Description			Project Type			
ODOT KEY	15190	Realign	Denver Ave/N Schmeer Rd int	ersection			Roadway and			
MTIP ID	70370	_					bridge			
RTP ID										
Pł	nase	Year	Fund Type	Federal	Minimum	Other	Total Amount			
				Amount	Local Match	Amount				
Other		2016	STATE-GEN	\$0	\$0	\$245,000	\$245,000			
Constructio	n	2016	State STP (L240)	\$5,346,566	\$611,938	\$0	\$5,958,504			
Constructio	n	2016	STATE-GEN	\$0	\$0	\$1,000,000	\$1,000,000			
			FY 15-18 Totals	\$5,346,566	\$611,938	\$1,245,000	\$7,203,504			
			Prior Years' Totals	\$2,126,602	\$243,399	\$26,000	\$2,396,001			
		E	stimated Project Cost (YOE\$)	\$7,473,168	\$855,337	\$1,271,000	\$9,599,505			



LEAD /	AGENCY	ODO	Т						
PROJEC	CT NAME	OR99W: SW NAITO PKWY - SW HUBER ST PHASE 2							
Proje	ect IDs		Projec	t Description			Project Type		
ODOT KEY	21071	Erect t	wo overhead signs to increase s	Roadway and					
MTIP ID	71029	+					bridge		
RTP ID		İ							
Ph	nase	Year	Fund Type	Federal	Minimum	Other	Total Amount		
				Amount	Local Match	Amount			
Preliminary	engineering	2017	HSIP (100%)	\$162,000	\$0	\$0	\$162,000		
Purchase rig	ght of way	2018	HSIP (100%)	\$50,000	\$0	\$0	\$50,000		
Other		2018	HSIP (100%)	\$20,000	\$0	\$0	\$20,000		
Constructio	n	2018	HSIP (100%)	\$543,000	\$0	\$0	\$543,000		
			FY 15-18 Totals	\$775,000	\$0	\$0	\$775,000		
		E	stimated Project Cost (YOE\$)	\$775,000	\$0	\$0	\$775,000		

LEAD AGENCY		ODO.	Т							
PROJEC	T NAME	Orego	Oregon Driver Removal Law (Move It) Signs							
Project IDs			Projec	t Description			Project Type			
ODOT KEY	DDOT KEY         19937         Install Oregon Driver Removal Law (Move It!) Signage						Other			
MTIP ID	70864									
RTP ID										
Ph	lase	Year	Fund Type	Federal Amount	Minimum Local Match	Other Amount	Total Amount			
Construction	n	2016	SHRP2	\$30,000	\$0	\$0	\$30,000			
FY 15-18 Totals			FY 15-18 Totals	\$30,000	\$0	\$0	\$30,000			
		E	stimated Project Cost (YOE\$)	\$30,000	\$0	\$0	\$30,000			

LEAD	AGENCY	ODO	Т							
PROJEC	CT NAME	REGIO	REGION 1 BIKE PED CROSSINGS							
Proje	ect IDs		Projec	t Description			Project Type			
ODOT KEY	20479	Bike ar	nd pedestrian improvements at	OR-213);	Bike					
MTIP ID	71005		ghlin (OR-99E) and on Powell (L ation; crosswalks; tree trimming	•		-				
RTP ID			ements.							
Pł	nase	Year	Fund Type	Federal	Minimum	Other	Total Amount			
				Amount	Local Match	Amount				
Preliminary	engineering	2017	STBG - STATE	\$269,190	\$30,810	\$0	\$300,000			
Preliminary	engineering	2017	HSIP (100%)	\$281,600	\$0	\$0	\$281,600			
FY 15-18 Totals				\$550,790	\$30,810	\$0	\$581,600			
		E	Estimated Project Cost (YOE\$) \$550,790 \$30,810 \$0 \$581,6							



LEAD /	AGENCY	OD0	Т						
PROJEC	CT NAME	Region 1 Bridge Screening Project							
Proje	ect IDs		Projec	t Description			Project Type		
ODOT KEY	21019	Installa	ation of bridge protective scree	ning and bridge	rail repair/repl	acement	Roadway and		
MTIP ID	71023	-		bridge					
RTP ID		-							
Ph	nase	Year	Fund Type	Federal	Minimum	Other	Total Amount		
				Amount	Local Match	Amount			
Preliminary	engineering	2017	NHPP (Z001)	\$148,959	\$17,049	\$0	\$166,008		
Constructio	n	2018	NHPP (Z001)	\$2,444,958	\$279,836	\$0	\$2,724,794		
FY 15-18 Totals			\$2,593,917	\$296,885	\$0	\$2,890,802			
		E	stimated Project Cost (YOE\$)	\$2,593,917	\$296,885	\$0	\$2,890,802		

LEAD	AGENCY	ODO.	Т								
PROJEC	CT NAME	Regio	Region 1 Mumble Strip Pilot Project								
Proje	ect IDs		Project Description								
ODOT KEY	19782		.9782 Region 1 Mumble Strip Pi	\$75000 Sec 16	4 penalty	Roadway and					
MTIP ID	70852	funds fi	rom K18502.		bridge						
RTP ID											
Pł	nase	Year	Fund Type	Federal	Minimum	Other	Total Amount				
				Amount	Local Match	Amount					
Preliminary	engineering	2016	HSIP (100%)	\$5,000	\$0	\$0	\$5,000				
Constructio	n	2016	HSIP (100%)	\$70,000	\$0	\$0	\$70,000				
FY 15-18 Totals				\$75,000	\$0	\$0	\$75,000				
		E	stimated Project Cost (YOE\$)	\$75,000	\$0	\$0	\$75,000				

LEAD	AGENCY	OD0	Т							
PROJEC	CT NAME	Region 1 Rural Safety Improvements								
Project IDs			Projec	t Description			Project Type			
ODOT KEY	19502	Install	delineators signing and rumble	strips on rural of	county roads.		Roadway and			
MTIP ID	70819	-		bridge						
RTP ID										
Pł	nase	Year	Fund Type	Federal	Minimum	Other	Total Amount			
				Amount	Local Match	Amount				
Preliminary	engineering	2015	HSIP	\$377,034	\$31,808	\$0	\$408,842			
Constructio	n	2016	HSIP	\$1,267,630	\$106,942	\$0	\$1,374,572			
FY 15-18 Totals			\$1,644,664	\$138,750	\$0	\$1,783,414				
		E	stimated Project Cost (YOE\$)	\$1,644,664	\$138,750	\$0	\$1,783,414			



LEAD A	AGENCY	ODO	Т						
PROJEC	T NAME	Regional ITS Communications Infrastructure (ODOT)							
Proje	ect IDs		Projec	t Description			Project Type		
ODOT KEY	18316	Compl	ete gaps and deficiencies ident	ified in the regi	on ITS commun	ications Plan	Transportation		
MTIP ID	70653	+					System		
	70053						Management		
RTP ID							Operations		
Ph	ase	Year	Fund Type	Federal	Minimum	Other	Total Amount		
				Amount	Local Match	Amount			
Construction	n	2018	STP - Urban	\$530,000	\$60,661	\$0	\$590,661		
FY 15-18 Totals				\$530,000	\$60,661	\$0	\$590,661		
		E	stimated Project Cost (YOE\$)	\$530,000	\$60,661	\$0	\$590,661		

LEAD AGENCY		ODO	ODOT							
PROJEC		SE 242nd/Hogan: NE Burnside - E. Powell (Gresham)								
Proje	ect IDs			Project Type						
ODOT KEY	19120	Operat	tional improvements signal upg	rades bicycle ar	nd pedestrian in	mprovements	Roadway and			
MTIP ID	70799	+					bridge			
RTP ID		+								
Pł	nase	Year	Fund Type	Federal	Minimum	Other	Total Amount			
				Amount	Local Match	Amount				
Preliminary	engineering	2015	Redistribution (Z030)	\$150,000	\$17,168	\$132,832	\$300,000			
Purchase rig	ght of way	2018	State STP (L240)	\$325,000	\$37,198	\$287,802	\$650,000			
Constructio	n	2018	State STP (L240)	\$1,025,001	\$117,316	\$1,407,683	\$2,550,000			
			FY 15-18 Totals	\$1,500,001	\$171,682	\$1,828,317	\$3,500,000			
		E	stimated Project Cost (YOE\$)	\$1,500,001	\$171,682	\$1,828,317	\$3,500,000			

LEAD AGENCY		ODO	Т						
PROJEC	T NAME	Slide	Slides/Rockfalls - Rockfall Investigations						
Proje	Project IDs		Projec	t Description			Project Type		
ODOT KEY	17700	Investi	gate Rockfall Issues				Roadway and		
MTIP ID	70557	+					bridge		
RTP ID		İ							
Ph	ase	Year	Fund Type	Federal	Minimum	Other	Total Amount		
				Amount	Local Match	Amount			
Preliminary	engineering	2015	State STP (M240)	\$89,730	\$10,270	\$0	\$100,000		
			FY 15-18 Totals	\$89,730	\$10,270	\$0	\$100,000		
		E	Estimated Project Cost (YOE\$)	\$89,730	\$10,270	\$0	\$100,000		



LEAD /	AGENCY	ODO	ODOT						
PROJEC	CT NAME	SW N	SW Moody Ave and Bond Ave Corridor Improvements						
Proje	ect IDs		Projec	t Description			Project Type		
ODOT KEY	21092		uct approximately threeâ€tentl	ns of a mile of S	W Bond and in	stall new	Roadway and		
MTIP ID	71028	traffic s	ignals on SW Curry Street				bridge		
RTP ID		İ							
Ph	nase	Year	Fund Type	Federal	Minimum	Other	Total Amount		
				Amount	Local Match	Amount			
Preliminary	engineering	2017	OTHER	\$0	\$0	\$1,000,000	\$1,000,000		
Constructio	n	2018	OTHER	\$0	\$0	\$8,270,900	\$8,270,900		
Constructio	n	2018	IOF (S600)	\$0	\$0	\$1,000,000	\$1,000,000		
			FY 15-18 Totals	\$0	\$0	\$10,270,900	\$10,270,900		
		E	stimated Project Cost (YOE\$)	\$0	\$0	\$10,270,900	\$10,270,900		

LEAD A	AGENCY	ODO	Т						
PROJEC	T NAME	SW N	SW MULTNOMAH BLVD OVER I-5						
Proje	ect IDs		Projec	t Description			Project Type		
ODOT KEY	20484		structural overlay on the deck		air leaking joint	s; and retrofit	Roadway and		
MTIP ID	70976	the brid	dge rails to meet safety standar	ds.			bridge		
RTP ID		Ť							
Ph	ase	Year	Fund Type	Federal Amount	Minimum Local Match	Other Amount	Total Amount		
Preliminary	engineering	2017	NHPP (Z001)	\$191,125	\$21,875	\$0	\$213,000		
FY 15-18 Totals			\$191,125	\$21,875	\$0	\$213,000			
		E	stimated Project Cost (YOE\$)	\$191,125	\$21,875	\$0	\$213,000		

LEAD AGENCY		ODO	ODOT							
PROJEC	CT NAME	TTIP I	TTIP Enhancement for Arterial Traveler Information							
Proje	ect IDs		Projec	t Description			Project Type			
ODOT KEY	17459	Update	e software and in field systems	for data transfe	r to TTIP.		Transportation			
MTIP ID	70411						System Management			
RTP ID							Operations			
Ph	nase	Year	Fund Type	Federal	Minimum	Other	Total Amount			
				Amount	Local Match	Amount				
Other		2016	CMAQ	\$287,000	\$32,848	\$0	\$319,848			
			FY 15-18 Totals	\$287,000	\$32,848	\$0	\$319,848			
		E	stimated Project Cost (YOE\$)	\$287,000	\$32,848	\$0	\$319,848			



LEAD AGENCY		OD0	Т						
PROJEC	T NAME	US26	US26 - SE Cesar E Chavez Blvd - Wolf Dr						
Proje	ect IDs		Projec	t Description			Project Type		
ODOT KEY	18785	System	natic safety improvements inclu	ding signing sig	nals and stripin	g	Roadway and		
MTIP ID	70710	+					bridge		
RTP ID									
Ph	ase	Year	Fund Type	Federal	Minimum	Other	Total Amount		
				Amount	Local Match	Amount			
Construction	n	2016	HSIP	\$993,209	\$83,791	\$0	\$1,077,000		
			FY 15-18 Totals	\$993,209	\$83,791	\$0	\$1,077,000		
			Prior Years' Totals	\$303,404	\$25,596	\$0	\$329,000		
		E	stimated Project Cost (YOE\$)	\$1,296,613	\$109,387	\$0	\$1,406,000		

LEAD	AGENCY	ODO	Т							
PROJEC		US26	US26 (Powell Blvd) SE 20th - SE 34th							
Proje	ect IDs		Projec	t Description			Project Type			
ODOT KEY	18795	Crossw	alk signals RF Beacons striping	signing ADA up	grades & Illumi	nation	Pedestrian			
MTIP ID	70713									
RTP ID										
Pł	nase	Year	Fund Type	Federal Amount	Minimum Local Match	Other Amount	Total Amount			
Purchase rig	ght of way	2015	HSIP	\$368,880	\$31,120	\$0	\$400,000			
Preliminary	engineering	2015	HSIP (100%)	\$744,200	\$0	\$0	\$744,200			
Other		2017	HSIP (100%)	\$48,516	\$0	\$0	\$48,516			
Constructio	n	2017	STATE-GEN	\$0	\$0	\$30,400	\$30,400			
Constructio	n	2017	State STP (M240)	\$350,000	\$40,059	\$0	\$390,059			
Construction		2017	HSIP (100%)	\$2,841,941	\$0	\$0	\$2,841,941			
FY 15-18 Totals			\$4,353,537	\$71,179	\$30,400	\$4,455,116				
		E	stimated Project Cost (YOE\$)	\$4,353,537	\$71,179	\$30,400	\$4,455,116			



LEAD /	LEAD AGENCY		ODOT							
PROJEC	CT NAME	US26	US26 (Powell Blvd): SE 122nd Ave - 136th Ave							
Proje	ect IDs		Proje	ct Description			Project Type			
ODOT KEY	19690	Constru	uct sidewalks storm water faci	lity buffered or s	separated bike	lane center	Active			
MTIP ID	70847		ie/median and 2x11-foot trave improvements are included.	el lanes. Mid-blo	ck pedestrian c	rossings and	Transportation			
RTP ID			•							
Ph	nase	Year	Fund Type	Federal	Minimum	Other	Total Amount			
				Amount	Local Match	Amount				
Preliminary	engineering	2016	HSIP	\$2,766,600	\$233,400	\$0	\$3,000,000			
Purchase rig	ght of way	2017	HSIP	\$3,965,460	\$334,540	\$0	\$4,300,000			
Other		2018	Gen Bond Funds - State	\$200,000	\$0	\$0	\$200,000			
Constructio	n	2018	STP - Urban	\$3,000,000	\$343,363	\$0	\$3,343,363			
Constructio	n	2018	Gen Bond Funds - State	\$9,500,000	\$0	\$0	\$9,500,000			
FY 15-18 Totals				\$19,432,060	\$911,303	\$0	\$20,343,363			
		E	stimated Project Cost (YOE\$)	\$19,432,060	\$911,303	\$0	\$20,343,363			

LEAD AGENCY		ODO.	Г								
PROJEC		US26	US26 ATMS/ITS								
Proje	ect IDs		Project Description								
ODOT KEY	19100	Design	ITS System				Transportation				
MTIP ID	70786	+					System				
	,,,,,,,	+					Management				
RTP ID							Operations				
Ph	nase	Year	Fund Type	Federal	Minimum	Other	Total Amount				
				Amount	Local Match	Amount					
Preliminary	engineering	2015	TIGER IV	\$200,000	\$0	\$0	\$200,000				
Preliminary	engineering	2015	STATE-GEN	\$1,237,225	\$0	\$0	\$1,237,225				
Preliminary	engineering	2015	OTHER	\$0	\$0	\$562,775	\$562,775				
Constructio	n	2016	TIGER IV	\$9,925,000	\$0	\$0	\$9,925,000				
Constructio	n	2016	ACP0 (92.22%)	\$2,245,557	\$189,443	\$0	\$2,435,000				
Constructio	n	2016	STATE-GEN	\$0	\$0	\$180,000	\$180,000				
Constructio	n	2016	OTHER	\$0	\$0	\$937,225	\$937,225				
Other		2017	NHPP (92.22%)	\$59,943	\$5,057	\$0	\$65,000				
			FY 15-18 Totals	\$13,667,725	\$194,500	\$1,680,000	\$15,542,225				
		E	stimated Project Cost (YOE\$)	\$13,667,725	\$194,500	\$1,680,000	\$15,542,225				



LEAD A	AGENCY	ODO	Т						
PROJEC	T NAME	US26: Boring Road Bridge Overcrossing							
Proje	ect IDs		Projec	t Description			Project Type		
ODOT KEY	18583	Increas	se Vertical Clearance; Deck Ove	rlay B#09381 a	dd protective sc	reening	Roadway and		
MTIP ID	70817						bridge		
RTP ID									
Ph	lase	Year	Fund Type	Federal	Minimum	Other	Total Amount		
				Amount	Local Match	Amount			
Preliminary	engineering	2016	NHPP (Z001)	\$982,544	\$112,457	\$0	\$1,095,001		
Purchase rig	ght of way	2017	State STP (M240)	\$384,044	\$43,956	\$0	\$428,000		
Purchase rig	ght of way	2017	STBG - STATE	\$161,514	\$18,486	\$0	\$180,000		
Constructio	n	2018	State STP (M240)	\$4,208,337	\$481,663	\$0	\$4,690,000		
			FY 15-18 Totals	\$5,736,439	\$656,562	\$0	\$6,393,001		
Estimated Project Cost (YOE\$) \$5,736,439 \$656,562							\$6,393,001		

LEAD AGENCY		ODO	Т						
PROJEC	T NAME	US26	: Cornelius Pass Rd - NW 185th	n Ave					
Proje	ect IDs		Projec	t Description			Project Type		
ODOT KEY	18806	Design	for adding a travel lane in each	n direction			Roadway and		
MTIP ID	70768	_					bridge		
RTP ID									
Ph	ase	Year	Fund Type	Federal	Minimum	Other	Total Amount		
				Amount	Local Match	Amount			
Purchase rig	ght of way	2015	State STP (M240)	\$225,222	\$25,778	\$0	\$251,000		
FY 15-18 Totals \$225,222 \$25,778						\$0	\$251,000		
			Prior Years' Totals \$17,836,378 \$2,041,453 \$15,139,63		\$35,017,470				
Estimated Project Cost (YOE\$) \$18,061,600 \$2,067,2						\$15,139,639	\$35,268,470		

LEAD /	AGENCY	ODO.	Т							
PROJEC	PROJECT NAME		US26: Ross Island Intchg NB Conn Deck Overlay							
Proje	ect IDs		Projec	t Description			Project Type			
ODOT KEY	18563	Deck o	verlay/joints Bridge 08194	Roadway and						
MTIP ID	70753						bridge			
RTP ID										
Ph	nase	Year	Fund Type	Federal	Minimum	Other	Total Amount			
				Amount	Local Match	Amount				
Constructio	n	2016	STATE-GEN	\$0	\$0	\$11,000	\$11,000			
Constructio	n	2016	NHPP (Z001)	\$953,830	\$109,170	\$0	\$1,063,000			
			FY 15-18 Totals	\$953,830	\$109,170	\$11,000	\$1,074,000			
			Prior Years' Totals	\$209,699	\$24,001	\$0	\$233,700			
			stimated Project Cost (YOE\$)	\$1,163,529	\$133,171	\$11,000	\$1,307,700			



LEAD AGENCY		ODO.	ODOT							
PROJEC	CT NAME	US26: SE Powell Blvd at 116th Ave								
Proje	ect IDs		Projec	t Description			Project Type			
ODOT KEY	17697	Signal I	Jpgrades				Transportation			
MTIP ID	70554	-					System			
	70554	_					Management			
RTP ID							Operations			
Ph	lase	Year	Fund Type	Federal	Minimum	Other	Total Amount			
				Amount	Local Match	Amount				
Construction	n	2016	BIKEWAYS	\$0	\$0	\$50,000	\$50,000			
Construction	n	2016	State STP (L240)	\$89,730	\$10,270	\$0	\$100,000			
FY 15-18 Totals \$89,730 \$10,270 \$50					\$50,000	\$150,000				
Prior Years' Totals \$0					\$0	\$80,000	\$80,000			
Estimated Project Cost (YOE\$) \$89,730 \$10,270 \$130,0						\$130,000	\$230,000			

LEAD /	AGENCY	ODO	Т							
PROJEC	CT NAME	US30	US30: CORRIDOR (MP 9.08 TO 17.68)							
Project IDs			Projec	t Description			Project Type			
ODOT KEY	21128		e or repair culverts in critical or	poor condition	by open cut/co	over	Other			
MTIP ID	71024	replace	ement							
RTP ID										
Ph	nase	Year	Fund Type	Federal Amount	Minimum Local Match	Other Amount	Total Amount			
Preliminary	engineering	2017	State STP (M240)	\$175,871	\$20,129	\$0	\$196,000			
FY 15-18 Totals			\$175,871	\$20,129	\$0	\$196,000				
		E	stimated Project Cost (YOE\$)	\$175,871	\$20,129	\$0	\$196,000			

LEAD A	AGENCY	ODO	Т						
PROJEC		US30	: KITTRIDGE - ST JOHNS						
Project IDs			Projec	t Description			Project Type		
ODOT KEY	20208		e roadway; upgrade ADA ramps		•	access	Roadway and		
MTIP ID	70938	manage	ement; and address drainage as	s needed. Pave l	Bridge Avenue.		bridge		
RTP ID		-							
Ph	lase	Year	Fund Type	Federal Amount	Minimum Local Match	Other Amount	Total Amount		
Preliminary	engineering	2017	NHPP (Z001)	\$1,484,060	\$169,857	\$0	\$1,653,917		
FY 15-18 Totals			\$1,484,060	\$169,857	\$0	\$1,653,917			
Estimated Project Cost (YOE\$)				\$1,484,060	\$169,857	\$0	\$1,653,917		



LEAD AGENCY		ODO.	Т							
PROJEC	CT NAME	US30	US30: NW McNamee Rd - NW Bridge Ave							
Proje	Project IDs		Projec	t Description			Project Type			
ODOT KEY	18778	3R Pav	ement Preservation		Roadway and					
MTIP ID	70708	-					bridge			
RTP ID										
Phase		Year	Fund Type	Federal Amount	Minimum Local Match	Other Amount	Total Amount			
Purchase rig	ght of way	2015	State STP (M240)	\$121,136	\$13,865	\$0	\$135,001			
Purchase rig	ght of way	2015	NHPP (Z001)	\$26,919	\$3,081	\$0	\$30,000			
Other		2016	NHPP (Z001)	\$52,043	\$5,957	\$0	\$58,000			
Other		2016	State STP (M240)	\$55,862	\$6,394	\$0	\$62,256			
Constructio	n	2016	NHPP (Z001)	\$5,066,591	\$579,894	\$0	\$5,646,485			
Constructio	n	2016	STATE-GEN	\$0	\$0	\$25,000	\$25,000			
Construction		2016	OTHER	\$0	\$0	\$15,202	\$15,202			
		· · ·	FY 15-18 Totals	\$5,322,551	\$609,191	\$40,202	\$5,971,944			
			Prior Years' Totals	\$589,024	\$67,417	\$0	\$656,441			
		E	stimated Project Cost (YOE\$)	\$5,911,575	\$676,608	\$40,202	\$6,628,385			

LEAD	AGENCY	ODO	Т						
PROJEC		US30	US30: SANDY RIVER (TROUTDALE) BRIDGE						
Proje	Project IDs		Projec	t Description			Project Type		
ODOT KEY	20703	Design	shelf ready plans to paint bridg	ge; replace sidev	walk and repair	foundation.	Roadway and		
MTIP ID	71007						bridge		
RTP ID									
Pł	nase	Year	Fund Type	Federal Amount	Minimum Local Match	Other Amount	Total Amount		
Preliminary	engineering	2017	NHPP (Z001)	\$506,975	\$58,026	\$0	\$565,001		
FY 15-18 Totals				\$506,975	\$58,026	\$0	\$565,001		
		E	stimated Project Cost (YOE\$)	\$506,975	\$58,026	\$0	\$565,001		

LEAD	AGENCY	OD0	Г							
PROJE	CT NAME	US30	US30BY (LOMBARD) SAFETY EXTENSION							
Proj	ect IDs		Projec	t Description			Project Type			
ODOT KEY					rades at Fiske;	Woolsey;	Roadway and			
MTIP ID	70969		uqua; Wabash; Peninsular; and RFB with pedestrian island nea	•	•		bridge			
RTP ID		1	nanagement as needed.		·					
Pł	nase	Year	Fund Type	Federal	Minimum	Other	Total Amount			
				Amount	Local Match	Amount				
Preliminary	engineering	2018	HSIP (100%)	\$441,400	\$0	\$0	\$441,400			
Preliminary	engineering	2018	STBG - STATE	\$1,023,905	\$117,191	\$0	\$1,141,096			
FY 15-18 Totals			FY 15-18 Totals	\$1,465,305	\$117,191	\$0	\$1,582,496			
		E	stimated Project Cost (YOE\$)	\$1,465,305	\$117,191	\$0	\$1,582,496			



LEAD A	AGENCY	ODO	Т							
PROJEC	T NAME	US30	US30BY(Sandy Blvd): NE 105th Ave (Portland)							
Proje	ect IDs		Projec	t Description			Project Type			
ODOT KEY	18796	Add let	ft turn lane upgrade signal ADA	Roadway and						
MTIP ID	70712						bridge			
RTP ID										
Ph	ase	Year	Fund Type	Federal Amount	Minimum Local Match	Other Amount	Total Amount			
Construction	n	2016	HSIP	\$280,349	\$23,651	\$0	\$304,000			
			FY 15-18 Totals	\$280,349	\$23,651	\$0	\$304,000			
			Prior Years' Totals	\$184,440	\$15,560	\$0	\$200,000			
Estimated Project Cost (YOE				\$464,789	\$39,211	\$0	\$504,000			

LEAD	AGENCY	Oreg	on City							
PROJEC		Colur	Columbia Gorge Express							
Proje	ect IDs		Projec	t Description			Project Type			
ODOT KEY	20674	Transit project from Gateway Transit Center in Portland with stops at various					Transit			
MTIP ID	71014	locatio	itions							
RTP ID		1								
Pł	nase	Year	Fund Type	Federal	Minimum	Other	Total Amount			
				Amount	Local Match	Amount				
Other		2017	FLAP (G20E)	\$2,269,590	\$259,765	\$0	\$2,529,355			
FY 15-18 Totals				\$2,269,590	\$259,765	\$0	\$2,529,355			
		E	stimated Project Cost (YOE\$)	\$2,269,590	\$259,765	\$0	\$2,529,355			

LEAD /	AGENCY	Oreg	on City								
PROJEC	CT NAME	I-205	I-205 at SE Strawberry Lane Overcrossing								
Proje	ect IDs		Projec	t Description			Project Type				
ODOT KEY	18801	Increas	se vertical clearance of freeway	crossing			Roadway and				
MTIP ID	70698						bridge				
RTP ID											
Ph	nase	Year	Fund Type	Federal	Minimum	Other	Total Amount				
				Amount	Local Match	Amount					
Constructio	n	2015	JTA	\$0	\$0	\$2,500,000	\$2,500,000				
FY 15-18 Totals \$0				\$0	\$2,500,000	\$2,500,000					
			Prior Years' Totals	\$693,915	\$79,422	\$0	\$773,337				
		E	stimated Project Cost (YOE\$)	\$693,915	\$79,422	\$2,500,000	\$3,273,337				



LEAD AGENCY		Other	r							
PROJEC	CT NAME	Kerby	Kerby CNG & RNG Fueling Infrastructure (Portland)							
Proje	Project IDs		Projec	t Description			Project Type			
ODOT KEY	19187	Constru	uct a Compressed Natural Gas f	ueling station a	at an existing co	mmercial	Other			
MTIP ID	70820	fueling	site							
RTP ID										
Pł	nase	Year	Fund Type	Federal	Minimum	Other	Total Amount			
				Amount	Local Match	Amount				
Other		2015	CMAQ - State	\$577,000	\$66,040	\$0	\$643,040			
Other		2015	OTHER	\$0	\$0	\$510,960	\$510,960			
FY 15-18 Totals			\$577,000	\$66,040	\$510,960	\$1,154,000				
	Estimated Project Cost (YOE\$)				\$66,040	\$510,960	\$1,154,000			

LEAD A	AGENCY	Othe	r							
PROJEC	CT NAME	PORT	PORTAL Archived Data User Services							
Proje	ect IDs		Projec	t Description			Project Type			
ODOT KEY	18318		rt of archiving and analysis of re	al time highwa	y traffic data by	OTREC at	System/corridor			
MTIP ID	70415	PSU.					planning			
RTP ID										
Ph	lase	Year	Fund Type	Federal Amount	Minimum Local Match	Other Amount	Total Amount			
Other		2015	STP - Urban	\$125,000	\$14,307	\$0	\$139,307			
FY 15-18 Totals				\$125,000	\$14,307	\$0	\$139,307			
		E	stimated Project Cost (YOE\$)	\$125,000	\$14,307	\$0	\$139,307			

LEAD /	AGENCY	Othe	r							
PROJEC	CT NAME	Porta	Portal Regional Archived Data User Service 2016							
Proje	ect IDs		Projec	t Description			Project Type			
ODOT KEY	19673	Mainta	in and enhance the Portal arch	ive and databa	se. This project	will allow	Transportation			
MTIP ID	70834	Portal t	o gather data from new sensor	s and networks	clean data and	provide	System			
	70834	analysis	5.				Management			
RTP ID							Operations			
Ph	nase	Year	Fund Type	Federal	Minimum	Other	Total Amount			
				Amount	Local Match	Amount				
Other		2016	STP - Urban	\$272,254	\$31,161	\$0	\$303,415			
			FY 15-18 Totals	\$272,254	\$31,161	\$0	\$303,415			
Estimated Project Cost (YOE\$)				\$272,254	\$31,161	\$0	\$303,415			



LEAD A	AGENCY	Other								
PROJEC	T NAME	Portal	Portal Regional Archived Data User Service 2017							
Proje	Project IDs Proj						Project Type			
ODOT KEY	21037		n and enhance the Portal arch				Transportation			
MTIP ID	71009	Portal to analysis.	gather data from new sensor	s and networks	clean data and	provide	System Management			
RTP ID			Operatio							
Ph	lase	Year	Fund Type	Federal Amount	Minimum Local Match	Other Amount	Total Amount			
Other		2017	STP - Urban	\$200,000	\$22,891	\$0	\$222,891			
FY 15-18 Totals				\$200,000	\$22,891	\$0	\$222,891			
		Es	timated Project Cost (YOE\$)	\$200,000	\$22,891	\$0	\$222,891			

LEAD	AGENCY	Othe	Other							
PROJEC	CT NAME	Porta	Portal Regional Archived Data User Service 2018							
Proje	ect IDs		Projec	t Description			Project Type			
ODOT KEY	21040	Mainta	in and enhance the Portal arch	ive and databa	se. This project	will allow	Transportation			
MTIP ID	71011	Portal t analysis	o gather data from new sensor 5.	s and networks	clean data and	provide	System Management			
RTP ID							Operations			
Pł	nase	Year	Fund Type	Federal Amount	Minimum Local Match	Other Amount	Total Amount			
Other		2018	STP - Urban	\$200,000	\$22,891	\$0	\$222,891			
FY 15-18 Totals				\$200,000	\$22,891	\$0	\$222,891			
		E	stimated Project Cost (YOE\$)	\$200,000	\$22,891	\$0	\$222,891			

LEAD AGENCY		Other	•								
PROJEC	CT NAME	Portla	Portland Metro Area Clean Diesel Upgrade								
Proje	ect IDs		Projec	t Description			Project Type				
ODOT KEY	19108	Retrofit	Retrofit diesel equipment with filters and puchase LNG trucks to reduce emissions								
MTIP ID	70788						bridge				
RTP ID		1									
Pł	nase	Year	Fund Type	Federal	Minimum	Other	Total Amount				
				Amount	Local Match	Amount					
Other		2015	CMAQ - State	\$500,000	\$57,227	\$0	\$557,227				
Other		2015	OTHER	\$0	\$0	\$1,414,273	\$1,414,273				
FY 15-18 Totals			FY 15-18 Totals	\$500,000	\$57,227	\$1,414,273	\$1,971,500				
		E	stimated Project Cost (YOE\$)	\$500,000	\$57,227	\$1,414,273	\$1,971,500				



LEAD AGENCY		Othe	Other							
PROJEC	T NAME	Ride	Ride Connection - 5310 E&D Transit Captial STP Transfer (2015-2017)							
Proje	ect IDs		Projec	t Description			Project Type			
ODOT KEY	19557		nent Mobility Management Pre	ventive Mainte	nance Purchase	e Service and	Transit			
MTIP ID	70828	Vehicle	Purchase							
RTP ID										
Ph	lase	Year	Fund Type	Federal Amount	Minimum Local Match	Other Amount	Total Amount			
Other		2015	State STP (M240)	\$4,144,495	\$474,356	\$0	\$4,618,851			
FY 15-18 Totals				\$4,144,495	\$474,356	\$0	\$4,618,851			
		E	stimated Project Cost (YOE\$)	\$4,144,495	\$474,356	\$0	\$4,618,851			

LEAD AGENCY		Othe	r						
PROJECT NAME		Ride	Ride Connection-5310 E&D Transit Capital (17-19)						
Proje	ect IDs		Projec	t Description			Project Type		
ODOT KEY	21105	Vehicle	e purchase contracted service n	nobility manage	ment and preve	entative	Transit		
MTIP ID	71026	+							
RTP ID									
Ph	lase	Year	Fund Type	Federal Amount	Minimum Local Match	Other Amount	Total Amount		
Other		2017	STBG - STATE	\$3,244,611	\$371,360	\$0	\$3,615,971		
FY 15-18 Totals			FY 15-18 Totals	\$3,244,611	\$371,360	\$0	\$3,615,971		
		E	stimated Project Cost (YOE\$)	\$3,244,611	\$371,360	\$0	\$3,615,971		

LEAD /	AGENCY	Othe	Other							
PROJEC		Rood	Rood Bridge Park Canoe Launch							
Proje	ect IDs		Projec	t Description			Project Type			
ODOT KEY	19858		elopment of an existing watercr	Trail						
MTIP ID	70860		e access to the upper Tualatin ri ramp which doesn't extend to r	-		-				
RTP ID		used.								
Pł	nase	Year	Fund Type	Federal	Minimum	Other	Total Amount			
				Amount	Local Match	Amount				
Other		2017	Recreation Trails (80/20)	\$45,000	\$11,250	\$243,750	\$300,000			
			FY 15-18 Totals	\$45,000	\$11,250	\$243,750	\$300,000			
		E	stimated Project Cost (YOE\$)	\$45,000	\$11,250	\$243,750	\$300,000			



LEAD A	AGENCY	Othe	r	Other							
PROJEC	T NAME	Schoo	School Bus Diesel Engine Emission Reduction								
Proje	ect IDs		Projec	t Description			Project Type				
ODOT KEY	17274	Purcha	se and installation of advanced	Transit							
MTIP ID	70012	for the	Mult. Co David Douglas School	District							
RTP ID											
Ph	lase	Year	Fund Type	Federal	Minimum	Other	Total Amount				
				Amount	Local Match	Amount					
Other		2017	CMAQ	\$340,974	\$39,026	\$0	\$380,000				
FY 15-18 Totals			FY 15-18 Totals	\$340,974	\$39,026	\$0	\$380,000				
		E	Estimated Project Cost (YOE\$) \$340,974 \$39,026 \$0				\$380,000				

LEAD /	AGENCY	Port	of Portland						
PROJEC	CT NAME	40 Mile Loop: Blue Lake Park - Sundial Rd							
Proje	ect IDs		Projec	t Description			Project Type		
ODOT KEY	17270	-	oject would construct a 1.7 mile		-		Trail		
MTIP ID	70007		tdale westerly to Marine Drive /3 mile west of 223rd Avenue.	and Blue Lake P	ark. The trail cr	osses Marine			
RTP ID	10408								
Ph	nase	Year	Fund Type	Federal	Minimum	Other	Total Amount		
				Amount	Local Match	Amount			
Preliminary	engineering	2016	STP - Urban	\$655,580	\$75,034	\$0	\$730,614		
Purchase rig	ght of way	2017	STP - Urban	\$412,758	\$47,242	\$0	\$460,000		
Constructio	n	2018	STP - Urban	\$2,004,083	\$229,376	\$0	\$2,233,459		
FY 15-18 Totals			\$3,072,421	\$351,652	\$0	\$3,424,073			
		E	stimated Project Cost (YOE\$)	\$3,072,421	\$351,652	\$0	\$3,424,073		

LEAD /	AGENCY	Port	of Portland							
PROJEC		NE Co	NE Columbia Blvd: Cully Blvd and Alderwood Rd							
Proje	ect IDs		Projec	t Description			Project Type			
ODOT KEY	18837	Interse	ection improvements				Roadway and			
MTIP ID	70778						bridge			
RTP ID										
Ph	nase	Year	Fund Type	Federal	Minimum	Other	Total Amount			
				Amount	Local Match	Amount				
Preliminary	engineering	2017	State STP (M240)	\$1,402,449	\$160,517	\$0	\$1,562,966			
Purchase rig	ght of way	2018	State STP (M240)	\$288,204	\$32,986	\$0	\$321,190			
Constructio	n	2018	State STP (M240)	\$2,848,203	\$325,990	\$0	\$3,174,193			
FY 15-18 Totals			\$4,538,856	\$519,493	\$0	\$5,058,349				
		E	stimated Project Cost (YOE\$)	\$4,538,856	\$519,493	\$0	\$5,058,349			



LEAD AGENCY		Port o	Port of Portland							
PROJECT NAME		NE Gr	NE Graham Dr Sundial Rd & Swigert Way (Troutdale)							
Proj	ect IDs		Projec	t Description			Project Type			
ODOT KEY	18227	Improv	e freight access to industrial la	dale	Roadway and					
MTIP ID	70649	intercha	ange.				bridge			
RTP ID										
Pł	nase	Year	Fund Type	Federal	Minimum	Other	Total Amount			
				Amount	Local Match	Amount				
Constructio	'n	2015	JTA	\$0	\$0	\$11,854,500	\$11,854,500			
Constructio	'n	2015	LOCAL	\$0	\$0	\$5,609,935	\$5,609,935			
FY 15-18 Totals			FY 15-18 Totals	\$0	\$0	\$17,464,435	\$17,464,435			
			Prior Years' Totals	\$0	\$0	\$1,045,500	\$1,045,500			
		E	Estimated Project Cost (YOE\$) \$0 \$0 \$18,509,935 \$18,5							

LEAD AGENCY		Portl	and							
PROJECT NAME		Activ	Active Corridor: (Powell/Glisan/Sandy/Division/122)							
Proje	ect IDs		Projec	t Description			Project Type			
ODOT KEY	17463	Provid	e real-time traveler informatior	n updates event	timing plans in	I-84 corridor.	Transportation			
MTIP ID	70413	-					System Management			
RTP ID							Operations			
Ph	nase	Year	Fund Type	Federal	Minimum	Other	Total Amount			
				Amount	Local Match	Amount				
Constructio	n	2015	CMAQ	\$1,097,139	\$125,572	\$0	\$1,222,711			
			FY 15-18 Totals	\$1,097,139	\$125,572	\$0	\$1,222,711			
			Prior Years' Totals \$269,351 \$30,828 \$0				\$300,179			
		E	stimated Project Cost (YOE\$)	\$1,366,490	\$156,400	\$0	\$1,522,890			

LEAD A	AGENCY	Portl	and							
PROJEC	CT NAME	Burga	Burgard/Lombard @ North Time Oil Road Intersection							
Proje	ect IDs		Projec	t Description			Project Type			
ODOT KEY	18023		ction safety features to improv	Roadway and						
MTIP ID	70483	access l lines.	by adding a turn lane bike lanes	s and sidewalks	and increasing	vehicle sight	bridge			
RTP ID	10218									
Ph	nase	Year	Fund Type	Federal	Minimum	Other	Total Amount			
				Amount	Local Match	Amount				
Purchase rig	ght of way	2015	STP - Urban	\$211,946	\$24,258	\$0	\$236,204			
Constructio	n	2017	STP - Urban	\$1,621,054	\$185,537	\$0	\$1,806,591			
FY 15-18 Totals			\$1,833,000	\$209,795	\$0	\$2,042,795				
			Prior Years' Totals	\$530,000	\$60,661	\$0	\$590,661			
Estimated Project Cost (YOE\$)				\$2,363,000	\$270,456	\$0	\$2,633,456			



LEAD AGENCY		Portland							
PROJECT NAME		CLEAN ENERGY PUBLIC-ACCESS CNG STATION (PORTLAND)							
Project IDs			Project Type						
ODOT KEY	19552	Constru	Construct a Compressed Natural Gas fueling station.						
MTIP ID	70825								
RTP ID		-							
Phase		Year	Fund Type	Federal Amount	Minimum Local Match	Other Amount	Total Amount		
Other		2015	OTHER	\$0	\$0	\$912,702	\$912,702		
Other		2015	CMAQ - State	\$531,020	\$60,778	\$0	\$591,798		
			FY 15-18 Totals	\$531,020	\$60,778	\$912,702	\$1,504,500		
		Es	stimated Project Cost (YOE\$)	\$531,020	\$60,778	\$912,702	\$1,504,500		

LEAD AGENCY		Portland							
PROJECT NAME		Connected Cully							
Project IDs			Project Type						
ODOT KEY	18814	Constr	Construct sidewalks and bike connections in the Cully Neighborhood						
MTIP ID	70771								
RTP ID									
Phase		Year	Fund Type	Federal Amount	Minimum Local Match	Other Amount	Total Amount		
Preliminary engineering		2017	TAP Metro	\$207,191	\$23,714	\$0	\$230,905		
Purchase right of way		2018	State STP (M240)	\$807,332	\$92,403	\$0	\$899,735		
Construction		2018	State STP (M240)	\$1,980,101	\$226,631	\$0	\$2,206,732		
FY 15-18 Totals				\$2,994,624	\$342,748	\$0	\$3,337,372		
		E	stimated Project Cost (YOE\$)	\$2,994,624	\$342,748	\$0	\$3,337,372		

LEAD AGENCY		Portland							
PROJECT NAME		Downtown I-405 Ped Safety & Operational Improvmnts							
Project IDs			Project Type						
ODOT KEY	18818	Design	Design and construct various operational and roadside improvements						
MTIP ID	70772								
RTP ID									
Pł	Phase		Fund Type	Federal	Minimum	Other	Total Amount		
				Amount	Local Match	Amount			
Preliminary engineering		2016	TFIA (M040)	\$587,732	\$67,269	\$0	\$655,001		
Purchase right of way		2017	OTHER	\$0	\$0	\$40,000	\$40,000		
Construction		2018	State STP (M240)	\$1,422,221	\$162,780	\$0	\$1,585,001		
FY 15-18 Totals				\$2,009,953	\$230,049	\$40,000	\$2,280,002		
	Estimated Project Cost (YOE\$)				\$230,049	\$40,000	\$2,280,002		



LEAD AGENCY		Portland							
PROJECT NAME		East Portland Access to Employment and Education							
Project IDs			Project Type						
ODOT KEY	19297		The project will build and improve sidewalks crossings bus stops bike facilities and Pedes						
MTIP ID	70675		other safety facilities in East Portland from I205 east to 174th Avenue south of I84 to SE Foster Road.						
RTP ID									
Ph	Phase		Fund Type	Federal	Minimum	Other	Total Amount		
				Amount	Local Match	Amount			
Preliminary engineering		2017	STP - Urban	\$1,529,579	\$175,067	\$0	\$1,704,646		
Purchase right of way		2018	STP - Urban	\$58,706	\$6,719	\$0	\$65,425		
Construction		2018	STP - Urban	\$3,678,715	\$421,045	\$0	\$4,099,760		
			FY 15-18 Totals	\$5,267,000	\$602,831	\$0	\$5,869,831		
	Estimated Project Cost (YOE\$)				\$602,831	\$0	\$5,869,831		

LEAD AGENCY		Portlar	Portland							
PROJECT NAME		East Po	East Portland Active Transportation to Transit							
Project IDs			Project Description							
ODOT KEY	18021		Elevate transit bicycling and walking rates in East Portland by developing a bikeway network that connects to light rail and improving the pedestrian-transit connection with sidewalk infill and street crossing improvements.							
MTIP ID	70481									
RTP ID										
Phase		Year	Fund Type	Federal	Minimum	Other	Total Amount			
				Amount	Local Match	Amount				
Purchase right of way		2016	STP - Urban	\$234,677	\$26,860	\$0	\$261,537			
Other		2017	STP - Urban	\$526,298	\$60,237	\$0	\$586,535			
Other		2017	OTHER	\$0	\$0	\$163,465	\$163,465			
Construction		2017	STP - Urban	\$2,612,025	\$298,958	\$0	\$2,910,983			
			FY 15-18 Totals	\$3,373,000	\$386,055	\$163,465	\$3,922,520			
			Prior Years' Totals	\$640,000	\$73,251	\$0	\$713,251			
Estimated Project Cost (YOE\$) \$4,013,000 \$459,306 \$163,-						\$163,465	\$4,635,771			



LEAD /	AGENCY	Portl	Portland						
PROJEC	CT NAME	Foste	Foster Road Streetscape: SE 50th - SE 84th						
Proje	ect IDs		Project Description						
ODOT KEY	18022	-	and construct priority element				Pedestrian		
MTIP ID	70482		treetscape Plan (2003) along SE Foster Rd focusing on pedestrian and bicycle rossing safety and access to transit.						
RTP ID	10187								
Ph	nase	Year	Fund Type	Federal	Minimum	Other	Total Amount		
				Amount	Local Match	Amount			
Preliminary	engineering	2016	STP - Urban	\$1,204,177	\$137,823	\$0	\$1,342,000		
Purchase rig	ght of way	2017	STP - Urban	\$67,297	\$7,702	\$0	\$74,999		
Constructio	n	2017	OTHER	\$0	\$0	\$778,365	\$778,365		
Constructio	n	2017	STP - Urban	\$2,041,927	\$233,708	\$0	\$2,275,635		
			FY 15-18 Totals	\$3,313,401	\$379,233	\$778,365	\$4,470,999		
		E	stimated Project Cost (YOE\$)	\$3,313,401	\$379,233	\$778 <i>,</i> 365	\$4,470,999		

LEAD	AGENCY	Portla	and					
PROJEC	CT NAME	HSIP 2	2016 Signalized Improvements	(Portland)				
Proje	Project IDs		Project Description					
ODOT KEY	19722	Upgrad	le signal heads to a larger size.	Install reflector	ized backplates	and	Transportation	
MTIP ID	70843	countde	own pedestrian signals. Replac	e illumination w	ith LED fixtures		System Management	
RTP ID								
Pł	nase	Year	Fund Type	Federal	Minimum	Other	Total Amount	
				Amount	Local Match	Amount		
Preliminary	engineering	2016	HSIP (100%)	\$778,423	\$0	\$0	\$778,423	
Constructio	n	2018	HSIP (100%)	\$1,793,739	\$0	\$0	\$1,793,739	
			FY 15-18 Totals	\$2,572,162	\$0	\$0	\$2,572,162	
		E	stimated Project Cost (YOE\$)	\$2,572,162	\$0	\$0	\$2,572,162	

LEAD	AGENCY	Portl	and							
PROJEC	CT NAME	HSIP	HSIP City of Portland BikePed							
Proje	ect IDs		Projec	t Description			Project Type			
ODOT KEY	19723		ent markings and signs. Pedest	Bike						
MTIP ID	70840	flash be	sh beacon.							
RTP ID										
Pł	nase	Year	Fund Type	Federal	Minimum	Other	Total Amount			
				Amount	Local Match	Amount				
Preliminary	engineering	2016	HSIP	\$432,689	\$36,503	\$0	\$469,192			
Constructio	n	2018	HSIP	\$917,357	\$77,391	\$0	\$994,748			
			FY 15-18 Totals	\$1,350,046	\$113,894	\$0	\$1,463,940			
		E	stimated Project Cost (YOE\$)	\$1,350,046	\$113,894	\$0	\$1,463,940			



LEAD AGENCY		Portla	Portland							
PROJEC	CT NAME	I-205	at NE Killingsworth St. SB On-R	lamp						
Proje	ect IDs		Project Description							
ODOT KEY	18413	Add a t	hird ramp meter lane	Roadway and						
MTIP ID	70632	-		bridge						
RTP ID										
Ph	Phase		Fund Type	Federal Amount	Minimum Local Match	Other Amount	Total Amount			
Constructio	n	2017	IOF (S600)	\$0	\$0	\$250,000	\$250,000			
			FY 15-18 Totals	\$0	\$0	\$250,000	\$250,000			
		E	stimated Project Cost (YOE\$)	\$0	\$0	\$250,000	\$250,000			

LEAD AGENCY		Portl	and							
PROJEC	CT NAME	Marin	Marine Dr. Path: NE 112th Ave-NE 185th Ave							
Proje	ect IDs		Projec	t Description			Project Type			
ODOT KEY	14409		segments of off-street path and	Trail						
MTIP ID	70063	crossin	issings							
RTP ID										
Ph	nase	Year	Fund Type	Federal Amount	Minimum Local Match	Other Amount	Total Amount			
Constructio	n	2017	CMAQ	\$715,653	\$81,910	\$0	\$797,563			
			FY 15-18 Totals	\$715,653	\$81,910	\$0	\$797,563			
			Prior Years' Totals	\$250,347	\$28,653	\$0	\$279,000			
		E	stimated Project Cost (YOE\$)	\$966,000	\$110,563	\$0	\$1,076,563			

LEAD .	LEAD AGENCY		Portland						
PROJE	CT NAME	N. Goi	N. Going to the Island Freight Project						
Proj	ect IDs		Project Type						
ODOT KEY	19303	The pro	The project will improve the safety and efficiency of the N Going Street corridor by implementing several intelligent transportation system (ITS) treatments.						
MTIP ID	70694	by imple							
RTP ID									
Pł	nase	Year	Fund Type	Federal	Minimum	Other	Total Amount		
				Amount	Local Match	Amount			
Preliminary	engineering	2017	STP - Urban	\$70,000	\$8,012	\$0	\$78,012		
Other		2017	STP - Urban	\$30,000	\$3,434	\$0	\$33,434		
Constructio	n	2017	STP - Urban	\$400,000	\$45,782	\$0	\$445,782		
			FY 15-18 Totals	\$500,000	\$57,228	\$0	\$557,228		
	Estimated Project Cost (YOE\$) \$500,000 \$57,228 \$0								



LEAD	LEAD AGENCY		Portland							
PROJEC		N/NE	N/NE Columbia Blvd Traffic/Transit Signal Upgrade							
Proje	ect IDs		Project Description							
ODOT KEY	18308	Constr	uct upgrade to traffic signal ha	rdware commu	nications and sig	gnal timing	Transportation			
MTIP ID	70646	+		System						
	70040	+					Management			
RTP ID			Operations							
Pł	nase	Year	Fund Type	Federal	Minimum	Other	Total Amount			
				Amount	Local Match	Amount				
Preliminary	engineering	2016	STP - Urban	\$188,433	\$21,567	\$0	\$210,000			
Other		2016	STP - Urban	\$67,298	\$7,703	\$0	\$75,001			
Constructio	n	2017	STP - Urban	\$844,269	\$96,630	\$0	\$940,899			
			FY 15-18 Totals	\$1,100,000	\$125,900	\$0	\$1,225,900			
		E	stimated Project Cost (YOE\$)	\$1,100,000	\$125,900	\$0	\$1,225,900			

LEAD AGENCY		Portl	and						
PROJEC	CT NAME	NE Co	NE Columbia Blvd at MLK Jr. Blvd						
Proje	ect IDs		Projec	t Description			Project Type		
ODOT KEY	13502	Constr	uction right turn lane sidewalk		Roads and Bridges				
MTIP ID	70110								
RTP ID									
Ph	nase	Year	Fund Type	Federal	Minimum	Other	Total Amount		
				Amount	Local Match	Amount			
Purchase rig	ght of way	2015	STP - Urban	\$650,543	\$74,458	\$0	\$725,001		
Other		2017	STP - Urban	\$44,865	\$5,135	\$0	\$50,000		
Constructio	n	2017	State STP (M240)	\$179,460	\$20,540	\$0	\$200,000		
Constructio	n	2017	STP - Urban	\$821,344	\$94,006	\$0	\$915,350		
			FY 15-18 Totals	\$1,696,212	\$194,139	\$0	\$1,890,351		
			Prior Years' Totals	\$1,242,466	\$142,206	\$0	\$1,384,672		
	Estimated Project Cost (YOE\$) \$2,938,678 \$336,345 \$0								

🛱 Metro

Current Approved Project list with Approved Amendment
---

LEAD AGENCY		Portl	Portland							
PROJEC	T NAME	North	North Rivergate Freight Project							
Proje	Project IDs		Projec		Project Type					
ODOT KEY	19300	The No	orth Rivergate Freight Project w	ossing at the	Roadway and					
MTIP ID	70678	-								
RTP ID	10214	İ								
Phase		Year	Fund Type	Federal Amount	Minimum Local Match	Other Amount	Total Amount			
Preliminary	engineering	2017	OTHER	\$0	\$0	\$3,000,000	\$3,000,000			
Purchase rig	ght of way	2018	STP - Urban	\$300,000	\$34,336	\$0	\$334,336			
Other		2018	STP - Urban	\$1,000,000	\$114,454	\$0	\$1,114,454			
Construction	n	2018	TIGER VIII (BTDG)	\$7,329,000	\$1,832,250	\$0	\$9,161,250			
Construction	n	2018	STP - Urban	\$1,922,000	\$219,982	\$0	\$2,141,982			
Construction	n	2018	LOCAL	\$0	\$0	\$5,413,997	\$5,413,997			
Construction	n	2018	State STP (M240)	\$987,030	\$112,970	\$0	\$1,100,000			
			FY 15-18 Totals	\$11,538,030	\$2,313,992	\$8,413,997	\$22,266,019			
		F	stimated Project Cost (YOE\$)	\$11,538,030	\$2,313,992	\$8,413,997	\$22,266,019			

LEAD A	AGENCY	Port	Portland							
PROJECT NAME		NW T	NW Thurman St: Macleay Park Bridge Rehab							
Proje	ect IDs		Project Description							
ODOT KEY	18340	Replac	e Steel floor beams timber strir	Roads and Bridges						
MTIP ID	70599									
RTP ID										
Ph	Phase		Fund Type	Federal Amount	Minimum Local Match	Other Amount	Total Amount			
Purchase rig	ght of way	2015	State STP (M240)	\$35,892	\$4,108	\$0	\$40,000			
			FY 15-18 Totals	\$35,892	\$4,108	\$0	\$40,000			
			Prior Years' Totals	\$3,404,069	\$389,611	\$706,320	\$4,500,000			
		E	stimated Project Cost (YOE\$)	\$3,439,961	\$393,719	\$706,320	\$4,540,000			

🛱 Metro

LEAD	AGENCY	Portla	Portland							
PROJEC	CT NAME	OR 99	OR 99W: SW 26th Ave-SW 19th (Portland)							
Proje	ect IDs		Project Description							
ODOT KEY	19298	This pr	oject will build missing gaps in	Transportation						
MTIP ID	70676	enhanc	ements to existing intersection	System Management						
RTP ID										
Ph	nase	Year	Fund Type	Federal	Minimum	Other	Total Amount			
				Amount	Local Match	Amount				
Purchase rig	ght of way	2017	STP - Urban	\$100,000	\$11,445	\$0	\$111,445			
Preliminary	engineering	2017	STP - Urban	\$400,000	\$45,782	\$0	\$445,782			
Constructio	n	2018	STP - Urban	\$1,294,000	\$148,104	\$0	\$1,442,104			
FY 15-18 Totals				\$1,794,000	\$205,331	\$0	\$1,999,331			
		E	stimated Project Cost (YOE\$)	\$1,794,000	\$205,331	\$0	\$1,999,331			

LEAD	AGENCY	Port	and							
PROJEC	CT NAME	Portla	Portland Central City Safety Project - Phase 2							
Proje	ect IDs		Projec	t Description			Project Type			
ODOT KEY	19299		oject will develop a strategy th		ltimodal safety	projects and	Bike			
MTIP ID	70677	prioriti	zes investments in the Portland	Central City.						
RTP ID	10232									
Phase		Year	Fund Type	Federal	Minimum	Other	Total Amount			
				Amount	Local Match	Amount				
Planning		2016	CMAQ	\$852,000	\$97,515	\$0	\$949,515			
Purchase rig	ght of way	2017	CMAQ	\$100,000	\$11,445	\$0	\$111,445			
Preliminary	engineering	2017	CMAQ	\$648,000	\$74,166	\$0	\$722,166			
Constructio	n	2018	CMAQ - URBAN	\$3,900,000	\$446,372	\$0	\$4,346,372			
			FY 15-18 Totals	\$5,500,000	\$629,498	\$0	\$6,129,498			
		E	Estimated Project Cost (YOE\$)	\$5,500,000	\$629,498	\$0	\$6,129,498			

LEAD	AGENCY	Portl	and							
PROJEC	CT NAME	Red E	Red Electric Trail: SW Bertha - SW Vermont Sec							
Proje	ect IDs		Projec	t Description			Project Type			
ODOT KEY	17268         Provide east-west route for pedestrians and cyclists in SW Portland with an off-           street trailan on-street bike boulevard with sidewalks and potentially a widened						Trail			
MTIP ID	70005		railan on-street bike boulevard et sidewalk around SW Bertha		and potentially	/ a widened				
RTP ID	10354									
Pł	nase	Year	Fund Type	Federal	Minimum	Other	Total Amount			
				Amount	Local Match	Amount				
Constructio	n	2017	OTHER	\$0	\$0	\$1,361,766	\$1,361,766			
Constructio	'n	2017	STP - Urban	\$196,160	\$22,451	\$0	\$218,611			
Construction		2017	CMAQ	\$1,359,410	\$155,591	\$0	\$1,515,001			
			FY 15-18 Totals	\$1,555,570	\$178,042	\$1,361,766	\$3,095,378			
			Prior Years' Totals	\$576,644	\$65,999	\$253,271	\$895,914			
		E	stimated Project Cost (YOE\$)	\$2,132,214	\$244,041	\$1,615,037	\$3,991,292			



LEAD A	AGENCY	Portla	and						
PROJEC	T NAME	Regior	Regional Over-dimensional Truck Route Plan						
Proje	ect IDs		Projec	t Description			Project Type		
ODOT KEY					•		Roadway and		
MTIP ID	70487			vehicles and document the minimum bridge bri					
RTP ID									
Ph	lase	Year	Fund Type	Federal Amount	Minimum Local Match	Other Amount	Total Amount		
Planning		2015	STP - Urban	\$125,000	\$14,307	\$0	\$139,307		
FY 15-18 Total			FY 15-18 Totals	\$125,000	\$14,307	\$0	\$139,307		
		Es	stimated Project Cost (YOE\$)	\$125,000	\$14,307	\$0	\$139,307		

LEAD	AGENCY	Portla	Portland							
PROJEC	CT NAME	Regio	Regional Signal System-ConOps & Implementation							
Proje	ect IDs		Projec	t Description			Project Type			
ODOT KEY 19702 Initiate and implement the upgrade				eplacement of t	the regional trai	ffic central	Transportation			
MTIP ID	70838	signal s	ystem				System			
	70838						Management			
RTP ID							Operations			
Pł	nase	Year	Fund Type	Federal	Minimum	Other	Total Amount			
				Amount	Local Match	Amount				
Other		2017	STP - Urban	\$1,000,000	\$114,454	\$0	\$1,114,454			
FY 15-18 Totals				\$1,000,000	\$114,454	\$0	\$1,114,454			
		E	stimated Project Cost (YOE\$)	\$1,000,000	\$114,454	\$0	\$1,114,454			

LEAD /	LEAD AGENCY		and						
PROJEC	CT NAME	SE 12	SE 122nd Ave: Johnson Creek Bridge Replacement						
Proje	ect IDs		Projec	t Description			Project Type		
ODOT KEY	19794	Emerge	ency replacement of bridge #51	Roadway and					
MTIP ID	70851	+					bridge		
RTP ID		+							
Ph	lase	Year	Fund Type	Federal	Minimum	Other	Total Amount		
				Amount	Local Match	Amount			
Preliminary	engineering	2016	STBG - STATE	\$538,380	\$61,620	\$0	\$600,000		
Other		2017	STBG - STATE	\$132,845	\$15,205	\$0	\$148,050		
Constructio	n	2018	ACP0 - Advance CN	\$1,974,060	\$225,940	\$0	\$2,200,000		
FY 15-18 Totals				\$2,645,285	\$302,765	\$0	\$2,948,050		
		E	stimated Project Cost (YOE\$)	\$2,645,285	\$302,765	\$0	\$2,948,050		



LEAD A	AGENCY	Portl	and							
PROJEC	CT NAME	SE Ho	SE Holgate & Ramona 122nd-136th Ave Sdwk/Portland							
Proje	ect IDs		Project Description							
ODOT KEY	17888	Install	Sidewalks		Pedestrian					
MTIP ID	70477									
RTP ID										
Ph	lase	Year	Fund Type	Federal	Minimum	Other	Total Amount			
				Amount	Local Match	Amount				
Other		2015	TAP Metro	\$40,378	\$4,621	\$0	\$44,999			
Constructio	n	2015	TAP - State	\$43,070	\$4,930	\$0	\$48,000			
Constructio	n	2015	TAP Metro	\$845,889	\$96,816	\$0	\$942,705			
Constructio	n	2015	Local (COP)	\$0	\$0	\$723	\$723			
			FY 15-18 Totals	\$929,337	\$106,367	\$723	\$1,036,427			
			Prior Years' Totals	\$456,428	\$52,240	\$33,666	\$542,334			
	Estimated Project Cost (YOE\$) \$1,385,765 \$158,607 \$34,38									

LEAD A	AGENCY	Portl	and						
PROJEC	T NAME	Southwest in Motion (SWIM)							
Project IDs			Projec	t Description			Project Type		
			oject will develop a 5â€year act	ive transportati	on implementa	tion	System/corridor		
MTIP ID 70679 strategy for all of Southwest Po			y for all of Southwest Portland.				planning		
RTP ID	10226								
Ph	ase	Year	Fund Type	Federal Amount	Minimum Local Match	Other Amount	Total Amount		
Design optic	on alternative	2016	STP - Urban	\$272,000	\$31,132	\$0	\$303,132		
FY 15-18 Totals			\$272,000	\$31,132	\$0	\$303,132			
		E	stimated Project Cost (YOE\$)	\$272,000	\$31,132	\$0	\$303,132		

LEAD A	AGENCY	Portl	and						
PROJEC	CT NAME	Sprin	Springwater Trail Gap: SE Umatilla - SE 13th Ave						
Proje	ect IDs		Projec	t Description			Project Type		
ODOT KEY	18416		uct a 12ft trail following the ma			close the	Trail		
MTIP ID	70639	approx	mately one half mile gap in the	e existing multiu	ise trail				
RTP ID									
Ph	nase	Year	Fund Type	Federal	Minimum	Other	Total Amount		
				Amount	Local Match	Amount			
Other		2017	CMAQ	\$94,217	\$10,784	\$0	\$105,001		
Constructio	n	2018	НРР	\$256,364	\$29,342	\$0	\$285,706		
Constructio	n	2018	CMAQ	\$847,571	\$97,008	\$0	\$944,579		
Construction		2018	OTHER	\$0	\$0	\$164,296	\$164,296		
			FY 15-18 Totals	\$1,198,152	\$137,134	\$164,296	\$1,499,582		
			Prior Years' Totals	\$293,482	\$45,518	\$0	\$339,000		
		E	stimated Project Cost (YOE\$)	\$1,491,634	\$182,652	\$164,296	\$1,838,582		



LEAD /	AGENCY	Portl	and							
PROJEC	CT NAME	St Joh	St Johns Truck Strategy Phase II							
Project IDs			Projec	t Description			Project Type			
ODOT KEY	DOT KEY 18819 Freight mobility - bicycle and pedestrian safety impre						Roadway and			
MTIP ID	70773	-					bridge			
RTP ID		İ								
Ph	nase	Year	Fund Type	Federal	Minimum	Other	Total Amount			
				Amount	Local Match	Amount				
Preliminary	engineering	2016	State STP (M240)	\$733,764	\$83,983	\$0	\$817,747			
Purchase rig	ght of way	2017	State STP (M240)	\$78,334	\$8,966	\$0	\$87,300			
Constructio	n	2018	State STP (M240)	\$2,190,258	\$250,685	\$0	\$2,440,943			
FY 15-18 Totals				\$3,002,356	\$343,634	\$0	\$3,345,990			
		E	stimated Project Cost (YOE\$)	\$3,002,356	\$343,634	\$0	\$3,345,990			

LEAD	AGENCY	Port	and							
PROJEC	CT NAME	Twenties Bikeway: NE Lombard - SE Crystal Springs								
Proje	ect IDs		Projec	t Description			Project Type			
ODOT KEY	17267		es of bicycle boulevard improv	-		-	Bike			
MTIP ID	70004	the No	rtheast and Southeast Twenties	s blocks as throu	ugh movements	s permit.				
RTP ID	10230									
Ph	nase	Year	Fund Type	Federal	Minimum	Other	Total Amount			
				Amount	Local Match	Amount				
Preliminary	engineering	2016	OTHER	\$0	\$0	\$14,615	\$14,615			
Preliminary	engineering	2016	STP - Urban	\$775,504	\$88,760	\$0	\$864,264			
Constructio	n	2016	OTHER	\$0	\$0	\$1,747,160	\$1,747,160			
Constructio	n	2016	STP - Urban	\$1,322,346	\$151,348	\$0	\$1,473,694			
			FY 15-18 Totals	\$2,097,850	\$240,108	\$1,761,775	\$4,099,733			
		E	stimated Project Cost (YOE\$)	\$2,097,850	\$240,108	\$1,761,775	\$4,099,733			

LEAD	AGENCY	Sherv	wood						
PROJE	CT NAME	Cedar Creek/Tonquin Trail: OR99W - Murdock Rd.							
Proj	ect IDs		Projec	t Description			Project Type		
ODOT KEY	18026			modal travel corridor within Sherwood Bil					
MTIP ID	70480		ting sections of the City current ian connections.	tly separated ar	id without adec	uate			
RTP ID									
Pl	nase	Year	Fund Type	Federal	Minimum	Other	Total Amount		
				Amount	Local Match	Amount			
Preliminary	engineering	2015	CMAQ	\$949,483	\$108,673	\$0	\$1,058,156		
Purchase ri	ght of way	2017	CMAQ	\$500,000	\$57,227	\$0	\$557,227		
Constructio	n	2018	CMAQ	\$3,243,478	\$371,231	\$0	\$3,614,709		
			FY 15-18 Totals	\$4,692,961	\$537,131	\$0	\$5,230,092		
		E	stimated Project Cost (YOE\$)	\$4,692,961	\$537,131	\$0	\$5,230,092		



LEAD AGENCY		Sherw	vood						
PROJEC	CT NAME	Cedar	Cedar Creek/Tonquin Trail: Roy Rogers Rd - OR99W						
Proje	ect IDs		Project	t Description			Project Type		
ODOT KEY         18280         Design and construct a multi-use trail through She					ood		Bike		
MTIP ID	70661								
RTP ID									
Ph	nase	Year	Fund Type	Federal Amount	Minimum Local Match	Other Amount	Total Amount		
Planning		2015	CMAQ	\$419,039	\$47,961	\$0	\$467,000		
FY 15-18 Totals			FY 15-18 Totals	\$419,039	\$47,961	\$0	\$467,000		
		Es	stimated Project Cost (YOE\$)	\$419,039	\$47,961	\$0	\$467,000		

LEAD A	LEAD AGENCY		RT								
PROJEC	CT NAME	2012	2012 Wilsonville/SMART Employer Program								
Proje	ect IDs		Projec	t Description			Project Type				
ODOT KEY	18117	Assist e	employers in development of p	rograms that re	duce number o	f vehicle	Transportation				
MTIP ID	70222	miles tr	s traveled System Manageme								
RTP ID			Operations								
Ph	lase	Year	Fund Type	Federal Amount	Minimum Local Match	Other Amount	Total Amount				
Transit		2016	STP - Urban	\$68,093	\$7,794	\$0	\$75,887				
FY 15-18 Totals				\$68,093	\$7,794	\$0	\$75,887				
		E	stimated Project Cost (YOE\$)	\$68,093	\$7,794	\$0	\$75,887				

LEAD A	AGENCY	SMA	RT							
PROJEC	T NAME	2013	2013 Wilsonville/SMART Employer Program							
Proje	ect IDs		Projec	t Description			Project Type			
ODOT KEY	18119	Assist e	employers in development of pr	f vehicle	Transportation					
MTIP ID	70222	miles tr	aveled				System			
		+					Management			
RTP ID							Operations			
Ph	ase	Year	Fund Type	Federal	Minimum	Other	Total Amount			
				Amount	Local Match	Amount				
Transit		2016	STP - Urban	\$70,136	\$8,027	\$0	\$78,163			
			FY 15-18 Totals	\$70,136	\$8,027	\$0	\$78,163			
		E	stimated Project Cost (YOE\$)	\$70,136	\$8,027	\$0	\$78,163			



LEAD A	AGENCY	SMAR	Т						
PROJEC	CT NAME	5310 F	5310 FY15 - Senior & Disabled						
Proje	ect IDs		Project	t Description			Project Type		
ODOT KEY	19313	Services	& Facility Improvements for E	Transit					
MTIP ID	70723								
RTP ID									
Ph	lase	Year	Fund Type	Federal Amount	Minimum Local Match	Other Amount	Total Amount		
Transit		2017	5310 (80/20)	\$33,000	\$8,250	\$0	\$41,250		
FY 15-18 Totals			\$33,000	\$8,250	\$0	\$41,250			
		Es	timated Project Cost (YOE\$)	\$33,000	\$8,250	\$0	\$41,250		

LEAD A	AGENCY	SMA	RT						
PROJEC	T NAME	5310 FY16 - Senior & Disabled							
Proje	ect IDs		Projec	t Description			Project Type		
ODOT KEY	19314	Service	es & Facility Improvements for E	Y16	Transit				
MTIP ID	70724	1							
RTP ID									
Ph	ase	Year	Fund Type	Federal	Minimum	Other	Total Amount		
				Amount	Local Match	Amount			
Transit		2017	5310 (80/20)	\$36,000	\$9,000	\$0	\$45,000		
FY 15-18 Totals				\$36,000	\$9,000	\$0	\$45,000		
		E	stimated Project Cost (YOE\$)	\$36,000	\$9,000	\$0	\$45,000		

LEAD A	LEAD AGENCY		RT								
PROJEC	T NAME	5310	5310 FY17 - Senior & Disabled								
Proje	ect IDs		Projec	t Description			Project Type				
ODOT KEY	19315	Service	es & Facility Improvements for E	Transit							
MTIP ID	70725										
RTP ID											
Ph	lase	Year	Fund Type	Federal	Minimum	Other	Total Amount				
				Amount	Local Match	Amount					
Transit		2017	5310 (80/20)	\$39,000	\$9,750	\$0	\$48,750				
			FY 15-18 Totals	\$39,000	\$9,750	\$0	\$48,750				
		E	stimated Project Cost (YOE\$)	\$39,000	\$9,750	\$0	\$48,750				



LEAD /	AGENCY	SMA	RT						
PROJEC	CT NAME	5310	5310 FY18 - Senior & Disabled						
Proje	ect IDs		Projec	t Description			Project Type		
ODOT KEY	19316	Service	es & Facility Improvements for E	Transit					
MTIP ID	70726								
RTP ID									
Ph	nase	Year	Fund Type	Federal	Minimum	Other	Total Amount		
				Amount	Local Match	Amount			
Transit		2018	5310 (80/20)	\$41,000	\$10,250	\$0	\$51,250		
FY 15-18 Totals				\$41,000	\$10,250	\$0	\$51,250		
		E	stimated Project Cost (YOE\$)	\$41,000	\$10,250	\$0	\$51,250		

LEAD A	AGENCY	SMA	RT						
PROJEC	CT NAME	5339	5339 FY15 - Bus and Bus Facilities (Capital)						
Project IDs			Projec	t Description			Project Type		
ODOT KEY	19318	Bus an	d Bus Facility Upgrades (FY15)	Transit					
MTIP ID	70728								
RTP ID									
Ph	lase	Year	Fund Type	Federal Amount	Minimum Local Match	Other Amount	Total Amount		
Transit		2017	5339 FTA Alt Analysis	\$55,000	\$13,750	\$0	\$68,750		
			FY 15-18 Totals	\$55,000	\$13,750	\$0	\$68,750		
		E	stimated Project Cost (YOE\$)	\$55,000	\$13,750	\$0	\$68,750		

LEAD AGENCY		SMA	RT								
PROJEC	T NAME	5339	5339 FY16 - Bus and Bus Facilities (Capital)								
Project IDs			Project	t Description			Project Type				
ODOT KEY	19319	Bus an	d Bus Facility Upgrades (FY16)	Transit							
MTIP ID	70729										
RTP ID											
Ph	lase	Year	Fund Type	Federal	Minimum	Other	Total Amount				
				Amount	Local Match	Amount					
Transit		2017	5339 FTA Alt Analysis	\$60,000	\$15,000	\$0	\$75,000				
			FY 15-18 Totals	\$60,000	\$15,000	\$0	\$75,000				
		E	stimated Project Cost (YOE\$)	\$60,000	\$15,000	\$0	\$75,000				



LEAD AGENCY		SMA	RT							
PROJEC	CT NAME	5339	5339 FY17 - Bus and Bus Facilities (Capital)							
Proje	ect IDs		Projec	t Description			Project Type			
ODOT KEY	19320	Bus an	d Bus Facility Upgrades (FY17)	Transit						
MTIP ID	70730									
RTP ID		-								
Ph	lase	Year	Fund Type	Federal Amount	Minimum Local Match	Other Amount	Total Amount			
Transit		2017	5339 FTA Alt Analysis	\$65,000	\$16,250	\$0	\$81,250			
FY 15-18 Totals			\$65,000	\$16,250	\$0	\$81,250				
		E	stimated Project Cost (YOE\$)	\$65,000	\$16,250	\$0	\$81,250			

LEAD /	AGENCY	SMA	RT							
PROJEC	CT NAME	5339	5339 FY18 - Bus and Bus Facilities (Capital)							
Project IDs			Projec	t Description			Project Type			
ODOT KEY	19321	Bus an	d Bus Facility Upgrades (FY18)		Transit					
MTIP ID	70731									
RTP ID										
Ph	nase	Year	Fund Type	Federal Amount	Minimum Local Match	Other Amount	Total Amount			
Transit		2018	5339 FTA Alt Analysis	\$70,000	\$17,500	\$0	\$87,500			
			FY 15-18 Totals	\$70,000	\$17,500	\$0	\$87,500			
		E	stimated Project Cost (YOE\$)	\$70,000	\$17,500	\$0	\$87,500			

LEAD /	AGENCY	SMA	RT					
PROJEC	T NAME	FY 13	<b>Bus and Bus Facilities (SMART</b>	)				
Project IDs			Projec	t Description			Project Type	
ODOT KEY	19135	Funds	for Bus and Bus Facilities	Transit				
MTIP ID	70790							
RTP ID		-						
Ph	lase	Year	Fund Type	Federal	Minimum	Other	Total Amount	
				Amount	Local Match	Amount		
Transit		2015	5339 FTA Alt Analysis	\$41,640	\$10,410	\$0	\$52,050	
			FY 15-18 Totals	\$41,640	\$10,410	\$0	\$52,050	
		E	stimated Project Cost (YOE\$)	\$41,640	\$10,410	\$0	\$52,050	



LEAD AGENCY		SMAR	Т							
PROJEC	PROJECT NAME		FY 13 Enhanced Mobility Program (SMART)							
Proje	ect IDs		Project	t Description			Project Type			
ODOT KEY	19134	Enhance	e mobility for seniors and indiv	iduals with disa	abilites		Transit			
MTIP ID	70791	1								
RTP ID										
Ph	nase	Year	Fund Type	Federal Amount	Minimum Local Match	Other Amount	Total Amount			
Transit		2015	5310 (80/20)	\$16,113	\$4,028	\$0	\$20,141			
			FY 15-18 Totals	\$16,113	\$4,028	\$0	\$20,141			
		Es	timated Project Cost (YOE\$)	\$16,113	\$4,028	\$0	\$20,141			

LEAD A	AGENCY	SMA	RT						
PROJEC	T NAME	FY14 Bus and Bus Facilities (SMART)							
Project IDs			Projec	t Description			Project Type		
ODOT KEY	19137	Funds		Transit					
MTIP ID	70793								
RTP ID									
Ph	lase	Year	Fund Type	Federal Amount	Minimum Local Match	Other Amount	Total Amount		
Transit		2015	5339 FTA Alt Analysis	\$45,471	\$11,368	\$0	\$56,839		
FY 15-18 Totals				\$45,471	\$11,368	\$0	\$56,839		
		E	stimated Project Cost (YOE\$)	\$45,471	\$11,368	\$0	\$56 <b>,</b> 839		

LEAD A	AGENCY	SMA	RT						
PROJEC	T NAME	FY14 Enhanced Mobility Program (SMART)							
Proje	ect IDs		Projec	t Description			Project Type		
ODOT KEY	19136	Enhan	ced mobility for seniors and ind		Transit				
MTIP ID	70792								
RTP ID		-							
Ph	lase	Year	Fund Type	Federal	Minimum	Other	Total Amount		
				Amount	Local Match	Amount			
Transit		2015	5310 (80/20)	\$15,573	\$3,893	\$0	\$19,466		
FY 15-18 Totals				\$15,573	\$3,893	\$0	\$19,466		
		E	Stimated Project Cost (YOE\$)	\$15,573	\$3,893	\$0	\$19,466		



LEAD A	AGENCY	SMAF	SMART							
PROJEC	T NAME	SMAR	SMART ASSOCIATED IMPROVEMENTS & PREVENTATIVE MAINT 2014							
Proje	ect IDs		Projec	t Description			Project Type			
ODOT KEY	18029	1% Of 9	Sec 5307 Appropriations For Tra	ansit Amenities	Improvements	and	Transit			
MTIP ID	70502	Prevent	ventative Maintenance.							
RTP ID										
Ph	lase	Year	Fund Type	Federal Amount	Minimum Local Match	Other Amount	Total Amount			
Other		2017	5307	\$3,500	\$875	\$0	\$4,375			
			FY 15-18 Totals	\$3,500	\$875	\$0	\$4,375			
		E	stimated Project Cost (YOE\$)	\$3,500	\$875	\$0	\$4,375			

LEAD	LEAD AGENCY		RT							
PROJEC	CT NAME	SMA	SMART ASSOCIATED IMPROVEMENTS & PREVENTATIVE MAINT 2015							
Proje	ect IDs		Project Description							
ODOT KEY	18030	1% of 5	5307 Funds for Transit Amenitie	s Improvement	ts and maintena	ince	Transit			
MTIP ID	70503	-								
RTP ID		-								
Ph	nase	Year	Fund Type	Federal Amount	Minimum Local Match	Other Amount	Total Amount			
Other		2017	5307	\$3,500	\$875	\$0	\$4,375			
		<u> </u>	FY 15-18 Totals	\$3,500	\$875	\$0	\$4,375			
		E	stimated Project Cost (YOE\$)	\$3,500	\$875	\$0	\$4,375			

LEAD A	AGENCY	SMAF	SMART								
PROJEC	CT NAME	SMAR	SMART ASSOCIATED IMPROVEMENTS & PREVENTATIVE MAINT 2016								
Proje	ect IDs		Project	t Description			Project Type				
ODOT KEY	19305	5307 Fi	unds for Preventative Maintena	Transit							
MTIP ID	70716	Fleet Re	eplacement FY16								
RTP ID											
Ph	lase	Year	Fund Type	Federal	Minimum	Other	Total Amount				
				Amount	Local Match	Amount					
Transit		2017	5307	\$440,000	\$110,000	\$0	\$550,000				
			FY 15-18 Totals	\$440,000	\$110,000	\$0	\$550,000				
		E	stimated Project Cost (YOE\$)	\$440,000	\$110,000	\$0	\$550,000				



LEAD AGENCY		SMA	SMART							
PROJEC	T NAME	SMAF	SMART ASSOCIATED IMPROVEMENTS & PREVENTATIVE MAINT 2017							
Proje	ect IDs		Projec	t Description			Project Type			
ODOT KEY	19306	5307 F	unds for Preventative Maintena	and Bus	Transit					
MTIP ID	70717	Fleet Re	eplacement FY17							
RTP ID		-								
Ph	lase	Year	Fund Type	Federal Amount	Minimum Local Match	Other Amount	Total Amount			
Transit		2017	5307	\$480,000	\$120,000	\$0	\$600,000			
FY 15-18 Totals				\$480,000	\$120,000	\$0	\$600,000			
		E	stimated Project Cost (YOE\$)	\$480,000	\$120,000	\$0	\$600,000			

LEAD	AGENCY	SMA	SMART							
PROJEC	CT NAME	SMAF	SMART ASSOCIATED IMPROVEMENTS & PREVENTATIVE MAINT 2018							
Proje	ect IDs		Projec	t Description			Project Type			
ODOT KEY	19307		unds for Preventative Maintena	ance Associated	I Improvements	s and Bus	Transit			
MTIP ID	70718	Fleet Re	et Replacement FY18							
RTP ID										
Pł	nase	Year	Fund Type	Federal Amount	Minimum Local Match	Other Amount	Total Amount			
Transit		2018	5307	\$500,000	\$125,000	\$0	\$625,000			
		<u>.</u>	FY 15-18 Totals	\$500,000	\$125,000	\$0	\$625,000			
		E	stimated Project Cost (YOE\$)	\$500,000	\$125,000	\$0	\$625,000			

LEAD AGENCY		SMA	RT							
PROJEC	CT NAME	SMA	SMART Bus Capital Associated Improvements & Preventative Maint 2014							
Proje	ect IDs		Projec	t Description			Project Type			
ODOT KEY	18027	5307 F	unds for maintenance assorted	improvements	and bus fleet re	eplacement.	Transit			
MTIP ID	70500									
RTP ID										
Ph	nase	Year	Fund Type	Federal	Minimum	Other	Total Amount			
				Amount	Local Match	Amount				
Other		2016	5307 (FF91 - 80/20)	\$376,000	\$94,000	\$0	\$470,000			
			FY 15-18 Totals	\$376,000	\$94,000	\$0	\$470,000			
		E	stimated Project Cost (YOE\$)	\$376,000	\$94,000	\$0	\$470,000			



LEAD A	AGENCY	SMA	RT						
PROJEC	CT NAME	SMART Bus Capital Associated Improvements & Preventative Maint 2015							
Proje	ect IDs		Projec	t Description			Project Type		
ODOT KEY	18028	5307 F	unds for maintenance improver	ments and bus	fleet replaceme	nt.	Transit		
MTIP ID	70501								
RTP ID									
Ph	lase	Year	Fund Type	Federal Amount	Minimum Local Match	Other Amount	Total Amount		
Other		2016	5307	\$352,000	\$88,000	\$0	\$440,000		
FY 15-18 Totals				\$352,000	\$88,000	\$0	\$440,000		
		E	stimated Project Cost (YOE\$)	\$352,000	\$88,000	\$0	\$440,000		

LEAD A	AGENCY	SMA	RT							
PROJEC	CT NAME	SMART Bus Maintenance & Bus Related Improvements 2013								
Proje	ect IDs		Projec	t Description			Project Type			
ODOT KEY	17302		aintenance and Bus related Soft	nity	Transit					
MTIP ID	70335	improv	ements							
RTP ID										
Ph	lase	Year	Fund Type	Federal Amount	Minimum Local Match	Other Amount	Total Amount			
Transit		2015	5307	\$470,292	\$117,573	\$0	\$587,865			
			FY 15-18 Totals	\$470,292	\$117,573	\$0	\$587,865			
		E	stimated Project Cost (YOE\$)	\$470,292	\$117,573	\$0	\$587,865			

LEAD AGENCY		SMA	RT							
PROJEC	CT NAME	SMAR	SMART Bus/Rail Transit Enhancements FY13							
Proje	ect IDs		Projec	t Description			Project Type			
ODOT KEY	17304	1% Of :	Sec 5307 Appropriations For Tra	Transit						
MTIP ID	70337	-								
RTP ID										
Ph	lase	Year	Fund Type	Federal	Minimum	Other	Total Amount			
				Amount	Local Match	Amount				
Transit		2015	5307	\$5,600	\$1,400	\$0	\$7,000			
			FY 15-18 Totals	\$5 <i>,</i> 600	\$1,400	\$0	\$7,000			
		E	stimated Project Cost (YOE\$)	\$5,600	\$1,400	\$0	\$7,000			



LEAD AGENCY		SMAF	RT							
PROJEC	PROJECT NAME		SMART Employer Program 2016							
Proje	ect IDs		Projec	t Description			Project Type			
ODOT KEY	19707	TDM St	rategies to manage congestion	and reduce air	pollution		TSMO/TDM			
MTIP ID	70842									
RTP ID		-								
Ph	ase	Year	Fund Type	Federal Amount	Minimum Local Match	Other Amount	Total Amount			
Other		2016	STP - Urban	\$76,639	\$8,772	\$0	\$85,411			
FY 15-18 Totals			FY 15-18 Totals	\$76,639	\$8,772	\$0	\$85,411			
		E	stimated Project Cost (YOE\$)	\$76,639	\$8,772	\$0	\$85,411			

LEAD /	AGENCY	SMA	RT							
PROJEC	PROJECT NAME		SMART Mass Transit Vehicle Replacement (13-15)							
Proje	ect IDs		Projec	t Description			Project Type			
ODOT KEY	18727	Mass t	ransit vehicle replacement				Transit			
MTIP ID	70641									
RTP ID		1								
Ph	lase	Year	Fund Type	Federal Amount	Minimum Local Match	Other Amount	Total Amount			
Other		2015	State STP (M240)	\$637,084	\$72,917	\$0	\$710,001			
FY 15-18 Totals			FY 15-18 Totals	\$637,084	\$72,917	\$0	\$710,001			
		E	stimated Project Cost (YOE\$)	\$637,084	\$72,917	\$0	\$710,001			

LEAD AGENCY		SMA	RT						
PROJEC	CT NAME	SMART Regional Travel Options Program (2017)							
Proje	ect IDs		Projec	t Description			Project Type		
ODOT KEY	21123	The Re	gional Travel Options (RTO) pro	gram impleme	nts				
MTIP ID	71022								
RTP ID		1							
Ph	lase	Year	Fund Type	Federal	Minimum	Other	Total Amount		
				Amount	Local Match	Amount			
Other		2017	STP - Urban	\$78,938	\$9,035	\$0	\$87,973		
FY 15-18 Totals				\$78,938	\$9,035	\$0	\$87,973		
		E	stimated Project Cost (YOE\$)	\$78,938	\$9,035	\$0	\$87,973		



LEAD AGENCY		SMAF	SMART							
PROJEC	PROJECT NAME		Wilsonville - 5310 E&D Transit Capital STP Transfer (2015-2017)							
Proje	ect IDs		Projec	t Description			Project Type			
ODOT KEY 19559 Vehicle Purchase						Transit				
MTIP ID	70827	-								
RTP ID		-								
Ph	ase	Year	Fund Type	Federal Amount	Minimum Local Match	Other Amount	Total Amount			
Other		2015	STP - Urban	\$68,195	\$7,805	\$0	\$76,000			
FY 15-18 Totals			FY 15-18 Totals	\$68,195	\$7,805	\$0	\$76,000			
E			stimated Project Cost (YOE\$)	\$68,195	\$7,805	\$0	\$76,000			

LEAD A	AGENCY	SMA	RT							
PROJEC	CT NAME	Wilso	Wilsonville SMART Employer Program - 2014							
Proje	ect IDs		Projec	t Description			Project Type			
ODOT KEY	19056	TDM s	trategies to manage congestion	and reduce air	pollution		Transportation			
MTIP ID	70700	-					System Management			
RTP ID							Operations			
Ph	lase	Year	Fund Type	Federal Amount	Minimum Local Match	Other Amount	Total Amount			
Other		2016	STP - Urban	\$72,240	\$8,268	\$0	\$80,508			
FY 15-18 Totals				\$72,240	\$8,268	\$0	\$80,508			
		E	stimated Project Cost (YOE\$)	\$72,240	\$8,268	\$0	\$80,508			

LEAD A	AGENCY	SMA	RT								
PROJEC	CT NAME	Wilso	Wilsonville SMART Employer Program - 2015								
Proje	ect IDs		Projec	t Description			Project Type				
ODOT KEY	<b>19054</b> TDM strategies to manage congestion and reduce air pollution						Transportation System				
MTIP ID	70702						Management				
RTP ID							Operations				
Ph	lase	Year	Fund Type	Federal	Minimum	Other	Total Amount				
				Amount	Local Match	Amount					
Other		2015	STP - Urban	\$74,407	\$8,516	\$0	\$82,923				
FY 15-18 Totals				\$74,407	\$8,516	\$0	\$82,923				
		E	stimated Project Cost (YOE\$)	\$74,407	\$8,516	\$0	\$82,923				

🛱 Metro

LEAD	AGENCY	SMAR	SMART							
PROJEC		Wilson	Wilsonville SMART: CNG Fueling Station							
Proje	ect IDs		Project	t Description			Project Type			
ODOT KEY	19193	Constru	ict a Compressed Natural Gas f	ueling station t	o dispense rene	wable	Other			
MTIP ID	70814	natural	gas.							
RTP ID										
Pł	nase	Year	Fund Type	Federal Amount	Minimum Local Match	Other Amount	Total Amount			
Other		2015	CMAQ - State	\$96,000	\$10,988	\$0	\$106,988			
Other		2015	OTHER	\$53,012	\$0	\$0	\$53,012			
FY 15-18 Totals				\$149,012	\$10,988	\$0	\$160,000			
		Es	stimated Project Cost (YOE\$)	\$149,012	\$10,988	\$0	\$160,000			

LEAD AGENCY		Tigar	d						
PROJEC		Durham Rd/Upper Boones Ferry Rd. OR99W - I-5							
Proje	ect IDs		Projec	t Description			Project Type		
ODOT KEY	18311	Design	upgrades to signal hardware a	nd communicat	ion. Add adapti	ive signal	Transportation		
MTIP ID	70647	timing	and detection				System Management		
RTP ID							Operations		
Ph	nase	Year	Fund Type	Federal	Minimum	Other	Total Amount		
				Amount	Local Match	Amount			
Other		2015	STP - Urban	\$262,909	\$30,091	\$0	\$293,000		
Preliminary	engineering	2016	STP - Urban	\$291,300	\$33,341	\$0	\$324,641		
Constructio	n	2017	STP - Urban	\$445,790	\$51,023	\$0	\$496,813		
Construction 2017 OTHE			OTHER	\$0	\$0	\$123,641	\$123,641		
			FY 15-18 Totals	\$999,999	\$114,455	\$123,641	\$1,238,095		
		E	stimated Project Cost (YOE\$)	\$999,999	\$114,455	\$123,641	\$1,238,095		

LEAD	AGENCY	Tigar	d					
PROJEC		Fanno Crk Trail: Woodard Pk to Bonita Rd/85th Ave - Tualatin BR						
Proje	ect IDs		Projec	t Description			Project Type	
ODOT KEY	19327	This pr	oject will construct four sectior	ns of the Fanno	Creek Trail fron	n Woodward	Roads and Bridges	
MTIP ID	70690	Park to	Bonita Road and 85th Avenue	to Tualatin Rive	r Bridge in Tiga	rd.		
RTP ID	10766	Ť						
Pł	nase	Year	Fund Type	Federal	Minimum	Other	Total Amount	
				Amount	Local Match	Amount		
Preliminary	engineering	2017	CMAQ	\$1,100,000	\$125,900	\$0	\$1,225,900	
Preliminary	engineering	2017	STP - Urban	\$51,424	\$5 <i>,</i> 886	\$0	\$57,310	
Purchase rig	ght of way	2018	CMAQ - URBAN	\$250,000	\$28,614	\$0	\$278,614	
Constructio	n	2018	CMAQ	\$3,000,000	\$343,363	\$0	\$3,343,363	
FY 15-18 T		FY 15-18 Totals	\$4,401,424	\$503,763	\$0	\$4,905,187		
		E	stimated Project Cost (YOE\$)	\$4,401,424	\$503,763	\$0	\$4,905,187	



LEAD /	AGENCY	Tigar	d							
PROJEC		Main	Main St Ph2: Rail Corridor-Scoffins							
Proje	ect IDs		Projec	t Description			Project Type			
ODOT KEY	17757	Green	street retrofit pedestrian amen	ities street light	S		Pedestrian			
MTIP ID	70594									
RTP ID		-								
Ph	nase	Year	Fund Type	Federal	Minimum	Other	Total Amount			
				Amount	Local Match	Amount				
Preliminary	engineering	2017	Local (Tigard)	\$0	\$0	\$445,782	\$445,782			
Purchase rig	ght of way	2018	Local (Tigard)	\$0	\$0	\$167,168	\$167,168			
Constructio	n	2018	Local (Tigard)	\$0	\$0	\$1,612,050	\$1,612,050			
			FY 15-18 Totals	\$0	\$0	\$2,225,000	\$2,225,000			
		E	stimated Project Cost (YOE\$)	\$0	\$0	\$2,225,000	\$2,225,000			

LEAD A	AGENCY	Tigar	d						
PROJECT NAME		SW W	SW Walnut St (Teideman-116th)						
Proje	ect IDs		Projec	t Description			Project Type		
ODOT KEY	17538	Widen	roadway to 5 lanes	Roadway and					
MTIP ID	70440	1					bridge		
RTP ID									
Ph	lase	Year	Fund Type	Federal	Minimum	Other	Total Amount		
				Amount	Local Match	Amount			
Construction	n	2015	Local (Tigard)	\$0	\$0	\$1,404,000	\$1,404,000		
	FY 15-18 Totals \$0 \$0 \$1,404,000						\$1,404,000		
			Prior Years' Totals \$0			\$446,000	\$446,000		
		E	stimated Project Cost (YOE\$)	\$0	\$0	\$1,850,000	\$1,850,000		



LEAD A	LEAD AGENCY		et							
PROJEC		2015 F	2015 Regional High Capacity Transit Bond Payment							
Proje	ect IDs		Projec	t Description			Project Type			
ODOT KEY							Transit			
MTIP ID	70529		regional contribution to the I-2 ille commuter rail projects.	205/Mall light r	ail and Beaverto	on to				
RTP ID										
Ph	lase	Year	Fund Type	Federal Amount	Minimum Local Match	Other Amount	Total Amount			
Other		2015	CMAQ	\$9,300,000	\$1,064,427	\$0	\$10,364,427			
FY 15-18 Totals				\$9,300,000	\$1,064,427	\$0	\$10,364,427			
		Es	stimated Project Cost (YOE\$)	\$9,300,000	\$1,064,427	\$0	\$10,364,427			

LEAD /	AGENCY	TriM	et						
PROJEC	CT NAME	2015	2015 Regional High Capacity Transit Bond Payment						
Proje	ect IDs		Projec	t Description			Project Type		
ODOT KEY 18047 Funding to meet the existing commitm				nent to pay off	GARVEE bonded	d debt that	Transit		
MTIP ID	70513		regional contribution to the I-2 ville commuter rail projects.	205/Mall light ra	ail and Beaverto	on to			
RTP ID									
Ph	lase	Year	Fund Type	Federal	Minimum	Other	Total Amount		
				Amount	Local Match	Amount			
Other		2015	CMAQ	\$700,000	\$80,118	\$0	\$780,118		
FY 15-18 Totals				\$700,000	\$80,118	\$0	\$780,118		
		E	stimated Project Cost (YOE\$)	\$700,000	\$80,118	\$0	\$780,118		

LEAD /	LEAD AGENCY		et							
PROJEC	PROJECT NAME		2015 State of Good Repair Program							
Project IDs			Projec	t Description			Project Type			
ODOT KEY	18454	Mainta	ain and refurbish light rail vehic		Transit					
MTIP ID	70628									
RTP ID		-								
Ph	nase	Year	Fund Type	Federal	Minimum	Other	Total Amount			
				Amount	Local Match	Amount				
Other		2015	5337	\$585,000	\$146,250	\$0	\$731,250			
			FY 15-18 Totals	\$585,000	\$146,250	\$0	\$731,250			
		E	stimated Project Cost (YOE\$)	\$585,000	\$146,250	\$0	\$731,250			



LEAD	LEAD AGENCY		TriMet							
PROJE	CT NAME	2015	2015 TriMet Bus and Bus Facilities (5339)							
Project IDs			Projec	t Description			Project Type			
ODOT KEY	18704	Replace	e rehabilitate purchase buses a	nd related equi	pment		Transit			
MTIP ID	70637									
RTP ID										
PI	nase	Year	Fund Type	Federal	Minimum	Other	Total Amount			
				Amount	Local Match	Amount				
Other		2015	OTHER	\$0	\$0	\$25,000,000	\$25,000,000			
Other		2015	5339 FTA Alt Analysis	\$2,900,000	\$725,000	\$0	\$3,625,000			
	FY 15-18 Tota		FY 15-18 Totals	\$2,900,000	\$725,000	\$25,000,000	\$28,625,000			
		E	stimated Project Cost (YOE\$)	\$2,900,000	\$725,000	\$25,000,000	\$28,625,000			

LEAD	AGENCY	TriM	et							
PROJEC	PROJECT NAME		2015 Trimet Enhance Mobility Program							
Proje	ect IDs		Projec	t Description			Project Type			
ODOT KEY	18049	Service	es And Facility Improvements Ir		Transit					
MTIP ID	70515									
RTP ID				-						
Pł	nase	Year	Fund Type	Federal Amount	Minimum Local Match	Other Amount	Total Amount			
Other		2015	5310 (50/50)	\$1,931,250	\$1,931,250	\$0	\$3,862,500			
FY 15-18 Totals				\$1,931,250	\$1,931,250	\$0	\$3,862,500			
		E	stimated Project Cost (YOE\$)	\$1,931,250	\$1,931,250	\$0	\$3,862,500			

LEAD /	AGENCY	TriM	et							
PROJEC	CT NAME	2015	2015 TriMet Preventative Maintenance (TOD)							
Proje	ect IDs		Projec	t Description			Project Type			
ODOT KEY	18010	The TC	D program works directly with	developers and	l local jurisdictio	ons to create	Transit oriented			
MTIP ID	70492		brant downtowns main streets and station areas by helping to change land use development tterns near transit.							
RTP ID		1								
Ph	nase	Year	Fund Type	Federal	Minimum	Other	Total Amount			
				Amount	Local Match	Amount				
Other		2015	STP - Urban	\$2,975,000	\$340,502	\$0	\$3,315,502			
			FY 15-18 Totals	\$2,975,000	\$340,502	\$0	\$3,315,502			
		E	stimated Project Cost (YOE\$)	\$2,975,000	\$340,502	\$0	\$3,315,502			

🛱 Metro

LEAD AGENCY		TriMe	t							
PROJEC	PROJECT NAME		2015 TriMet Rail Prev Maint (Reg Transit Bond Pmt)							
Proje	ect IDs		Projec	t Description			Project Type			
ODOT KEY	18045	Capital	Maintenance for Bus and Rail				Transit			
MTIP ID	70511	-								
RTP ID				-						
Ph	ase	Year	Fund Type	Federal Amount	Minimum Local Match	Other Amount	Total Amount			
Other		2015	STP - Urban	\$5,000,000	\$572,272	\$0	\$5,572,272			
FY 15-18 Totals				\$5,000,000	\$572,272	\$0	\$5,572,272			
		Es	timated Project Cost (YOE\$)	\$5,000,000	\$572,272	\$0	\$5,572,272			

LEAD /	AGENCY	TriM	et						
PROJECT NAME		2016 TriMet Enhance Mobility Program							
Proje	ect IDs		Projec	t Description			Project Type		
ODOT KEY	19345	Service	es & Facility Improvements In Ex	xcess Of ADA Re	equirements		Transit		
MTIP ID	70747								
RTP ID		-							
Ph	nase	Year	Fund Type	Federal	Minimum	Other	Total Amount		
				Amount	Local Match	Amount			
Transit		2017	5310 (80/20)	\$2,000,000	\$500,000	\$0	\$2,500,000		
			FY 15-18 Totals	\$2,000,000	\$500,000	\$0	\$2,500,000		
		E	stimated Project Cost (YOE\$)	\$2,000,000	\$500,000	\$0	\$2,500,000		

LEAD AGENCY		TriM	et						
PROJEC	T NAME	2017 TriMet Enhance Mobility Program							
Project IDs			Projec	t Description			Project Type		
ODOT KEY	19346	Service	es & Facility Improvements In E		Transit				
MTIP ID	70748	1							
RTP ID									
Ph	lase	Year	Fund Type	Federal	Minimum	Other	Total Amount		
				Amount	Local Match	Amount			
Transit		2017	5310 (80/20)	\$2,048,863	\$512,216	\$0	\$2,561,079		
			FY 15-18 Totals	\$2,048,863	\$512,216	\$0	\$2,561,079		
		E	stimated Project Cost (YOE\$)	\$2,048,863	\$512,216	\$0	\$2,561,079		



LEAD AGENCY		TriMe	et							
PROJECT NAME		2018	2018 TriMet Enhance Mobility Program							
Proje	ect IDs		Projec	t Description			Project Type			
ODOT KEY	19347	Service	s & Facility Improvements In E	xcess Of ADA Re	equire		Transit			
MTIP ID	70749									
RTP ID										
Ph	nase	Year	Fund Type	Federal	Minimum	Other	Total Amount			
				Amount	Local Match	Amount				
Transit		2018	5310 (80/20)	\$1,881,494	\$470,374	\$0	\$2,351,868			
FY 15-18 Totals				\$1,881,494	\$470,374	\$0	\$2,351,868			
		E	stimated Project Cost (YOE\$)	\$1,881,494	\$470,374	\$0	\$2,351,868			

LEAD	AGENCY	TriM	et							
PROJEC	PROJECT NAME		Bus & Rail Preventive Maintenance (FY15)							
Proje	ect IDs		Projec	ct Description			Project Type			
ODOT KEY	18039	Capita	Maintenance For Bus And Rai		Transit					
MTIP ID	70525									
RTP ID										
Pł	nase	Year	Fund Type	Federal Amount	Minimum Local Match	Other Amount	Total Amount			
Transit		2015	5307	\$37,468,200	\$9,367,050	\$0	\$46,835,250			
			FY 15-18 Totals	\$37,468,200	\$9,367,050	\$0	\$46,835,250			
		E	stimated Project Cost (YOE\$)	\$37,468,200	\$9,367,050	\$0	\$46,835,250			

LEAD AGENCY		TriMe	et				TriMet							
PROJEC	PROJECT NAME		Bus and Rail Preventive Maintenance (RFFA-2018)											
Proje	ect IDs		Projec	t Description			Project Type							
ODOT KEY	20839		Maintenance For Bus and Rail	(Regional Flexit	ole Fund Allocat	ion Fund	Transit							
MTIP ID	70937	Exchang	hange)											
RTP ID														
Ph	lase	Year	Fund Type	Federal Amount	Minimum Local Match	Other Amount	Total Amount							
Transit		2018	STBG-URBAN	\$2,354,155	\$269,444	\$0	\$2,623,599							
			FY 15-18 Totals	\$2,354,155	\$269,444	\$0	\$2,623,599							
		E	stimated Project Cost (YOE\$)	\$2,354,155	\$269,444	\$0	\$2,623,599							



		et							
NAME	Bus Purchase (5339 Funds)								
: IDs		Projec	t Description			Project Type			
19329	Bus Pu	rchase				Transit			
70732									
se	Year	Fund Type	Federal	Minimum	Other	Total Amount			
			Amount	Local Match	Amount				
	2017	5339 FTA Alt Analysis	\$3,168,908	\$792,227	\$25,000,000	\$28,961,135			
FY 15-18 Totals				\$792,227	\$25,000,000	\$28,961,135			
	E	stimated Project Cost (YOE\$)	\$3,168,908	\$792,227	\$25,000,000	\$28,961,135			
	<b>19329</b> 70732	19329     Bus Pu       70732	19329     Bus Purchase       70732     Fund Type       2017     5339 FTA Alt Analysis	19329         Bus Purchase           70732         Fund Type           Person         Year           Year         Fund Type           Federal           Amount           2017         5339 FTA Alt Analysis           FY 15-18 Totals         \$3,168,908	19329         Bus Purchase           70732         Federal           9         Year           Year         Fund Type           Federal         Minimum           Amount         Local Match           2017         5339 FTA Alt Analysis           \$3,168,908         \$792,227           FY 15-18 Totals         \$3,168,908	19329         Bus Purchase           70732			

LEAD A	AGENCY	TriM	et							
PROJEC	T NAME	Bus P	Bus Purchase (5339 Funds)							
Proje	ect IDs		Projec	t Description			Project Type			
ODOT KEY	19330	Bus Pu	rchase		Transit					
MTIP ID	70733									
RTP ID										
Ph	ase	Year	Fund Type	Federal	Minimum	Other	Total Amount			
				Amount	Local Match	Amount				
Transit		2017	5339 FTA Alt Analysis	\$3,263,976	\$815,994	\$25,000,000	\$29,079,970			
			FY 15-18 Totals	\$3,263,976	\$815,994	\$25,000,000	\$29,079,970			
		E	stimated Project Cost (YOE\$)	\$3,263,976	\$815,994	\$25,000,000	\$29,079,970			

LEAD A	AGENCY	TriM	et							
PROJEC	CT NAME	Bus P	Bus Purchase (5339 Funds)							
Proje	ect IDs		Projec	t Description			Project Type			
ODOT KEY	19331	Bus Pu	rchase				Transit			
MTIP ID	70734									
RTP ID										
Ph	lase	Year	Fund Type	Federal	Minimum	Other	Total Amount			
				Amount	Local Match	Amount				
Transit		2018	5339 FTA Alt Analysis	\$3,361,895	\$840,474	\$25,000,000	\$29,202,369			
			FY 15-18 Totals	\$3,361,895	\$840,474	\$25,000,000	\$29,202,369			
		E	stimated Project Cost (YOE\$)	\$3,361,895	\$840,474	\$25,000,000	\$29,202,369			



LEAD A	AGENCY	TriMet	t							
PROJEC	T NAME	Comm	Community Job Connector Shuttle 2018							
Proje	ect IDs		Project	t Description			Project Type			
ODOT KEY	19712		ent a new job connector shutt				Transit			
MTIP ID	70857	District	and middle wage workers transit needs within the North Hillsboro Industrial							
RTP ID										
Ph	lase	Year	Fund Type	Federal Amount	Minimum Local Match	Other Amount	Total Amount			
Transit		2018	5307 (50/50)	\$620,000	\$620,000	\$0	\$1,240,000			
			FY 15-18 Totals	\$620,000	\$620,000	\$0	\$1,240,000			
		Est	timated Project Cost (YOE\$)	\$620,000	\$620,000	\$0	\$1,240,000			

LEAD	AGENCY	TriM	et						
PROJEC	CT NAME	FY16 Bus & Rail Preventive Maint							
Proje	ect IDs		Projec	ct Description			Project Type		
ODOT KEY	19339	Capita	Maintenance For Bus and Rail		Transit				
MTIP ID	70741								
RTP ID									
Pł	nase	Year	Fund Type	Federal Amount	Minimum Local Match	Other Amount	Total Amount		
Transit		2016	5337	\$18,510,000	\$4,627,500	\$29,200,000	\$52,337,500		
			FY 15-18 Totals	\$18,510,000	\$4,627,500	\$29,200,000	\$52,337,500		
		E	stimated Project Cost (YOE\$)	\$18,510,000	\$4,627,500	\$29,200,000	\$52,337,500		

LEAD /	AGENCY	TriM	et							
PROJEC	CT NAME	FY16	FY16 Bus & Rail Preventive Maint (5307)							
Proje	ect IDs		Projec	ct Description			Project Type			
ODOT KEY	19332	Capita	Maintenance For Bus And Rai	Transit						
MTIP ID	70735									
RTP ID										
Ph	lase	Year	Fund Type	Federal	Minimum	Other	Total Amount			
				Amount	Local Match	Amount				
Transit		2017	5307	\$37,844,293	\$9,461,073	\$0	\$47,305,366			
			FY 15-18 Totals	\$37,844,293	\$9,461,073	\$0	\$47,305,366			
		E	stimated Project Cost (YOE\$)	\$37,844,293	\$9,461,073	\$0	\$47,305,366			



AGENCY	TriMe	et							
T NAME	FY17	FY17 Bus & Rail Preventive Maint							
ect IDs		Projec	ct Description			Project Type			
19340	Capital	Maintenance For Bus and Rail				Transit			
70742	-								
	-								
ase	Year	Fund Type	Federal Amount	Minimum Local Match	Other Amount	Total Amount			
	2017	5337	\$21,069,068	\$5,267,267	\$29,200,000	\$55,536,335			
FY 15-18 Totals				\$5,267,267	\$29,200,000	\$55,536,335			
Estimated Project Cost (YOE\$)				\$5,267,267	\$29,200,000	\$55,536,335			
	T NAME ect IDs 19340 70742	T NAMEFY17ect IDsGapital19340Capital70742aseYear2017	T NAME     FY17 Bus & Rail Preventive Maint       act IDs     Project       19340     Capital Maintenance For Bus and Rail       70742     Project       ase     Year       2017     5337       FY 15-18 Totals	T NAME       FY17 Bus & Rail Preventive Maint         act IDs       Project Description         19340       Capital Maintenance For Bus and Rail         70742       Federal Amount         ase       Year       Fund Type       Federal Amount         2017       5337       \$21,069,068         FY 15-18 Totals       \$21,069,068	T NAME       FY17 Bus & Rail Preventive Maint         ect IDs       Project Description         19340       Capital Maintenance For Bus and Rail         70742       Project Description         ase       Year         Year       Fund Type         Federal       Minimum         Local Match         2017       5337         FY 15-18 Totals       \$21,069,068         \$5,267,267	T NAME       FY17 Bus & Rail Preventive Maint         Project Description       Project Description         19340       Capital Maintenance For Bus and Rail         70742       Project Description         ase       Year       Fund Type         Year       Fund Type       Federal Amount         Local Match       Amount         2017       5337         FY 15-18 Totals       \$21,069,068         \$5,267,267       \$29,200,000         FY 15-18 Totals       \$21,069,068			

LEAD /	AGENCY	TriM	et							
PROJEC	CT NAME	FY17	FY17 Bus & Rail Preventive Maint (5307)							
Proje	ect IDs		Projec	ct Description			Project Type			
ODOT KEY	19333	Capital	Maintenance For Bus And Rai	l			Transit			
MTIP ID	70736									
RTP ID		-								
Ph	nase	Year	Fund Type	Federal Amount	Minimum Local Match	Other Amount	Total Amount			
Transit		2017	5307	\$38,870,812	\$9,717,703	\$0	\$48,588,515			
			FY 15-18 Totals	\$38,870,812	\$9,717,703	\$0	\$48,588,515			
		E	stimated Project Cost (YOE\$)	\$38,870,812	\$9,717,703	\$0	\$48,588,515			

LEAD A	AGENCY	TriM	et							
PROJEC	CT NAME	FY18	FY18 Bus & Rail Preventive Maint							
Proje	ect IDs		Projec	t Description			Project Type			
ODOT KEY	19341	Capita	l Maintenance For Bus and Rail				Transit			
MTIP ID	70743	-								
RTP ID										
Ph	lase	Year	Fund Type	Federal	Minimum	Other	Total Amount			
				Amount	Local Match	Amount				
Transit		2018	5337	\$25,887,564	\$6,471,891	\$29,200,000	\$61,559,455			
			FY 15-18 Totals	\$25,887,564	\$6,471,891	\$29,200,000	\$61,559,455			
		E	stimated Project Cost (YOE\$)	\$25,887,564	\$6,471,891	\$29,200,000	\$61,559,455			

🛱 Metro

LEAD AGENCY		TriMe	TriMet							
PROJEC	T NAME	FY18 E	FY18 Bus & Rail Preventive Maint (5307)							
Proje	ect IDs		Projec	ct Description			Project Type			
ODOT KEY         19334         Capital Maintenance For Bus And Rail							Transit			
MTIP ID	70737									
RTP ID										
Ph	lase	Year	Fund Type	Federal Amount	Minimum Local Match	Other Amount	Total Amount			
Transit		2018	5307 (FF91 - 80/20)	\$38,757,589	\$9,689,397	\$0	\$48,446,986			
FY 15-18 Totals				\$38,757,589	\$9,689,397	\$0	\$48,446,986			
		Es	stimated Project Cost (YOE\$)	\$38,757,589	\$9,689,397	\$0	\$48,446,986			

LEAD	AGENCY	TriM	et							
PROJEC	CT NAME	FY18	FY18 TriMet Prevent Maint (Tod Fund Exchange)							
Proje	ect IDs		Projec	t Description			Project Type			
ODOT KEY	21126	Enable	s the annual Transit Oriented D	evelopment (T	OD) fund excha	nge to occur	Transit			
MTIP ID	71020	per								
RTP ID										
Pł	nase	Year	Fund Type	Federal Amount	Minimum Local Match	Other Amount	Total Amount			
Other		2018	STP - Urban	\$3,105,713	\$355,463	\$0	\$3,461,176			
			FY 15-18 Totals	\$3,105,713	\$355,463	\$0	\$3,461,176			
		E	stimated Project Cost (YOE\$)	\$3,105,713	\$355,463	\$0	\$3,461,176			

LEAD	AGENCY	TriM	TriMet							
PROJEC	CT NAME	High	High Capacity Transit Bond - 2016							
Proje	ect IDs		Projec	ct Description			Project Type			
ODOT KEY	19351	Fundin	g for development and constru	uction of the reg	gion's high capa	city transit	Transit			
MTIP ID	70715	system.								
RTP ID										
Pł	nase	Year	Fund Type	Federal	Minimum	Other	Total Amount			
				Amount	Local Match	Amount				
Other		2016	CMAQ	\$11,000,000	\$1,258,999	\$0	\$12,258,999			
Other		2016	STP - Urban	\$5,000,000	\$572,272	\$0	\$5,572,272			
FY 15-18 Totals				\$16,000,000	\$1,831,271	\$0	\$17,831,271			
		E	stimated Project Cost (YOE\$)	\$16,000,000	\$1,831,271	\$0	\$17,831,271			



LEAD	LEAD AGENCY		TriMet							
PROJE	CT NAME	High Cap	High Capacity Transit Bond - 2017							
Proj	ect IDs		Projec	ct Description			Project Type			
ODOT KEY	19352	Funding fo	or the regions long term cor	nmitment to pa	y for developm	ent of the	Transit			
MTIP ID	70796	high capac	ity transit (HCT) system.							
RTP ID										
PI	hase	Year	Fund Type	Federal	Minimum	Other	Total Amount			
				Amount	Local Match	Amount				
Other		2017	STP - Urban	\$5,000,000	\$572,272	\$0	\$5,572,272			
Other		2017	CMAQ	\$11,000,000	\$1,258,999	\$0	\$12,258,999			
FY 15-18 Totals				\$16,000,000	\$1,831,271	\$0	\$17,831,271			
		Estir	nated Project Cost (YOE\$)	\$16,000,000	\$1,831,271	\$0	\$17,831,271			

LEAD	AGENCY	TriMe	TriMet							
PROJEC	CT NAME	High C	High Capacity Transit Bond - 2018							
Project IDs			Projec	ct Description			Project Type			
ODOT KEY	19353		g for the region's long term	n commitment t	o pay for develo	opment of the	Transit			
MTIP ID	70797	high cap	bacity transit (HCT) system.							
RTP ID										
Pł	nase	Year	Fund Type	Federal Amount	Minimum Local Match	Other Amount	Total Amount			
Other		2018	STP - Urban	\$5,000,000	\$572,272	\$0	\$5,572,272			
Other		2018	CMAQ - URBAN	\$11,000,000	\$1,258,999	\$0	\$12,258,999			
FY 15-18 Totals				\$16,000,000	\$1,831,271	\$0	\$17,831,271			
		E	stimated Project Cost (YOE\$)	\$16,000,000	\$1,831,271	\$0	\$17,831,271			

LEAD /	AGENCY	TriM	et							
PROJEC	CT NAME	Low o	Low or No-Emission (Lo-No) Bus Program - FY 16							
Proje	ect IDs		Projec	t Description			Project Type			
ODOT KEY	ODOT KEY 20578 Purchase zero emission battery elec						Transit			
MTIP ID	70868	1								
RTP ID										
Ph	nase	Year	Fund Type	Federal	Minimum	Other	Total Amount			
				Amount	Local Match	Amount				
Transit		2017	5339 (c)	\$3,405,750	\$601,015	\$0	\$4,006,765			
Transit		2017	OTHER	\$0	\$0	\$3,258,235	\$3,258,235			
FY 15-18 Totals			\$3,405,750	\$601,015	\$3,258,235	\$7,265,000				
		E	stimated Project Cost (YOE\$)	\$3,405,750	\$601,015	\$3,258,235	\$7,265,000			



IENCY	TriMe	et							
NAME	North	North Hillsboro Job Connector Shuttle 2016							
: IDs		Projec	t Description			Project Type			
19710				•	0.	Transit			
70849									
ie -	Year	Fund Type	Federal Amount	Minimum Local Match	Other Amount	Total Amount			
	2017	5307 (50/50)	\$350,000	\$350,000	\$0	\$700,000			
FY 15-18 Totals				\$350,000	\$0	\$700,000			
Estimated Project Cost (YOE\$				\$350,000	\$0	\$700,000			
	IDs <b>19710</b> 70849	IDs 19710 Add K1 70849 Control Contr	IDs         Project           19710         Add K19710 North Hillsboro Job Conn           70849         each from K18039 and K19332 per Me           8         Year           9         Year           2017         5307 (50/50)	IDs     Project Description       19710     Add K19710 North Hillsboro Job Connector Shuttle 24 each from K18039 and K19332 per Metro resolution 1 K18309.       e     Year       Fund Type     Federal Amount       2017     5307 (50/50)     \$350,000       FY 15-18 Totals	IDs       Project Description         19710       Add K19710 North Hillsboro Job Connector Shuttle 2016 by transferre each from K18039 and K19332 per Metro resolution 14-4665. Correct K18309.         70849       Year       Fund Type       Federal Amount       Minimum Local Match         2017       5307 (50/50)       \$350,000       \$350,000         FY 15-18 Totals	IDs       Project Description         19710       Add K19710 North Hillsboro Job Connector Shuttle 2016 by transferring \$350000 each from K18039 and K19332 per Metro resolution 14-4665. Correct rounding on K18309.         70849       Year         Year       Fund Type         Federal Amount       Minimum Local Match         2017       5307 (50/50)         \$350,000       \$350,000         \$350,000       \$350,000			

LEAD /	AGENCY	TriM	et					
PROJEC	CT NAME	North	Hillsboro Job Connector Shut	tle 2017				
Proje	ect IDs		Projec	t Description			Project Type	
ODOT KEY 19711 Implement a new job connector shuttle service north a						•	Transit	
MTIP ID	70856		ting low and middle wage work ial District					
RTP ID								
Ph	nase	Year	Fund Type	Federal Amount	Minimum Local Match	Other Amount	Total Amount	
Other		2017	5307 (50/50)	\$175,000	\$175,000	\$0	\$350,000	
			FY 15-18 Totals	\$175,000	\$175,000	\$0	\$350,000	
		E	stimated Project Cost (YOE\$)	\$175,000	\$175,000	\$0	\$350,000	

LEAD	LEAD AGENCY		et							
PROJE	CT NAME	Open	Open Trip Planner (OTP) Project - FY16							
Proj	ect IDs		Projec	t Description			Project Type			
ODOT KEY	20665	Comple	ete open platform for the integ	ration of transit	and shared-us	e mobility	Other			
MTIP ID	70869	options								
RTP ID										
Pł	nase	Year	Fund Type	Federal	Minimum	Other	Total Amount			
				Amount	Local Match	Amount				
Transit		2017	5312 (80%)	\$678,000	\$169,500	\$0	\$847,500			
Transit		2017	OTHER	\$0	\$0	\$114,500	\$114,500			
FY 15-18 Totals				\$678,000	\$169,500	\$114,500	\$962,000			
		E	stimated Project Cost (YOE\$)	\$678,000	\$169,500	\$114,500	\$962,000			



LEAD A	AGENCY	TriM	TriMet							
PROJEC	T NAME	Portland to Milwaukie Light Rail (FY15)								
Proje	ect IDs		Proje	ct Description			Project Type			
ODOT KEY	18055	Capital	Project				Transit			
MTIP ID	70521	+								
RTP ID		-								
Ph	ase	Year	Fund Type	Federal Amount	Minimum Local Match	Other Amount	Total Amount			
Other		2015	5309 (50/50)	\$100,000,000	100,000,000	\$0	\$200,000,000			
FY 15-18 Totals				\$100,000,000	100,000,000	\$0	\$200,000,000			
		E	stimated Project Cost (YOE\$)	\$100,000,000	100,000,000	\$0	\$200,000,000			

LEAD /	LEAD AGENCY TriMet								
PROJEC	CT NAME	Portland to Milwaukie Light Rail (FY16)							
Proje	ect IDs		Proje	ct Description			Project Type		
ODOT KEY	19348	19348 Capital Project							
MTIP ID	70750	-							
RTP ID									
Ph	nase	Year	Fund Type	Federal Amount	Minimum Local Match	Other Amount	Total Amount		
Transit		2016	5309 (50/50)	\$115,000,000	115,000,000	\$0	\$230,000,000		
	FY 15-18 Totals \$115,000,000 \$15,000,000 \$0						\$230,000,000		
	Estimated Project Cost (YOE\$) \$115,000,000 115,000,000 \$0								

LEAD A	AGENCY	TriMe	et						
PROJEC	T NAME	Portla	Portland to Milwaukie Light Rail (FY17)						
Proje	ect IDs		Proje	ct Description			Project Type		
ODOT KEY	19349		oject extends light rail from PS				Transit		
MTIP ID	70751		lackamas County. It includes a ar buses bicycles and pedestria		idge carrying lig	ht rail			
RTP ID		1	, ,						
Ph	ase	Year	Fund Type	Federal	Minimum	Other	Total Amount		
				Amount	Local Match	Amount			
Transit		2017	5309 (50/50)	\$100,000,000	100,000,000	\$0	\$200,000,000		
FY 15-18 Totals				\$100,000,000	100,000,000	\$0	\$200,000,000		
Estimated Project Cost (YOE\$) \$100,000,000 100,000,00						\$0	\$200,000,000		



GENCY	TriMe	et							
NAME	Portla	Portland to Milwaukie Light Rail (FY18)							
t IDs		Proje	ct Description			Project Type			
19350		, .				Transit			
70752		•		idge carrying lig	ht rail				
		, ,							
se	Year	Fund Type	Federal Amount	Minimum Local Match	Other Amount	Total Amount			
	2018	5309 (50/50)	\$100,000,000	100,000,000	\$0	\$200,000,000			
FY 15-18 Totals				100,000,000	\$0	\$200,000,000			
Estimated Project Cost (YOE\$) \$100,000,000 \$0 \$0									
t	IDs 19350 70752	IDs This pro- 19350 This pro- north Cl streetca e Year 2018	IDs       Proje         19350       This project extends light rail from PS         70752       north Clackamas County. It includes a streetcar buses bicycles and pedestriates         e       Year       Fund Type         2018       5309 (50/50)         FY 15-18 Totals	IDs       Project Description         19350       This project extends light rail from PSU in downtown north Clackamas County. It includes a multi-modal br streetcar buses bicycles and pedestrians.         70752       Project Description         8       Year       Fund Type         9       Federal Amount         2018       5309 (50/50)       \$100,000,000         FY 15-18 Totals	IDs       Project Description         19350       This project extends light rail from PSU in downtown Portland to Mil north Clackamas County. It includes a multi-modal bridge carrying lig streetcar buses bicycles and pedestrians.         70752       Pederal Ninimum Local Match         2018       5309 (50/50)       \$100,000,000         FY 15-18 Totals       \$100,000,000	IDs       Project Description         19350       This project extends light rail from PSU in downtown Portland to Milwaukie and north Clackamas County. It includes a multi-modal bridge carrying light rail streetcar buses bicycles and pedestrians.         70752       Year       Fund Type       Federal Amount       Minimum Local Match       Other Amount         2018       5309 (50/50)       \$100,000,000       100,000,000       \$0         FY 15-18 Totals			

LEAD	AGENCY	TriM	TriMet							
PROJEC	CT NAME	Powe	Powell-Division Corridor Safety & Access to Transit							
Proje	ect IDs		Projec	t Description			Project Type			
ODOT KEY 18840 Improve safety active transportation				access and tran	sit operations		System/corridor			
MTIP ID	70781	+					planning			
RTP ID										
Pł	nase	Year	Fund Type	Federal	Minimum	Other	Total Amount			
				Amount	Local Match	Amount				
Preliminary	engineering	2016	State STP (M240)	\$502,488	\$57,512	\$0	\$560,000			
Constructio	n	2016	State STP (M240)	\$1,435,680	\$164,320	\$0	\$1,600,000			
FY 15-18 Totals				\$1,938,168	\$221,832	\$0	\$2,160,000			
		E	stimated Project Cost (YOE\$)	\$1,938,168	\$221,832	\$0	\$2,160,000			

LEAD	AGENCY	TriM	et							
PROJECT NAME		Rail P	Rail Preventive Maintenance (FY15)							
Proje	ect IDs		Projec	t Description			Project Type			
ODOT KEY	18041	Capital	Maintenance For Rail				Transit			
MTIP ID	70527	+								
RTP ID		-								
Pł	nase	Year	Fund Type	Federal	Minimum	Other	Total Amount			
				Amount	Local Match	Amount				
Other		2015	5337	\$18,500,000	\$4,625,000	\$0	\$23,125,000			
Other		2015	OTHER	\$0	\$0	\$29,200,000	\$29,200,000			
FY 15-18 Totals			\$18,500,000	\$4,625,000	\$29,200,000	\$52,325,000				
		E	stimated Project Cost (YOE\$)	\$18,500,000	\$4,625,000	\$29,200,000	\$52,325,000			

🛱 Metro

LEAD A	LEAD AGENCY		TriMet							
PROJEC	T NAME	TriMe	TriMet - 5310 E&D Capital STP Transfer (2015-2017)							
Proje	ect IDs		Projec	t Description			Project Type			
ODOT KEY	19558	Mobili	ty Mgmt Purchase Service & Ve	hicle Purchase			Transit			
MTIP ID	70826	-								
RTP ID		-								
Ph	lase	Year	Fund Type	Federal Amount	Minimum Local Match	Other Amount	Total Amount			
Other		2015	State STP (M240)	\$2,284,757	\$261,501	\$0	\$2,546,258			
FY 15-18 Totals				\$2,284,757	\$261,501	\$0	\$2,546,258			
Estimated Project Cost (YOE\$)				\$2,284,757	\$261,501	\$0	\$2,546,258			

LEAD A	AGENCY	TriM	et							
PROJEC	CT NAME	TriMe	TriMet Bus/Rail Transit Enhancements (FY14)							
Proje	ect IDs		Projec	t Description			Project Type			
ODOT KEY	<b>18050</b> 1% Of Sec 5307 Appropriations For Transit Amenities Improvements Such As Rea									
MTIP ID	70516	Time Si	gnage							
RTP ID										
Ph	lase	Year	Fund Type	Federal Amount	Minimum Local Match	Other Amount	Total Amount			
Other		2017	5307 (FF91 - 80/20)	\$368,320	\$92,080	\$0	\$460,400			
			FY 15-18 Totals	\$368,320	\$92,080	\$0	\$460,400			
		E	stimated Project Cost (YOE\$)	\$368,320	\$92,080	\$0	\$460,400			

LEAD A	AGENCY	TriM	et							
PROJEC	T NAME	TriMe	TriMet Bus/Rail Transit Enhancements (FY15)							
Proje	ect IDs		Projec	t Description			Project Type			
ODOT KEY	18051		Sec 5307 Appropriations For Tra	Transit						
MTIP ID	70517	Time Si	gnage							
RTP ID										
Ph	lase	Year	Fund Type	Federal	Minimum	Other	Total Amount			
				Amount	Local Match	Amount				
Other		2017	5307	\$380,000	\$95,000	\$0	\$475,000			
			FY 15-18 Totals	\$380,000	\$95,000	\$0	\$475,000			
		E	stimated Project Cost (YOE\$)	\$380,000	\$95,000	\$0	\$475,000			



LEAD AGENCY		TriMe	et							
PROJEC	T NAME	TriMe	TriMet Employer Program - 2015							
Proje	ect IDs		Projec	t Description			Project Type			
ODOT KEY 19053 TDM Strategies to manage congestion and reduce air pollution							Transportation			
MTIP ID	70703	-					System			
	70703						Management			
RTP ID							Operations			
Ph	ase	Year	Fund Type	Federal	Minimum	Other	Total Amount			
				Amount	Local Match	Amount				
Other		2015	STP - Urban	\$459,973	\$52,646	\$0	\$512,619			
FY 15-18 Totals				\$459,973	\$52,646	\$0	\$512,619			
		Es	stimated Project Cost (YOE\$)	\$459,973	\$52,646	\$0	\$512,619			

LEAD	AGENCY	TriM	et						
PROJEC	CT NAME	TriMet Employer Program 2016							
Proje	ect IDs		Projec	t Description			Project Type		
ODOT KEY	19706	TDM S	trategies to manage congestion	and reduce air	pollution		TSMO/TDM		
MTIP ID	70841								
RTP ID									
Pł	nase	Year	Fund Type	Federal Amount	Minimum Local Match	Other Amount	Total Amount		
Other		2016	STP - Urban	\$473,773	\$54,225	\$0	\$527,998		
			FY 15-18 Totals	\$473,773	\$54,225	\$0	\$527,998		
		E	stimated Project Cost (YOE\$)	\$473,773	\$54,225	\$0	\$527 <i>,</i> 998		

LEAD AGENCY		TriM	et							
PROJEC	CT NAME	TriM	TriMet Mass Transit Program (15-17)							
Proje	ect IDs		Projec	t Description			Project Type			
ODOT KEY	19912	CATEG	ORY A VEHICLE REPLACEMENT	- 5 VEHICLES			Transit			
MTIP ID	70866									
RTP ID		1								
Ph	lase	Year	Fund Type	Federal	Minimum	Other	Total Amount			
				Amount	Local Match	Amount				
Other		2017	State STP (M240)	\$2,018,924	\$231,075	\$0	\$2,249,999			
FY 15-18 Totals				\$2,018,924	\$231,075	\$0	\$2,249,999			
		E	Stimated Project Cost (YOE\$)	\$2,018,924	\$231,075	\$0	\$2,249,999			



LEAD AGENCY		TriMet							
T NAME	TriMet Preventive Maintenance (TOD Program)								
ect IDs		Projec	t Description			Project Type			
ODOT KEY 19284 Bus and rail preventive maintenance						Transit oriented			
70670	+					development			
	-								
ase	Year	Fund Type	Federal Amount	Minimum Local Match	Other Amount	Total Amount			
	2016	STP - Urban	\$3,021,148	\$345,784	\$0	\$3,366,932			
FY 15-18 Totals				\$345,784	\$0	\$3,366,932			
	E	stimated Project Cost (YOE\$)	\$3,021,148	\$345,784	\$0	\$3,366,932			
	<b>T NAME</b> ect IDs <b>19284</b> 70670	T NAME TriMe to IDs Bus an 70670 ase Year 2016	T NAME     TriMet Preventive Maintenance (TO Project IDs       19284     Bus and rail preventive maintenance.       70670     Project IDs       ase     Year       2016     STP - Urban	T NAME       TriMet Preventive Maintenance (TOD Program)         act IDs       Project Description         19284       Bus and rail preventive maintenance.         70670       Project Description         ase       Year       Fund Type         2016       STP - Urban       \$3,021,148         FY 15-18 Totals       \$3,021,148	T NAME       TriMet Preventive Maintenance (TOD Program)         ect IDs       Project Description         19284       Bus and rail preventive maintenance.         70670       Project Description         ase       Year         Year       Fund Type         Federal       Minimum         Local Match         2016       STP - Urban         \$3,021,148       \$345,784         FY 15-18 Totals       \$3,021,148	T NAME       TriMet Preventive Maintenance (TOD Program)         Project Description       Project Description         19284       Bus and rail preventive maintenance.         70670       Project Description         ase       Year       Fund Type         Year       Fund Type       Federal Amount         Local Match       Amount         2016       STP - Urban       \$3,021,148       \$345,784       \$0         FY 15-18 Totals         FY 15-18 Totals       \$3,021,148       \$345,784       \$0			

LEAD	AGENCY	TriM	et						
PROJEC	CT NAME	TriMet Preventive Maintenance (TOD Program)							
Proje	ect IDs		Projec	t Description			Project Type		
ODOT KEY	19285	Bus an	d rail preventive maintenance.				Transit oriented		
MTIP ID	70670	-					development		
RTP ID		1							
Pł	nase	Year	Fund Type	Federal Amount	Minimum Local Match	Other Amount	Total Amount		
Other		2017	STP - Urban	\$3,063,139	\$350,590	\$0	\$3,413,729		
			FY 15-18 Totals	\$3,063,139	\$350,590	\$0	\$3,413,729		
		E	stimated Project Cost (YOE\$)	\$3,063,139	\$350,590	\$0	\$3,413,729		

LEAD AGENCY		TriMe	et							
PROJEC	CT NAME	TriMe	TriMet Preventive Maintenance (TOD Program)							
Proje	ect IDs		Projec	t Description			Project Type			
ODOT KEY	19286	Bus and	d rail preventive maintenance.				Transit oriented			
MTIP ID	70670						development			
RTP ID		-								
Ph	nase	Year	Fund Type	Federal	Minimum	Other	Total Amount			
				Amount	Local Match	Amount				
Other		2018	STP - Urban	\$3,105,713	\$355,463	\$0	\$3,461,176			
			FY 15-18 Totals	\$3,105,713	\$355,463	\$0	\$3,461,176			
		E	stimated Project Cost (YOE\$)	\$3,105,713	\$355,463	\$0	\$3,461,176			



LEAD AGENCY		TriM	TriMet							
PROJEC	PROJECT NAME		TriMet Regional Travel Options Program (2017)							
Proje	ect IDs		Projec	t Description			Project Type			
ODOT KEY	21122	21122 The Regional Travel Options (RTO) program implements					Other			
MTIP ID	71021									
RTP ID										
Ph	lase	Year	Fund Type	Federal Amount	Minimum Local Match	Other Amount	Total Amount			
Other		2017	STP - Urban	\$487,986	\$55,852	\$0	\$543,838			
FY 15-18 Totals			\$487,986	\$55,852	\$0	\$543,838				
		E	stimated Project Cost (YOE\$)	\$487,986	\$55,852	\$0	\$543,838			

LEAD	AGENCY	TriM	et							
PROJEC	CT NAME	TriMe	TriMet-5310 E&D Transit Capital (17-19)							
Project IDs			Projec	t Description			Project Type			
ODOT KEY	21106	Vehicle	e Purchase and contracted serv		Transit					
MTIP ID	71027	1								
RTP ID										
Pł	nase	Year	Fund Type	Federal Amount	Minimum Local Match	Other Amount	Total Amount			
Other		2017	STBG - STATE	\$3,201,779	\$366,458	\$0	\$3,568,237			
			FY 15-18 Totals	\$3,201,779	\$366,458	\$0	\$3,568,237			
		E	stimated Project Cost (YOE\$)	\$3,201,779	\$366,458	\$0	\$3,568,237			

LEAD /	AGENCY	Tuala	Tualatin Hills PRD							
PROJEC	CT NAME	Beave	Beaverton Creek Trail: Westside Trail - SW Hocken Ave							
Proje	ect IDs		Project	t Description			Project Type			
ODOT KEY	19357		pject will design and construct a	Trail						
MTIP ID	70689		Met light rail corridor between the Westside Regional Trail and SW Hocken enue in Beaverton.							
RTP ID	10811									
Ph	nase	Year	Fund Type	Federal	Minimum	Other	Total Amount			
				Amount	Local Match	Amount				
Planning		2016	STP - Urban	\$800,000	\$91,564	\$0	\$891,564			
FY 15-18 Totals				\$800,000	\$91,564	\$0	\$891,564			
		E	stimated Project Cost (YOE\$)	\$800,000	\$91,564	\$0	\$891,564			



LEAD A	AGENCY	Tuala	atin Hills PRD							
PROJECT NAME		West	Westside Trail: Rock Creek Trail - Bronson Creek Trail							
Proje	ect IDs		Projec	t Description			Project Type			
ODOT KEY	17273		oposed project is to design and	construct a ten	-foot wide pav	ed multiple-	Trail			
MTIP ID	70010	use tra	11.							
RTP ID	10813									
Ph	ase	Year	Fund Type	Federal	Minimum	Other	Total Amount			
				Amount	Local Match	Amount				
Constructio	n	2015	TAP Metro	\$1,597,491	\$182,840	\$0	\$1,780,331			
FY 15-18 Totals \$1,597,49				\$1,597,491	\$182,840	\$0	\$1,780,331			
			Prior Years' Totals	\$801,847	\$91,776	\$0	\$893,623			
		E	stimated Project Cost (YOE\$)	\$2,399,338	\$274,616	\$0	\$2,673,954			

LEAD /	AGENCY	Was	nington County							
PROJEC	CT NAME	Basa	Basalt Creek Ext: Grahams Ferry Rd - Boones Ferry Rd.							
Proje	ect IDs		Projec	t Description			Project Type			
ODOT KEY	19358	Extend	l the new east-west arterial from	m Grahams Feri	ry Road to Boor	es Ferry	Roadway and			
MTIP ID	70789	Road a	nd provide access between I-5 a	and the Basalt C	Creek industrial	area.	bridge			
RTP ID										
Ph	iase	Year	Fund Type	Federal Amount	Minimum Local Match	Other Amount	Total Amount			
Preliminary	engineering	2016	STP - Urban	\$2,132,000	\$244,017	\$0	\$2,376,017			
FY 15-18 Totals				\$2,132,000	\$244,017	\$0	\$2,376,017			
		E	stimated Project Cost (YOE\$)	\$2,132,000	\$244,017	\$0	\$2,376,017			

LEAD AGENCY		Wash	nington County							
PROJECT NAME		Beef	Beef Bend Culvert Replacement							
Proje	ect IDs		Projec	t Description			Project Type			
ODOT KEY	19749	Replac	e culvert repair embankment a	nd repave dama	aged area		Other			
MTIP ID	70848									
RTP ID										
Ph	nase	Year	Fund Type	Federal	Minimum	Other	Total Amount			
				Amount	Local Match	Amount				
Preliminary	engineering	2016	Emergency Relief	\$227,017	\$25,983	\$0	\$253,000			
Purchase rig	ght of way	2017	Emergency Relief	\$12,562	\$1,438	\$0	\$14,000			
Constructio	n	2017	Emergency Relief	\$1,094,706	\$125,294	\$0	\$1,220,000			
FY 15-18 Totals				\$1,334,285	\$152,715	\$0	\$1,487,000			
		E	stimated Project Cost (YOE\$)	\$1,334,285	\$152,715	\$0	\$1,487,000			



LEAD AGENCY		Wash	Washington County						
PROJEC	CT NAME	Corne	Cornell Rd/Cornelius Pass Rd Adaptive System						
Proje	ect IDs		Projec	t Description			Project Type		
ODOT KEY	18317	Design	expansion of adaptive traffic s	ignal system; ad	ld bicycle detec	tion	Transportation		
MTIP ID	70654	-		System Management					
RTP ID									
Pł	nase	Year	Fund Type	Federal	Minimum	Other	Total Amount		
				Amount	Local Match	Amount			
Preliminary	engineering	2015	OTHER	\$0	\$0	\$111,445	\$111,445		
Constructio	n	2015	OTHER	\$0	\$0	\$334,336	\$334,336		
			FY 15-18 Totals	\$0	\$0	\$445,781	\$445,781		
		E	stimated Project Cost (YOE\$)	\$0	\$0	\$445,781	\$445,781		

LEAD AGENCY		Wasł	nington County						
PROJEC	CT NAME	NW Brookwood Pkwy: NW Meek Rd - NW Shute Rd							
Proje	ect IDs		Projec	t Description			Project Type		
ODOT KEY	19466		Widen roadway to 7 lanes with bike lanes and sidewalks. Close off Meek Rd						
MTIP ID	70813	access	to Brookwood				bridge		
RTP ID									
Ph	Phase Year Fund Type				Minimum Local Match	Other Amount	Total Amount		
Preliminary	engineering	2015	JTA	\$0	\$0	\$1,148,000	\$1,148,000		
Preliminary	engineering	2015	OTHER	\$0	\$0	\$252,000	\$252,000		
Constructio	n	2015	OTHER	\$0	\$0	\$1,388,000	\$1,388,000		
Constructio	n	2015	JTA	\$0	\$0	\$8,212,000	\$8,212,000		
Purchase rig	ght of way	2016	OTHER	\$0	\$0	\$360,000	\$360,000		
Purchase rig	ght of way	2016	JTA	\$0	\$0	\$1,640,000	\$1,640,000		
			FY 15-18 Totals	\$0	\$0	\$13,000,000	\$13,000,000		
		E	stimated Project Cost (YOE\$)	\$0	\$0	\$13,000,000	\$13,000,000		

LEAD AGENCY		Wash	nington County						
PROJECT NAME		SW O	SW Oleson Road: Fanno Creek Bridge						
Proje	ect IDs		Projec	t Description			Project Type		
ODOT KEY	17414	Bridge	Replacement (BR #671201) and	d project develo	pment for road	l realignment	Roadway and		
MTIP ID	70417	-					bridge		
RTP ID									
Ph	nase	Year	Fund Type	Federal	Minimum	Other	Total Amount		
				Amount	Local Match	Amount			
Constructio	n	2015	HBRR -85% ON/OFF	\$2,692,007	\$308,112	\$0	\$3,000,119		
Constructio	n	2015	НРР	\$538,380	\$61,620	\$0	\$600,000		
	FY 15-18 Totals \$3,230,387 \$369,732 \$0								
			Prior Years' Totals	\$1,674,770	\$191,684	\$315,000	\$2,181,454		
	Estimated Project Cost (YOE\$) \$4,905,157 \$561,416 \$315,000						\$5,781,573		



LEAD AGENCY		Wash	Washington County							
PROJECT NAME		Tuala	Tualatin - Sherwood Rd OR99W - Teton Ave							
Proje	ect IDs		Projec	t Description			Project Type			
ODOT KEY	17461	Upgrad	le traffic signal systems and ins	tall video detec	tion system.		Transportation			
MTIP ID	70412	-					System			
	70412						Management			
RTP ID							Operations			
Ph	nase	Year	Fund Type	Federal	Minimum	Other	Total Amount			
				Amount	Local Match	Amount				
Other		2015	STP - Urban	\$224,325	\$25,675	\$0	\$250,000			
Constructio	n	2015	STP - Urban	\$911,795	\$104,359	\$0	\$1,016,154			
Constructio	n	2015	OTHER	\$0	\$0	\$233,846	\$233,846			
			FY 15-18 Totals	\$1,136,120	\$130,034	\$233,846	\$1,500,000			
	Prior Years' Totals				\$61,620	\$0	\$600,000			
	Estimated Project Cost (YOE\$) \$1,674,500 \$191,654 \$233,846						\$2,100,000			

LEAD AGENCY		Wasl	Washington County						
PROJEC	CT NAME	Washington County Arterial Pedestrian Crossings							
Proje	ect IDs		Projec	t Description			Project Type		
ODOT KEY	19359	-	oject will look at specific roadw			•	Pedestrian		
MTIP ID	70691		w designated arterial crossings along Walker Road Baseline Road Cornell Road 5th and 170th Avenues.						
RTP ID	10851								
Ph	nase	Year	Fund Type	Federal Amount	Minimum Local Match	Other Amount	Total Amount		
Design optio	on alternative	2016	STP - Urban	\$636,000	\$72,793	\$0	\$708,793		
			FY 15-18 Totals	\$636,000	\$72,793	\$0	\$708,793		
		E	stimated Project Cost (YOE\$)	\$636,000	\$72,793	\$0	\$708,793		

LEAD AGENCY		Wilso	Wilsonville						
PROJEC	CT NAME	French Prairie Bridge: Boones Ferry Rd - Butteville Rd							
Proje	ect IDs		Projec	t Description			Project Type		
ODOT KEY	17264		ng and project development wo	• •					
MTIP ID	70001	bicycle,	cycle/pedestrian/emergency vehicle only bridge crossing the Willamette River.						
RTP ID	10133								
Ph	lase	Year	Fund Type	Federal	Minimum	Other	Total Amount		
				Amount	Local Match	Amount			
Design optio	on alternative	2015	STP - Urban	\$1,250,000	\$143,068	\$0	\$1,393,068		
			FY 15-18 Totals	\$1,250,000	\$143,068	\$0	\$1,393,068		
	Estimated Project Cost (YOE\$)				\$143,068	\$0	\$1,393,068		



LEAD AGENCY		Wilso	Wilsonville						
PROJEC	CT NAME	Kinsm	Kinsman Road: SW Boeckman to SW Barbur						
Proje	ect IDs		Projec	ct Description			Project Type		
ODOT KEY	14429		oject would extend Kinsman R	oad from Barbe	r Street on the s	south to	Roadway and		
MTIP ID	70093	Boeckm	an Road on the north.				bridge		
RTP ID		-							
Pł	nase	Year	Fund Type	Federal	Minimum	Other	Total Amount		
				Amount	Local Match	Amount			
Purchase rig	ght of way	2015	OTHER	\$0	\$0	\$816,000	\$816,000		
Constructio	n	2016	State STP (M240)	\$2,230,000	\$255,233	\$0	\$2,485,233		
Constructio	n	2016	OTHER	\$8,671,667	\$0	\$0	\$8,671,667		
			FY 15-18 Totals	\$10,901,667	\$255,233	\$816,000	\$11,972,900		
			Prior Years' Totals	\$1,400,000	\$160,236	\$455	\$1,560,691		
		E	stimated Project Cost (YOE\$)	\$12,301,667	\$415,469	\$816,455	\$13,533,591		

LEAD AGENCY		Wilso	onville							
PROJEC	CT NAME	Tooze	Tooze Rd: 110th Ave - Grahams Ferry Rd (Wilsonville)							
Proje	ect IDs		Projec	t Description			Project Type			
ODOT KEY	17212	Improv	ements to a portion of Tooze F	Road			Roadway and			
MTIP ID	70112						bridge			
RTP ID										
Ph	nase	Year	Fund Type	Federal Amount	Minimum Local Match	Other Amount	Total Amount			
Constructio	n	2017	OTHER	\$0	\$0	\$5,944,840	\$5,944,840			
			FY 15-18 Totals	\$0	\$0	\$5,944,840	\$5,944,840			
	Prior Years' Totals         \$799,863         \$0         \$492,960									
	Estimated Project Cost (YOE\$)         \$799,863         \$0         \$6,437,800									

LEAD AGENCY		Wilso	onville						
PROJEC	CT NAME	Wilso	Wilsonville Mass Transit Program (15-17)						
Proje	ect IDs		Projec	t Description			Project Type		
ODOT KEY	19911	CATEG	ORY A VEHICLE REPLACEMENT	- 1 VEHICLE			Transit		
MTIP ID	70865								
RTP ID									
Ph	lase	Year	Fund Type	Federal Amount	Minimum Local Match	Other Amount	Total Amount		
Other		2017	State STP (M240)	\$381,353	\$43,648	\$0	\$425,001		
			FY 15-18 Totals	\$381,353	\$43,648	\$0	\$425,001		
		E	stimated Project Cost (YOE\$)	\$381,353	\$43,648	\$0	\$425,001		