

Amended as of May 31, 2018

oregonmetro.gov

Metro 600 NE Grand Ave. Portland, OR 97232-2736 503-797-1700 As the metropolitan planning organization for the Portland region, Metro is required to prepare the MTIP, documenting funded projects scheduled for the next four years.

The MTIP is incorporated without change into the <u>State Transportation Improvement Program</u>, Oregon's statewide four-year transportation capital improvement program. Like the MTIP, Oregon's STIP covers a four-year construction period, and is updated every two to three years.

The MTIP (and STIP) are "living" documents, subject to updates through an amendment process. The project programming tables in this report have been updated to include the MTIP amendments approved and processed prior to the date of this report. The adopted version of the 2018-21 MTIP can be found in its entirety here: 2018-21 MTIP

#### MTIP Content and Timeline

The 2018-21 MTIP represents an overall capital expenditure program for the regional transportation system in a four-year timeframe. The transportation investments identified in the MTIP serves as a snapshot of the transportation expenditures for the Portland urbanized area during the four-year period beginning October 1, 2017 and ending September 30, 2021 (federal fiscal years 2018 through 2021). Context within the MTIP includes: the amount and type of federal funding being allocated to a specific transportation project, the amount of local dollars provided as match, and how much is estimated to be spent in each year. All transportation investments (i.e. projects) in the MTIP must address federally funded highway, public transit, and state or locally funded projects which have measurable affects to the region's air quality. The most detailed information is required for federally funded projects. For federal projects, the MTIP must:

- describe the projects sufficiently to determine their air quality effects;
- identify the type of federal funding that will be used, and the amount of local matching funds;
- schedule the anticipated year in which money will be committed to a particular project; and specify the phases of work to be supported by identified funds (e.g., construction, right-ofway acquisition or design);
- include total project cost; and
- show prior allocations.

#### **MTIP Programming**

Programming of funds refers to the assignment of transportation investments by phase (planning, project development, preliminary engineering, final design, right-of-way and construction) to the types of federal funds and expected years of expenditure. Metro works in cooperation with all of the region's local agencies, the regional transportation agencies, and ODOT to incorporate all the federally funded and regionally significant projects into the MTIP. Metro staff coordinates with sponsoring agencies to determine the expected timing of project phases and seeks to schedule expected revenue to planned work phases in each year of the program. The goal is to assure that all regionally funded projects are able to advance in a timely, logical fashion. Typically, this involves transportation funding being split into different fiscal years with preliminary engineering in year one, right-of-way acquisition in year two and construction in year three. It is very rare that a project can execute more than one phase of work in a single year.

#### **MTIP Amendments**

#### **Background: The Need for MTIP Amendments**

23 CFR 450.324 identifies MTIP requirements when the MTIP updated. In between MTIP Updates, US DOT authorizes modifications to the MTIP that do not result or contribute to increases mobile emissions and negatively regional air conformity, or negatively impact the fiscal constraint to the degree that the MTIP fiscal constraint finding would be invalidated. From initial federal award/allocation through programming and fund obligation to implementation and final project delivery, the federal transportation process could be described as living and ever changing. 23 CFR 450.326 acknowledges that periodic project modifications in scope, funding, work elements, etc.

will need to occur and modifications to projects programmed in the MTIP via amendments will have to be completed.

Projects programmed in the MTIP are to be maintained as accurately as currently approved. Therefore, if a required change to a project emerges during project development, or other implementation phases, the project in the MTIP also needs to be amended to reflect the change. However, USDOT has placed limits on the degree and types of changes allowed through an MTIP amendment process. Generally, the MTIP amendment process is governed under the following basic rules for project changes:

- Any and all changes must result in the project still being consistent with the original approved project in the RTP.
- The changes result in a project that still supports the goals and strategies of the RTP.
- The impact of the changes does not negatively result in higher emissions or negatively impact air conformity.
- The changes do not negatively impact the fiscal constraint finding for the RTP and/or MTIP.
- The changes will be made in a transparent and open process allowing necessary public review/and comment for major and significant project changes that are allowed through an MTIP amendment.
- The changes are necessary to ensure the MTIP and the draft environmental document match.

#### **Objectives of the MTIP Amendment Process**

Developing, implementing, and managing MTIP amendments must adhere to the above basic rules and meet seven key objectives. The objectives are:

- 1. Ensure that federal requirements are properly met for use of available federal funds, including the requirement that projects using federal funds, and all projects of regional significance are included in the TIP and that the projects are consistent with the financially constrained element of the RTP.
- 2. Ensure regional consideration of proposed amendments having an impact on the priority for use of limited available resources or having an effect on other parts of the transportation system, other modes of transportation or other jurisdictions.
- 3. Ensure that the responsibilities for project management and cost control remain with the agency sponsoring the project.
- 4. Authorize routine amendments to the MTIP to proceed expeditiously to avoid unnecessary delays and committee activity.
- 5. Provide for dealing with emergency situations.
- 6. Ensure projects are progressing to fully obligate annual funding in order to avoid a lapse of funds.
- 7. The changes required through the amendment do not violate any of the six core amendment rules stated on the previous page.

## Frequently Used Terms in the MTIP Programming Table

r	<del>,</del>
ODOT Key	This is a unique identification number assigned to a program or a project
	by the ODOT to organize all transportation projects within the State
NAMES AND	Transportation Improvement Program (STIP).
MTIP ID	This is a unique identification number assigned to a program or project by
	the MPO (Metro) to organize all transportation projects within the
DTD ID	Metropolitan Transportation Improvement Program (MTIP).
RTP ID	This is a unique identification number assigned to a program or project by
	the MPO (Metro) to organize all transportation projects within the long range Regional Transportation Plan.
Project Type	This is the primary mode for the project.
Lead Agency	The agency that is contractually responsible for managing and delivering
Phase	the project.  The type of work being completed on the project with funds programmed
Phase	for the fiscal year identified. Includes:
	<b>Planning:</b> activities associated with preparing for projects for
	implementation, from broad systems planning to project development
	activities.
	Preliminary engineering: work to create construction and
	environmental documents.
	<b>Right of way:</b> activities associated with investigating needs for use of land
	for the construction or operation of a project.
	<b>Construction:</b> activities associated with the physical construction of a
	project.
	<b>Other:</b> Activities for programs or projects not defined by one of the other
**	phase activities defined above.
Year	The programming year is the federal fiscal year funds are expected to be
	available for the project. The federal fiscal year begins October 1st of the year prior to the identified year (FFY 2018 is October 1, 2017 through
	September 30, 2018).
Fund Type	Description of the federal, state or local funds assigned to a project phase
Federal	Federal funding authority made available to a project to reimburse eligible
Amount	project related expenses.
Minimum	Funding required to be provided by the lead agency to qualify for the
Local Match	federal funding authority programmed to the project.
Other	Additional funding from non-federal sources identified as available to the
Amount	project.
<b>Total Amount</b>	The amount of funding programmed as available to the project within the
	timeframe of the 2015-2018 Metropolitan Transportation Improvement
	Program.
Estimated	This includes cost of the project spent prior to 2015 and costs that may be
Total Project	necessary to complete the project after 2018.
Cost	
YOE\$	All funds programmed in the FY15-18 MTIP are represented in year of
	expenditure (YOE) dollars.

#### List of Acronyms

**AC** Advance Construct (State Fund Type)

**ADA** Americans with Disabilities Act

**AQMA** Air Quality Maintenance Area

**ARTS** All Roads Transportation Safety

**ATMS** Advanced Traffic Management System

**CAAA** Clean Air Act Amendments of 1990 (Federal)

**CMAQ** Congestion Mitigation and Air Quality (Federal Program/Fund Type)

**CONS** Construction (Project Phase)

**DEIS** Draft Environmental Impact Statement

**DEQ** Department of Environmental Quality (State)

**DOA** Design Option Alternatives (Project Phase)

**EPA** Environmental Protection Agency

**FAST** Fixing America's Surface Transportation (Federal Authorization Bill)

**FDE** Final Design and Engineering (Project Phase)

**FEIS** Final Environmental Impact Statement

**FFO** Full Federal Oversight

FHWA Federal Highway Administration

FTA Federal Transit Administration

**HCT** High-Capacity Transit

**HOV** High-Occupancy Vehicle

**HSIP** Highway Safety Improvement Program (Federal Program/Fund Type)

**IOF** Immediate Opportunity Fund (State Fund Type)

**ISTEA** Intermodal Surface Transportation Efficiency Act of 1991 (Federal Authorization Bill)

**ITS** Intelligent Transportation System

**JPACT** Joint Policy Advisory Committee on Transportation

JTA Jobs and Transportation Act (State Program and Fund Type)

**LCDC** Land Conservation and Development Commission (State)

LOS Level of Service

**LRT** Light Rail Transit (MAX)

**MAP-21** Moving Ahead Towards Progress in the 21st Century (Federal Authorization Bill)

MAX Metropolitan Area Express (TriMet's Light Rail System)

MIS Major Investment Study

**MPO** Metropolitan Planning Organization (Metro)

**MSTIP** Major Streets Improvement Program

MTIP Metropolitan Transportation

Improvement Program

**NAAQS** National Ambient Air Quality Standards (Federal)

**NEPA** National Environmental Protection Act (Federal)

**NHFP** National Highway Freight Program (Federal Program/Fund Type)

**NHPP** National Highway Performance Program (Federal Program/Fund Type)

**NHS** National Highway System

**OAR** Oregon Administrative Rules

**ODOT** Oregon Department of Transportation (State)

**ORS** Oregon Revised Statutes (State)

**OTC** Oregon Transportation Commission (State)

**PD** Project Development (Project Phase)

**PE** Preliminary Engineering (Project Phase)

**PERC** Public Engagement Review Committee

**RFP** Regional Framework Plan (Metro)

**ROW** Right-of-Way (Project Phase)

**RTC** Regional Transportation Council (MPO for Southwest Washington)

**RTO** Regional Travel Options (Metro Program)

**RTP** Regional Transportation Plan (Metro)

**RUGGO** Regional Urban Growth Goals and Objectives (Metro)

**SIP** Oregon State (Air Quality) Implementation Plan

**SMART** South Metro Area Regional Transit (Wilsonville)

**SOV** Single-Occupancy Vehicle

**SPR** State Planning and Research (Federal Program/Fund Type)

**STBG** Surface Transportation Block Grant (Federal Program/Fund Type)

**STIP** Statewide Transportation Improvement Program

**STP** Surface Transportation Program (Federal Fund Type)

**TA** Transportation Alternatives (Federal Program/Fund Type)

**TAZ** Transportation Analysis Zones

**TCM** Transportation Control Measures

**TDM** Transportation Demand Management

**TMA** Transportation Management Area (Federal)

**TMA** Transportation Management Association (Local)

**TOD** Transit-Oriented Development **TPAC** Transportation Policy Alternatives Committee (Regional)

**TPR** Transportation Planning Rule (State)

**TRILOC** TriMet Local Funds

**TriMet** Tri-County Metropolitan Transportation District

**TSM** Transportation System Management

**TSMO** Transportation System Management and

Operations (Metro Program)

**USDOT** United States Department of

Transportation

**VMT** Vehicle Miles Traveled

 $\textbf{WSDOT} \ \textbf{Washington} \ \textbf{State} \ \textbf{Department} \ \textbf{of}$ 

Transportation

YOE Year of Expenditure (dollars)

Current Approved Project list with Approved Amendments



LEAD AGENCY Beaverton							
PROJEC	T NAME	OR21	0: SW Scholls Ferry Rd to SW F	Iall ITS			
Proje	ect IDs		Projec	t Description			Project Type
ODOT KEY	21121	Throug	Through this project the city of Beaverton will implement Adaptive Signal Control				
MTIP ID	71018	1					System
	, 1010						Management
RTP ID							Operations
Ph	iase	Year	Fund Type	Federal	Minimum	Other	Total Amount
				Amount	Local Match	Amount	
Other		2018	STP - Urban	\$310,466	\$35,534	\$0	\$346,000
Preliminary	engineering	2019	STP - Urban	\$134,595	\$15,405	\$0	\$150,000
Constructio	n	2020	STP - Urban	\$304,939	\$34,902	\$0	\$339,841
	FY 18-21 Totals				\$85,841	\$0	\$835,841
				<u> </u>			
		E	stimated Project Cost (YOE\$)	\$750,000	\$85,841	\$0	\$835,841

LEAD /	AGENCY	Clack	kamas County					
PROJEC	CT NAME	232n	232nd Drive at MP 0.3					
Proje	ect IDs		Projec	t Description			Project Type	
ODOT KEY	21221		232nd Dr in Clackamas County S		Roadway and			
MTIP ID	71038		/SE232nd Dr intersection Emerg truct and reinforce roadway	gency Relief Res	ponse to stabili	ze	bridge	
RTP ID								
Ph	nase	Year	Fund Type	Federal	Minimum	Other	Total Amount	
				Amount	Local Match	Amount		
Preliminary	engineering	2018	Emergency Relief	\$224,325	\$25,675	\$0	\$250,000	
Purchase rig	ght of way	2019	Emergency Relief	\$26,919	\$3,081	\$0	\$30,000	
Constructio	n	2020	Emergency Relief	\$264,704	\$30,297	\$0	\$295,001	
FY 18-21 Totals			\$515,948	\$59,053	\$0	\$575,001		
		E	Stimated Project Cost (YOE\$)	\$515,948	\$59,053	\$0	\$575,001	

LEAD /	AGENCY	Clack	amas County						
PROJEC	CT NAME	Clack	Clackamas County Regional Freight ITS Project						
Proje	ect IDs		Projec	t Description			Project Type		
ODOT KEY	18001	Improv	es the reliability of the regiona	I freight system	by reducing fre	eight vehicle	Roadway and		
MTIP ID	70478	delay ir	elay in known congested areas though a variety of ITS system enhancements. bridge						
RTP ID									
Ph	nase	Year	Fund Type	Federal	Minimum	Other	Total Amount		
				Amount	Local Match	Amount			
Preliminary	engineering	2018	STP - Urban	\$311,542	\$35,657	\$0	\$347,199		
Constructio	n	2020	STP - Urban	\$1,524,620	\$174,500	\$0	\$1,699,120		
			FY 18-21 Totals	\$1,836,162	\$210,157	\$0	\$2,046,319		
Prior Years' Totals				\$183,838	\$21,041	\$0	\$204,879		
		E	stimated Project Cost (YOE\$)	\$2,020,000	\$231,198	\$0	\$2,251,198		

Tuesday, June 05, 2018 Page 1 of 96

Current Approved Project list with Approved Amendments



LEAD AGENCY Clackamas County									
PROJEC	CT NAME	Jenni	Jennings Ave: OR 99E to Oatfield Rd						
Proje	ect IDs		Projec	t Description			Project Type		
ODOT KEY	19276		oject will construct curb tight si		ke lanes along J	ennings Ave	Pedestrian		
MTIP ID	70674	betwee	etween OR 99E (McLoughlin Blvd) and Oatfield Rd.						
RTP ID									
Ph	nase	Year	Fund Type	Federal	Minimum	Other	Total Amount		
				Amount	Local Match	Amount			
Purchase rig	ght of way	2019	STP - Urban	\$403,785	\$46,215	\$0	\$450,000		
Constructio	n	2020	STP - Urban	\$2,638,253	\$301,960	\$0	\$2,940,213		
			FY 18-21 Totals	\$3,042,038	\$348,175	\$0	\$3,390,213		
			Prior Years' Totals	\$583,245	\$66,755	\$0	\$650,000		
	Estimated Project Cost (YOE\$)								

LEAD A	AGENCY	Clack	amas County						
PROJEC	T NAME	Sunri	Sunrise System: Industrial Area Freight Access						
Proje	ect IDs		Projec	t Description			Project Type		
ODOT KEY	19354	The pro	oject will construct a new two-l	ane state highw	vay to provide f	reight access	Roadway and		
MTIP ID	70681		the Clackamas Industrial Area and a multiuse path connecting to the I-205 bridge ultiuse path.						
RTP ID			•						
Ph	nase	Year	Fund Type	Federal	Minimum	Other	Total Amount		
				Amount	Local Match	Amount			
Constructio	n	2018	STP - Urban	\$8,267,000	\$946,195	\$0	\$9,213,195		
			FY 18-21 Totals	\$8,267,000	\$946,195	\$0	\$9,213,195		
		<u> </u>							
	Estimated Project Cost (YOE\$)				\$946,195	\$0	\$9,213,195		

LEAD A	AGENCY	Gres	ham						
PROJEC	CT NAME	Divisi	Division Street Corridor Improvements (Gresham)						
Proje	ect IDs		Projec	t Description			Project Type		
ODOT KEY	16986	Constr	uct sidewalks and bicycle lanes	on each side of	Division Street	between	Trail		
MTIP ID	70542	Gresha	resham/Fairview Trail and NW Wallula Ave.						
RTP ID									
Ph	nase	Year	Fund Type	Federal	Minimum	Other	Total Amount		
				Amount	Local Match	Amount			
Preliminary	engineering	2018	LOCAL	\$0	\$0	\$100,000	\$100,000		
			FY 18-21 Totals	\$0	\$0	\$100,000	\$100,000		
Prior Years' Totals				\$161,514	\$18,486	\$0	\$180,000		
		E	Estimated Project Cost (YOE\$)	\$161,514	\$18,486	\$100,000	\$280,000		

Tuesday, June 05, 2018 Page 2 of 96

Current Approved Project list with Approved Amendments



LEAD A	AGENCY	Gres	ham					
PROJEC	T NAME	East I	East Metro Connections ITS					
Proje	ect IDs		Projec	t Description			Project Type	
ODOT KEY	18306	Update	e traffic signal hardware and co	mmunications:	intsall changea	ble message	Transportation	
MTIP ID	70609	sign.					System Management	
RTP ID							Operations	
Ph	Phase Year Fund Type Federal Minimum Other					Total Amount		
				Amount	Local Match	Amount		
Other		2018	OTHER - LOCAL	\$0	\$0	\$95,150	\$95,150	
Other		2018	CMAQ - State	\$67,298	\$7,703	\$0	\$75,001	
Constructio	n	2018	ACP0 - Advance CN	\$464,161	\$53,125	\$0	\$517,286	
Constructio	n	2018	OTHER	\$0	\$0	\$642,564	\$642,564	
FY 18-21 Totals \$531,459 \$60,828						\$737,714	\$1,330,001	
			Prior Years' Totals	\$318,542	\$36,459	\$0	\$355,001	
		\$737,714	\$1,685,002					

LEAD AGENCY		Gres	ham					
PROJEC	CT NAME	East I	East Multnomah County Road Connection ITS					
Proje	ect IDs		Projec	t Description			Project Type	
ODOT KEY	21195		a VMS sign along NB US126 nea			rs of the	Transportation	
MTIP ID	71015	travel t	imes along four major north/so	uth routes thro	ough Gresham.		System Management	
RTP ID							Operations	
Ph	nase	Year	Fund Type	Federal	Minimum	Other	Total Amount	
				Amount	Local Match	Amount		
Other		2018	STP - Urban	\$98,703	\$11,297	\$0	\$110,000	
Preliminary	engineering	2019	STP - Urban	\$134,595	\$15,405	\$0	\$150,000	
Constructio	n	2020	STP - Urban	\$384,044	\$43,956	\$0	\$428,000	
	FY 18-21 Totals				\$70,658	\$0	\$688,000	
				·				
		E	stimated Project Cost (YOE\$)	\$617,342	\$70,658	\$0	\$688,000	

LEAD AGENCY		Gres	nam						
PROJEC	CT NAME	NE Cl	NE Cleveland Ave.: SE Stark St - NE Burnside						
Proje	ect IDs		Projec	t Description			Project Type		
ODOT KEY	20808	Providi	ing bike lanes sidewalks curbs a	Roads and Bridges					
MTIP ID	70878								
RTP ID		1							
Pł	nase	Year	Fund Type	Federal	Minimum	Other	Total Amount		
				Amount	Local Match	Amount			
Preliminary	engineering	2019	STBG-URBAN	\$451,491	\$51,675	\$0	\$503,166		
Purchase rig	ght of way	2021	STBG-URBAN	\$376,569	\$43,100	\$0	\$419,669		
Constructio	n	2021	STBG-URBAN	\$2,313,096	\$264,744	\$687,528	\$3,265,368		
FY 18-21 Totals			\$3,141,156	\$359,519	\$687,528	\$4,188,203			
	Estimated Project Cost (YOE\$)				\$359,519	\$687,528	\$4,188,203		

Tuesday, June 05, 2018 Page 3 of 96

Current Approved Project list with Approved Amendments



LEAD /	AGENCY	Gres	nam						
PROJEC	T NAME	NE Ka	ne Drive at Kelly Creek Culver	t					
Proje	ect IDs		Projec	t Description			Project Type		
ODOT KEY	19787		Kane Dr at Kelly Creek Culvert i	•	Roadway and				
MTIP ID	70850	_	sting temporary culvert. Install new culvert storm water system and repair bridge adway. Work includes upstream restoration and downstream pond mitigation.						
RTP ID		(Emerg	mergency Rel)						
Ph	iase	Year	Fund Type	Federal	Minimum	Other	Total Amount		
				Amount	Local Match	Amount			
Other		2018	Emergency Relief	\$448,650	\$51,350	\$0	\$500,000		
Constructio	n	2018	Emergency Relief	\$3,416,021	\$390,979	\$0	\$3,807,000		
			FY 18-21 Totals	\$3,864,671	\$442,329	\$0	\$4,307,000		
Prior Years' Totals				\$1,317,237	\$150,764	\$0	\$1,468,001		
	Estimated Project Cost (YOE\$) \$5,181,908 \$593,093						\$5,775,001		

LEAD /	AGENCY	Gresh	nam						
PROJEC	CT NAME	Sandy	Sandy Blvd: NE 181st Ave to E Gresham City Limit						
Proje	ect IDs		Projec	t Description			Project Type		
ODOT KEY	19279	The pro	oject will construct multimodal	and freight acc	ess and mobilit	y facilities	Roadway and		
MTIP ID	70684	along S	ong Sandy Boulevard between 181st Avenue and east Gresham city limits. bridge						
RTP ID	10443								
Ph	nase	Year	Fund Type	Federal Amount	Minimum Local Match	Other Amount	Total Amount		
Purchase rig	ght of way	2018	STP - Urban	\$895,750	\$102,523	\$0	\$998,273		
Constructio	n	2019	STP - Urban	\$2,091,000	\$239,324	\$0	\$2,330,324		
			FY 18-21 Totals	\$2,986,750	\$341,847	\$0	\$3,328,597		
	<u> </u>		Prior Years' Totals	\$596,350	\$68,255	\$0	\$664,605		
	<u> </u>	E	stimated Project Cost (YOE\$)	\$3,583,100	\$410,102	\$0	\$3,993,202		

LEAD A	AGENCY	Нарр	oy Valley						
PROJEC	T NAME	SE 129th Avenue - Bike Lane and Sidewalk Project							
Proje	ect IDs		Projec	t Description			Project Type		
ODOT KEY	19280	The pr	oject will build a sidewalk and a	ndd bike lanes a	long SE 129th A	venue.	Roadway and		
MTIP ID	70683						bridge		
RTP ID	10081								
Ph	iase	Year	Fund Type	Federal	Minimum	Other	Total Amount		
				Amount	Local Match	Amount			
Purchase rig	ght of way	2019	TAP Metro	\$89,730	\$10,270	\$0	\$100,000		
Constructio	n	2020	STP - Urban	\$1,738,727	\$199,005	\$0	\$1,937,732		
Constructio	n	2020	OTHER	\$0	\$0	\$339,901	\$339,901		
Constructio	n	2020	TAP Metro	\$474,104	\$54,263	\$0	\$528,367		
FY 18-21			FY 18-21 Totals	\$2,302,561	\$263,538	\$339,901	\$2,906,000		
Prior Years'			Prior Years' Totals	\$803,084	\$91,917	\$0	\$895,001		
		Е	Stimated Project Cost (YOE\$)	\$3,105,645	\$355,455	\$339,901	\$3,801,001		

Tuesday, June 05, 2018 Page 4 of 96

Current Approved Project list with Approved Amendments



LEAD A	AGENCY	Hills	ooro							
PROJEC	T NAME	Oak a	Oak and Baseline: SW Adams - SE 10th at Maple to Main St							
Proje	ect IDs		Projec	t Description			Project Type			
ODOT KEY	18004		ak/Baseline road diet will enhar	•	Pedestrian					
MTIP ID	70497		es reducing vehicle speeds possi to 2 lanes (on each street) and							
RTP ID			s s to I allos (s sast st. set) allap. sg personali alla siloyete decessi							
Ph	ase	Year	Fund Type	Federal Amount	Minimum Local Match	Other Amount	Total Amount			
Planning		2018	STP - Urban	\$500,000	\$57,227	\$0	\$557,227			
FY 18-21 Totals				\$500,000	\$57,227	\$0	\$557,227			
		E	Estimated Project Cost (YOE\$)	\$500,000	\$57,227	\$0	\$557,227			

LEAD /	AGENCY	King (	King City						
PROJEC	CT NAME	OR99\	OR99W: SW Royalty Parkway - SW Durham Rd (King City)						
Proje	ect IDs		Projec	t Description			Project Type		
ODOT KEY	18807		n OR99W near King City fill sidewalk gaps to connect the City to OR99W corridor						
MTIP ID	70769		ase access to transportation im n center and enhance overall li	•	otions promote	vitality within			
RTP ID				·					
Pł	nase	Year	Fund Type	Federal	Minimum	Other	Total Amount		
				Amount	Local Match	Amount			
Purchase rig	ght of way	2018	ACP0 - Advance CN	\$10,768	\$1,232	\$0	\$12,000		
Constructio	n	2018	OTHER - LOCAL	\$0	\$0	\$107,276	\$107,276		
Constructio	n	2018	State STP (M240)	\$560,940	\$64,202	\$0	\$625,142		
			FY 18-21 Totals	\$571,708	\$65,434	\$107,276	\$744,418		
			Prior Years' Totals	\$342,130	\$39,158	\$15,313	\$396,601		
		Es	stimated Project Cost (YOE\$)	\$913,838	\$104,592	\$122,589	\$1,141,019		

LEAD A	AGENCY	Lake	Oswego						
PROJEC	T NAME	Boon	Boones Ferry Rd: Oakridge/Reese-Madrona St						
Proje	ect IDs		Projec	t Description			Project Type		
ODOT KEY	18809	Bicycle	and pedestrian improvements	Bike					
MTIP ID	70770								
RTP ID									
Ph	iase	Year	Fund Type	Federal	Minimum	Other	Total Amount		
				Amount	Local Match	Amount			
Constructio	n	2018	OTHER	\$0	\$0	\$19,690,000	\$19,690,000		
			FY 18-21 Totals	\$0	\$0	\$19,690,000	\$19,690,000		
		_	Prior Years' Totals	\$3,718,240	\$425,569	\$5,806,191	\$9,950,000		
		E	stimated Project Cost (YOE\$)	\$3,718,240	\$425,569	\$25,496,191	\$29,640,000		

Tuesday, June 05, 2018 Page 5 of 96

Current Approved Project list with Approved Amendments



LEAD A	AGENCY	Metr	0						
PROJEC	T NAME	Corri	Corridor and Systems Planning (2018)						
Proje	ect IDs		Projec	t Description			Project Type		
ODOT KEY	19295		ors and Systems Planning Progr	•	_		System/corridor		
MTIP ID	70673		rs. Emphasizes the integration of all system needs functions desire		•		planning		
RTP ID		investn	nent strategies.	•					
Ph	ase	Year	Fund Type	Federal Amount	Minimum Local Match	Other Amount	Total Amount		
Planning		2018	STP - Urban	\$522,610	\$59,815	\$0	\$582,425		
FY 18-21 Totals			FY 18-21 Totals	\$522,610	\$59,815	\$0	\$582,425		
		E	stimated Project Cost (YOE\$)	\$522,610	\$59,815	\$0	\$582,425		

LEAD A	AGENCY	Metr	0					
PROJEC	T NAME	Corri	Corridor and Systems Planning (2019)					
Proje	ect IDs		Projec	t Description			Project Type	
ODOT KEY	20887	Corrido	ors and Systems Planning Progr	am conducts pla	anning level wo	ork in	System/corridor	
MTIP ID	70871		rs. Emphasizes the integration of Il system needs functions desire		•		planning	
RTP ID		_	nent strategies.	•				
Ph	iase	Year	Fund Type	Federal	Minimum	Other	Total Amount	
				Amount	Local Match	Amount		
Planning		2019	STBG-URBAN	\$536,391	\$61,392	\$0	\$597,783	
			FY 18-21 Totals	\$536,391	\$61,392	\$0	\$597,783	
		<u>-</u>						
		E	stimated Project Cost (YOE\$)	\$536,391	\$61,392	\$0	\$597,783	

LEAD A	LEAD AGENCY		o .						
PROJEC	T NAME	Corri	Corridor and Systems Planning (2020)						
Proje	ect IDs		Projec	t Description			Project Type		
ODOT KEY	20888		ors and Systems Planning Progr	•	_		System/corridor		
MTIP ID	70871		rs. Emphasizes the integration of Il system needs functions desire		-		planning		
RTP ID		investn	nent strategies.	•					
Ph	iase	Year	Fund Type	Federal	Minimum	Other	Total Amount		
				Amount	Local Match	Amount			
Planning		2020	STBG-URBAN	\$552,539	\$63,241	\$0	\$615,780		
			FY 18-21 Totals	\$552,539	\$63,241	\$0	\$615,780		
	<u> </u>	_				<u> </u>			
	·	E	stimated Project Cost (YOE\$)	\$552,539	\$63,241	\$0	\$615,780		

Tuesday, June 05, 2018 Page 6 of 96

Current Approved Project list with Approved Amendments



LEAD A	AGENCY	Metr	0						
PROJEC	T NAME	Corri	Corridor and Systems Planning (2021)						
Proje	ect IDs		Projec	t Description			Project Type		
ODOT KEY	20889		ors and Systems Planning Progr	•	_		System/corridor		
MTIP ID	70871		rs. Emphasizes the integration of all system needs functions desire		•		planning		
RTP ID		investn	nent strategies.	•					
Ph	ase	Year	Fund Type	Federal Amount	Minimum Local Match	Other Amount	Total Amount		
Planning		2021	STBG-URBAN	\$571,070	\$65,362	\$0	\$636,432		
FY 18-21 Totals			FY 18-21 Totals	\$571,070	\$65,362	\$0	\$636,432		
		Е	stimated Project Cost (YOE\$)	\$571,070	\$65,362	\$0	\$636,432		

LEAD A	AGENCY	Metr	0						
PROJEC	T NAME	Metr	Metro Transportation Options (FFY 18-20)						
Proje	ect IDs		Projec	t Description			Project Type		
ODOT KEY	21312		mental funding from ODOT sup		292 - FY 2018 N	letro RTO	Regional travel		
MTIP ID	71055	prograi	m (from ODOT Keys 20582 2058	33 & 20584)			options		
RTP ID									
Ph	nase	Year	Fund Type	Federal	Minimum	Other	Total Amount		
				Amount	Local Match	Amount			
Other		2018	STBG - STATE	\$590,720	\$67,611	\$0	\$658,331		
FY 18-21 Totals			\$590,720	\$67,611	\$0	\$658,331			
				·					
		Е	stimated Project Cost (YOE\$)	\$590,720	\$67,611	\$0	\$658,331		

LEAD /	AGENCY	Metr	0						
PROJEC	CT NAME	Portla	Portland Metro Planning SFY19						
Proje	Project IDs		Projec	t Description			Project Type		
ODOT KEY	21271	For Me	tro annual MPO planning fund	s for federal fisc	cal year 2019 in	support of	Other		
MTIP ID	71053	UPWP a	and other planning activities th	e MPO is requir					
RTP ID									
Ph	nase	Year	Fund Type	Federal	Minimum	Other	Total Amount		
				Amount	Local Match	Amount			
Planning		2018	STP - Urban	\$1,244,481	\$142,436	\$0	\$1,386,917		
Planning		2018	Metro Planning (Z450)	\$1,841,187	\$210,732	\$0	\$2,051,919		
Planning		2018	5303	\$575,307	\$65,846	\$0	\$641,153		
FY			FY 18-21 Totals	\$3,660,975	\$419,014	\$0	\$4,079,989		
						_			
		E	stimated Project Cost (YOE\$)	\$3,660,975	\$419,014	\$0	\$4,079,989		

Tuesday, June 05, 2018 Page 7 of 96

Current Approved Project list with Approved Amendments



LEAD A	AGENCY	Metr	0						
PROJEC	CT NAME	PORT	PORTLAND METRO PLANNING SFY20						
Proje	ect IDs		Projec	t Description			Project Type		
ODOT KEY 20595 Portland Metro			nd Metro MPO planning funds f	or Federal fisca	l year 2019. Pr	ojects will be	Other		
MTIP ID	70984	selecte	d in the future through the MP	O process.					
RTP ID									
Ph	nase	Year	Fund Type	Federal	Minimum	Other	Total Amount		
				Amount	Local Match	Amount			
Planning		2019	Metro PL (5303)	\$618,917	\$70,838	\$0	\$689,755		
Planning		2019	Metro Planning (Z450)	\$1,907,827	\$218,359	\$0	\$2,126,186		
			FY 18-21 Totals	\$2,526,744	\$289,197	\$0	\$2,815,941		
						_			
		E	stimated Project Cost (YOE\$)	\$2,526,744	\$289,197	\$0	\$2,815,941		

LEAD /	AGENCY	Metr	0						
PROJEC	CT NAME	PORT	PORTLAND METRO PLANNING SFY21						
Proje	ect IDs		Projec	t Description			Project Type		
ODOT KEY	20596	Portlar	nd Metro MPO planning funds f	or Federal fisca	l year 2020. Pr	ojects will be	Other		
MTIP ID	70985	selected	d in the future through the MP	O process.					
RTP ID									
Ph	nase	Year	Fund Type	Federal Amount	Minimum Local Match	Other Amount	Total Amount		
Planning		2020	Metro PL (5303)	\$618,917	\$70,838	\$0	\$689,755		
Planning		2020	Metro Planning (Z450)	\$1,907,827	\$218,359	\$0	\$2,126,186		
			FY 18-21 Totals	\$2,526,744	\$289,197	\$0	\$2,815,941		
		E	stimated Project Cost (YOE\$)	\$2,526,744	\$289,197	\$0	\$2,815,941		

LEAD A	AGENCY	Metr	0						
PROJEC	CT NAME	PORT	PORTLAND METRO PLANNING SFY22						
Proje	ect IDs		Projec	t Description			Project Type		
ODOT KEY	20597	Portlar	nd Metro MPO planning funds f	or Federal fisca	l year 2021. Pro	jects will be	Other		
MTIP ID	70986	selecte	d in the future through the MP	O process.					
RTP ID									
Ph	nase	Year	Fund Type	Federal	Minimum	Other	Total Amount		
				Amount	Local Match	Amount			
Planning		2021	Metro PL (5303)	\$618,917	\$70,838	\$0	\$689,755		
Planning		2021	Metro Planning (Z450)	\$1,907,827	\$218,359	\$0	\$2,126,186		
			FY 18-21 Totals	\$2,526,744	\$289,197	\$0	\$2,815,941		
		Е	stimated Project Cost (YOE\$)	\$2,526,744	\$289,197	\$0	\$2,815,941		

Tuesday, June 05, 2018 Page 8 of 96

Current Approved Project list with Approved Amendments



LEAD A	AGENCY	Metr	0					
PROJEC	T NAME	Regional Freight Studies						
Proje	ect IDs		Projec	t Description			Project Type	
ODOT KEY	20897	Region	al freight and economic develo	pment planning	g projects and s	tudies.	Roadway and	
MTIP ID	70889						bridge	
RTP ID	11103							
Ph	iase	Year	Fund Type	Federal	Minimum	Other	Total Amount	
				Amount	Local Match	Amount		
Planning		2020	STBG-URBAN	\$210,000	\$24,035	\$0	\$234,035	
FY 18-2			FY 18-21 Totals	\$210,000	\$24,035	\$0	\$234,035	
		<u>'</u>						
		E	stimated Project Cost (YOE\$)	\$210,000	\$24,035	\$0	\$234,035	

LEAD A	AGENCY	Metr	0						
PROJEC	T NAME	Regio	Regional MPO Planning (2018)						
Proje	ect IDs		Projec	t Description			Project Type		
ODOT KEY	19283		PO Planning program contribut		•		System/corridor		
MTIP ID	70669	Metro	that are linked to regional polic	y making and lo	ocal planning su	pport	planning		
RTP ID	11103								
Ph	ase	Year	Fund Type	Federal	Minimum	Other	Total Amount		
				Amount	Local Match	Amount			
Planning		2018	STP - Urban	\$1,244,481	\$142,436	\$0	\$1,386,917		
FY 18-21 Totals			\$1,244,481	\$142,436	\$0	\$1,386,917			
			Estimated Project Cost (YOE\$) \$1,244,481 \$142,436 \$0			\$1,386,917			

LEAD A	AGENCY	Metr	o .				
PROJEC	T NAME	Regio	nal MPO Planning (2019)				
Proje	ect IDs		Projec	t Description			Project Type
ODOT KEY	20875		g for Metro to meet Metropoli	•	ganization man	dates	Other
MTIP ID	70872	establis	shed through the federal regula	itions.			
RTP ID							
Ph	iase	Year	Fund Type	Federal	Minimum	Other	Total Amount
				Amount	Local Match	Amount	
Planning		2019	STBG-URBAN	\$1,280,834	\$146,597	\$0	\$1,427,431
FY 18-21 Totals				\$1,280,834	\$146,597	\$0	\$1,427,431
		Е	stimated Project Cost (YOE\$)	\$1,280,834	\$146,597	\$0	\$1,427,431

Tuesday, June 05, 2018 Page 9 of 96

Current Approved Project list with Approved Amendments



LEAD A	AGENCY	Metr	0						
PROJEC	T NAME	Regio	Regional MPO Planning (2020)						
Proje	ect IDs		Projec	t Description			Project Type		
ODOT KEY	20876		g for Metro to meet Metropoli	•	ganization mar	dates	Other		
MTIP ID	70872	establis	shed through the federal regula	tions.					
RTP ID									
Ph	iase	Year	Fund Type	Federal Amount	Minimum Local Match	Other Amount	Total Amount		
Planning		2020	STBG-URBAN	\$1,319,289	\$150,999	\$0	\$1,470,288		
FY 18-21 Total				\$1,319,289	\$150,999	\$0	\$1,470,288		
			stimated Project Cost (YOE\$)	\$1,319,289	\$150,999	\$0	\$1,470,288		

LEAD A	AGENCY	Metr	0						
PROJEC	T NAME	Regio	Regional MPO Planning (2021)						
Proje	ect IDs		Projec	t Description			Project Type		
ODOT KEY 20877 Funding for Metro to meet Metropo				tan Planning Or	ganization man	dates	Other		
MTIP ID	70872	establis	shed through the federal regula	tions.					
RTP ID									
Ph	nase	Year	Fund Type	Federal	Minimum	Other	Total Amount		
				Amount	Local Match	Amount			
Planning		2021	STBG-URBAN	\$1,359,877	\$155,644	\$0	\$1,515,521		
FY 18-21 Totals			\$1,359,877	\$155,644	\$0	\$1,515,521			
		E	stimated Project Cost (YOE\$)	\$1,359,877	\$155,644	\$0	\$1,515,521		

LEAD AGENCY		Metr	0						
	CT NAME		Regional Safe Routes to Schools Program (RTO)						
Proje	ect IDs		Projec	t Description			Project Type		
ODOT KEY	20896	Grant f	funding program to support ed	ucation and end	couragement ef	forts aimed	Regional travel		
MTIP ID	70892	at helpi	ing children walk and bicycle to	school.			options		
RTP ID									
Ph	nase	Year	Fund Type	Federal	Minimum	Other	Total Amount		
				Amount	Local Match	Amount			
Other		2019	STBG-URBAN	\$1,500,000	\$171,682	\$0	\$1,671,682		
FY 18-21 Totals			\$1,500,000	\$171,682	\$0	\$1,671,682			
		<u> </u>							
		E	stimated Project Cost (YOE\$)	\$1,500,000	\$171,682	\$0	\$1,671,682		

Tuesday, June 05, 2018 Page 10 of 96

Current Approved Project list with Approved Amendments



LEAD A	AGENCY	Metr	·o				
PROJEC	T NAME	Regio	onal Travel Options (2018)				
Proje	ect IDs		Projec	t Description			Project Type
ODOT KEY	19292		egional Travel Options (RTO) pro	•	•	help	Regional travel
MTIP ID	70672	aiversii	y trip choices reduce pollution	and improve m	obility.		options
RTP ID	11054						
Ph	ase	Year	Fund Type	Federal Amount	Minimum Local Match	Other Amount	Total Amount
Other		2018	STP - Urban	\$2,370,740	\$271,342	\$0	\$2,642,082
FY 18-21 Totals			\$2,370,740	\$271,342	\$0	\$2,642,082	
			Estimated Project Cost (YOE\$) \$2,370,740 \$271,342			\$0	\$2,642,082

LEAD A	AGENCY	Metr	·O						
PROJEC	T NAME	Regio	Regional Travel Options (2019)						
Proje	ect IDs		Projec	t Description			Project Type		
ODOT KEY	20878	The Re	gional Travel Options (RTO) pro	ogram impleme	nts strategies to	help	Regional travel		
MTIP ID	70873	diversif	y trip choices reduce pollution	and improve m	obility.		options		
RTP ID									
Ph	nase	Year	Fund Type	Federal	Minimum	Other	Total Amount		
				Amount	Local Match	Amount			
Other		2019	STBG-URBAN	\$2,518,911	\$288,301	\$0	\$2,807,212		
FY 18-21 Totals			\$2,518,911	\$288,301	\$0	\$2,807,212			
						<u> </u>			
	-	E	stimated Project Cost (YOE\$)	\$2,518,911	\$288,301	\$0	\$2,807,212		

LEAD A	AGENCY	Metr	0						
PROJEC	T NAME	Regio	Regional Travel Options (2020)						
Proje	ect IDs		Projec	t Description			Project Type		
ODOT KEY	20879		gional Travel Options (RTO) pro	-	_	help	Regional travel		
MTIP ID	70873	diversif	y trip choices reduce pollution	and improve m	obility.		options		
RTP ID									
Ph	iase	Year	Fund Type	Federal	Minimum	Other	Total Amount		
				Amount	Local Match	Amount			
Other		2020	STBG-URBAN	\$2,594,667	\$296,971	\$0	\$2,891,638		
			FY 18-21 Totals	\$2,594,667	\$296,971	\$0	\$2,891,638		
	<u> </u>	E	stimated Project Cost (YOE\$)	\$2,594,667	\$296,971	\$0	\$2,891,638		

Tuesday, June 05, 2018 Page 11 of 96

Current Approved Project list with Approved Amendments



LEAD A	AGENCY	Metr	·o						
PROJEC	T NAME	Regio	Regional Travel Options (2021)						
Proje	ect IDs		Projec	t Description			Project Type		
ODOT KEY	20880		egional Travel Options (RTO) pro		_	o help	Regional travel		
MTIP ID	70873	diversif	y trip choices reduce pollution	and improve m	obility.		options		
RTP ID									
Ph	iase	Year	Fund Type	Federal Amount	Minimum Local Match	Other Amount	Total Amount		
Other		2021	STBG-URBAN	\$2,676,422	\$306,328	\$0	\$2,982,750		
FY 18-21 Totals				\$2,676,422	\$306,328	\$0	\$2,982,750		
		-							
	_	E	Stimated Project Cost (YOE\$)	\$2,676,422	\$306,328	\$0	\$2,982,750		

LEAD A	AGENCY	Metr	0						
PROJEC	T NAME	Regio	Regional Travel Options Program (2016)						
Proje	ect IDs		Projec	t Description			Project Type		
ODOT KEY	19290		gional Travel Options (RTO) pro	-	_	help	Regional travel		
MTIP ID	70672	diversif	y trip choices reduce pollution	and improve m	obility.		options		
RTP ID	11054								
Ph	ase	Year	Fund Type	Federal	Minimum	Other	Total Amount		
				Amount	Local Match	Amount			
Other		2018	STP - Urban	\$1,752,348	\$200,564	\$0	\$1,952,912		
FY 18-21 Totals			FY 18-21 Totals	\$1,752,348	\$200,564	\$0	\$1,952,912		
	<u> </u>	_				<u> </u>			
			Estimated Project Cost (YOE\$) \$1,752,348 \$200,564 \$0 \$1,95			\$1,952,912			

LEAD AGENCY		Metr	·o				Metro						
PROJEC	T NAME	Regio	Regional Travel Options Program (2017)										
Proje	ect IDs		Projec	t Description			Project Type						
ODOT KEY	19291		gional Travel Options (RTO) pro		_	help	Regional travel						
MTIP ID	70672	diversit	y trip choices reduce pollution	and improve m	obility.		options						
RTP ID	11054												
Ph	iase	Year	Fund Type	Federal	Minimum	Other	Total Amount						
				Amount	Local Match	Amount							
Other		2018	STP - Urban	\$1,769,576	\$202,536	\$0	\$1,972,112						
FY 18-21 Totals			\$1,769,576	\$202,536	\$0	\$1,972,112							
		Е	stimated Project Cost (YOE\$)	\$1,769,576	\$202,536	\$0	\$1,972,112						

Tuesday, June 05, 2018 Page 12 of 96

Current Approved Project list with Approved Amendments



LEAD A	AGENCY	Metr	0						
PROJEC	TNAME	Regio	Regional TSMO Program (2016)						
Proje	ect IDs		Projec	t Description			Project Type		
ODOT KEY	21039		ate implementation of Regional	. •		n and	Transportation		
MTIP ID	71008	manag	ement; performance data deve	lopment and tra	acking		System Management		
RTP ID							Operations		
Ph	ase	Year	Fund Type	Federal Amount	Minimum Local Match	Other Amount	Total Amount		
Other		2018	STP - Urban	\$60,000	\$6,867	\$0	\$66,867		
FY 18-21 Totals				\$60,000	\$6,867	\$0	\$66,867		
	·	E	stimated Project Cost (YOE\$)	\$60,000	\$6,867	\$0	\$66,867		

LEAD A	AGENCY	Metr	Metro						
PROJEC	T NAME	Regio	Regional TSMO Program (2017)						
Proje	ect IDs		Projec	t Description			Project Type		
ODOT KEY	21038	Facilita	ate implementation of Regional	TSMO Plan; gra	nt coordination	n and	Transportation		
MTIP ID	71010	manag	ement; performance data devel	opment and tra	acking		System Management		
RTP ID							Operations		
Ph	nase	Year	Fund Type	Federal	Minimum	Other	Total Amount		
				Amount	Local Match	Amount			
Other		2018	STP - Urban	\$65,454	\$7,492	\$0	\$72,946		
FY 18-21 Totals				\$65,454	\$7,492	\$0	\$72,946		
	-	E	stimated Project Cost (YOE\$)	\$65,454	\$7,492	\$0	\$72,946		

LEAD A	AGENCY	Metr	o .						
PROJEC	T NAME	Regio	Regional TSMO Program 2018						
Proje	ect IDs		Projec	t Description			Project Type		
ODOT KEY	21041		ate implementation of Regional			n and	Transportation		
MTIP ID	71012	manage	ement; performance data devel	lopment and tra	acking		System Management		
RTP ID							Operations		
Ph	iase	Year	Fund Type	Federal	Minimum	Other	Total Amount		
				Amount	Local Match	Amount			
Other		2018	STP - Urban	\$65,564	\$7,504	\$0	\$73,068		
			FY 18-21 Totals	\$65,564	\$7,504	\$0	\$73,068		
		-							
		E	Estimated Project Cost (YOE\$) \$65,564 \$7,504 \$0			\$73,068			

Tuesday, June 05, 2018 Page 13 of 96

Current Approved Project list with Approved Amendments



LEAD A	AGENCY	Metr	0						
PROJEC	TNAME	Trans	Transit Oriented Development Program (2018)						
Proje	ect IDs		Projec	t Description			Project Type		
ODOT KEY	19286		und portion Metro receives to t				Transit oriented		
MTIP ID	70670		exchange. The TOD program wo tions to create vibrant downtow	•	•		development		
RTP ID		helping	to change land use			•			
Ph	ase	Year	Fund Type	Federal Amount	Minimum Local Match	Other Amount	Total Amount		
Other		2018	LOCAL	\$0	\$0	\$3,105,713	\$3,105,713		
FY 18-21 Totals				\$0	\$0	\$3,105,713	\$3,105,713		
		_							
	-	Е	stimated Project Cost (YOE\$)	\$0	\$0	\$3,105,713	\$3,105,713		

LEAD A	AGENCY	Metr	0						
PROJEC	T NAME	Trans	Transit Oriented Development Program (2019)						
Proje	ect IDs		Projec	t Description			Project Type		
ODOT KEY	20881	The TC	DD program works directly with	developers and	l local jurisdicti	ons to create	Transit oriented		
MTIP ID	70874		downtowns main streets and sals near transit.	tation areas by	helping to cha	nge land use	development		
RTP ID		7							
Ph	ase	Year	Fund Type	Federal	Minimum	Other	Total Amount		
				Amount	Local Match	Amount			
Other		2019	LOCAL	\$0	\$0	\$3,190,169	\$3,190,169		
FY 18-21 Totals				\$0	\$0	\$3,190,169	\$3,190,169		
		_							
	-	E	stimated Project Cost (YOE\$)	\$0	\$0	\$3,190,169	\$3,190,169		

LEAD A	AGENCY	Metr	0						
PROJEC	T NAME	Trans	Transit Oriented Development Program (2020)						
Proje	ect IDs		Projec	t Description			Project Type		
ODOT KEY	20882	Local f	und portion Metro receives to t	he annual Metr	ro-TriMet TOD	STP and Local	Transit oriented		
MTIP ID	70874		xchange. The TOD program wo tions to create vibrant downtow	•	•		development		
RTP ID		7	to change land use			,			
Ph	iase	Year	Fund Type	Federal Amount	Minimum Local Match	Other Amount	Total Amount		
Other		2020	LOCAL	\$0	\$0	\$3,286,135	\$3,286,135		
			FY 18-21 Totals	\$0	\$0	\$3,286,135	\$3,286,135		
		E	Estimated Project Cost (YOE\$) \$0 \$3,28			\$3,286,135	\$3,286,135		

Tuesday, June 05, 2018 Page 14 of 96

Current Approved Project list with Approved Amendments



LEAD A	AGENCY	Metr	0						
PROJEC	T NAME	Trans	Transit Oriented Development Program (2021)						
Proje	ect IDs		Projec	t Description			Project Type		
ODOT KEY	20883		D program works directly with	•	•		Transit oriented		
MTIP ID	70874		downtowns main streets and sales near transit.	tation areas by	helping to cha	nge land use	development		
RTP ID		7							
Ph	iase	Year	Fund Type	Federal Amount	Minimum Local Match	Other Amount	Total Amount		
Other		2021	LOCAL	\$0	\$0	\$3,393,696	\$3,393,696		
FY 18-21 Totals				\$0	\$0	\$3,393,696	\$3,393,696		
		Е	Estimated Project Cost (YOE\$) \$0 \$0 \$3,393,696 \$3,393			\$3,393,696			

LEAD A	AGENCY	Metr	0						
PROJEC	T NAME	Trans	Transportation System Management & Operations (TSMO) Program 2018						
Proje	ect IDs		Projec	t Description			Project Type		
ODOT KEY	19289	The Tra	ansportation System Managem	ent & Operatio	ns (TSMO) prog	ram	Transportation		
MTIP ID	70671		rates both the planning and implement and operations strategie				System Management		
RTP ID	11104	_	and goods.			•	Operations		
Ph	iase	Year	Fund Type	Federal	Minimum	Other	Total Amount		
				Amount	Local Match	Amount			
Other		2018	STP - Urban	\$804,386	\$92,066	\$0	\$896,452		
			FY 18-21 Totals	\$804,386	\$92,066	\$0	\$896,452		
		E	stimated Project Cost (YOE\$)	\$804,386	\$92,066	\$0	\$896,452		

LEAD AGENCY		Metr	·o	Metro						
PROJEC	T NAME	Trans	Transportation System Mgmt Operations/ITS (2019)							
Proje	ect IDs		Projec	t Description			Project Type			
ODOT KEY	20884	Provid	e strategic and collaborative pr	ogram managei	ment including	coordination	Transportation			
MTIP ID	70875	of activ	ities for TransPort TSMO comm	nittee;			System Management			
RTP ID	11104						Operations			
Ph	iase	Year	Fund Type	Federal	Minimum	Other	Total Amount			
				Amount	Local Match	Amount				
Other		2019	STBG-URBAN	\$1,693,574	\$193,837	\$0	\$1,887,411			
			FY 18-21 Totals	\$1,693,574	\$193,837	\$0	\$1,887,411			
		-				<u> </u>				
			Estimated Project Cost (YOE\$) \$1,693,574 \$193,837 \$0			\$1,887,411				

Tuesday, June 05, 2018 Page 15 of 96

Current Approved Project list with Approved Amendments



LEAD A	AGENCY	Metr	0						
PROJEC	T NAME	Trans	Transportation System Mgmt Operations/ITS (2020)						
Proje	ect IDs		Projec	t Description			Project Type		
ODOT KEY	20885		e strategic and collaborative pr		ment including	coordination	Transportation		
MTIP ID	70875	of activ	ities for TransPort TSMO comm	nittee;			System Management		
RTP ID	11104						Operations		
Ph	iase	Year	Fund Type	Federal	Minimum	Other	Total Amount		
				Amount	Local Match	Amount			
Other		2020	STBG-URBAN	\$1,744,598	\$199,677	\$0	\$1,944,275		
FY 18-21 Totals				\$1,744,598	\$199,677	\$0	\$1,944,275		
Estimated Pro			stimated Project Cost (YOE\$)	\$1,744,598	\$199,677	\$0	\$1,944,275		

LEAD A	AGENCY	Metr	0						
PROJEC	T NAME	Trans	Transportation System Mgmt Operations/ITS (2021)						
Proje	Project IDs		Projec	t Description			Project Type		
ODOT KEY	20886	Provid	e strategic and collaborative pr	ogram managei	ment including	coordination	Transportation		
MTIP ID	70875	of activ	rities for TransPort TSMO comm	nittee;			System Management		
RTP ID	11104						Operations		
Ph	iase	Year	Fund Type	Federal	Minimum	Other	Total Amount		
				Amount	Local Match	Amount			
Other		2021	STBG-URBAN	\$1,801,828	\$206,227	\$0	\$2,008,055		
FY 18-21 Totals			\$1,801,828	\$206,227	\$0	\$2,008,055			
	-	E	Stimated Project Cost (YOE\$)	\$1,801,828	\$206,227	\$0	\$2,008,055		

LEAD /	AGENCY	Metr	0						
PROJEC	CT NAME	Willamette Greenway Trail: Columbia Blvd Bridge							
Proje	ect IDs		Projec	t Description			Project Type		
ODOT KEY	ODOT KEY 18832 Construct a bicycle and pedestrian bridge					Trail			
MTIP ID	70774								
RTP ID									
Ph	nase	Year	Fund Type	Federal	Minimum	Other	Total Amount		
				Amount	Local Match	Amount			
Purchase rig	ght of way	2019	OTHER	\$0	\$0	\$20,000	\$20,000		
Constructio	n	2020	State STP (M240)	\$1,131,861	\$129,547	\$830,973	\$2,092,381		
			FY 18-21 Totals	\$1,131,861	\$129,547	\$850,973	\$2,112,381		
			Prior Years' Totals	\$448,650	\$51,350	\$0	\$500,000		
		Е	stimated Project Cost (YOE\$)	\$1,580,511	\$180,897	\$850,973	\$2,612,381		

Tuesday, June 05, 2018 Page 16 of 96

Current Approved Project list with Approved Amendments



LEAD A	AGENCY	Mult	nomah County	Multnomah County						
PROJEC	CT NAME	Burns	Burnside St: Burnside (Willamette River) Bridge East Approach							
Proje	ect IDs		Projec	t Description			Project Type			
ODOT KEY	On Burnside St at I-5 construct protective fencing for Burnside St Bridge e						Roadway and			
MTIP ID	71052	approa	ch to provide safety to the trav	eling motorist			bridge			
RTP ID										
Ph	nase	Year	Fund Type	Federal	Minimum	Other	Total Amount			
				Amount	Local Match	Amount				
Preliminary	engineering	2019	NHPP (Z001)	\$71,784	\$8,216	\$0	\$80,000			
Constructio	n	2020	NHPP (Z001)	\$511,461	\$58,539	\$0	\$570,000			
			FY 18-21 Totals	\$583,245	\$66,755	\$0	\$650,000			
	<u> </u>	_				_				
		E	stimated Project Cost (YOE\$)	\$583,245	\$66,755	\$0	\$650,000			

LEAD /	AGENCY	Mult	nomah County					
PROJEC	CT NAME	NE 238th Dr: NE Halsey St - NE Glisan St						
Proje	ect IDs		Projec	t Description			Project Type	
ODOT KEY	18833	Add a	14-foot SB lane and a SB 12-foo	Roadway and				
MTIP ID	70775		xe/pedestrian paths on both significant control of the control		_	vegetation to	bridge	
RTP ID			- '					
Ph	nase	Year	Fund Type	Federal	Minimum	Other	Total Amount	
				Amount	Local Match	Amount		
Purchase rig	ght of way	2019	ACP0 - Advance CN	\$669,449	\$76,621	\$0	\$746,070	
Purchase rig	ght of way	2019	OTHER - LOCAL	\$0	\$0	\$891	\$891	
Constructio	n	2019	OTHER - LOCAL	\$0	\$0	\$7,829	\$7,829	
Constructio	n	2019	State STP (M240)	\$5,879,738	\$672,962	\$0	\$6,552,700	
FY 18-21 Totals			\$6,549,187	\$749,583	\$8,720	\$7,307,490		
Prior Years' Totals			\$1,000,000	\$114,454	\$0	\$1,114,454		
		E	stimated Project Cost (YOE\$)	\$7,549,187	\$864,037	\$8,720	\$8,421,944	

LEAD /	AGENCY	ODO	Т					
PROJEC	CT NAME	CENTRAL SYSTEMIC SIGNALS AND ILLUMINATION (ODOT)						
Proje	ect IDs		Projec	t Description			Project Type	
ODOT KEY	20335		ation; intersection work; bike a	•	•		Roadway and	
MTIP ID	70950		es; signal work; signs; warnings afety improvements at various		ans; utility reloc	cation; and	bridge	
RTP ID								
Ph	nase	Year	Fund Type	Federal	Minimum	Other	Total Amount	
				Amount	Local Match	Amount		
Purchase rig	ght of way	2018	HSIP (100%)	\$246,000	\$0	\$0	\$246,000	
Preliminary	engineering	2018	HSIP (100%)	\$645,300	\$0	\$0	\$645,300	
Constructio	n	2020	HSIP (100%)	\$2,549,500	\$0	\$0	\$2,549,500	
FY 18-21 To			FY 18-21 Totals	\$3,440,800	\$0	\$0	\$3,440,800	
		Е	stimated Project Cost (YOE\$)	\$3,440,800	\$0	\$0	\$3,440,800	

Tuesday, June 05, 2018 Page 17 of 96

Current Approved Project list with Approved Amendments



LEAD A	AGENCY	ODO	Т						
PROJEC	CT NAME	CITY OF GRESHAM SAFETY PROJECT							
Proje	ect IDs		Project Description						
ODOT KEY	20303		ection improvements; upgrade t	•		-	Roadway and		
MTIP ID	70943		ns; traffic separators; striping; si ements.	gning; warning:	s; and other sar	ety	bridge		
RTP ID									
Ph	nase	Year	Fund Type	Federal	Minimum	Other	Total Amount		
				Amount	Local Match	Amount			
Preliminary	engineering	2019	HSIP (100%)	\$367,866	\$0	\$31,034	\$398,900		
Purchase rig	ght of way	2020	HSIP (100%)	\$156,774	\$0	\$13,226	\$170,000		
Other		2020	HSIP (100%)	\$9,222	\$0	\$778	\$10,000		
Constructio	n	2021	HSIP (100%)	\$1,096,404	\$0	\$92,496	\$1,188,900		
FY 18-21 Totals			\$1,630,266	\$0	\$137,534	\$1,767,800			
	Estimated Project Cost (YOE\$)				\$0	\$137,534	\$1,767,800		

LEAD	ACENCY	ODO.	т							
	AGENCY	ODO:								
PROJEC	CT NAME	CLACKAMAS AND PORTLAND TRAFFIC SEPARATORS								
Proje	ect IDs		Projec	t Description			Project Type			
ODOT KEY 20476 Install traffic separators in various loc				nd with associa	ted striping;	Roadway and				
MTIP ID	71004	illumina	ation; and signal coordination v	vork.			bridge			
RTP ID										
Ph	nase	Year	Fund Type	Federal	Minimum	Other	Total Amount			
				Amount	Local Match	Amount				
Preliminary	engineering	2018	HSIP (100%)	\$234,902	\$0	\$12,598	\$247,500			
Constructio	n	2018	HSIP (100%)	\$467,903	\$0	\$21,997	\$489,900			
Purchase rig	ght of way	2019	HSIP (100%)	\$11,200	\$0	\$0	\$11,200			
			FY 18-21 Totals	\$714,005	\$0	\$34,595	\$748,600			
			stimated Project Cost (YOE\$)	\$714,005	\$0	\$34,595	\$748,600			

Tuesday, June 05, 2018 Page 18 of 96

Current Approved Project list with Approved Amendments



LEAD A	AGENCY	ODO	Т				
PROJEC	CT NAME	EAST	SYSTEMIC SIGNALS AND ILLUM	INATION (ODC	OT)		
Proje	ect IDs		Projec	t Description			Project Type
ODOT KEY	20339	Project	ts at locations in east jurisdictio	ns of Portland.	Work may inclu	ıde	Roadway and
MTIP ID	70953		ation; intersection work; bike/p vork; signs; warnings; striping; ı	•	-		bridge
RTP ID		improv	ements (ART	•			
Ph	nase	Year	Fund Type	Federal Amount	Minimum Local Match	Other Amount	Total Amount
Purchase rig	ght of way	2018	HSIP (100%)	\$66,900	\$0	\$0	\$66,900
Preliminary	engineering	2018	HSIP (100%)	\$552,100	\$0	\$0	\$552,100
Constructio	n	2020	HSIP (100%)	\$2,559,700	\$0	\$0	\$2,559,700
Constructio	n	2020	ACP0 (100%)	\$30,375	\$0	\$0	\$30,375
			FY 18-21 Totals	\$3,209,075	\$0	\$0	\$3,209,075
	Estimated Project Cost (YOE\$)				\$0	\$0	\$3,209,075

LEAD /	AGENCY	ODO	Т						
PROJEC	CT NAME	FULL SIGNAL UPGRADE (PORTLAND)							
Proje	ect IDs		Projec	t Description			Project Type		
ODOT KEY	20389	Signals	rebuild and upgrades at variou	ıs locations in P	ortland. Work i	ncludes	Roadway and		
MTIP ID	70962		and installation of signals; war ogrades; traffic separators; and				bridge		
RTP ID									
Ph	nase	Year	Fund Type	Federal	Minimum	Other	Total Amount		
				Amount	Local Match	Amount			
Purchase rig	ght of way	2019	HSIP (100%)	\$34,121	\$0	\$2,879	\$37,000		
Preliminary	engineering	2019	HSIP (100%)	\$485,999	\$0	\$41,001	\$527,000		
Other		2019	HSIP (100%)	\$11,066	\$0	\$934	\$12,000		
Constructio	n	2021	HSIP (100%)	\$1,428,396	\$0	\$120,504	\$1,548,900		
FY 18-21 Totals			\$1,959,582	\$0	\$165,318	\$2,124,900			
Estimated Proje			stimated Project Cost (YOE\$)	\$1,959,582	\$0	\$165,318	\$2,124,900		

LEAD A	AGENCY	ODO <sup>-</sup>	Γ					
PROJEC	CT NAME	GERMANTOWN ROAD: MP 2.5 - MP 3.5 (MULTNOMAH)						
Proje	ect IDs		Projec	t Description			Project Type	
ODOT KEY	20338	Install	enhanced curve warning signs;	includes 4 curv	es between mile	e points 2.5	Roadway and	
MTIP ID	70952	and 3.5	on Germantown Road					
RTP ID		1						
Pł	nase	Year	Fund Type	Federal	Minimum	Other	Total Amount	
				Amount	Local Match	Amount		
Preliminary	engineering	2018	HSIP (100%)	\$39,813	\$0	\$3,359	\$43,172	
Constructio	n	2020	HSIP (100%)	\$270,599	\$0	\$22,829	\$293,428	
			FY 18-21 Totals	\$310,412	\$0	\$26,188	\$336,600	
				·				
		Е	stimated Project Cost (YOE\$)	\$310,412	\$0	\$26,188	\$336,600	

Tuesday, June 05, 2018 Page 19 of 96

Current Approved Project list with Approved Amendments



LEAD A	AGENCY	ODOT							
PROJEC	CT NAME	I-205 E	I-205 EXIT RAMPS AT SE DIVISION ST						
Proje	ect IDs		Projec	t Description			Project Type		
ODOT KEY	20480	-	afety improvements on NB and SB I-205 exit ramps at SE Division street. Work						
MTIP ID	71006		lane adjustments; ramp wide tion; signing; and ADA improve	•	. •	ς;	bridge		
RTP ID									
Ph	nase	Year	Fund Type	Federal	Minimum	Other	Total Amount		
				Amount	Local Match	Amount			
Purchase rig	ght of way	2019	HSIP (100%)	\$35,000	\$0	\$0	\$35,000		
Constructio	n	2021	ACP0 (100%)	\$351,000	\$0	\$0	\$351,000		
Constructio	n	2021	HSIP (100%)	\$2,377,117	\$0	\$0	\$2,377,117		
FY 18-21 Totals			\$2,763,117	\$0	\$0	\$2,763,117			
Prior Years' Totals			\$954,847	\$0	\$0	\$954,847			
		Es	stimated Project Cost (YOE\$)	\$3,717,964	\$0	\$0	\$3,717,964		

LEAD /	AGENCY	ODO	Т						
PROJEC	T NAME	I-205 I-84 - Holgate Blvd							
Proje	ect IDs		Projec	t Description			Project Type		
ODOT KEY	21193		05 (between MP 16.2 to 25.6)co	•		aving and	Roadway and		
MTIP ID	71032	rehab i	mprovements within the I-205	CBOS and ATMS	S project limits		bridge		
RTP ID									
Ph	nase	Year	Fund Type	Federal	Minimum	Other	<b>Total Amount</b>		
				Amount	Local Match	Amount			
Constructio	n	2019	ACP0 (92.22%)	\$4,611,000	\$389,000	\$0	\$5,000,000		
FY 18-21 Totals			\$4,611,000	\$389,000	\$0	\$5,000,000			
Estimated Project Cost (YO				\$4,611,000	\$389,000	\$0	\$5,000,000		

LEAD /	AGENCY	ODO	Т						
PROJEC	CT NAME	I-205	I-205 Johnson Creek-Glen Jackson Phase 2						
Proje	ect IDs		Projec	t Description			Project Type		
ODOT KEY	21157		uct NB Aux lane segments from	•	•		Roadway and		
MTIP ID	71030		ements to impacted interchang ement System (ATMS).	ges plus impiem	ent Advance Tr	аттіс	bridge		
RTP ID			, , ,						
Ph	nase	Year	Fund Type	Federal	Minimum	Other	Total Amount		
				Amount	Local Match	Amount			
Preliminary	engineering	2018	ACP0 (92.22%)	\$8,299,800	\$700,200	\$0	\$9,000,000		
Other		2018	ACP0 (92.22%)	\$2,766,600	\$233,400	\$0	\$3,000,000		
Constructio	n	2019	ACP0 (92.22%)	\$17,245,140	\$1,454,860	\$0	\$18,700,000		
FY 18-21 Totals			\$28,311,540	\$2,388,460	\$0	\$30,700,000			
Estimated Project Co			stimated Project Cost (YOE\$)	\$28,311,540	\$2,388,460	\$0	\$30,700,000		

Tuesday, June 05, 2018 Page 20 of 96

Current Approved Project list with Approved Amendments



LEAD A	AGENCY	ODO	Т							
PROJEC	TNAME	I-205	I-205 Shared Use Path at Maywood Park							
Proje	ect IDs		Projec	t Description			Project Type			
ODOT KEY	19265		e ADA drainage and address tre	Bike						
MTIP ID	70804	existing	g structure near I-84WB to I-205	to correct sett	lement.					
RTP ID										
Ph	ase	Year	Fund Type	Federal	Minimum	Other	Total Amount			
				Amount	Local Match	Amount				
Construction	n	2018	NHPP (Z001)	\$533,893	\$61,106	\$0	\$594,999			
FY 18-21 Totals				\$533,893	\$61,106	\$0	\$594,999			
			Prior Years' Totals	\$134,595	\$15,405	\$0	\$150,000			
		Е	stimated Project Cost (YOE\$)	\$668,488	\$76,511	\$0	\$744,999			

LEAD /	AGENCY	ODOT						
PROJEC	CT NAME	I-205 UNDERCROSSING (SULLIVANS GULCH)						
Proje	ect IDs		Projec	t Description			Project Type	
ODOT KEY	20332		safe access across I-205 for bi			-	Active	
MTIP ID	70947		orridors on the west side of I-2 lestrian undercrossing.	05 and constru	cting an east-w	est bicycle	Transportation	
RTP ID			•					
Pł	nase	Year	Fund Type	Federal	Minimum	Other	Total Amount	
				Amount	Local Match	Amount		
Purchase rig	ght of way	2019	STATE-GEN	\$0	\$0	\$107,900	\$107,900	
Preliminary	engineering	2019	STATE-GEN	\$0	\$0	\$962,209	\$962,209	
Constructio	n	2020	STBG - STATE	\$1,682,468	\$192,566	\$645,047	\$2,520,081	
FY 18-21			FY 18-21 Totals	\$1,682,468	\$192,566	\$1,715,156	\$3,590,190	
				·				
	Estimated Project Cost (YOE\$)				\$192,566	\$1,715,156	\$3,590,190	

LEAD /	AGENCY	ODO	Т						
PROJEC	CT NAME	I-205	I-205: ABERNETHY BRIDGE - SE 82ND DR						
Proje	ect IDs		Projec	t Description			Project Type		
ODOT KEY	20508		e and replace asphalt surface t	•	•	•	Roadway and		
MTIP ID	70982	-	neters detection loops replace on the contraction of the contraction o		-	connections	bridge		
RTP ID			·	•					
Ph	nase	Year	Fund Type	Federal	Minimum	Other	Total Amount		
				Amount	Local Match	Amount			
Preliminary	engineering	2018	NHPP (92.22%)	\$746,982	\$63,018	\$0	\$810,000		
Purchase rig	ght of way	2019	NHFP (Z460) 92.22%	\$917	\$77	\$0	\$994		
Constructio	n	2020	NHPP (92.22%)	\$4,736,690	\$399,604	\$0	\$5,136,294		
FY 18-21 Totals			\$5,484,589	\$462,699	\$0	\$5,947,288			
	Estimated Project Cost (YOE\$)				\$462,699	\$0	\$5,947,288		

Tuesday, June 05, 2018 Page 21 of 96

Current Approved Project list with Approved Amendments



LEAD A	AGENCY	ODO.	Т						
PROJEC	T NAME	I-205:	I-205: Stafford Rd - OR99E						
Proje	ect IDs		Projec	ct Description			Project Type		
ODOT KEY	19786		ete pre-NEPA project developn			•	Roads and Bridges		
MTIP ID	70859		I-205 in each direction and a 4 traffic and complete required		•	ge to separate			
RTP ID									
Ph	iase	Year	Fund Type	Federal	Minimum	Other	Total Amount		
				Amount	Local Match	Amount			
Planning		2018	OTHER - LOCAL	\$0	\$0	\$2,500,000	\$2,500,000		
Planning		2018	NHFP (Z460) 92.22%	\$11,527,500	\$972,500	\$0	\$12,500,000		
			FY 18-21 Totals	\$11,527,500	\$972,500	\$2,500,000	\$15,000,000		
	·	E	stimated Project Cost (YOE\$)	\$11,527,500	\$972,500	\$2,500,000	\$15,000,000		

LEAD A	AGENCY	ODO	Т						
PROJEC	PROJECT NAME		I-405 NB TO US26 WB OVER I-405 CONNECTION BRIDGE						
Project IDs			Projec	t Description			Project Type		
ODOT KEY	20482	Deck o	verlay to seal the cracks and pr	ovide additiona	l cover for the		Roadway and		
MTIP ID	70974	reinfor	cement. Rail retrofit. Address	leaking joints.			bridge		
RTP ID									
Ph	nase	Year	Fund Type	Federal	Minimum	Other	Total Amount		
				Amount	Local Match	Amount			
Constructio	n	2019	NHPP (Z001)	\$1,249,244	\$142,982	\$0	\$1,392,226		
FY 18-21			FY 18-21 Totals	\$1,249,244	\$142,982	\$0	\$1,392,226		
	<u> </u>		Prior Years' Totals	\$139,979	\$16,021	\$0	\$156,000		
		Е	stimated Project Cost (YOE\$)	\$1,389,223	\$159,003	\$0	\$1,548,226		

LEAD A	AGENCY	ODO:	Т						
PROJEC	CT NAME	I-405:	I-405: FREMONT (Willamette River) BRIDGE						
Proje	ect IDs		Projec	ct Description			Project Type		
ODOT KEY 20481 Paint bridge approaches; other sect				n as funding all	ows.		Roadway and		
MTIP ID	70973	-					bridge		
RTP ID									
Ph	nase	Year	Fund Type	Federal	Minimum	Other	Total Amount		
				Amount	Local Match	Amount			
Preliminary	engineering	2019	NHPP (Z001)	\$843,783	\$96,575	\$0	\$940,358		
Constructio	n	2021	NHPP (Z001)	\$24,096,326	\$2,757,932	\$0	\$26,854,258		
FY 18-21 Totals			\$24,940,109	\$2,854,507	\$0	\$27,794,616			
	Estimated Project Cost (YOE\$)				\$2,854,507	\$0	\$27,794,616		

Tuesday, June 05, 2018 Page 22 of 96

Current Approved Project list with Approved Amendments



LEAD A	AGENCY	ODO	Т						
PROJEC	T NAME	I-405	I-405: FREMONT BRIDGE						
Proje	ect IDs		Projec	ct Description			Project Type		
ODOT KEY	19533	Replac	e modular joints and repair de	cks.			Roadway and		
MTIP ID	70836						bridge		
RTP ID									
Ph	ase	Year	Fund Type	Federal Amount	Minimum Local Match	Other Amount	Total Amount		
Construction	n	2018	NHPP (92.22%)	\$17,660,130	\$1,489,870	\$0	\$19,150,000		
			FY 18-21 Totals	\$17,660,130	\$1,489,870	\$0	\$19,150,000		
			Prior Years' Totals	\$1,890,510	\$159,490	\$0	\$2,050,000		
		E	stimated Project Cost (YOE\$)	\$19,550,640	\$1,649,360	\$0	\$21,200,000		

LEAD A	AGENCY	ODO	Т					
PROJEC	T NAME	I-5 AT I-205 INTERCHANGE						
Proje	ect IDs		Projec	t Description			Project Type	
ODOT KEY	20450	Upgrad	de illumination towers up to am	ount of availab	le budget and o	coordinate	Roadway and	
MTIP ID	70995	work w	ith pavement preservation proj	ect in area.			bridge	
RTP ID								
Ph	nase	Year	Fund Type	Federal Amount	Minimum Local Match	Other Amount	Total Amount	
Preliminary	engineering	2018	NHPP (Z001)	\$89,730	\$10,270	\$0	\$100,000	
Construction	n	2019	NHPP (Z001)	\$358,920	\$41,080	\$0	\$400,000	
FY 18-21 Tot			FY 18-21 Totals	\$448,650	\$51,350	\$0	\$500,000	
	<u> </u>	E	stimated Project Cost (YOE\$)	\$448,650	\$51,350	\$0	\$500,000	

LEAD /	AGENCY	ODO	Т						
PROJEC	CT NAME	I-5 Columbia River (Interstate) Bridges							
Proje	ect IDs		Projec	t Description			Project Type		
ODOT KEY	21158	On I-5	at the Columbia River Bridges in	n north Portland	d (MP 308.04 to	308.72)	Roads and Bridges		
MTIP ID	71037		the clearances and alignment of to raise and lower lift spans	of gears and bea	arings that are <sub>l</sub>	part of the			
RTP ID		•	·						
Ph	nase	Year	Fund Type	Federal	Minimum	Other	Total Amount		
				Amount	Local Match	Amount			
Preliminary	engineering	2018	OTHER - LOCAL	\$0	\$0	\$112,500	\$112,500		
Preliminary	engineering	2018	NHPP (92.22%)	\$103,748	\$8,753	\$0	\$112,501		
Constructio	n	2019	NHFP (Z460) 92.22%	\$571,072	\$48,178	\$0	\$619,250		
Constructio	n	2019	OTHER - LOCAL	\$0	\$0	\$619,250	\$619,250		
FY 18-21 Tota			FY 18-21 Totals	\$674,820	\$56,931	\$731,750	\$1,463,501		
Estimated			Stimated Project Cost (YOE\$)	\$674,820	\$56,931	\$731,750	\$1,463,501		

Tuesday, June 05, 2018 Page 23 of 96

Current Approved Project list with Approved Amendments



LEAD A	AGENCY	ODO	Т						
PROJEC	CT NAME	I-5 O	I-5 OVER 26TH AVENUE BRIDGE						
Proje	ect IDs		Projec	ct Description			Project Type		
ODOT KEY	20486	Replac	e bridge.				Roadway and		
MTIP ID	70977						bridge		
RTP ID									
Ph	nase	Year	Fund Type	Federal	Minimum	Other	Total Amount		
				Amount	Local Match	Amount			
Preliminary	engineering	2018	NHPP (Z001)	\$4,529,004	\$518,365	\$0	\$5,047,369		
Purchase rig	ght of way	2019	NHPP (Z001)	\$224,325	\$25,675	\$0	\$250,000		
Constructio	n	2020	NHPP (Z001)	\$26,069,823	\$2,983,808	\$0	\$29,053,631		
FY 18-21 Totals			\$30,823,152	\$3,527,848	\$0	\$34,351,000			
	Estimated Project Cost (YOE\$)				\$3,527,848	\$0	\$34,351,000		

LEAD /	AGENCY	ODO	Т					
PROJEC	CT NAME	I-5 Over NE Hassalo St and NE Holiday St (BR#08583)						
Proje	ect IDs		Projec	t Description			Project Type	
ODOT KEY 21219 On I-5 over NE Hassalo St and SE Holl				•			Roadway and	
MTIP ID	71043	structu	ral overlay (HB2017 Awarded P	roject \$5,000,0	00 Original Awa	ard)	bridge	
RTP ID								
Ph	nase	Year	Fund Type	Federal	Minimum	Other	Total Amount	
				Amount	Local Match	Amount		
Preliminary	engineering	2019	ACP0 (92.22%)	\$922,200	\$77,800	\$0	\$1,000,000	
Constructio	n	2021	ACP0 (92.22%)	\$3,688,800	\$311,200	\$0	\$4,000,000	
			FY 18-21 Totals	\$4,611,000	\$389,000	\$0	\$5,000,000	
		<u>'</u>						
		E	Stimated Project Cost (YOE\$)	\$4,611,000	\$389,000	\$0	\$5,000,000	

LEAD AGENCY		ODO	Т								
PROJEC	T NAME	I-5 Ro	I-5 Rose Quarter Improvement Project								
Proje	ect IDs		Projec	ct Description			Project Type				
ODOT KEY	19071	On I-5	between I-84 and I-405 continu	ue prior plannin	g and project d	evelopment	Roadway and				
MTIP ID	70784	efforts	of the Broadway-Weidler Facili	ty Plan and the	N/NE Quadran	t Plan	bridge				
RTP ID											
Ph	iase	Year	Fund Type	Federal	Minimum	Other	Total Amount				
				Amount	Local Match	Amount					
Preliminary	engineering	2018	OTHER - LOCAL	\$0	\$0	\$5,000,000	\$5,000,000				
Preliminary	engineering	2018	NHFP (Z460) 92.22%	\$15,000,000	\$1,265,452	\$0	\$16,265,452				
			FY 18-21 Totals	\$15,000,000	\$1,265,452	\$5,000,000	\$21,265,452				
	<u> </u>	-	Prior Years' Totals	\$3,805,500	\$321,045	\$0	\$4,126,545				
	·	E	stimated Project Cost (YOE\$)	\$18,805,500	\$1,586,497	\$5,000,000	\$25,391,997				

Tuesday, June 05, 2018 Page 24 of 96

Current Approved Project list with Approved Amendments



LEAD A	AGENCY	ODO	Т						
PROJEC	CT NAME	I-5: B	I-5: BARBUR BLVD NB CONNECTION BRIDGE						
Proje	ect IDs		Projec	t Description			Project Type		
ODOT KEY 20465 Paint structure; remove pack rust. R				olace rivets and	bolts.		Roadway and		
MTIP ID	70998						bridge		
RTP ID									
Ph	nase	Year	Fund Type	Federal	Minimum	Other	Total Amount		
				Amount	Local Match	Amount			
Preliminary	engineering	2018	NHPP (Z001)	\$122,033	\$13,967	\$0	\$136,000		
Constructio	n	2019	NHPP (Z001)	\$1,376,436	\$157,539	\$0	\$1,533,975		
FY 18-21			FY 18-21 Totals	\$1,498,469	\$171,506	\$0	\$1,669,975		
						_			
Estimated Project Cost (YC			stimated Project Cost (YOE\$)	\$1,498,469	\$171,506	\$0	\$1,669,975		

LEAD /	AGENCY	ODO	Т					
PROJEC	CT NAME	I-5: Boone (Willamette River) Bridge						
Proje	ect IDs		Projec	t Description			Project Type	
ODOT KEY	21218	On I-5	at the Boone Bridge over the W	/illamette River	prepare shelf r	eady plans	Roads and Bridges	
MTIP ID	71049	for futu	ıre deck overlay joint repairs an	d seismic retro	fit			
RTP ID								
Ph	nase	Year	Fund Type	Federal	Minimum	Other	Total Amount	
				Amount	Local Match	Amount		
Preliminary	engineering	2018	NHPP (92.22%)	\$230,550	\$19,450	\$0	\$250,000	
FY 18-			FY 18-21 Totals	\$230,550	\$19,450	\$0	\$250,000	
	<u> </u>	E	stimated Project Cost (YOE\$)	\$230,550	\$19,450	\$0	\$250,000	

LEAD A	AGENCY	ODO.	Т					
PROJEC	CT NAME	I-5: I-205 INTERCHANGE - WILLAMETTE RIVER						
Proje	ect IDs		Projec	t Description			Project Type	
ODOT KEY 20411 Remove and replace asphalt surface				o repair rutted	pavement.		Roadway and	
MTIP ID	70968						bridge	
RTP ID								
Ph	nase	Year	Fund Type	Federal	Minimum	Other	Total Amount	
				Amount	Local Match	Amount		
Preliminary	engineering	2019	NHPP (Z001)	\$583,763	\$66,814	\$0	\$650,577	
Constructio	n	2021	NHPP (Z001)	\$5,837,631	\$668,143	\$0	\$6,505,774	
			FY 18-21 Totals	\$6,421,394	\$734,957	\$0	\$7,156,351	
		E	stimated Project Cost (YOE\$)	\$6,421,394	\$734,957	\$0	\$7,156,351	

Tuesday, June 05, 2018 Page 25 of 96

Current Approved Project list with Approved Amendments



LEAD AGENCY		ODO.	ODOT						
PROJEC	CT NAME	I-5: In	I-5: Interstate BR (NB) Trunnion Shaft Replacement						
Proje	ect IDs		Projec	t Description			Project Type		
ODOT KEY	19651	Replac	e trunnion shaft; bridge #01377	7A. ODOT is lead	d on project wi	th WSDOT	Roadway and		
MTIP ID	70832	paying	50% of total.				bridge		
RTP ID									
Ph	nase	Year	Fund Type	Federal	Minimum	Other	Total Amount		
				Amount	Local Match	Amount			
Constructio	n	2019	NHPP (Z001)	\$4,822,600	\$551,968	\$0	\$5,374,568		
Constructio	n	2019	OTHER - WSDOT	\$0	\$0	\$5,374,568	\$5,374,568		
			FY 18-21 Totals	\$4,822,600	\$551,968	\$5,374,568	\$10,749,136		
			Prior Years' Totals	\$1,169,426	\$114,574	\$1,284,000	\$2,568,000		
		Е	stimated Project Cost (YOE\$)	\$5,992,026	\$666,542	\$6,658,568	\$13,317,136		

LEAD A	AGENCY	ODO	Т					
PROJEC	T NAME	I-5: Interstate Bridge - Hassalo St						
Proje	ect IDs		Projec	t Description			Project Type	
ODOT KEY	17516	Pavem	ent preservation project				Roadway and	
MTIP ID	70445						bridge	
RTP ID								
Ph	iase	Year	Fund Type	Federal	Minimum	Other	Total Amount	
				Amount	Local Match	Amount		
Other		2018	State STP - Interstate (92.22)	\$431,893	\$36,436	\$0	\$468,329	
Constructio	n	2018	State STP - Interstate (92.22)	\$14,109,660	\$1,190,340	\$0	\$15,300,000	
Constructio	n	2018	NHPP (92.22%)	\$900,989	\$76,011	\$0	\$977,000	
FY 18-21 Totals			FY 18-21 Totals	\$15,442,542	\$1,302,787	\$0	\$16,745,329	
	Prior Years' Totals			\$997,517	\$84,154	\$0	\$1,081,671	
Estimated Project Cost (YOE				\$16,440,059	\$1,386,941	\$0	\$17,827,000	

LEAD A	AGENCY	ODO	Т						
PROJEC	CT NAME	I-5: N	I-5: MARQUAM BR ELECTRIC AND LIGHTING SYSTEM REPLACE						
Proje	ect IDs		Projec	t Description			Project Type		
ODOT KEY	19652	Replac	e electrical and lighting system	; bridge #08328	1		Roadway and		
MTIP ID	70833	_					bridge		
RTP ID									
Ph	nase	Year	Fund Type	Federal	Minimum	Other	Total Amount		
				Amount	Local Match	Amount			
Construction	n	2018	NHPP (Z001)	\$1,439,741	\$164,785	\$0	\$1,604,526		
			FY 18-21 Totals	\$1,439,741	\$164,785	\$0	\$1,604,526		
	<u> </u>	_	Prior Years' Totals	\$224,602	\$18,948	\$0	\$243,550		
		E	stimated Project Cost (YOE\$)	\$1,664,343	\$183,733	\$0	\$1,848,076		

Tuesday, June 05, 2018 Page 26 of 96

Current Approved Project list with Approved Amendments



LEAD A	AGENCY	ODO	Т						
PROJEC	T NAME	I-5: N	I-5: MP 303.27 - MP 308.63						
Proje	ect IDs		Projec	t Description			Project Type		
ODOT KEY	20430		variable speed advisory signs of	n I-5 northboun	d and southbo	und from the	Roadway and		
MTIP ID	70972	Fremor	nt Bridge to Marine Drive				bridge		
RTP ID									
Ph	iase	Year	Fund Type	Federal	Minimum	Other	Total Amount		
				Amount	Local Match	Amount			
Construction	n	2020	HSIP (100%)	\$6,413,000	\$0	\$0	\$6,413,000		
			FY 18-21 Totals	\$6,413,000	\$0	\$0	\$6,413,000		
			Prior Years' Totals	\$1,386,500	\$0	\$0	\$1,386,500		
		Е	stimated Project Cost (YOE\$)	\$7,799,500	\$0	\$0	\$7,799,500		

LEAD A	AGENCY	ODO	Т				
PROJEC	T NAME	I-5: N	<b>Denver Ave NB Tunnel Illumin</b>	ation			
Proje	ect IDs		Projec	t Description			Project Type
ODOT KEY	18760	Ilumin	ation upgrades				Roadway and
MTIP ID	70759						bridge
RTP ID							
Ph	iase	Year	Fund Type	Federal	Minimum	Other	Total Amount
				Amount	Local Match	Amount	
Construction	n	2018	State STP (M240)	\$226,861	\$25,965	\$0	\$252,826
			FY 18-21 Totals	\$226,861	\$25,965	\$0	\$252,826
	·		Prior Years' Totals	\$69,165	\$7,916	\$0	\$77,081
		Е	stimated Project Cost (YOE\$)	\$296,026	\$33,881	\$0	\$329,907

LEAD A	AGENCY	ODO:	ODOT						
PROJEC	T NAME	I-84/I	I-84/I-5: BANFIELD INTERCHANGE DECK OVERLAY & BRIDGE RAIL RETROFIT						
Proje	ect IDs		Projec	t Description			Project Type		
ODOT KEY	DOT KEY 19531 Concrete deck overlay & bridge rail retrofit; br #08588A & 08588C					Roadway and			
MTIP ID	70835						bridge		
RTP ID									
Ph	iase	Year	Fund Type	Federal	Minimum	Other	Total Amount		
				Amount	Local Match	Amount			
Constructio	n	2018	ACP0 - Advance CN	\$616,275	\$70,535	\$0	\$686,810		
Constructio	n	2018	NHPP (92.22%)	\$7,883,457	\$665,076	\$0	\$8,548,533		
			FY 18-21 Totals	\$8,499,732	\$735,611	\$0	\$9,235,343		
			Prior Years' Totals	\$1,018,109	\$85,891	\$0	\$1,104,000		
	<u> </u>	E	stimated Project Cost (YOE\$)	\$9,517,841	\$821,502	\$0	\$10,339,343		

Tuesday, June 05, 2018 Page 27 of 96

Current Approved Project list with Approved Amendments



LEAD /	AGENCY	ODO	Т					
PROJEC	CT NAME	I-84: FAIRVIEW - MARINE DRIVE AND TOOTH ROCK TUNNEL						
Proje	ect IDs		Projec	t Description			Project Type	
ODOT KEY	20298		e a section of I-84 between Fair		•		Roadway and	
MTIP ID	70939		and installs a full signal upgrado and repair joints on the McCo		•	ve. Deck	bridge	
RTP ID					,			
Ph	nase	Year	Fund Type	Federal	Minimum	Other	Total Amount	
				Amount	Local Match	Amount		
Preliminary	engineering	2019	NHPP (92.22%)	\$370,660	\$31,270	\$0	\$401,930	
Preliminary	engineering	2019	ACP0 (92.22%)	\$322,770	\$27,230	\$0	\$350,000	
Purchase rig	ght of way	2020	NHPP (92.22%)	\$2,294	\$194	\$0	\$2,488	
Constructio	n	2021	ACP0 (92.22%)	\$599,430	\$50,570	\$0	\$650,000	
Constructio	n	2021	NHPP (Z001)	\$3,937,110	\$450,620	\$0	\$4,387,730	
FY 18-21 Totals			\$5,232,264	\$559,884	\$0	\$5,792,148		
		<u>'</u>					·	
		E	Estimated Project Cost (YOE\$)	\$5,232,264	\$559,884	\$0	\$5,792,148	

LEAD AGENCY		ODO.	Γ						
PROJEC	T NAME	I-84: 0	I-84: Graham Road Bridge Replacements						
Proje	ect IDs		Projec	t Description			Project Type		
ODOT KEY	19763	Improv	rements to Graham Road at the	e intersection w	ith I-84 in City	of Troutdale -	Roadway and		
MTIP ID	70858		bridges and widen the section e roads (HB2017 awarded proj				bridge		
RTP ID									
Ph	nase	Year	Fund Type	Federal	Minimum	Other	Total Amount		
				Amount	Local Match	Amount			
Constructio	n	2018	ACP0 (92.22%)	\$2,766,600	\$233,400	\$383,600	\$3,383,600		
Constructio	n	2018	NHFP (Z460) 92.22%	\$6,824,280	\$575,720	\$0	\$7,400,000		
Constructio	n	2018	JTA	\$0	\$0	\$4,594,714	\$4,594,714		
			FY 18-21 Totals	\$9,590,880	\$809,120	\$4,978,314	\$15,378,314		
	Prior Years' Totals			\$2,766,600	\$233,400	\$400,000	\$3,400,000		
		Е	stimated Project Cost (YOE\$)	\$12,357,480	\$1,042,520	\$5,378,314	\$18,778,314		

LEAD /	AGENCY	ODO	Т						
PROJEC	CT NAME	I-84:	I-84: I-205 - NE 181st Avenue						
Proje	ect IDs		Projec	t Description			Project Type		
ODOT KEY	20410	On I-84	4 from I-205 to NE 181st remov	e and replace a	sphalt surface t	o repair	Roadway and		
MTIP ID	70967	rutted	pavement. (HB2017 Awarded P	roject \$3,100,0	00 awarded fur	nding)	bridge		
RTP ID									
Ph	nase	Year	Fund Type	Federal Amount	Minimum Local Match	Other Amount	Total Amount		
Preliminary	engineering	2019	NHPP (Z001)	\$448,650	\$51,350	\$0	\$500,000		
Constructio	n	2020	ACP0 (92.22%)	\$2,858,820	\$241,180	\$0	\$3,100,000		
			FY 18-21 Totals	\$3,307,470	\$292,530	\$0	\$3,600,000		
		Е	stimated Project Cost (YOE\$)	\$3,307,470	\$292,530	\$0	\$3,600,000		

Tuesday, June 05, 2018 Page 28 of 96

Current Approved Project list with Approved Amendments



LEAD AGENCY		ODOT							
PROJECT NAME		MORRISON STREET: WILLAMETTE RIVER (MORRISON) BR							
Project IDs			Project Type						
ODOT KEY	20382		Remove existing lead-based paint and apply new protective paint. Remove current debris from bridge bearings; paint. Add a maintenance access catwalk for bridge the fixed river spans.						
MTIP ID	70959								
RTP ID			·						
Phase		Year	Fund Type	Federal	Minimum	Other	Total Amount		
				Amount	Local Match	Amount			
Preliminary engineering		2018	NHPP (Z001)	\$1,783,840	\$204,168	\$0	\$1,988,008		
Construction		2020	NHPP (Z001)	\$17,369,424	\$1,988,008	\$0	\$19,357,432		
			FY 18-21 Totals	\$19,153,264	\$2,192,176	\$0	\$21,345,440		
		-							
Estimated Project Cost (YOE\$)				\$19,153,264	\$2,192,176	\$0	\$21,345,440		

LEAD AGENCY		ODOT						
PROJECT NAME		NORTH DAKOTA STREET: FANNO CREEK BRIDGE						
Project IDs			Project Type					
ODOT KEY	20488	Constr	Construct a new single span bridge on the same alignment. Raise the vertical Roadway a					
MTIP ID	70979	grade li	grade line to improve site distance approaching the railroad crossing. bridge					
RTP ID								
Phase		Year	Fund Type	Federal	Minimum	Other	Total Amount	
				Amount	Local Match	Amount		
Preliminary engineering		2018	NHPP (Z001)	\$478,956	\$54,819	\$0	\$533,775	
Purchase right of way		2019	NHPP (Z001)	\$50,505	\$5,781	\$0	\$56,286	
Construction		2020	NHPP (Z001)	\$2,985,218	\$341,672	\$0	\$3,326,890	
FY 18-21 Totals				\$3,514,679	\$402,272	\$0	\$3,916,951	
Estimated Project Cost (YOE\$)				\$3,514,679	\$402,272	\$0	\$3,916,951	

LEAD AGENCY		ODOT						
PROJECT NAME		NW THURMAN ST OVER MACLEAY PARK						
Project IDs			Project Type					
ODOT KEY	20384	Design	Design shelf ready plans to paint the bridge trusses and bents. Roadway an					
MTIP ID	70960		bridge					
RTP ID		_						
Phase		Year	Fund Type	Federal	Minimum	Other	Total Amount	
				Amount	Local Match	Amount		
Preliminary engineering		2019	NHPP (Z001)	\$476,421	\$54,529	\$0	\$530,950	
FY 18-21 Totals				\$476,421	\$54,529	\$0	\$530,950	
Estimated Project Cost (YOE\$)				\$476,421	\$54,529	\$0	\$530,950	

Tuesday, June 05, 2018 Page 29 of 96

Current Approved Project list with Approved Amendments



LEAD A	AGENCY	ODO.	Т						
PROJEC	CT NAME	OR21	OR210 OVER OR217						
Proje	Project IDs		Projec	t Description			Project Type		
ODOT KEY 20473 Deck overlay; replace joints; patch of			verlay; replace joints; patch col	lumn spalls.			Roadway and		
MTIP ID	71001	1					bridge		
RTP ID		1							
Pł	nase	Year	Fund Type	Federal	Minimum	Other	Total Amount		
				Amount	Local Match	Amount			
Preliminary	engineering	2020	NHPP (Z001)	\$215,352	\$24,648	\$0	\$240,000		
Constructio	n	2021	NHPP (Z001)	\$1,456,644	\$166,719	\$0	\$1,623,363		
			FY 18-21 Totals	\$1,671,996	\$191,367	\$0	\$1,863,363		
		E	stimated Project Cost (YOE\$)	\$1,671,996	\$191,367	\$0	\$1,863,363		

LEAD /	AGENCY	ODO.	Т					
PROJEC	CT NAME	OR212: Rock Creek at Richey Rd						
Proje	ect IDs		Projec	t Description			Project Type	
ODOT KEY	19355	On OR	212 west of Damascus to almos	t 152nd Ave th	en east to Riche	ey Rd at	Roads and Bridges	
MTIP ID	70807		pavement preservation repave ds (HB2017 Awarded Project \$	•	. •	current		
RTP ID			•	_				
Ph	nase	Year	Fund Type	Federal	Minimum	Other	Total Amount	
				Amount	Local Match	Amount		
Purchase rig	ght of way	2018	ACP0 - Advance CN	\$128,596	\$14,718	\$0	\$143,314	
Purchase rig	ght of way	2018	NHPP (Z001)	\$26,919	\$3,081	\$0	\$30,000	
Constructio	n	2019	NHPP (Z001)	\$4,195,444	\$480,187	\$0	\$4,675,631	
Constructio	n	2019	ACP0 - Advance CN	\$591,012	\$67,644	\$0	\$658,656	
FY 18-21 Totals				\$4,941,971	\$565,630	\$0	\$5,507,601	
	Prior Years' Totals			\$1,224,631	\$140,164	\$0	\$1,364,795	
Estimated Project Cost (YOE\$)				\$6,166,602	\$705,794	\$0	\$6,872,396	

LEAD /	AGENCY	ODO	Т						
PROJEC	CT NAME	OR21	OR212: SE Richey Rd - US26						
Proje	ect IDs		Projec	t Description			Project Type		
ODOT KEY	18772	_	ay rehab & paving construct/re	_	· · · · · · · · · · · · · · · · · · ·		Roadway and		
MTIP ID	70761	ramps	drainage and storm water impr	ovements and r	eplace Deep Cr	eek culvert	bridge		
RTP ID									
Ph	nase	Year	Fund Type	Federal	Minimum	Other	Total Amount		
				Amount	Local Match	Amount			
Purchase rig	ght of way	2018	ACP0 - Advance CN	\$68,643	\$7,856	\$0	\$76,499		
Purchase rig	ght of way	2018	NHPP (Z001)	\$206,379	\$23,621	\$0	\$230,000		
Other		2018	ACP0 - Advance CN	\$134,595	\$15,405	\$0	\$150,000		
Constructio	n	2019	ACP0 - Advance CN	\$2,725,100	\$311,900	\$0	\$3,037,000		
FY 18-21 Totals				\$3,134,717	\$358,782	\$0	\$3,493,499		
Prior Years' Totals				\$1,328,535	\$152,056	\$0	\$1,480,591		
Estimated Project Cost (				\$4,463,252	\$510,838	\$0	\$4,974,090		

Tuesday, June 05, 2018 Page 30 of 96

Current Approved Project list with Approved Amendments



LEAD /	AGENCY	ODO	Т						
PROJEC	T NAME	OR21	OR212: UPRR Structure - Rock Creek						
Proje	ect IDs		Projec	t Description			Project Type		
ODOT KEY	19356	On OR	212 east of I-205 from the UPRI	R structure to R	ock Creek near	OR224	Roadway and		
MTIP ID	70808	1.	ent repair including three inch i ds and other improvements as	•			bridge		
RTP ID		Origina	l Award)						
Ph	nase	Year	Fund Type	Federal	Minimum	Other	Total Amount		
				Amount	Local Match	Amount			
Purchase rig	ght of way	2018	NHPP (Z001)	\$62,502	\$7,154	\$0	\$69,656		
Purchase rig	ght of way	2018	ACP0 - Advance CN	\$49,586	\$5,675	\$0	\$55,261		
Constructio	n	2019	ACP0 - Advance CN	\$200,872	\$22,991	\$0	\$223,863		
Constructio	n	2019	NHPP (Z001)	\$3,622,776	\$414,643	\$0	\$4,037,419		
FY 18-21 Totals				\$3,935,736	\$450,463	\$0	\$4,386,199		
	Prior Years' Totals			\$1,193,059	\$136,551	\$0	\$1,329,610		
		E	stimated Project Cost (YOE\$)	\$5,128,795	\$587,014	\$0	\$5,715,809		

LEAD /	AGENCY	ODO	Т					
PROJEC	CT NAME	OR213 (82ND AVE) AT MADISON HIGH SCHOOL						
Proje	ect IDs		Projec	t Description			Project Type	
ODOT KEY	20507		e signal; rebuild and restripe ex	isting crosswall	k; add crosswal	ks and close a	Pedestrian	
MTIP ID	70981	drivew	ay.					
RTP ID								
Ph	nase	Year	Fund Type	Federal	Minimum	Other	Total Amount	
				Amount	Local Match	Amount		
Preliminary	engineering	2019	STBG - STATE	\$192,920	\$22,081	\$0	\$215,001	
Purchase rig	ght of way	2020	STBG - STATE	\$134,146	\$15,354	\$0	\$149,500	
Other		2020	STBG - STATE	\$9,870	\$1,130	\$0	\$11,000	
Constructio	n	2021	STBG - STATE	\$668,489	\$76,512	\$0	\$745,001	
FY 18-21 Totals			\$1,005,425	\$115,077	\$0	\$1,120,502		
	-					-		
	-	Е	Stimated Project Cost (YOE\$)	\$1,005,425	\$115,077	\$0	\$1,120,502	

Tuesday, June 05, 2018 Page 31 of 96

Current Approved Project list with Approved Amendments



LEAD /	AGENCY	ODO	ODOT						
PROJEC	CT NAME	OR213 (82nd Ave): SE Foster Rd - SE Lindy St							
Proje	ect IDs		Projec	t Description			Project Type		
ODOT KEY	21177		213 (82nd Ave) from SE Foster		, , ,		Roadway and		
MTIP ID	71035		y upgrade ADA ramps and add \$9,200,000 Original Award)	ress drainage as	s needed (HB20	17 Awarded	bridge		
RTP ID		_	-						
Ph	nase	Year	Fund Type	Federal	Minimum	Other	Total Amount		
				Amount	Local Match	Amount			
Preliminary	engineering	2018	ACP0 - Advance CN	\$1,076,760	\$123,240	\$0	\$1,200,000		
Purchase rig	ght of way	2019	ACP0 - Advance CN	\$1,983,033	\$226,967	\$0	\$2,210,000		
Other		2019	ACP0 - Advance CN	\$80,757	\$9,243	\$0	\$90,000		
Constructio	n	2020	ACP0 - Advance CN	\$5,114,610	\$585,390	\$0	\$5,700,000		
FY 18-21 Totals			\$8,255,160	\$944,840	\$0	\$9,200,000			
							-		
		E	stimated Project Cost (YOE\$)	\$8,255,160	\$944,840	\$0	\$9,200,000		

LEAD A	AGENCY	ODO	Т						
PROJEC	T NAME	OR21	OR213 Operational Improvements						
Proje	ect IDs		Projec	t Description			Project Type		
ODOT KEY	18757		amps signal replacement audib	•	•	lrainage at	Roadway and		
MTIP ID	70756	the inte	ersections of Foster Rd. Woods	ock Blvd and Fl	avel St.		bridge		
RTP ID									
Ph	ase	Year	Fund Type	Federal	Minimum	Other	Total Amount		
				Amount	Local Match	Amount			
Construction	n	2019	ACP0 - Advance CN	\$2,714,333	\$310,668	\$0	\$3,025,001		
FY 18-21 Totals				\$2,714,333	\$310,668	\$0	\$3,025,001		
			Prior Years' Totals \$1,502,080			\$0	\$1,674,000		
		E	Stimated Project Cost (YOE\$)	\$4,216,413	\$482,588	\$0	\$4,699,001		

LEAD A	AGENCY	ODO	Τ						
PROJEC	PROJECT NAME		OR217/OR224: Bridge Rail Retrofit						
Proje	ect IDs		Projec	t Description			Project Type		
ODOT KEY	19918	Bridge	rail retrofit bridges 16134 1614	13 09623			Roadway and		
MTIP ID	70867						bridge		
RTP ID									
Ph	ase	Year	Fund Type	Federal	Minimum	Other	Total Amount		
				Amount	Local Match	Amount			
Construction	n	2018	State STP (M240)	\$1,459,907	\$167,093	\$0	\$1,627,000		
			FY 18-21 Totals	\$1,459,907	\$167,093	\$0	\$1,627,000		
			Prior Years' Totals	\$291,623	\$33,378	\$0	\$325,001		
		E	stimated Project Cost (YOE\$)	\$1,751,530	\$200,471	\$0	\$1,952,001		

Tuesday, June 05, 2018 Page 32 of 96

Current Approved Project list with Approved Amendments



LEAD /	AGENCY	ODO	Т						
PROJEC	CT NAME	OR21	OR217: OR210 SW Scholl's Ferry Rd - SW 72nd Ave						
Proje	ect IDs		Projec	t Description			Project Type		
ODOT KEY	21179	On OR	217 from about 72nd Ave to SV	V Scholl's Ferry	Road (OR210)	construct New	Roadway and		
MTIP ID	71034	NB aux	iliary lane segments (HB2017 av	warded Project	\$54,000,000 or	riginal award)	bridge		
RTP ID									
Ph	nase	Year	Fund Type	Federal	Minimum	Other	Total Amount		
				Amount	Local Match	Amount			
Preliminary	engineering	2018	ACP0 - Advance CN	\$8,434,620	\$965,380	\$0	\$9,400,000		
Preliminary	engineering	2018	OTHER - LOCAL	\$0	\$0	\$2,500,000	\$2,500,000		
			FY 18-21 Totals	\$8,434,620	\$965,380	\$2,500,000	\$11,900,000		
	<u> </u>	•							
	-	E	stimated Project Cost (YOE\$)	\$8,434,620	\$965,380	\$2,500,000	\$11,900,000		

LEAD A	AGENCY	ODO:	Т						
PROJECT NAME		OR21	OR217: SW Allen Blvd & SW Denny Rd Intrchgs						
Proje	ect IDs		Projec	t Description			Project Type		
ODOT KEY	18761	Ilumina	ation upgrades				Roadway and		
MTIP ID	70760						bridge		
RTP ID		1							
Ph	nase	Year	Fund Type	Federal	Minimum	Other	Total Amount		
				Amount	Local Match	Amount			
Constructio	n	2018	State STP (M240)	\$140,876	\$16,124	\$0	\$157,000		
			FY 18-21 Totals	\$140,876	\$16,124	\$0	\$157,000		
		_	Prior Years' Totals	\$43,070	\$4,930	\$0	\$48,000		
		E	stimated Project Cost (YOE\$)	\$183,946	\$21,054	\$0	\$205,000		

LEAD /	AGENCY	ODO	Т						
PROJEC	CT NAME	OR21	OR219 at Laurel Midway and I-84 at Fairview Ramp						
Proje	Project IDs		Projec	t Description			Project Type		
ODOT KEY	20719		High Friction Surface Treatment (HFST) application pilot project to reduce the Roadway and						
MTIP ID	71025	severity	/				bridge		
RTP ID		1							
Ph	nase	Year	Fund Type	Federal	Minimum	Other	Total Amount		
				Amount	Local Match	Amount			
Preliminary	engineering	2018	SEC 164 (100%)	\$5,000	\$0	\$0	\$5,000		
Constructio	n	2019	SEC 164 (100%)	\$167,000	\$0	\$0	\$167,000		
			FY 18-21 Totals	\$172,000	\$0	\$0	\$172,000		
							·		
		E	stimated Project Cost (YOE\$)	\$172,000	\$0	\$0	\$172,000		

Tuesday, June 05, 2018 Page 33 of 96

Current Approved Project list with Approved Amendments



LEAD /	AGENCY	ODO	Т					
PROJEC	CT NAME	OR224 AT LAKE/HARMONY						
Proje	ect IDs		Projec	t Description			Project Type	
ODOT KEY	20454	Replac	e overhead flasher with ground	l mounted adva	nce flashers.		Roadway and	
MTIP ID	70997	+					bridge	
RTP ID								
Ph	nase	Year	Fund Type	Federal	Minimum	Other	Total Amount	
				Amount	Local Match	Amount		
Preliminary	engineering	2020	STBG - STATE	\$49,466	\$5,662	\$0	\$55,128	
Constructio	n	2021	STBG - STATE	\$48,409	\$5,541	\$0	\$53,950	
			FY 18-21 Totals	\$97,875	\$11,203	\$0	\$109,078	
		E	stimated Project Cost (YOE\$)	\$97,875	\$11,203	\$0	\$109,078	

LEAD A	AGENCY	ODO	Γ							
PROJEC	CT NAME	OR8 a	OR8 at OR219 and SE 44TH Ave (Hillsboro)							
Proje	ect IDs		Projec	t Description			Project Type			
ODOT KEY	18791	On OR8	3 at OR219 and at SE 44th and	45th Aves in Hil	Isboro replace s	signal at	Roadway and			
MTIP ID	70764		n add a striped island and cand ped flashing beacon with RRFE		-		bridge			
RTP ID		<b>]</b> '	cplace pea hashing season man had by pea hybrid season at 44th 45th Me							
Ph	nase	Year	Fund Type	Federal Amount	Minimum Local Match	Other Amount	Total Amount			
Purchase rig	ght of way	2018	HSIP (100%)	\$165,000	\$0	\$0	\$165,000			
Constructio	n	2019	HSIP (100%)	\$1,736,400	\$0	\$0	\$1,736,400			
			FY 18-21 Totals	\$1,901,400	\$0	\$0	\$1,901,400			
	<u> </u>	·	Prior Years' Totals	\$800,000	\$0	\$0	\$800,000			
		E	stimated Project Cost (YOE\$)	\$2,701,400	\$0	\$0	\$2,701,400			

LEAD /	AGENCY	ODO	Т					
PROJEC	CT NAME	OR8 AT RIVER ROAD						
Proje	ect IDs		Projec	t Description			Project Type	
ODOT KEY	20451	Full sig	nal upgrade with illumination a	and ADA improv	ements.		Roadway and	
MTIP ID	70996						bridge	
RTP ID								
Ph	nase	Year	Fund Type	Federal	Minimum	Other	Total Amount	
				Amount	Local Match	Amount		
Preliminary	engineering	2019	STBG - STATE	\$253,826	\$29,052	\$0	\$282,878	
Purchase rig	ght of way	2020	STBG - STATE	\$82,146	\$9,402	\$0	\$91,548	
Constructio	n	2021	STBG - STATE	\$725,213	\$83,004	\$0	\$808,217	
FY 18-21 Totals			\$1,061,185	\$121,458	\$0	\$1,182,643		
	Estimated Project Cost (YOE\$)				\$121,458	\$0	\$1,182,643	

Tuesday, June 05, 2018 Page 34 of 96

Current Approved Project list with Approved Amendments



LEAD /	AGENCY	ODO	Т						
PROJEC	CT NAME	OR8	OR8 CORRIDOR SAFETY AND ACCESS TO TRANSIT II						
Proje	ect IDs		Projec	t Description			Project Type		
ODOT KEY	20328		ve safety and access to transit for	•	•	_	Active		
MTIP ID	70945		s: bike lane from SW 182nd Ave ted walkway and bike lane acro		•	rossings and	Transportation		
RTP ID			·		_				
Ph	nase	Year	Fund Type	Federal	Minimum	Other	Total Amount		
				Amount	Local Match	Amount			
Preliminary	engineering	2019	STBG - STATE	\$555,264	\$63,552	\$0	\$618,816		
Purchase rig	ght of way	2020	STBG - STATE	\$26,919	\$3,081	\$0	\$30,000		
Constructio	n	2021	STBG - STATE	\$2,776,322	\$317,762	\$0	\$3,094,084		
FY 18-21 Totals			\$3,358,505	\$384,395	\$0	\$3,742,900			
		<u>'</u>		_			-		
	Estimated Project Cost (YOE\$)			\$3,358,505	\$384,395	\$0	\$3,742,900		

LEAD /	AGENCY	ODO	Т					
PROJEC	CT NAME	OR8: SE Minter Bridge Rd - SE 73rd Ave						
Proje	ect IDs		Projec	t Description			Project Type	
ODOT KEY	21247		thern Hillsboro on OR8 repave r		•			
MTIP ID	71042		rds and address drainage as nee Il Award)	eded (HB2017 A	warded Project	: \$1,500,000		
RTP ID			,					
Ph	nase	Year	Fund Type	Federal	Minimum	Other	Total Amount	
				Amount	Local Match	Amount		
Preliminary	engineering	2019	ACP0 - Advance CN	\$1,345,950	\$154,050	\$0	\$1,500,000	
FY 18-21 Totals				\$1,345,950	\$154,050	\$0	\$1,500,000	
		_				_		
		E	Estimated Project Cost (YOE\$)	\$1,345,950	\$154,050	\$0	\$1,500,000	

LEAD /	AGENCY	ODO:	Т				(		
PROJEC	CT NAME	OR8:	OR8: SW 10TH - SW 110TH						
Proje	ect IDs		Projec	t Description			Project Type		
ODOT KEY	18794	System	natic safety improvements				Roadway and		
MTIP ID	70766	1					bridge		
RTP ID									
Ph	nase	Year	Fund Type	Federal	Minimum	Other	Total Amount		
				Amount	Local Match	Amount			
Constructio	n	2019	State STP (M240)	\$333,796	\$38,204	\$0	\$372,000		
Constructio	n	2019	HSIP (100%)	\$1,053,100	\$0	\$0	\$1,053,100		
			FY 18-21 Totals	\$1,386,896	\$38,204	\$0	\$1,425,100		
	<u> </u>		Prior Years' Totals \$437,500 \$0			\$0	\$437,500		
		E	stimated Project Cost (YOE\$)	\$1,824,396	\$38,204	\$0	\$1,862,600		

Tuesday, June 05, 2018 Page 35 of 96

Current Approved Project list with Approved Amendments



LEAD /	AGENCY	ODO:	Т							
PROJEC	CT NAME	OR8:	OR8: SW 115th Ave (Beaverton) - SW 192nd Ave							
Proje	ect IDs		Projec	t Description			Project Type			
ODOT KEY	18839	Sidewa	alk infill and improvements Sign	al priority bus s	top relocations	bus pads	Active			
MTIP ID	70780	mobilit	y improvements and enhanced	pedestrian cros	ssing		Transportation			
RTP ID										
Ph	nase	Year	Fund Type	Federal	Minimum	Other	Total Amount			
				Amount	Local Match	Amount				
Constructio	n	2018	State STP (M240)	\$952,215	\$108,985	\$0	\$1,061,200			
Constructio	n	2018	OTHER	\$0	\$0	\$230,000	\$230,000			
			FY 18-21 Totals	\$952,215	\$108,985	\$230,000	\$1,291,200			
			Prior Years' Totals	\$496,027	\$56,773	\$0	\$552,800			
		E	stimated Project Cost (YOE\$)	\$1,448,242	\$165,758	\$230,000	\$1,844,000			

LEAD /	AGENCY	ODO	Т						
PROJEC	CT NAME	OR8:	OR8: SW Hocken Ave - SW Short St						
Proje	ect IDs		Projec	t Description			Project Type		
ODOT KEY	18758	Design	and construct streetscape safe	ty and operatio	nal improveme	ents	Roadway and		
MTIP ID	70757						bridge		
RTP ID									
Ph	nase	Year	Fund Type	Federal	Minimum	Other	Total Amount		
				Amount	Local Match	Amount			
Constructio	n	2019	OTHER - LOCAL	\$0	\$0	\$650,000	\$650,000		
Constructio	n	2019	State STP (M240)	\$595,807	\$68,193	\$0	\$664,000		
Constructio	n	2019	STP - Urban	\$1,974,955	\$226,042	\$0	\$2,200,997		
FY 18-21 Totals			\$2,570,762	\$294,235	\$650,000	\$3,514,997			
	Prior Years' Totals			\$1,915,736	\$219,264	\$0	\$2,135,000		
		Е	stimated Project Cost (YOE\$)	\$4,486,498	\$513,499	\$650,000	\$5,649,997		

LEAD A	AGENCY	ODO <sup>-</sup>	Γ					
PROJEC	CT NAME	OR99E OVER UPRR AT BALDWIN STREET BRIDGE						
Proje	ect IDs		Projec	t Description			Project Type	
ODOT KEY	20487		s the structural and safety issu	-	•		Roadway and	
MTIP ID	70978	and sea	I spalls and cracks; and other n	neasures for sei	smic retrofitting	g.	bridge	
RTP ID		1						
Pł	nase	Year	Fund Type	Federal	Minimum	Other	Total Amount	
				Amount	Local Match	Amount		
Preliminary	engineering	2018	NHPP (Z001)	\$501,435	\$57,391	\$0	\$558,826	
Purchase rig	ght of way	2019	NHPP (Z001)	\$137,513	\$15,739	\$0	\$153,252	
Constructio	n	2020	NHPP (Z001)	\$2,396,894	\$274,335	\$0	\$2,671,229	
FY 18-21 Totals			\$3,035,842	\$347,465	\$0	\$3,383,307		
Estimated Project Co			stimated Project Cost (YOE\$)	\$3,035,842	\$347,465	\$0	\$3,383,307	

Tuesday, June 05, 2018 Page 36 of 96

Current Approved Project list with Approved Amendments



LEAD A	AGENCY	ODO	Т						
PROJEC	T NAME	OR99	OR99E Railroad Tunnel Illumination and ITS						
Proje	ect IDs		Projec	t Description			Project Type		
ODOT KEY	ODOT KEY 18759 Illumination upgrades and queue warning ITS.						Roadway and		
MTIP ID	70758						bridge		
RTP ID									
Ph	nase	Year	Fund Type	Federal	Minimum	Other	Total Amount		
				Amount	Local Match	Amount			
Construction	n	2018	State STP (M240)	\$1,334,285	\$152,715	\$0	\$1,487,000		
			FY 18-21 Totals	\$1,334,285	\$152,715	\$0	\$1,487,000		
			Prior Years' Totals	\$406,477	\$46,523	\$0	\$453,000		
		Е	Stimated Project Cost (YOE\$)	\$1,740,762	\$199,238	\$0	\$1,940,000		

LEAD /	AGENCY	ODOT							
PROJEC	CT NAME	OR99E	OR99E:Rockfall - Oregon City Tunnel to Old Canemah Park						
Proje	ect IDs		Projec	t Description			Project Type		
ODOT KEY	18769		9E near Oregon City inspect ar	•	•		Roadway and		
MTIP ID	70801	1	g loose rock and vegetation. R adside ditch	ock bolting as r	needed and clea	r catchment	bridge		
RTP ID									
Ph	nase	Year	Fund Type	Federal	Minimum	Other	Total Amount		
				Amount	Local Match	Amount			
Other		2018	STATE-GEN	\$0	\$0	\$200,000	\$200,000		
Constructio	n	2018	STBG - STATE	\$1,086,061	\$124,305	\$0	\$1,210,366		
Constructio	n	2018	ACP0 - Advance CN	\$468,960	\$53,675	\$0	\$522,635		
FY 18-21 Tot				\$1,555,021	\$177,980	\$200,000	\$1,933,001		
Prior Years' Tota			Prior Years' Totals	\$283,547	\$32,453	\$0	\$316,000		
		Es	timated Project Cost (YOE\$)	\$1,838,568	\$210,433	\$200,000	\$2,249,001		

LEAD /	AGENCY	ODO	Т					
PROJEC	CT NAME	OR99W (BARBUR BLVD) AT SW CAPITOL HWY						
Proje	ect IDs		Projec	t Description			Project Type	
ODOT KEY	20438		it NB left turns from OR99W on	•		_	Roadway and	
MTIP ID	70991	_	dle; Install EB right turn lane ar gaps and striping; Add/improv	_			bridge	
RTP ID								
Ph	nase	Year	Fund Type	Federal	Minimum	Other	Total Amount	
				Amount	Local Match	Amount		
Preliminary	engineering	2018	HSIP (100%)	\$720,100	\$0	\$0	\$720,100	
Purchase rig	ght of way	2019	HSIP (100%)	\$139,000	\$0	\$0	\$139,000	
Constructio	n	2021	HSIP (100%)	\$2,116,600	\$0	\$0	\$2,116,600	
FY 18-21 Totals			\$2,975,700	\$0	\$0	\$2,975,700		
	Estimated Project Cost (YOE\$)				\$0	\$0	\$2,975,700	

Tuesday, June 05, 2018 Page 37 of 96

Current Approved Project list with Approved Amendments



LEAD /	AGENCY	ODO	Т					
PROJEC	CT NAME	OR99	OR99W (BARBUR BLVD): MP 4.08 TO MP 7.55					
Proje	ect IDs		Projec	t Description			Project Type	
ODOT KEY	20441		illumination at 60th Ave; 64th A		•		Roadway and	
MTIP ID	70994		orized backplates and suppleme apitol Hill Rd; 19th Ave; 24th Av	_	_		bridge	
RTP ID		Ave						
Ph	nase	Year	Fund Type	Federal	Minimum	Other	Total Amount	
				Amount	Local Match	Amount		
Preliminary	engineering	2018	HSIP (100%)	\$52,700	\$0	\$0	\$52,700	
Purchase rig	ght of way	2019	HSIP (100%)	\$11,500	\$0	\$0	\$11,500	
Constructio	n	2021	HSIP (100%)	\$365,200	\$0	\$0	\$365,200	
FY 18-21 Totals			\$429,400	\$0	\$0	\$429,400		
	Estimated Project Cost (YOE\$)			\$429,400	\$0	\$0	\$429,400	

LEAD /	AGENCY	ODO	Т					
PROJEC	CT NAME	OR99W (BARBUR BLVD): MP 7.58 TO MP 15.00						
Proje	ect IDs		Projec	t Description			Project Type	
ODOT KEY	20440		illumination; reflectorized back	•			Roadway and	
MTIP ID	70993		locations within the project line ed/permissive left turns to pro-	•	•		bridge	
RTP ID		-						
Ph	nase	Year	Fund Type	Federal	Minimum	Other	Total Amount	
				Amount	Local Match	Amount		
Preliminary	engineering	2018	HSIP (100%)	\$245,500	\$0	\$0	\$245,500	
Purchase rig	ght of way	2019	HSIP (100%)	\$61,900	\$0	\$0	\$61,900	
Constructio	n	2021	HSIP (100%)	\$1,142,600	\$0	\$0	\$1,142,600	
		FY 18-21 Totals	\$1,450,000	\$0	\$0	\$1,450,000		
		E	stimated Project Cost (YOE\$)	\$1,450,000	\$0	\$0	\$1,450,000	

LEAD AGENCY		ODO	Т						
PROJEC	CT NAME	OR99W (BARBUR BLVD): MP 8.01 TO MP 11.50							
Proje	ect IDs		Project Description						
ODOT KEY	20439		Illumination at 72nd Ave; Main	•	-	ol; Walnut;	Roadway and		
MTIP ID	70992	Frewing	g; Garrett; Park; Royalty Parkwa	ay; and Durham	Rd.		bridge		
RTP ID									
Ph	nase	Year	Fund Type	Federal	Minimum	Other	Total Amount		
				Amount	Local Match	Amount			
Preliminary	engineering	2018	HSIP (100%)	\$208,694	\$0	\$17,606	\$226,300		
Purchase rig	ght of way	2019	HSIP (100%)	\$126,803	\$0	\$10,698	\$137,501		
Other		2020	HSIP (100%)	\$3,504	\$0	\$296	\$3,800		
Constructio	n	2021	HSIP (100%)	\$746,429	\$0	\$62,971	\$809,400		
FY 18-21 Totals				\$1,085,430	\$0	\$91,571	\$1,177,001		
		E	Estimated Project Cost (YOE\$)	\$1,085,430	\$0	\$91,571	\$1,177,001		

Tuesday, June 05, 2018 Page 38 of 96

Current Approved Project list with Approved Amendments



LEAD /	AGENCY	ODO	Т					
PROJEC	CT NAME	OR99W (PACIFIC HWY WEST) AT SW 72ND						
Proje	Project IDs		Projec	t Description			Project Type	
ODOT KEY	20432	Design	partial signal rebuild; channelia	ze 72nd right tu	rn lane; illumin	ation; ADA;	Roadway and	
MTIP ID	70987	and ne	w crosswalk on SW leg of inters	ection			bridge	
RTP ID								
Ph	nase	Year	Fund Type	Federal	Minimum	Other	Total Amount	
				Amount	Local Match	Amount		
Preliminary	engineering	2018	HSIP (100%)	\$136,500	\$0	\$0	\$136,500	
F			FY 18-21 Totals	\$136,500	\$0	\$0	\$136,500	
	<u> </u>							
		E	stimated Project Cost (YOE\$)	\$136,500	\$0	\$0	\$136,500	

LEAD /	AGENCY	ODO.	Γ							
PROJEC	CT NAME	OR99	OR99W AT DURHAM RD							
Proje	Project IDs		Projec	t Description			Project Type			
ODOT KEY	20436	Signal I	Upgrade with ADA improvemer	Roadway and						
MTIP ID	70989	1					bridge			
RTP ID										
Ph	nase	Year	Fund Type	Federal	Minimum	Other	Total Amount			
				Amount	Local Match	Amount				
Preliminary	engineering	2018	STBG - STATE	\$217,261	\$24,866	\$0	\$242,127			
Purchase rig	ght of way	2019	STBG - STATE	\$31,251	\$3,577	\$0	\$34,828			
Constructio	n	2021	STBG - STATE	\$620,747	\$71,047	\$0	\$691,794			
			FY 18-21 Totals	\$869,259	\$99,490	\$0	\$968,749			
							-			
	Estimated Project Cost (YOE\$)				\$99,490	\$0	\$968,749			

LEAD A	AGENCY	ODO	Т						
PROJEC	CT NAME	OR99	OR99W SB Ramp to I-5 SB (Capital Hwy Intchg)						
Proje	ect IDs		Projec	t Description			Project Type		
ODOT KEY	<b>DOT KEY</b> 20702 In SW Portland on OR99W at SW Cap				on SB Ramp to I	l-5 preserve	Roadway and		
MTIP ID	71016	deck w	ith structural overlay				bridge		
RTP ID									
Ph	nase	Year	Fund Type	Federal	Minimum	Other	Total Amount		
				Amount	Local Match	Amount			
Preliminary	engineering	2018	ACP0 - Advance CN	\$35,892	\$4,108	\$0	\$40,000		
Constructio	n	2019	ACP0 - Advance CN	\$330,206	\$37,794	\$0	\$368,000		
FY			FY 18-21 Totals	\$366,098	\$41,902	\$0	\$408,000		
			Estimated Project Cost (YOE\$) \$366,098 \$41,902 \$0				\$408,000		

Tuesday, June 05, 2018 Page 39 of 96

Current Approved Project list with Approved Amendments



LEAD A	AGENCY	ODO	Т							
PROJEC	TNAME	OR99	OR99W: I-5 - MCDONALD BIKE PED INFILL							
Proje	ect IDs		Projec	t Description			Project Type			
ODOT KEY	20437		idewalk and bike lane gaps alor	-	njunction with	the	Active			
MTIP ID	70990	paveme	ent preservation project planne	d in the area.			Transportation			
RTP ID										
Ph	ase	Year	Fund Type	Federal Amount	Minimum Local Match	Other Amount	Total Amount			
Construction	n	2020	STBG - STATE	\$884,738	\$101,262	\$0	\$986,000			
FY 18-21 Totals				\$884,738	\$101,262	\$0	\$986,000			
	·	Е	stimated Project Cost (YOE\$)	\$884,738	\$101,262	\$0	\$986,000			

LEAD A	AGENCY	ODO	ODOT						
PROJEC	CT NAME	OR99	OR99W: I-5 - MCDONALD ST						
Proje	ect IDs		Projec	ct Description			Project Type		
ODOT KEY	20435	Repave	e roadway; upgrade ADA ramp	s to current star	ndards; improve	access	Roadway and		
MTIP ID	70988	_	ement; and address drainage an/Main.	s needed. Includ	des full signal up	ograde at	bridge		
RTP ID									
Ph	nase	Year	Fund Type	Federal	Minimum	Other	Total Amount		
				Amount	Local Match	Amount			
Preliminary	engineering	2018	NHPP (Z001)	\$1,725,435	\$197,484	\$0	\$1,922,919		
Purchase rig	ght of way	2019	NHPP (Z001)	\$986,649	\$112,926	\$0	\$1,099,575		
Constructio	n	2020	ACP0 - Advance CN	\$897,300	\$102,700	\$0	\$1,000,000		
Constructio	n	2020	NHPP (Z001)	\$6,617,413	\$757,393	\$0	\$7,374,806		
FY 18-21 Totals			\$10,226,797	\$1,170,503	\$0	\$11,397,300			
		E	stimated Project Cost (YOE\$)	\$10,226,797	\$1,170,503	\$0	\$11,397,300		

LEAD /	LEAD AGENCY		Т						
PROJEC	CT NAME	OR99	OR99W: SW NAITO PKWY - SW HUBER ST PHASE 2						
Proje	ect IDs		Projec	t Description			Project Type		
ODOT KEY	21071	Erect to	wo overhead signs to increase s	sign visibility an	d improve way	finding	Roadway and		
MTIP ID	71029						bridge		
RTP ID									
Ph	nase	Year	Fund Type	Federal	Minimum	Other	Total Amount		
				Amount	Local Match	Amount			
Purchase rig	ght of way	2018	HSIP (100%)	\$50,000	\$0	\$0	\$50,000		
Other		2018	HSIP (100%)	\$20,000	\$0	\$0	\$20,000		
Constructio	n	2019	ACP0 (100%)	\$543,000	\$0	\$0	\$543,000		
FY 18-21 Totals			\$613,000	\$0	\$0	\$613,000			
	Prior Years' Totals			\$162,000	\$0	\$0	\$162,000		
		Е	stimated Project Cost (YOE\$)	\$775,000	\$0	\$0	\$775,000		

Tuesday, June 05, 2018 Page 40 of 96

Current Approved Project list with Approved Amendments



LEAD AGENCY		ODO.	Т							
PROJEC	CT NAME	OR99	OR99W: Tualatin River Northbound Bridge							
Proje	ect IDs		Projec	t Description			Project Type			
ODOT KEY	20471	On OR	99W near King City replace the	current structu	ral overlay (HB2	2017	Roadway and			
MTIP ID	70999	Awarde	ed Project \$1,202,900 Original A	Award).			bridge			
RTP ID										
Ph	nase	Year	Fund Type	Federal	Minimum	Other	Total Amount			
				Amount	Local Match	Amount				
Preliminary	engineering	2018	NHPP (Z001)	\$169,141	\$19,359	\$0	\$188,500			
Constructio	n	2020	ACP0 - Advance CN	\$1,079,362	\$123,538	\$0	\$1,202,900			
FY 18-21 Totals				\$1,248,503	\$142,897	\$0	\$1,391,400			
		E	stimated Project Cost (YOE\$)	\$1,248,503	\$142,897	\$0	\$1,391,400			

LEAD A	AGENCY	ODOT	Γ						
PROJEC	CT NAME	REGIO	REGION 1 BIKE PED CROSSINGS						
Proje	ect IDs		Projec	t Description			Project Type		
ODOT KEY	20479	Bike an	d pedestrian improvements at	select locations	on 82nd Ave (	OR-213);	Active		
MTIP ID	71005	_	hlin (OR-99E) and on Powell (Lition; crosswalks; tree trimming	•	•		Transportation		
RTP ID		improve			, ,	•			
Ph	nase	Year	Fund Type	Federal Amount	Minimum Local Match	Other Amount	Total Amount		
Purchase rig	ght of way	2019	HSIP (100%)	\$74,000	\$0	\$0	\$74,000		
Constructio	n	2020	HSIP (100%)	\$1,643,400	\$0	\$0	\$1,643,400		
			FY 18-21 Totals	\$1,717,400	\$0	\$0	\$1,717,400		
			Prior Years' Totals	\$581,600	\$0	\$0	\$581,600		
		Es	stimated Project Cost (YOE\$)	\$2,299,000	\$0	\$0	\$2,299,000		

LEAD A	AGENCY	ODO	Т						
PROJEC	T NAME	Regio	Region 1 Bridge Screening Project						
Proje	ect IDs		Projec	t Description			Project Type		
ODOT KEY	21019		ous locations in the Metro region		of bridge protec	tive	Roadway and		
MTIP ID	71023	screeni	ng and bridge rail repair/replac	ement			bridge		
RTP ID									
Ph	iase	Year	Fund Type	Federal	Minimum	Other	Total Amount		
				Amount	Local Match	Amount			
Construction	n	2019	ACP0 - Advance CN	\$2,444,958	\$279,836	\$0	\$2,724,794		
			FY 18-21 Totals	\$2,444,958	\$279,836	\$0	\$2,724,794		
	<u> </u>	_	Prior Years' Totals	\$148,959	\$17,049	\$0	\$166,008		
		E	stimated Project Cost (YOE\$)	\$2,593,917	\$296,885	\$0	\$2,890,802		

Tuesday, June 05, 2018 Page 41 of 96

Current Approved Project list with Approved Amendments



LEAD A	AGENCY	ODO	Γ								
PROJEC	T NAME	Regio	Region 1 Rural Intersections and Curve Warning Signs								
Proje	ect IDs		Projec	t Description			Project Type				
ODOT KEY	19812	Install a	and/or update advance warnin	Transportation							
MTIP ID	70863	_	nd safety treatments at various hroughout Region 1 (PGB):	rural intersection	ons roadway de	epartures and	System Management				
RTP ID							Operations				
Ph	iase	Year	Fund Type	Federal	Minimum	Other	Total Amount				
				Amount	Local Match	Amount					
Constructio	n	2019	HSIP (100%)	\$521,210	\$0	\$0	\$521,210				
Constructio	n	2019	ACP0 (100%)	\$795,178	\$0	\$0	\$795,178				
			FY 18-21 Totals	\$1,316,388	\$0	\$0	\$1,316,388				
			Prior Years' Totals	\$199,877	\$0	\$0	\$199,877				
		E	stimated Project Cost (YOE\$)	\$1,516,265	\$0	\$0	\$1,516,265				

LEAD A	AGENCY	ODO	Т						
PROJEC	T NAME	Regio	Regional Active Traffic Management (ATM) Project						
Proje	ect IDs		Projec	t Description			Project Type		
ODOT KEY	19100	Design	ITS System				Transportation		
MTIP ID	70786	+					System		
IVITIF ID	70780	1					Management		
RTP ID							Operations		
Ph	nase	Year	Fund Type	Federal	Minimum	Other	Total Amount		
				Amount	Local Match	Amount			
Other		2018	NHPP (92.22%)	\$59,943	\$5,057	\$0	\$65,000		
FY 18-21 Totals				\$59,943	\$5,057	\$0	\$65,000		
			Prior Years' Totals	\$13,607,782	\$189,443	\$1,680,000	\$15,477,225		
		Е	stimated Project Cost (YOE\$)	\$13,667,725	\$194,500	\$1,680,000	\$15,542,225		

LEAD A	AGENCY	ODO	Т					
PROJEC	T NAME	Regional ITS Communications Infrastructure (ODOT)						
Proje	ect IDs		Projec	t Description			Project Type	
ODOT KEY	18316	Compl	ete gaps and deficiencies ident	ified in the regi	on ITS commun	ications Plan	Transportation	
MTIP ID	70653	1					System	
WITH ID	70055						Management	
RTP ID							Operations	
Ph	iase	Year	Fund Type	Federal	Minimum	Other	Total Amount	
				Amount	Local Match	Amount		
Constructio	n	2018	STP - Urban	\$530,000	\$60,661	\$0	\$590,661	
FY 18-21 Totals			\$530,000	\$60,661	\$0	\$590,661		
Est			stimated Project Cost (YOE\$)	\$530,000	\$60,661	\$0	\$590,661	

Tuesday, June 05, 2018 Page 42 of 96

Current Approved Project list with Approved Amendments



LEAD /	AGENCY	ODO.	Т						
PROJEC	CT NAME	REGIO	REGIONWIDE ITS IMPROVEMENTS AND UPGRADES						
Proje	ect IDs		Projec	t Description			Project Type		
ODOT KEY	20474	Install	new or upgraded variable mess	age signs (VMS)	); travel-time si	gns;	Transportation		
MTIP ID	71002		k/communication technology; and the communication technology; and the community at various locations		igent transporta	ation system	System Management		
RTP ID					Operations				
Ph	nase	Year	Fund Type	Federal Amount	Minimum Local Match	Other Amount	Total Amount		
Preliminary	engineering	2019	STBG - STATE	\$156,669	\$17,931	\$0	\$174,600		
Constructio	n	2020	STBG - STATE	\$1,410,017	\$161,383	\$0	\$1,571,400		
FY 18-21 Totals				\$1,566,686	\$179,314	\$0	\$1,746,000		
	Estimated Project Cost (YOE\$)				\$179,314	\$0	\$1,746,000		

LEAD /	AGENCY	ODO.	Т						
PROJEC	T NAME	ROAD	ROAD SAFETY AUDIT IMPLEMENTATION						
Proje	ect IDs		Projec	t Description			Project Type		
ODOT KEY	ODOT KEY 20414 Address unanticipated safety improvements as identified						Roadway and		
MTIP ID	70970						bridge		
RTP ID									
Ph	nase	Year	Fund Type	Federal	Minimum	Other	Total Amount		
				Amount	Local Match	Amount			
Other		2019	HSIP (100%)	\$0	\$0	\$1,719,244	\$1,719,244		
FY 18-21 Total				\$0	\$0	\$1,719,244	\$1,719,244		
		E	Estimated Project Cost (YOE\$) \$0 \$0 \$1,719			\$1,719,244	\$1,719,244		

LEAD A	AGENCY	ODO.	Т							
PROJEC	CT NAME	RUMI	RUMBLE STRIPS (ODOT)							
Proje	ect IDs		Projec	t Description			Project Type			
ODOT KEY	20341		centerline rumble strips and in		-		Roadway and			
MTIP ID	70955		26; OR-8; I-205; I-405; OR-99E; ; HWY-173 (Timberline); OR-21	•		13; OR-211;	bridge			
RTP ID			, , , , , , , , , , , , , , , , , , , ,	,						
Pł	nase	Year	Fund Type	Federal	Minimum	Other	Total Amount			
				Amount	Local Match	Amount				
Preliminary	engineering	2018	HSIP (100%)	\$150,600	\$0	\$0	\$150,600			
Constructio	n	2019	HSIP (100%)	\$950,854	\$0	\$0	\$950,854			
FY 18-21 Totals			\$1,101,454	\$0	\$0	\$1,101,454				
	Estimated Project Cost (YOE\$)				\$0	\$0	\$1,101,454			

Tuesday, June 05, 2018 Page 43 of 96

Current Approved Project list with Approved Amendments



LEAD A	LEAD AGENCY		ODOT								
PROJEC	CT NAME	RUMBLE STRIPS AND CONFLICT MARKINGS (COP/WASH CO)									
Proje	ect IDs		Projec	t Description			Project Type				
ODOT KEY	20340	Install	centerline rumble strips; green	conflict markin	gs and/or profil	e edge line	Roadway and				
MTIP ID	70954	paveme	ent markings at various location	is in Portland.			bridge				
RTP ID											
Pł	nase	Year	Fund Type	Federal	Minimum	Other	Total Amount				
				Amount	Local Match	Amount					
Preliminary	engineering	2018	HSIP (100%)	\$52,658	\$0	\$4,442	\$57,100				
Constructio	n	2019	HSIP (100%)	\$587,903	\$0	\$49,598	\$637,501				
FY			FY 18-21 Totals	\$640,561	\$0	\$54,040	\$694,601				
		E	stimated Project Cost (YOE\$)	\$640,561	\$0	\$54,040	\$694,601				

LEAD /	AGENCY	ODO.	Т						
PROJEC	CT NAME	RURAL INTERSECTION AND CURVE WARNING (CLACKAMAS)							
Proje	ect IDs		Projec	t Description			Project Type		
ODOT KEY 20398 Install and or update advance warn				g signs; intersec	tion signs; and	other street	Roadway and		
MTIP ID	70964	_	nd safety treatments at various ves throughout Clackamas Cou		ons; roadway d	epartures	bridge		
RTP ID			•	·					
Ph	nase	Year	Fund Type	Federal	Minimum	Other	Total Amount		
				Amount	Local Match	Amount			
Preliminary	engineering	2018	HSIP (100%)	\$256,833	\$0	\$21,667	\$278,500		
Other		2018	HSIP (100%)	\$2,674	\$0	\$226	\$2,900		
Constructio	n	2019	HSIP (100%)	\$1,372,943	\$0	\$115,826	\$1,488,769		
FY 18-21 Totals			\$1,632,450	\$0	\$137,719	\$1,770,169			
			stimated Project Cost (YOE\$)	\$1,632,450	\$0	\$137,719	\$1,770,169		

LEAD /	AGENCY	ODO.	Т							
PROJEC	T NAME	RURA	RURAL INTERSECTION AND CURVE WARNING (WASHINGTON)							
Proje	ect IDs		Projec	t Description			Project Type			
ODOT KEY 20399 Install and or update advance warni				g signs; intersec	tion signs; and	other street	Roadway and			
MTIP ID	70965	-	nd safety treatments at various ves throughout Washington Co		ons; roadway d	epartures	bridge			
RTP ID										
Ph	iase	Year	Fund Type	Federal	Minimum	Other	Total Amount			
				Amount	Local Match	Amount				
Preliminary	engineering	2018	HSIP (100%)	\$31,355	\$0	\$2,645	\$34,000			
Constructio	n	2019	HSIP (100%)	\$113,105	\$0	\$9,542	\$122,647			
FY 18-21 Totals			\$144,460	\$0	\$12,187	\$156,647				
Estimated Project Cost (YOE\$)			stimated Project Cost (YOE\$)	\$144,460	\$0	\$12,187	\$156,647			

Tuesday, June 05, 2018 Page 44 of 96

Current Approved Project list with Approved Amendments



LEAD A	AGENCY	ODO.	ODOT							
PROJEC	CT NAME	SE 24	SE 242nd/Hogan: NE Burnside - E. Powell (Gresham)							
Proje	ect IDs		Projec	t Description			Project Type			
ODOT KEY	19120	19120 Operational improvements signal upgrades bicycle and pedestrian improvements								
MTIP ID	70799						bridge			
RTP ID										
Ph	nase	Year	Fund Type	Federal	Minimum	Other	Total Amount			
				Amount	Local Match	Amount				
Purchase rig	ght of way	2018	State STP (L240)	\$325,000	\$37,198	\$287,802	\$650,000			
Constructio	n	2019	State STP (L240)	\$1,025,001	\$117,316	\$1,407,683	\$2,550,000			
			FY 18-21 Totals	\$1,350,001	\$154,514	\$1,695,485	\$3,200,000			
			Prior Years' Totals	\$150,000	\$17,168	\$132,832	\$300,000			
		Е	stimated Project Cost (YOE\$)	\$1,500,001	\$171,682	\$1,828,317	\$3,500,000			

LEAD /	AGENCY	ODO	Т						
PROJEC	CT NAME	SEVE	SEVENTIES NEIGHBORHOOD GREENWAY						
Proje	ect IDs		Projec	t Description			Project Type		
ODOT KEY	20333	Traffic	calming and way-finding eleme	ents on local str	eets; some pav	ing; crossing	Active		
MTIP ID	70948		ements; and multi-use path thr h-south bicycle and pedestrian			address a gap	Transportation		
RTP ID			, ,						
Ph	nase	Year	Fund Type	Federal Amount	Minimum Local Match	Other Amount	Total Amount		
Purchase rig	ght of way	2019	STBG - STATE	\$39,915	\$4,568	\$55,517	\$100,000		
Preliminary	engineering	2019	OTHER - LOCAL	\$0	\$0	\$520,126	\$520,126		
Preliminary	engineering	2019	STBG - STATE	\$373,949	\$42,800	\$0	\$416,749		
Other		2019	OTHER - LOCAL	\$0	\$0	\$27,759	\$27,759		
Other		2019	STBG - STATE	\$19,957	\$2,284	\$0	\$22,241		
Construction 2020 STBG - STA			STBG - STATE	\$1,566,179	\$179,256	\$2,178,396	\$3,923,831		
FY 18-21 Totals			\$2,000,000	\$228,908	\$2,781,798	\$5,010,706			
Estim			Estimated Project Cost (YOE\$)	\$2,000,000	\$228,908	\$2,781,798	\$5,010,706		

Tuesday, June 05, 2018 Page 45 of 96

Current Approved Project list with Approved Amendments



LEAD A	AGENCY	ODO	Т					
PROJEC	CT NAME	STARK STREET MULTIMODAL CONNECTIONS						
Proje	ect IDs		Projec	t Description			Project Type	
ODOT KEY	20330	Close t	he existing east-west gap in bio	ycle and pedest	trian travel by c	onstructing	Active	
MTIP ID	70946		lks and bike lanes on the north between SW 257th Ave and S T	•	f the south side	of SE Stark	Transportation	
RTP ID								
Pł	nase	Year	Fund Type	Federal	Minimum	Other	Total Amount	
				Amount	Local Match	Amount		
Purchase rig	ght of way	2019	STBG - STATE	\$306,669	\$35,100	\$58,232	\$400,001	
Preliminary	engineering	2019	STBG - STATE	\$328,582	\$37,608	\$62,393	\$428,583	
Constructio	n	2020	STBG - STATE	\$2,519,127	\$288,325	\$478,343	\$3,285,795	
FY 18-2		FY 18-21 Totals	\$3,154,378	\$361,033	\$598,968	\$4,114,379		
Estimated Project Co			stimated Project Cost (YOE\$)	\$3,154,378	\$361,033	\$598,968	\$4,114,379	

LEAD A	AGENCY	ODO	Т							
PROJEC	CT NAME	SW F	SW FARMINGTON RD AT 170TH AVE							
Proje	ect IDs		Projec	t Description			Project Type			
ODOT KEY	20388	_	nal rebuild with reflective back	•			Roadway and			
MTIP ID	70961		a zone protection for east-wes corners; channelized right turi	• •			bridge			
RTP ID		crosswa	alks.			•				
Ph	nase	Year	Fund Type	Federal	Minimum	Other	Total Amount			
				Amount	Local Match	Amount				
Purchase rig	ght of way	2019	HSIP (100%)	\$16,600	\$0	\$1,400	\$18,000			
Preliminary	engineering	2019	HSIP (100%)	\$353,387	\$0	\$29,813	\$383,200			
Construction	n	2021	HSIP (100%)	\$1,038,674	\$0	\$87,626	\$1,126,300			
FY 18-21 Totals			\$1,408,661	\$0	\$118,839	\$1,527,500				
		E	stimated Project Cost (YOE\$)	\$1,408,661	\$0	\$118,839	\$1,527,500			

LEAD A	AGENCY	ODO.	ODOT							
PROJEC	T NAME	SW Moody Ave and Bond Ave Corridor Improvements								
Proje	ect IDs			Project Type						
ODOT KEY	21092		uct approximately three tenths	of a mile of SW	Bond and inst	tall new traffic	Roadway and			
MTIP ID	71028	signals	on SW Curry Street				bridge			
RTP ID										
Ph	iase	Year	Fund Type	Federal	Minimum	Other	Total Amount			
				Amount	Local Match	Amount				
Constructio	n	2018	OTHER	\$0	\$0	\$8,270,900	\$8,270,900			
Constructio	n	2018	IOF (S600)	\$0	\$0	\$1,000,000	\$1,000,000			
			FY 18-21 Totals	\$0	\$0	\$9,270,900	\$9,270,900			
			Prior Years' Totals	\$0	\$0	\$1,000,000	\$1,000,000			
		E	stimated Project Cost (YOE\$)	\$0	\$0	\$10,270,900	\$10,270,900			

Tuesday, June 05, 2018 Page 46 of 96

Current Approved Project list with Approved Amendments



LEAD A	AGENCY	ODO	Т						
PROJEC	T NAME	SW N	SW MULTNOMAH BLVD OVER I-5						
Proje	ect IDs		Projec	t Description			Project Type		
ODOT KEY	20484		structural overlay on the deck		air leaking joint	s; and retrofit	Roadway and		
MTIP ID	70976	tne brid	dge rails to meet safety standar	as.			bridge		
RTP ID									
Ph	iase	Year	Fund Type	Federal	Minimum	Other	Total Amount		
				Amount	Local Match	Amount			
Construction	n	2019	NHPP (Z001)	\$1,218,533	\$139,467	\$0	\$1,358,000		
			FY 18-21 Totals	\$1,218,533	\$139,467	\$0	\$1,358,000		
			Prior Years' Totals	\$191,125	\$21,875	\$0	\$213,000		
		Е	Stimated Project Cost (YOE\$)	\$1,409,658	\$161,342	\$0	\$1,571,000		

LEAD A	AGENCY	ODO	Т				
PROJEC	CT NAME	SYSTE	MIC SIGNAL AND ILLUMINATION	ON (PORTLAND	)		
Proje	ect IDs		Projec	t Description			Project Type
ODOT KEY	20334	Illumin	ation; intersection work; bike a	ınd pedestrian i	mprovements;	ADA	Roadway and
MTIP ID	70949		es; signal work; signs; warnings afety improvements.	; striping; medi	ans; utility relo	cation; and	bridge
RTP ID							
Ph	nase	Year	Fund Type	Federal	Minimum	Other	Total Amount
				Amount	Local Match	Amount	
Purchase rig	ght of way	2018	HSIP (100%)	\$107,436	\$0	\$9,064	\$116,500
Preliminary	engineering	2018	HSIP (100%)	\$466,080	\$0	\$39,320	\$505,400
Other		2018	HSIP (100%)	\$16,692	\$0	\$1,408	\$18,100
Constructio	n	2019	HSIP (100%)	\$1,302,473	\$0	\$109,881	\$1,412,354
FY 18-21 Totals			\$1,892,681	\$0	\$159,673	\$2,052,354	
		E	stimated Project Cost (YOE\$)	\$1,892,681	\$0	\$159,673	\$2,052,354

LEAD /	AGENCY	ODO	Т						
PROJEC	CT NAME	SYSTE	SYSTEMIC SIGNALS AND ILLUMINATION (BEAVERTON)						
Proje	ect IDs		Projec	t Description			Project Type		
ODOT KEY	20374		projects at various locations. W	•	· · · · · · · · · · · · · · · · · · ·		Roadway and		
MTIP ID	70956				nts; ADA upgrades; signal work; signs; ocation; and other safety improvements.				
RTP ID				•					
Ph	nase	Year	Fund Type	Federal	Minimum	Other	Total Amount		
				Amount	Local Match	Amount			
Purchase rig	ght of way	2018	HSIP (100%)	\$32,277	\$0	\$2,723	\$35,000		
Preliminary	engineering	2018	HSIP (100%)	\$263,657	\$0	\$22,243	\$285,900		
Constructio	n	2020	HSIP (100%)	\$1,614,496	\$0	\$136,204	\$1,750,700		
FY 18-21 Totals			\$1,910,430	\$0	\$161,170	\$2,071,600			
	Estimated Project Cost (YOE\$)				\$0	\$161,170	\$2,071,600		

Tuesday, June 05, 2018 Page 47 of 96

Current Approved Project list with Approved Amendments



LEAD AGENCY		ODOT						
NAME	SYSTEMIC SIGNALS AND ILLUMINATION (CLACKAMAS)							
ct IDs		Projec	t Description			Project Type		
20336	Safety	projects at various locations. W	ork may includ	e illumination;	intersection	Roadway and		
70951		-		_	-	bridge		
		, ,		, ,				
ise	Year	Fund Type	Federal Amount	Minimum Local Match	Other Amount	Total Amount		
nt of way	2018	HSIP (100%)	\$17,983	\$0	\$1,517	\$19,500		
ngineering	2018	HSIP (100%)	\$161,938	\$0	\$13,662	\$175,600		
	2018	HSIP (100%)	\$2,674	\$0	\$226	\$2,900		
	2020	HSIP (100%)	\$830,810	\$0	\$70,090	\$900,900		
FY 18-21 Totals			\$1,013,405	\$0	\$85,495	\$1,098,900		
		stimated Project Cost (VOES)	\$1.012.405	\$n	\$95.405	\$1,098,900		
יוני	20336 70951 se	t IDs  20336 Safety work; b warning  se Year  t of way 2018 ngineering 2018 2018 2020	20336 Safety projects at various locations. W work; bike and pedestrian improveme warnings; striping; medians; utility relocations warnings; utility relocations warnings; utility reloc	Safety projects at various locations. Work may includ work; bike and pedestrian improvements; ADA upgrad warnings; striping; medians; utility relocation; and other see  Year  Fund Type  Federal Amount  t of way  2018  HSIP (100%)  \$17,983  ngineering  2018  HSIP (100%)  \$2,674  2020  HSIP (100%)  \$330,810  FY 18-21 Totals  \$1,013,405	Safety projects at various locations. Work may include illumination; work; bike and pedestrian improvements; ADA upgrades; signal work warnings; striping; medians; utility relocation; and other safety improvements of the safety improvements.  See Year Fund Type Federal Amount Local Match to f way 2018 HSIP (100%) \$17,983 \$0 angineering 2018 HSIP (100%) \$161,938 \$0 angineering 2018 HSIP (100%) \$2,674 \$0 angineering 2020 HSIP (100%) \$830,810 \$0 angineering 2020 HSIP (100%) \$830,810 \$0 angineering 2020 \$100 \$100 \$100 \$100 \$100 \$100 \$100	Project Description  Safety projects at various locations. Work may include illumination; intersection work; bike and pedestrian improvements; ADA upgrades; signal work; signs; warnings; striping; medians; utility relocation; and other safety improvements.  Felderal Minimum Local Match Amount to fway 2018 HSIP (100%) \$17,983 \$0 \$1,517 angineering 2018 HSIP (100%) \$161,938 \$0 \$13,662 2018 HSIP (100%) \$2,674 \$0 \$226 2020 HSIP (100%) \$830,810 \$0 \$70,090 FY 18-21 Totals \$1,013,405 \$0 \$85,495		

LEAD AGENCY		ODO	Т					
PROJEC	T NAME	US26 (Powell Blvd): SE 122nd Ave - 136th Ave						
Proje	ect IDs		Projec	t Description			Project Type	
ODOT KEY	19690	Constr	uct sidewalks storm water facil	ity buffered or s	separated bike	lane center	Active	
MTIP ID	70847		ne/median and 2x11-foot trave improvements are included.	l lanes. Mid-blo	ck pedestrian o	crossings and	Transportation	
RTP ID			•					
Ph	nase	Year	Fund Type	Federal	Minimum	Other	Total Amount	
				Amount	Local Match	Amount		
Other		2018	Gen Bond Funds - State	\$0	\$0	\$338,000	\$338,000	
Constructio	n	2019	STP - Urban	\$3,000,000	\$343,363	\$0	\$3,343,363	
Constructio	n	2019	Gen Bond Funds - State	\$0	\$0	\$8,118,637	\$8,118,637	
Constructio	n	2019	ACP0 - Advance CN	\$3,768,660	\$431,340	\$0	\$4,200,000	
FY 18-21 Totals				\$6,768,660	\$774,703	\$8,456,637	\$16,000,000	
	Prior Years' Totals			\$3,717,840	\$82,160	\$5,200,000	\$9,000,000	
	·	Е	stimated Project Cost (YOE\$)	\$10,486,500	\$856,863	\$13,656,637	\$25,000,000	

Tuesday, June 05, 2018 Page 48 of 96

Current Approved Project list with Approved Amendments



LEAD /	AGENCY	ODO	Т						
PROJEC	CT NAME	US26	US26 (Powell Blvd): SE 99th - East City Limits						
Proje	ect IDs		Projec	t Description			Project Type		
ODOT KEY	21178		26 (Powell Blvd) in SE Portland			•	Roadway and		
MTIP ID	71033		er turn lane) with sidewalks and Add enhanced pedestrian and		anes or other e	enhanced bike	bridge		
RTP ID			·	_					
Ph	nase	Year	Fund Type	Federal	Minimum	Other	Total Amount		
				Amount	Local Match	Amount			
Preliminary	engineering	2018	STATE-GEN	\$0	\$0	\$13,000,000	\$13,000,000		
Purchase rig	ght of way	2020	STATE-GEN	\$0	\$0	\$27,200,000	\$27,200,000		
Other		2021	STATE-GEN	\$0	\$0	\$3,000,000	\$3,000,000		
FY 18-21 Totals				\$0	\$0	\$43,200,000	\$43,200,000		
							_		
	Estimated Project Cost (YOE\$)				\$0	\$43,200,000	\$43,200,000		

LEAD /	AGENCY	ODO	Т						
PROJEC	T NAME	US26	US26 RAMP IMPROVEMENTS						
Proje	ect IDs		Projec	t Description			Project Type		
ODOT KEY	20301	_	t provides funds for ramp pavin	g and ADA impi	rovements on U	IS26	Roadway and		
MTIP ID	70942	pavem	ent preservation projects.				bridge		
RTP ID									
Ph	nase	Year	Fund Type	Federal	Minimum	Other	<b>Total Amount</b>		
				Amount	Local Match	Amount			
Other		2019	NHPP (Z001)	\$897,300	\$102,700	\$0	\$1,000,000		
FY 18-21 Totals				\$897,300	\$102,700	\$0	\$1,000,000		
		E	Estimated Project Cost (YOE\$)	\$897,300	\$102,700	\$0	\$1,000,000		

LEAD /	AGENCY	ODO	Т						
PROJEC	CT NAME	US26/OR213/OR8							
Proje	ect IDs		Projec	t Description			Project Type		
ODOT KEY	21255	_	and construct curb ramps and				Pedestrian		
MTIP ID	71051	Americ	ans with Disabilities Act (ADA) s	standards at mu	ıltiple locations				
RTP ID									
Ph	nase	Year	Fund Type	Federal	Minimum	Other	Total Amount		
				Amount	Local Match	Amount			
Purchase rig	ght of way	2018	STBG - STATE	\$94,217	\$10,784	\$0	\$105,001		
Preliminary	engineering	2018	STBG - STATE	\$336,488	\$38,513	\$0	\$375,001		
Constructio	n	2019	STBG - STATE	\$1,009,462	\$115,537	\$0	\$1,124,999		
			FY 18-21 Totals	\$1,440,167	\$164,834	\$0	\$1,605,001		
		<u>'</u>					-		
	Estimated Project Cost (YOE\$)				\$164,834	\$0	\$1,605,001		

Tuesday, June 05, 2018 Page 49 of 96

Current Approved Project list with Approved Amendments



LEAD /	AGENCY	ODO	Т						
PROJEC	T NAME	US26: OR217 - CORNELL RD							
Proje	ect IDs		Projec	t Description			Project Type		
ODOT KEY	20300	•	e mainline of roadway to impro	ve pavement co	ondition and ex	tend service	Roadway and		
MTIP ID	70941	life.					bridge		
RTP ID									
Ph	iase	Year	Fund Type	Federal	Minimum	Other	Total Amount		
				Amount	Local Match	Amount			
Preliminary	engineering	2019	ACP0 - Advance CN	\$493,202	\$56,449	\$0	\$549,651		
Preliminary	engineering	2019	NHPP (Z001)	\$216,641	\$24,796	\$0	\$241,437		
Constructio	n	2021	ACP0 - Advance CN	\$399,490	\$45,723	\$0	\$445,213		
Constructio	n	2021	NHPP (Z001)	\$4,332,804	\$495,909	\$0	\$4,828,713		
FY 18-21 Totals			\$5,442,137	\$622,877	\$0	\$6,065,014			
		E	Estimated Project Cost (YOE\$)	\$5,442,137	\$622,877	\$0	\$6,065,014		

			_							
LEAD A	AGENCY	0001	ODOT							
PROJEC	CT NAME	US26:	SE 282nd Ave (Boring Rd) Oxi	ng						
Proje	ect IDs		Projec	t Description			Project Type			
ODOT KEY	18583		6 at SE282 Ave (Boring Rd) co	•	•	_	Roadway and			
MTIP ID	70817		e the clearance on US26 under no. 09381) and perform joint a		, ,		bridge			
RTP ID			, ,							
Ph	nase	Year	Fund Type	Federal	Minimum	Other	Total Amount			
				Amount	Local Match	Amount				
Other		2018	STBG - STATE	\$44,865	\$5,135	\$0	\$50,000			
Constructio	n	2018	State STP (M240)	\$4,176,932	\$478,069	\$0	\$4,655,001			
		·	FY 18-21 Totals	\$4,221,797	\$483,204	\$0	\$4,705,001			
			Prior Years' Totals	\$1,528,102	\$174,899	\$0	\$1,703,001			
		E:	stimated Project Cost (YOE\$)	\$5,749,899	\$658,103	\$0	\$6,408,002			

LEAD /	AGENCY	ODO	Т						
PROJEC	CT NAME	US26: SYLVAN - OR217							
Proje	ect IDs		Projec	t Description			Project Type		
ODOT KEY	20299	On US	26 near Beaverton from Sylvan	(e/o US26/OR8	/SW Canyon Rd	IC) west to	Roadway and		
MTIP ID	70940		rehab/repave mainline of road service life. (HB2017 awarded)				bridge		
RTP ID			·		J	•			
Ph	nase	Year	Fund Type	Federal	Minimum	Other	Total Amount		
				Amount	Local Match	Amount			
Preliminary	engineering	2018	ACP0 - Advance CN	\$308,028	\$35,255	\$0	\$343,283		
Preliminary	engineering	2018	NHPP (Z001)	\$135,108	\$15,464	\$0	\$150,572		
Constructio	n	2020	ACP0 - Advance CN	\$252,078	\$28,851	\$0	\$280,929		
Constructio	n	2020	NHPP (Z001)	\$2,702,165	\$309,275	\$0	\$3,011,440		
			FY 18-21 Totals	\$3,397,379	\$388,845	\$0	\$3,786,224		
		Е	Stimated Project Cost (YOE\$)	\$3,397,379	\$388,845	\$0	\$3,786,224		

Tuesday, June 05, 2018 Page 50 of 96

Current Approved Project list with Approved Amendments

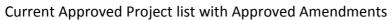


LEAD A	AGENCY	ODO	Т					
PROJEC	T NAME	US30 AT BRIDGE AVE RAMPS						
Proje	ect IDs		Projec	t Description			Project Type	
ODOT KEY	20522	Design	for tree hazard removal and pi	nned mesh inst	allation.		Roadway and	
MTIP ID	70983						bridge	
RTP ID								
Ph	iase	Year	Fund Type	Federal	Minimum	Other	Total Amount	
				Amount	Local Match	Amount		
Preliminary	engineering	2018	STBG - STATE	\$589,978	\$67,526	\$0	\$657,504	
FY 18-21 Tota			FY 18-21 Totals	\$589,978	\$67,526	\$0	\$657,504	
							-	
		E	stimated Project Cost (YOE\$)	\$589,978	\$67,526	\$0	\$657,504	

LEAD /	AGENCY	ODO	ODOT						
PROJEC	CT NAME	US-30	US-30 AT NW NICOLAI ST						
Proje	ect IDs		Projec	t Description			Project Type		
ODOT KEY	20390	_	gnal rebuild. Work includes que				Roadway and		
MTIP ID	70963		ion; and additional through hear reflective back plates; and repla			U	bridge		
RTP ID		degree	right signs						
Ph	nase	Year	Fund Type	Federal Amount	Minimum Local Match	Other Amount	Total Amount		
Preliminary	engineering	2019	HSIP (100%)	\$235,200	\$0	\$0	\$235,200		
Constructio	n	2021	HSIP (100%)	\$691,300	\$0	\$0	\$691,300		
FY 18-21 Totals			\$926,500	\$0	\$0	\$926,500			
	Estimated Project Cost (YOE\$)				\$0	\$0	\$926,500		

LEAD A	AGENCY	ODO	Γ					
PROJEC	CT NAME	US30: KITTRIDGE - ST JOHNS						
Proje	ect IDs		Projec	t Description			Project Type	
ODOT KEY	20208		e roadway; upgrade ADA ramps			access	Roadway and	
MTIP ID	70938	manage	ement; and address drainage as	s needed. Pave	Bridge Avenue.		bridge	
RTP ID								
Ph	nase	Year	Fund Type	Federal	Minimum	Other	Total Amount	
				Amount	Local Match	Amount		
Purchase rig	ght of way	2019	NHPP (Z001)	\$160,721	\$18,395	\$0	\$179,116	
Other		2019	STBG - STATE	\$62,811	\$7,189	\$0	\$70,000	
Constructio	n	2019	NHPP (Z001)	\$5,936,242	\$679,429	\$0	\$6,615,671	
			FY 18-21 Totals	\$6,159,774	\$705,013	\$0	\$6,864,787	
	Prior Years' Totals			\$1,484,060	\$169,857	\$0	\$1,653,917	
		Е	stimated Project Cost (YOE\$)	\$7,643,834	\$874,870	\$0	\$8,518,704	

Tuesday, June 05, 2018 Page 51 of 96





LEAD A	AGENCY	ODO	Т						
PROJEC	CT NAME	US30	US30: SANDY RIVER (TROUTDALE) BRIDGE						
Proje	ect IDs		Projec	t Description			Project Type		
ODOT KEY	20703	Replac	e sidewalk and repair foundation	on					
MTIP ID	71007								
RTP ID									
Ph	nase	Year	Fund Type	Federal	Minimum	Other	Total Amount		
				Amount	Local Match	Amount			
Constructio	n	2019	ACP0 - Advance CN	\$1,314,545	\$150,456	\$0	\$1,465,001		
FY 18-21 Totals			\$1,314,545	\$150,456	\$0	\$1,465,001			
	·		Prior Years' Totals	\$242,271	\$27,729	\$0	\$270,000		
		E	stimated Project Cost (YOE\$)	\$1,556,816	\$178,185	\$0	\$1,735,001		

LFAD /	AGENCY	ODO	T						
	CT NAME	US30BY (LOMBARD) SAFETY EXTENSION							
Proje	ect IDs		Project Description						
ODOT KEY	20413	Road d	liet between MP 3.50 and N Wi	Woolsey;	Roadway and				
MTIP ID	70969		uqua; Wabash; Peninsular; and RRFB with pedestrian island nea	•	_		bridge		
RTP ID		access	management as needed						
Ph	nase	Year	Fund Type	Federal Amount	Minimum Local Match	Other Amount	Total Amount		
Purchase rig	ght of way	2018	STBG - STATE	\$1,204,523	\$137,863	\$0	\$1,342,386		
Purchase rig	ght of way	2018	HSIP (100%)	\$76,000	\$0	\$0	\$76,000		
Preliminary	engineering	2018	HSIP (100%)	\$1,582,496	\$0	\$0	\$1,582,496		
Preliminary	engineering	2018	STBG - STATE	\$652,337	\$74,663	\$0	\$727,000		
Other		2019	HSIP (100%)	\$10,000	\$0	\$0	\$10,000		
Other		2019	NHPP (Z001)	\$8,928	\$1,022	\$0	\$9,950		
Constructio	n	2020	HSIP (100%)	\$1,297,500	\$0	\$0	\$1,297,500		
Construction 2020 STBG - ST			STBG - STATE	\$2,989,540	\$342,166	\$0	\$3,331,706		
FY 18-21 Totals			\$7,821,324	\$555,714	\$0	\$8,377,038			
	·								
		E	stimated Project Cost (YOE\$)	\$7,821,324	\$555,714	\$0	\$8,377,038		

Tuesday, June 05, 2018 Page 52 of 96

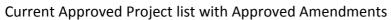
Current Approved Project list with Approved Amendments



LEAD /	AGENCY	ODO:	Т						
PROJEC	CT NAME	WEST	WEST SYSTEMIC SIGNALS AND ILLUMINATION (ODOT)						
Proje	ect IDs		Projec	t Description			Project Type		
ODOT KEY	20376		projects at various locations th				Roadway and		
MTIP ID	70958		ation; intersection work; bike/p vork; signs; warnings; striping;				bridge		
RTP ID		improv	ements						
Ph	nase	Year	Fund Type	Federal	Minimum	Other	Total Amount		
				Amount	Local Match	Amount			
Purchase rig	ght of way	2018	HSIP (100%)	\$198,400	\$0	\$0	\$198,400		
Preliminary	engineering	2018	HSIP (100%)	\$935,100	\$0	\$0	\$935,100		
Constructio	n	2020	HSIP (100%)	\$3,790,600	\$0	\$0	\$3,790,600		
FY 18-21 Totals			\$4,924,100	\$0	\$0	\$4,924,100			
Estimated Project Cost (YOE\$)				\$4,924,100	\$0	\$0	\$4,924,100		

LEAD A	AGENCY	ODOT						
PROJEC	T NAME	WEST SYSTEMIC SIGNALS AND ILLUMINATION (WASHINGTON)						
Proje	ect IDs		Projec	t Description			Project Type	
ODOT KEY	20375	Safety pr	rojects at various locations. W	ork may includ	e illumination;	intersection	Roadway and	
MTIP ID	70957	-	<pre>xe/pedestrian improvements; medians; utility relocation; an</pre>	. •		ns; warnings;	bridge	
RTP ID			·	•	•			
Ph	iase	Year	Fund Type	Federal	Minimum	Other	Total Amount	
				Amount	Local Match	Amount		
Purchase rig	ght of way	2018	HSIP (100%)	\$22,225	\$0	\$1,875	\$24,100	
Preliminary	engineering	2018	HSIP (100%)	\$98,675	\$0	\$8,325	\$107,000	
Constructio	n	2020	HSIP (100%)	\$646,554	\$0	\$54,546	\$701,100	
FY 18-21 Totals			\$767,454	\$0	\$64,746	\$832,200		
Estimated Project Cost (YOE\$)				\$767,454	\$0	\$64,746	\$832,200	

Tuesday, June 05, 2018 Page 53 of 96





LEAD A	AGENCY	Oreg	on City						
PROJEC	CT NAME	Molalla Ave. Beavercreek Rd - Hwy 213							
Proje	ect IDs		Projec	t Description			Project Type		
ODOT KEY	20810		nes along the entire Molalla Av	Roads and Bridges					
MTIP ID	70885		uous ADA compliant sidewalks r de of corridor; transit amenities	• •	•				
RTP ID	10125	furnish	ings						
Ph	nase	Year	Fund Type	Federal	Minimum	Other	Total Amount		
				Amount	Local Match	Amount			
Preliminary	engineering	2018	Local (Oregon City)	\$0	\$0	\$143,923	\$143,923		
Preliminary	engineering	2018	TriMet - General Funds	\$0	\$0	\$1,257,466	\$1,257,466		
Purchase rig	ght of way	2019	Local (Oregon City)	\$0	\$0	\$53,509	\$53,509		
Purchase rig	ght of way	2019	TriMet - General Funds	\$0	\$0	\$467,514	\$467,514		
Construction	n	2020	TriMet - General Funds	\$0	\$0	\$2,075,652	\$2,075,652		
Construction	n	2020	Local (Oregon City)	\$0	\$0	\$3,987,315	\$3,987,315		
FY 18-21 Totals				\$0	\$0	\$7,985,379	\$7,985,379		
		E	Stimated Project Cost (YOE\$)	\$0	\$0	\$7,985,379	\$7,985,379		

LEAD A	AGENCY	Oreg	on City						
PROJEC	T NAME	OR99	OR99W: McDonald - Fischer Rd						
Proje	ect IDs		Projec	t Description			Project Type		
ODOT KEY	21194	On OR	99W in and south of Tigard bet	ween SW McDo	nald St and SW	Fischer Rd	Roadway and		
MTIP ID	71036		roadway upgrade ADA ramps tement and address drainage as		•		bridge		
RTP ID		\$8,100,	000 original award)						
Ph	iase	Year	Fund Type	Federal	Minimum	Other	Total Amount		
				Amount	Local Match	Amount			
Preliminary	engineering	2019	ACP0 - Advance CN	\$1,256,220	\$143,780	\$0	\$1,400,000		
Purchase rig	ght of way	2020	ACP0 - Advance CN	\$89,730	\$10,270	\$0	\$100,000		
Constructio	n	2021	ACP0 - Advance CN	\$5,922,180	\$677,820	\$0	\$6,600,000		
FY 1		FY 18-21 Totals	\$7,268,130	\$831,870	\$0	\$8,100,000			
	Estimated Project Cost (YOE\$)			\$7,268,130	\$831,870	\$0	\$8,100,000		

Tuesday, June 05, 2018 Page 54 of 96

Current Approved Project list with Approved Amendments



LEAD /	AGENCY	Orego	on Parks & Rec	Oregon Parks & Rec						
PROJEC	CT NAME	Linda'	Linda's Line at Gateway Green							
Proje	ect IDs		Projec	t Description			Project Type			
ODOT KEY	21209		approximately 1755 feet of new	Bike						
MTIP ID	71050	-	of Gateway Green. This will con two miles of existing urban sing		g trail and comp	olement				
RTP ID										
Ph	nase	Year	Fund Type	Federal Amount	Minimum Local Match	Other Amount	Total Amount			
Other		2018	Recreation Trails (80/20)	\$40,250	\$10,063	\$0	\$50,313			
Other		2018	OTHER - LOCAL	\$0	\$0	\$44,660	\$44,660			
			FY 18-21 Totals	\$40,250	\$10,063	\$44,660	\$94,973			
		E	stimated Project Cost (YOE\$)	\$40,250	\$10,063	\$44,660	\$94,973			

LEAD /	AGENCY	Port	of Portland						
PROJEC	CT NAME	40 Mi	40 Mile Loop: Blue Lake Park - Sundial Rd						
Proje	ect IDs		Projec	t Description			Project Type		
<b>ODOT KEY</b> 17270 The project would construct a 1.7 mile mixed use trail running from Su					ould construct a 1.7 mile mixed use trail running from Sundial Road		Trail		
MTIP ID	70007		tdale westerly to Marine Drive /3 mile west of 223rd Avenue.	and Blue Lake P	ark. The trail cr	osses Marine			
RTP ID	10408		2, 5 1333 5. 225.2						
Ph	nase	Year	Fund Type	Federal Amount	Minimum Local Match	Other Amount	Total Amount		
Purchase rig	ght of way	2018	STP - Urban	\$412,758	\$47,242	\$0	\$460,000		
Constructio	n	2019	STP - Urban	\$2,004,083	\$229,376	\$0	\$2,233,459		
			FY 18-21 Totals	\$2,416,841	\$276,618	\$0	\$2,693,459		
	<u> </u>		Prior Years' Totals	\$655,580	\$75,034	\$15,462	\$746,076		
		E	stimated Project Cost (YOE\$)	\$3,072,421	\$351,652	\$15,462	\$3,439,535		

LEAD /	AGENCY	Port	of Portland						
PROJEC	T NAME	NE Co	NE Columbia Blvd: Cully Blvd and Alderwood Rd						
Proje	ect IDs		Projec	t Description			Project Type		
ODOT KEY	18837		or replace a signal and constru	-		_	Roadway and		
MTIP ID	70778		ood for future side-by-side left- uct sidewalks at the Columbia/A		•		bridge		
RTP ID						•			
Ph	nase	Year	Fund Type	Federal	Minimum	Other	Total Amount		
				Amount	Local Match	Amount			
Purchase rig	ght of way	2018	State STP (M240)	\$288,204	\$32,986	\$0	\$321,190		
Other		2018	ACP0 - Advance CN	\$44,865	\$5,135	\$0	\$50,000		
Constructio	n	2019	ACP0 - Advance CN	\$2,803,338	\$320,855	\$0	\$3,124,193		
FY 18-21 Totals				\$3,136,407	\$358,976	\$0	\$3,495,383		
	Prior Years' Totals				\$160,517	\$0	\$1,562,966		
Estimated Project Cost (Yo				\$4,538,856	\$519,493	\$0	\$5,058,349		

Tuesday, June 05, 2018 Page 55 of 96

Current Approved Project list with Approved Amendments



LEAD /	AGENCY	Portl	and						
PROJEC	CT NAME	Brent	Brentwood Darlington Bike/Ped Improvements						
Proje	ect IDs		Projec	t Description			Project Type		
ODOT KEY	20812	Conne	ct to parks community gardens	and shopping.	Sidewalks fill ga	aps in the ped	Active		
MTIP ID	70877	networ corrido	k. Greenway provides connecti r	ons between bi	keways in Sprir	ngwater	Transportation		
RTP ID									
Ph	nase	Year	Fund Type	Federal	Minimum	Other	Total Amount		
				Amount	Local Match	Amount			
Preliminary	engineering	2019	TA - URBAN	\$918,500	\$105,126	\$0	\$1,023,626		
Purchase rig	ght of way	2020	TA - URBAN	\$153,025	\$17,514	\$0	\$170,539		
Other		2021	TA - URBAN	\$40,000	\$4,578	\$0	\$44,578		
Constructio	n	2021	TA - URBAN	\$1,088,475	\$124,581	\$3,749,201	\$4,962,257		
FY 18-21 Totals			\$2,200,000	\$251,799	\$3,749,201	\$6,201,000			
	Estimated Project Cost (YOE\$)				\$251,799	\$3,749,201	\$6,201,000		

LEAD /	AGENCY	Portl	Portland						
PROJEC	T NAME	Centr	Central Eastside Intersection Improvements						
Proje	ect IDs		Projec	t Description			Project Type		
ODOT KEY	20809		ve freight access and circulation				Roadway and		
MTIP ID	70887		e Industrial District while levera ys through the district enhancii			to improve	bridge		
RTP ID	10302								
Ph	iase	Year	Fund Type	Federal	Minimum	Other	Total Amount		
				Amount	Local Match	Amount			
Preliminary	engineering	2018	Local (COP)	\$0	\$0	\$64,517	\$64,517		
Preliminary	engineering	2018	TriMet - General Funds	\$0	\$0	\$563,689	\$563,689		
Constructio	n	2020	TriMet - General Funds	\$0	\$0	\$2,032,190	\$2,032,190		
Constructio	n	2020	Local (COP)	\$0	\$0	\$2,742,037	\$2,742,037		
FY 18-21 Totals			\$0	\$0	\$5,402,433	\$5,402,433			
		Е	stimated Project Cost (YOE\$)	\$0	\$0	\$5,402,433	\$5,402,433		

Tuesday, June 05, 2018 Page 56 of 96

Current Approved Project list with Approved Amendments



LEAD /	AGENCY	Portl	and					
PROJEC	CT NAME	CITY OF PORTLAND SAFETY PROJECT						
Proje	ect IDs		Projec	t Description			Project Type	
ODOT KEY	20304		may include intersection improv			-	Roadway and	
MTIP ID	70944	_	vork; medians; traffic seperator mprovements. (ARTS PGB)	rs; striping; sign	ing; warnings a	na otner	bridge	
RTP ID								
Ph	nase	Year	Fund Type	Federal	Minimum	Other	Total Amount	
				Amount	Local Match	Amount		
Preliminary	engineering	2019	HSIP	\$753,806	\$63,594	\$0	\$817,400	
Purchase rig	ght of way	2020	HSIP	\$77,464	\$6,535	\$0	\$83,999	
Other		2020	HSIP	\$46,109	\$3,890	\$0	\$49,999	
Constructio	n	2021	HSIP	\$3,898,692	\$328,907	\$0	\$4,227,599	
FY 18-21 Totals			\$4,776,071	\$402,926	\$0	\$5,178,997		
	<u> </u>					<u> </u>		
	-	Е	Stimated Project Cost (YOE\$)	\$4,776,071	\$402,926	\$0	\$5,178,997	

	AGENCY	Portl	****						
PROJEC	CT NAME	Conn	Connected Cully						
Proje	ect IDs		Projec	t Description			Project Type		
ODOT KEY 18814 Construct sidewalks and bike connections					y Neighborhood	I	Pedestrian		
MTIP ID	70771								
RTP ID									
Ph	iase	Year	Fund Type	Federal	Minimum	Other	Total Amount		
				Amount	Local Match	Amount			
Purchase rig	ght of way	2018	State STP (M240)	\$807,332	\$92,403	\$0	\$899,735		
Construction	n	2019	State STP (M240)	\$1,980,101	\$226,631	\$0	\$2,206,732		
FY 18-21 Total			FY 18-21 Totals	\$2,787,433	\$319,034	\$0	\$3,106,467		
			Prior Years' Totals	\$207,191	\$23,714	\$0	\$230,905		
		Е	stimated Project Cost (YOE\$)	\$2,994,624	\$342,748	\$0	\$3,337,372		

LEAD A	AGENCY	Portl	and						
PROJEC	CT NAME	Dowr	Downtown I-405 Ped Safety & Operational Improvmnts						
Proje	ect IDs		Projec	t Description			Project Type		
ODOT KEY 18818 Design and construct various operational and roadside improvements					ts	Pedestrian			
MTIP ID	70772								
RTP ID									
Ph	nase	Year	Fund Type	Federal	Minimum	Other	Total Amount		
				Amount	Local Match	Amount			
Purchase rig	ght of way	2018	OTHER	\$0	\$0	\$40,000	\$40,000		
Constructio	n	2019	State STP (M240)	\$1,422,220	\$162,779	\$0	\$1,584,999		
			FY 18-21 Totals	\$1,422,220	\$162,779	\$40,000	\$1,624,999		
			Prior Years' Totals	\$587,732	\$67,269	\$0	\$655,001		
		E	stimated Project Cost (YOE\$)	\$2,009,952	\$230,048	\$40,000	\$2,280,000		

Tuesday, June 05, 2018 Page 57 of 96

Current Approved Project list with Approved Amendments



LEAD A	AGENCY	Portl	Portland						
PROJEC	T NAME	East F	East Portland Access to Employment and Education						
Proje	ect IDs		Projec	t Description			Project Type		
ODOT KEY	19297		ous locations in east Portland b	•		•	Pedestrian		
MTIP ID	70675		ike facilities and other safety fa ses and education opportunitie	•	de improved ac	cess to jobs			
RTP ID									
Ph	nase	Year	Fund Type	Federal	Minimum	Other	Total Amount		
				Amount	Local Match	Amount			
Purchase rig	ght of way	2018	STP - Urban	\$58,706	\$6,719	\$0	\$65,425		
Constructio	n	2019	STP - Urban	\$3,678,715	\$421,045	\$0	\$4,099,760		
			FY 18-21 Totals	\$3,737,421	\$427,764	\$0	\$4,165,185		
Prior Years' Tota				\$1,529,579	\$175,067	\$0	\$1,704,646		
	·	E	stimated Project Cost (YOE\$)	\$5,267,000	\$602,831	\$0	\$5,869,831		

LEAD A	AGENCY	Portl	and						
PROJEC	CT NAME	East F	East Portland Active Transportation to Transit						
Proje	ect IDs		Projec	t Description			Project Type		
ODOT KEY	18021	Elevate	e transit bicycling and walking r	ates in East Por	tland by develo	ping a	Bike		
MTIP ID	70481		y network that connects to ligh tion with sidewalk infill and str	•	•	trian-transit			
RTP ID				5 1					
Ph	nase	Year	Fund Type	Federal	Minimum	Other	Total Amount		
				Amount	Local Match	Amount			
Constructio	n	2018	STP - Urban	\$2,612,025	\$298,958	\$0	\$2,910,983		
			FY 18-21 Totals	\$2,612,025	\$298,958	\$0	\$2,910,983		
		<u> </u>	Prior Years' Totals \$1,400,975 \$160,			\$163,465	\$1,724,788		
		E	stimated Project Cost (YOE\$)	\$4,013,000	\$459,306	\$163,465	\$4,635,771		

LEAD A	AGENCY	Portl	and						
PROJEC	CT NAME	Foste	Foster Road Streetscape: SE 50th - SE 84th						
Proje	ect IDs		Projec	t Description			Project Type		
ODOT KEY 18022 In SE Portland on Foster Rd between						•	Pedestrian		
MTIP ID	70482	•	o create 1 motor vehicle lane a turn lane.	nd 1 bike lane ii	n each directioi	n with a			
RTP ID	10187								
Ph	nase	Year	Fund Type	Federal	Minimum	Other	Total Amount		
				Amount	Local Match	Amount			
Constructio	n	2018	OTHER	\$0	\$0	\$4,848,421	\$4,848,421		
Constructio	n	2018	STP - Urban	\$2,109,225	\$241,410	\$0	\$2,350,635		
			FY 18-21 Totals	\$2,109,225	\$241,410	\$4,848,421	\$7,199,056		
			Prior Years' Totals	\$1,204,177	\$137,823	\$312,400	\$1,654,400		
		Е	stimated Project Cost (YOE\$)	\$3,313,402	\$379,233	\$5,160,821	\$8,853,456		

Tuesday, June 05, 2018 Page 58 of 96

Current Approved Project list with Approved Amendments



LEAD AGENCY		Portl	and							
PROJEC	T NAME	HSIP	HSIP 2016 Bike/Ped Improvements Portland							
Proje	ect IDs		Projec	t Description			Project Type			
ODOT KEY	19723		land at various locations compl	Bike						
MTIP ID	70840	flash be	ent markings and signs Pedestri eacon	an refuge island	d curb extension	ns and rapid				
RTP ID			S.I. Sedden							
Ph	ase	Year	Fund Type	Federal	Minimum	Other	Total Amount			
				Amount	Local Match	Amount				
Construction	n	2018	HSIP	\$917,357	\$77,391	\$0	\$994,748			
			FY 18-21 Totals	\$917,357	\$77,391	\$0	\$994,748			
			Prior Years' Totals \$432,689 \$36,503 \$0		\$0	\$469,192				
		Е	Estimated Project Cost (YOE\$)	\$1,350,046	\$113,894	\$0	\$1,463,940			

LEAD A	AGENCY	Portl	and							
PROJEC	T NAME	HSIP 2016 Signalized Improvements (Portland)								
Proje	ect IDs		Projec	t Description			Project Type			
ODOT KEY	19722	Upgrad	de signal heads to a larger size.	Install reflector	ized backplates	and	Transportation			
MTIP ID	70843	countd	own pedestrian signals. Replac	e illumination w	ith LED fixtures	<b>5.</b>	System			
WITH ID	70843	1					Management			
RTP ID							Operations			
Ph	iase	Year	Fund Type	Federal	Minimum	Other	Total Amount			
				Amount	Local Match	Amount				
Constructio	n	2018	ACP0 (100%)	\$1,793,739	\$0	\$0	\$1,793,739			
Constructio	n	2018	OTHER - LOCAL	\$0	\$0	\$87,029	\$87,029			
			FY 18-21 Totals	\$1,793,739	\$0	\$87,029	\$1,880,768			
			Prior Years' Totals	\$778,423	\$0	\$0	\$778,423			
	<u> </u>	E	stimated Project Cost (YOE\$)	\$2,572,162	\$0	\$87,029	\$2,659,191			

LEAD A	AGENCY	Portl	and					
PROJEC	T NAME	I-205 at NE Killingsworth St. SB On-Ramp						
Proje	Project IDs		Projec	t Description			Project Type	
ODOT KEY	18413	Add a	third ramp meter lane				Roadway and	
MTIP ID	70632						bridge	
RTP ID								
Ph	ase	Year	Fund Type	Federal	Minimum	Other	Total Amount	
				Amount	Local Match	Amount		
Constructio	n	2018	IOF (S600)	\$0	\$0	\$250,000	\$250,000	
FY 18-21 Total			FY 18-21 Totals	\$0	\$0	\$250,000	\$250,000	
		E	stimated Project Cost (YOE\$)	\$0	\$0	\$250,000	\$250,000	

Tuesday, June 05, 2018 Page 59 of 96

Current Approved Project list with Approved Amendments



LEAD /	AGENCY	Portl	and					
PROJEC	CT NAME	Jade and Montavilla Multi-modal Improvements						
Proje	ect IDs		Projec	t Description			Project Type	
ODOT KEY	20814		ruct multi-modal improvements		•		Active	
MTIP ID	70884	and coi	nnecting to the Jade District and	d Montavilla Ne	ighborhood Ce	nters.	Transportation	
RTP ID								
Ph	nase	Year	Fund Type	Federal Amount	Minimum Local Match	Other Amount	Total Amount	
Preliminary	engineering	2019	STBG-URBAN	\$1,158,450	\$132,590	\$1,025,859	\$2,316,899	
Purchase rig	ght of way	2020	TA - URBAN	\$193,075	\$22,098	\$170,977	\$386,150	
Other		2021	STBG-URBAN	\$80,000	\$9,156	\$70,845	\$160,001	
Constructio	n	2021	STBG-URBAN	\$1,768,475	\$202,410	\$3,049,065	\$5,019,950	
FY 18-21 Totals			\$3,200,000	\$366,254	\$4,316,746	\$7,883,000		
	Estimated Project Cost (YOE\$)				\$366,254	\$4,316,746	\$7,883,000	

LEAD A	AGENCY	Portl	and						
PROJEC	T NAME	Marii	Marine Dr. Path: NE 112th Ave-NE 185th Ave						
Proje	ect IDs		Projec	t Description			Project Type		
ODOT KEY	14409		segments of off-street path and	l one segment o	of on-street pat	h with signal	Trail		
MTIP ID	70063	crossin	gs						
RTP ID									
Ph	ase	Year	Fund Type	Federal	Minimum	Other	Total Amount		
				Amount	Local Match	Amount			
Construction	n	2018	CMAQ	\$715,653	\$81,910	\$0	\$797,563		
FY 18-21 Totals				\$715,653	\$81,910	\$0	\$797,563		
			Prior Years' Totals	\$250,347	\$28,653	\$0	\$279,000		
		Е	Stimated Project Cost (YOE\$)	\$966,000	\$110,563	\$0	\$1,076,563		

LEAD A	AGENCY	Portl	and						
PROJEC	TNAME	N. Go	N. Going to the Island Freight Project						
Proje	ect IDs		Projec	t Description			Project Type		
ODOT KEY	19303	The pr	oject will improve the safety an	d efficiency of t	he N Going Str	eet corridor	Transportation		
MTIP ID	70694	by imp	lementing several intelligent tra	insportation sys	stem (ITS) treat	ments.	System Management		
RTP ID			M (						
Ph	ase	Year	Fund Type	Federal	Minimum	Other	Total Amount		
				Amount	Local Match	Amount			
Construction	n	2019	STP - Urban	\$400,000	\$45,782	\$0	\$445,782		
FY 18-21 Tot				\$400,000	\$45,782	\$0	\$445,782		
			Prior Years' Totals	\$100,000	\$11,446	\$0	\$111,446		
		Е	stimated Project Cost (YOE\$)	\$500,000	\$57,228	\$0	\$557,228		

Tuesday, June 05, 2018 Page 60 of 96


Current Approved Project list with Approved Amendments



LEAD AGENCY		Portl	Portland							
PROJEC	CT NAME	N/NE	N/NE Columbia Blvd Traffic/Transit Signal Upgrade							
Proje	ect IDs		Projec	t Description			Project Type			
ODOT KEY	18308	Constr	uct upgrade to traffic signal har	dware commu	nications and sig	gnal timing	Transportation			
MTIP ID	70646	-					System Management			
RTP ID							Operations			
Ph	nase	Year	Fund Type	Federal	Minimum	Other	Total Amount			
				Amount	Local Match	Amount				
Preliminary	engineering	2019	STP - Urban	\$188,433	\$21,567	\$0	\$210,000			
Constructio	n	2020	STP - Urban	\$844,269	\$96,630	\$0	\$940,899			
			FY 18-21 Totals	\$1,032,702	\$118,197	\$0	\$1,150,899			
			Prior Years' Totals	\$67,298	\$7,703	\$0	\$75,001			
		Е	stimated Project Cost (YOE\$)	\$1,100,000	\$125,900	\$0	\$1,225,900			

LEAD /	AGENCY	Portl	and						
PROJEC	CT NAME	NE 12	NE 12th Ave Over I-84 & Union Pacific RR Bridge (Portland)						
Proje	ect IDs		Projec	t Description			Project Type		
ODOT KEY	21283	On NE	12th Ave over I-84 construct pr	otective fencin	g for the 12th A	ve bridge to	Roadway and		
MTIP ID	71054	provide	e safety to the traveling motoris	t			bridge		
RTP ID									
Ph	nase	Year	Fund Type	Federal Amount	Minimum Local Match	Other Amount	Total Amount		
Preliminary	engineering	2019	NHPP (Z001)	\$40,378	\$4,621	\$0	\$44,999		
Constructio	n	2020	NHPP (Z001)	\$183,946	\$21,053	\$0	\$204,999		
			FY 18-21 Totals	\$224,324	\$25,674	\$0	\$249,998		
		_				<u> </u>			
		E	stimated Project Cost (YOE\$)	\$224,324	\$25,674	\$0	\$249,998		

Tuesday, June 05, 2018 Page 61 of 96





LEAD /	AGENCY	Portl	and								
PROJEC	CT NAME	NE 72	NE 72nd Ave: NE Killingsworth - NE Sandy Blvd								
Proje	ect IDs			Project Type							
ODOT KEY	20817		p a combined pedestrian and b		Active						
MTIP ID	70879	safe rou	ute for neighborhoods and area Inities.	of equity	Transportation						
RTP ID											
Ph	nase	Year	Fund Type	Federal	Minimum	Other	Total Amount				
				Amount	Local Match	Amount					
Preliminary	engineering	2019	Local (COP)	\$0	\$0	\$884,446	\$884,446				
Preliminary	engineering	2019	TriMet - General Funds	\$0	\$0	\$884,446	\$884,446				
Purchase rig	ght of way	2020	Local (COP)	\$0	\$0	\$294,815	\$294,815				
Purchase rig	ght of way	2020	TriMet - General Funds	\$0	\$0	\$294,815	\$294,815				
Other		2021	Local (COP)	\$0	\$0	\$50,000	\$50,000				
Other		2021	TriMet - General Funds	\$0	\$0	\$50,000	\$50,000				
Constructio	n	2021	Local (COP)	\$0	\$0	\$2,567,045	\$2,567,045				
Constructio	Construction		TriMet - General Funds	\$0	\$0	\$970,739	\$970,739				
FY 18-21 Totals			\$0	\$0	\$5,996,306	\$5,996,306					
		Е	stimated Project Cost (YOE\$)	\$0	\$0	\$5,996,306	\$5,996,306				

LEAD A	AGENCY	Portla	and						
PROJEC	PROJECT NAME		NE Columbia Blvd at MLK Jr. Blvd						
Proje	ect IDs		Projec	t Description			Project Type		
ODOT KEY	13502		h Portland at the NE Columbia	•	• .		Roadway and		
MTIP ID	70110		ction construct right turn lane s iaincluding additional sidewalk				bridge		
RTP ID		mobility	/						
Ph	ase	Year	Fund Type	Federal	Minimum	Other	Total Amount		
				Amount	Local Match	Amount			
Construction	n	2018	STP - Urban	\$821,344	\$94,006	\$0	\$915,350		
Construction	n	2018	State STP (M240)	\$179,460	\$20,540	\$0	\$200,000		
Construction	n	2018	OTHER - LOCAL	\$0	\$0	\$300,000	\$300,000		
FY 18-21 Totals				\$1,000,804	\$114,546	\$300,000	\$1,415,350		
	Prior Years' Totals			\$1,937,874	\$221,799	\$0	\$2,159,673		
		E	stimated Project Cost (YOE\$)	\$2,938,678	\$336,345	\$300,000	\$3,575,023		

Tuesday, June 05, 2018 Page 62 of 96

Current Approved Project list with Approved Amendments



LEAD /	AGENCY	Portl	and						
PROJEC	CT NAME	NE Halsey Street Bike/Ped/Transit Improvements							
Proje	ect IDs		Projec	t Description			Project Type		
ODOT KEY	20813	_	improvements intersection red	•	•	-	Roads and Bridges		
MTIP ID	70880		rcrossings on NE Halsey between the strain of the rom the 82nd Ave. MAX strains		nd bikeway fror	n 65th to			
RTP ID									
Ph	nase	Year	Fund Type	Federal	Minimum	Other	Total Amount		
				Amount	Local Match	Amount			
Preliminary	engineering	2019	STBG-URBAN	\$883,920	\$101,169	\$0	\$985,089		
Purchase rig	ght of way	2020	TA - URBAN	\$147,320	\$16,861	\$0	\$164,181		
Other		2021	STBG-URBAN	\$46,400	\$5,311	\$0	\$51,711		
Constructio	n	2021	TA - URBAN	\$250,598	\$28,682	\$0	\$279,280		
Construction 202			STBG-URBAN	\$1,071,762	\$122,668	\$2,485,309	\$3,679,739		
			FY 18-21 Totals	\$2,400,000	\$274,691	\$2,485,309	\$5,160,000		
		E	Estimated Project Cost (YOE\$)	\$2,400,000	\$274,691	\$2,485,309	\$5,160,000		

LEAD A	AGENCY	Portl	and						
PROJEC	T NAME	North	North Rivergate Freight Project						
Proje	ect IDs		Projec	t Description			Project Type		
ODOT KEY	19300		th Portland on North Rivergate		Roadway and				
MTIP ID	70678		d St construct a 2-lane grade s /reconstruct Rivergate/Lombar	•			bridge		
RTP ID	10214	and saf	ety						
Ph	nase	Year	Fund Type	Federal	Minimum	Other	Total Amount		
				Amount	Local Match	Amount			
Purchase rig	ght of way	2018	STP - Urban	\$300,000	\$34,336	\$0	\$334,336		
Other		2018	STP - Urban	\$1,000,000	\$114,454	\$0	\$1,114,454		
Constructio	n	2019	TIGER VIII (BTDG)	\$7,329,000	\$1,832,250	\$0	\$9,161,250		
Constructio	n	2019	LOCAL	\$0	\$0	\$5,413,997	\$5,413,997		
Constructio	n	2019	STP - Urban	\$1,922,000	\$219,982	\$0	\$2,141,982		
Constructio	n	2019	State STP (M240)	\$987,030	\$112,970	\$0	\$1,100,000		
			FY 18-21 Totals	\$11,538,030	\$2,313,992	\$5,413,997	\$19,266,019		
Prior Years' Totals				\$0	\$0	\$3,000,000	\$3,000,000		
		Е	stimated Project Cost (YOE\$)	\$11,538,030	\$2,313,992	\$8,413,997	\$22,266,019		

Tuesday, June 05, 2018 Page 63 of 96

Current Approved Project list with Approved Amendments



LEAD A	AGENCY	Portl	and					
PROJEC	CT NAME	OR 99W: SW 26th Ave-SW 19th (Portland)						
Proje	ect IDs		Projec	t Description			Project Type	
ODOT KEY	19298	This pr	oject will build missing gaps in	the sidewalks a	nd bike lanes ar	nd make	Transportation	
MTIP ID	70676	enhanc	ements to existing intersection	s along SW Barl	our Boulevard.		System	
WITH ID	70070						Management	
RTP ID							Operations	
Pł	nase	Year	Fund Type	Federal	Minimum	Other	Total Amount	
				Amount	Local Match	Amount		
Preliminary	engineering	2018	STP - Urban	\$400,000	\$45,782	\$0	\$445,782	
Purchase rig	ght of way	2020	STP - Urban	\$100,000	\$11,445	\$0	\$111,445	
Constructio	n	2021	STP - Urban	\$1,294,000	\$148,104	\$0	\$1,442,104	
FY 18-21 Totals			\$1,794,000	\$205,331	\$0	\$1,999,331		
	Estimated Project Cost (YOE\$)				\$205,331	\$0	\$1,999,331	

LEAD /	AGENCY	Portl	and						
PROJEC	CT NAME	Portla	Portland Central City Safety Project - Phase 2						
Proje	ect IDs		Projec	t Description			Project Type		
ODOT KEY	19299		oject will develop a strategy that	Bike					
MTIP ID	70677	prioriti	zes investments in the Portland	Central City.					
RTP ID	10232								
Ph	nase	Year	Fund Type	Federal	Minimum	Other	Total Amount		
				Amount	Local Match	Amount			
Preliminary	engineering	2019	CMAQ	\$648,000	\$74,166	\$0	\$722,166		
Purchase rig	ght of way	2020	CMAQ	\$100,000	\$11,445	\$0	\$111,445		
Constructio	n	2021	CMAQ - URBAN	\$3,900,000	\$446,372	\$0	\$4,346,372		
FY 18-21 Totals			\$4,648,000	\$531,983	\$0	\$5,179,983			
	Prior Years' Totals			\$852,000	\$97,515	\$0	\$949,515		
		E	Stimated Project Cost (YOE\$)	\$5,500,000	\$629,498	\$0	\$6,129,498		

LEAD /	AGENCY	Portl	and						
PROJEC	CT NAME	Red E	Red Electric Trail: SW Bertha - SW Vermont Sec						
Proje	ect IDs		Projec	t Description			Project Type		
ODOT KEY	17268		e east-west route for pedestria	Trail					
MTIP ID	70005		railan on-street bike boulevard et sidewalk around SW Bertha		and potentially	y a widened			
RTP ID	10354								
Ph	nase	Year	Fund Type	Federal	Minimum	Other	Total Amount		
				Amount	Local Match	Amount			
Constructio	n	2018	CMAQ	\$1,359,410	\$155,591	\$0	\$1,515,001		
Constructio	n	2018	STP - Urban	\$196,160	\$22,451	\$0	\$218,611		
Constructio	n	2018	OTHER	\$0	\$0	\$1,361,766	\$1,361,766		
FY 18-21 Totals				\$1,555,570	\$178,042	\$1,361,766	\$3,095,378		
	Prior Years' Totals			\$576,644	\$65,999	\$268,271	\$910,914		
		Е	stimated Project Cost (YOE\$)	\$2,132,214	\$244,041	\$1,630,037	\$4,006,292		

Tuesday, June 05, 2018 Page 64 of 96

Current Approved Project list with Approved Amendments



LEAD AGENCY		Portl	and							
PROJEC	T NAME	SE 12	SE 122nd Ave: Johnson Creek Bridge Replacement							
Proje	ect IDs		Projec	t Description			Project Type			
ODOT KEY	19794		ortland On SE 122nd Ave at Joh	າກson Creek soເ	ith of Foster Rd	emergency	Roadway and			
MTIP ID	70851	replace	ement of bridge #51C20				bridge			
RTP ID										
Ph	iase	Year	Fund Type	Federal	Minimum	Other	Total Amount			
				Amount	Local Match	Amount				
Construction	n	2018	ACP0 - Advance CN	\$2,748,772	\$314,609	\$0	\$3,063,381			
			FY 18-21 Totals	\$2,748,772	\$314,609	\$0	\$3,063,381			
			Prior Years' Totals	\$671,225	\$76,825	\$0	\$748,050			
		Е	stimated Project Cost (YOE\$)	\$3,419,997	\$391,434	\$0	\$3,811,431			

LEAD AGENCY		Portland								
PROJECT NAME		Springwater Trail Gap: SE Umatilla - SE 13th Ave								
Project IDs			Project Type							
ODOT KEY	18416	Construct a 12ft trail following the mainline of the railraod tracks to close the Trail								
MTIP ID	70639	approxir	approximately one half mile gap in the existing multiuse trail							
RTP ID										
Phase		Year	Fund Type	Federal	Minimum	Other	Total Amount			
				Amount	Local Match	Amount				
Construction		2018	OTHER	\$0	\$0	\$164,296	\$164,296			
Construction		2018	НРР	\$256,364	\$29,342	\$0	\$285,706			
Construction		2018	CMAQ	\$847,571	\$97,008	\$0	\$944,579			
FY 18-21 Totals				\$1,103,935	\$126,350	\$164,296	\$1,394,581			
		<u> </u>	Prior Years' Totals	\$387,699	\$56,302	\$0	\$444,001			
Estimated Project Cost (YOE\$) \$1,491,634 \$182,652 \$164,296							\$1,838,582			

LEAD AGENCY		Portland								
PROJECT NAME		St Johns Truck Strategy Phase II								
Project IDs			Project Type							
ODOT KEY	18819		Construct roadway safety improvements to N Lombard N Fessenden/St Louis and N Columbia Way corridors  Roadway and bridge							
MTIP ID	70773	N Colur								
RTP ID										
Phase		Year	Fund Type	Federal	Minimum	Other	Total Amount			
				Amount	Local Match	Amount				
Construction		2018	State STP (M240)	\$2,268,592	\$259,651	\$0	\$2,528,243			
Construction		2018	OTHER - LOCAL	\$0	\$0	\$1,035,057	\$1,035,057			
FY 18-21 Totals				\$2,268,592	\$259,651	\$1,035,057	\$3,563,300			
			Prior Years' Totals	\$733,764	\$83,983	\$138,045	\$955,792			
Estimated Project Cost (YOE\$) \$3,					\$343,634	\$1,173,102	\$4,519,092			

Tuesday, June 05, 2018 Page 65 of 96

Current Approved Project list with Approved Amendments



LEAD A	AGENCY	PSU							
PROJEC	T NAME	Porta	Portal Regional Archived Data User Service 2018						
Proje	ect IDs		Projec	t Description			Project Type		
ODOT KEY	21040		in and enhance the Portal arch				Transportation		
MTIP ID	71011	Portal t	o gather data from new sensor s.	s and networks	clean data and	provide	System Management		
RTP ID							Operations		
Ph	ase	Year	Fund Type	Federal Amount	Minimum Local Match	Other Amount	Total Amount		
Other		2018	STP - Urban	\$200,000	\$22,891	\$0	\$222,891		
			FY 18-21 Totals	\$200,000	\$22,891	\$0	\$222,891		
		_							
Estimated Project Cost (YOE\$)				\$200,000	\$22,891	\$0	\$222,891		

LEAD A	AGENCY	Ride	Connection						
PROJEC	T NAME	Ride	Ride Connection-5310 E&D Transit Capital (17-19)						
Proje	ect IDs		Projec	t Description			Project Type		
ODOT KEY	21105	Vehicle	e purchase contracted service n	nobility manage	ement and prev	entative	Transit		
MTIP ID	71026	1							
RTP ID									
Ph	ase	Year	Fund Type	Federal	Minimum	Other	Total Amount		
				Amount	Local Match	Amount			
Other		2018	STBG - STATE	\$3,244,611	\$371,360	\$0	\$3,615,971		
			FY 18-21 Totals	\$3,244,611	\$371,360	\$0	\$3,615,971		
Estimated Project Cost (YOE\$)				\$3,244,611	\$371,360	\$0	\$3,615,971		

LEAD A	AGENCY	Sherv	wood							
PROJEC	CT NAME	Ceda	Cedar Creek/Tonquin Trail: OR99W - Murdock Rd.							
Proje	ect IDs		Projec	t Description			Project Type			
ODOT KEY							Trail			
MTIP ID	70480		ting sections of the City current ian connections.	ily separated ar	nd without adec	quate				
RTP ID		7								
Ph	nase	Year	Fund Type	Federal	Minimum	Other	Total Amount			
				Amount	Local Match	Amount				
Purchase rig	ght of way	2019	CMAQ	\$500,000	\$57,227	\$0	\$557,227			
Constructio	n	2020	CMAQ	\$3,243,478	\$371,231	\$0	\$3,614,709			
			FY 18-21 Totals	\$3,743,478	\$428,458	\$0	\$4,171,936			
			Prior Years' Totals	\$949,483	\$108,673	\$0	\$1,058,156			
		E	stimated Project Cost (YOE\$)	\$4,692,961	\$537,131	\$0	\$5,230,092			

Tuesday, June 05, 2018 Page 66 of 96

Current Approved Project list with Approved Amendments



LEAD A	AGENCY	SMA	RT						
PROJEC	T NAME	2012	2012 Wilsonville/SMART Employer Program						
Proje	ect IDs		Projec	t Description			Project Type		
ODOT KEY	18117		employers in development of p	rograms that re	duce number o	f vehicle	Transportation		
MTIP ID	71031	miles ti	raveled				System Management		
RTP ID							Operations		
Ph	nase	Year	Fund Type	Federal Amount	Minimum Local Match	Other Amount	Total Amount		
Other		2018	STP - Urban	\$68,093	\$7,794	\$0	\$75,887		
			FY 18-21 Totals	\$68,093	\$7,794	\$0	\$75,887		
		Е	stimated Project Cost (YOE\$)	\$68,093	\$7,794	\$0	\$75,887		

LEAD A	AGENCY	SMA	RT					
PROJEC	T NAME	5310 FY16 - Senior & Disabled						
Proje	ect IDs		Projec	t Description			Project Type	
ODOT KEY	19314	Service	es & Facility Improvements for E	Iderly & Disable	ed Customers F	Y16	Transit	
MTIP ID	70724	1						
RTP ID								
Ph	ase	Year	Fund Type	Federal	Minimum	Other	Total Amount	
				Amount	Local Match	Amount		
Transit		2018	5310 (80/20)	\$16,006	\$4,002	\$0	\$20,008	
			FY 18-21 Totals	\$16,006	\$4,002	\$0	\$20,008	
		Е	stimated Project Cost (YOE\$)	\$16,006	\$4,002	\$0	\$20,008	

LEAD AGENCY		SMA	RT						
PROJEC	T NAME	5310	5310 FY17 - Senior & Disabled						
Proje	ect IDs		Projec	t Description			Project Type		
ODOT KEY	19315	Service	es & Facility Improvements for E	Elderly & Disabl	ed Customers F	Y17	Transit		
MTIP ID	70725								
RTP ID									
Ph	iase	Year	Fund Type	Federal	Minimum	Other	Total Amount		
				Amount	Local Match	Amount			
Transit		2018	5310 (80/20)	\$16,509	\$4,127	\$0	\$20,636		
			FY 18-21 Totals	\$16,509	\$4,127	\$0	\$20,636		
		Е	stimated Project Cost (YOE\$)	\$16,509	\$4,127	\$0	\$20,636		

Tuesday, June 05, 2018 Page 67 of 96

Current Approved Project list with Approved Amendments



LEAD A	AGENCY	SMA	RT						
PROJEC	T NAME	5310	5310 FY18 - Senior and Disabled						
Proje	ect IDs		Projec	t Description			Project Type		
ODOT KEY	19316	Service	es and Facility Improvements fo	r Elderly and Di	sabled Custome	ers FY18	Transit		
MTIP ID	70726								
RTP ID									
Ph	iase	Year	Fund Type	Federal	Minimum	Other	Total Amount		
				Amount	Local Match	Amount			
Transit		2018	5310 (80/20)	\$41,000	\$10,250	\$0	\$51,250		
FY 18-21 Totals				\$41,000	\$10,250	\$0	\$51,250		
		E	Estimated Project Cost (YOE\$)	\$41,000	\$10,250	\$0	\$51,250		

LEAD A	AGENCY	SMA	RT					
PROJEC	T NAME	5339 FY15 - Bus and Bus Facilities (Capital)						
Proje	Project IDs		Projec	t Description			Project Type	
ODOT KEY	19318	Bus an	d Bus Facility Upgrades (FY15)				Transit	
MTIP ID	70728							
RTP ID								
Ph	nase	Year	Fund Type	Federal	Minimum	Other	Total Amount	
				Amount	Local Match	Amount		
Transit		2018	5339 FTA Alt Analysis	\$45,636	\$11,409	\$0	\$57,045	
FY 18-21 Tota			FY 18-21 Totals	\$45,636	\$11,409	\$0	\$57,045	
		Е	Estimated Project Cost (YOE\$)	\$45,636	\$11,409	\$0	\$57,045	

LEAD AGENCY		SMA	RT						
PROJEC	T NAME	5339	5339 FY16 - Bus and Bus Facilities (Capital)						
Proje	ect IDs		Projec	t Description			Project Type		
ODOT KEY	ODOT KEY 19319 Bus and Bus Facility Upgrades (FY16)					Transit			
MTIP ID	70729								
RTP ID									
Ph	iase	Year	Fund Type	Federal	Minimum	Other	Total Amount		
				Amount	Local Match	Amount			
Transit		2018	5339 FTA Alt Analysis	\$43,534	\$10,884	\$0	\$54,418		
FY 18-21 Totals				\$43,534	\$10,884	\$0	\$54,418		
		Е	Estimated Project Cost (YOE\$)	\$43,534	\$10,884	\$0	\$54,418		

Tuesday, June 05, 2018 Page 68 of 96

Current Approved Project list with Approved Amendments



LEAD A	LEAD AGENCY		RT						
PROJEC	T NAME	5339	5339 FY17 - Bus and Bus Facilities (Capital)						
Proje	ect IDs		Projec	t Description			Project Type		
ODOT KEY	19320	Bus an	d Bus Facility Upgrades (FY17)	Transit					
MTIP ID	70730								
RTP ID									
Ph	nase	Year	Fund Type	Federal Amount	Minimum Local Match	Other Amount	Total Amount		
Transit		2018	5339 FTA Alt Analysis	\$65,000	\$16,250	\$0	\$81,250		
FY 18-21 Totals				\$65,000	\$16,250	\$0	\$81,250		
				_			<u>-</u>		
			stimated Project Cost (YOE\$)	\$65,000	\$16,250	\$0	\$81,250		

LEAD A	AGENCY	SMA	RT					
PROJEC	T NAME	5339 FY18 - Bus and Bus Facilities (Capital)						
Proje	Project IDs		Projec	t Description			Project Type	
ODOT KEY	19321	Bus an	d Bus Facility Upgrades (FY18)	Transit				
MTIP ID	70731							
RTP ID								
Ph	nase	Year	Fund Type	Federal	Minimum	Other	Total Amount	
				Amount	Local Match	Amount		
Transit		2018	5339 FTA Alt Analysis	\$70,000	\$17,500	\$0	\$87,500	
FY 18-21 Tota			FY 18-21 Totals	\$70,000	\$17,500	\$0	\$87,500	
				·			-	
		Е	Estimated Project Cost (YOE\$)	\$70,000	\$17,500	\$0	\$87,500	

LEAD A	AGENCY	SMA	RT							
PROJEC	T NAME	Low	Low or No-Emission (Low-No) Bus Program - FY17							
Proje	ect IDs		Projec	t Description			Project Type			
ODOT KEY	21260		hern Clackamas County purcha	Transit						
MTIP ID	71048	fixed ro	outes servicing the city of Wilso	nville (FTA FY20	117 Low-No Gra	nt Award)				
RTP ID										
Ph	iase	Year	Fund Type	Federal	Minimum	Other	Total Amount			
				Amount	Local Match	Amount				
Other		2018	5339 (c)	\$1,450,000	\$255,882	\$0	\$1,705,882			
			FY 18-21 Totals	\$1,450,000	\$255,882	\$0	\$1,705,882			
		Е	stimated Project Cost (YOE\$)	\$1,450,000	\$255,882	\$0	\$1,705,882			

Tuesday, June 05, 2018 Page 69 of 96

Current Approved Project list with Approved Amendments



LEAD A	LEAD AGENCY		RT						
PROJEC	T NAME	SMAI	SMART ADA Stop Enhancements (2019)						
Proje	ect IDs		Projec	t Description			Project Type		
ODOT KEY	20865	Bus sto	op enhancements				Transit		
MTIP ID	70895								
RTP ID									
Ph	ase	Year	Fund Type	Federal Amount	Minimum Local Match	Other Amount	Total Amount		
Transit		2019	5310 (80/20)	\$45,636	\$11,409	\$0	\$57,045		
FY			FY 18-21 Totals	\$45,636	\$11,409	\$0	\$57,045		
				·					
		E	stimated Project Cost (YOE\$)	\$45,636	\$11,409	\$0	\$57,045		

LEAD A	AGENCY	SMA	RT						
PROJEC	T NAME	SMAI	SMART ASSOCIATED IMPROVEMENTS & PREVENTATIVE MAINT 2016						
Proje	ect IDs		Projec	t Description			Project Type		
ODOT KEY	19305	5307 F	unds for Preventative Maintena	ance Associated	I Improvements	and Bus	Transit		
MTIP ID	70716	Fleet R	eplacement FY16						
RTP ID									
Ph	ase	Year	Fund Type	Federal	Minimum	Other	Total Amount		
				Amount	Local Match	Amount			
Transit		2018	5307	\$440,000	\$110,000	\$0	\$550,000		
F			FY 18-21 Totals	\$440,000	\$110,000	\$0	\$550,000		
		E	Estimated Project Cost (YOE\$)	\$440,000	\$110,000	\$0	\$550,000		

LEAD A	AGENCY	SMA	RT				
PROJEC	T NAME	SMAI	RT ASSOCIATED IMPROVEMENT	TS & PREVENTA	TIVE MAINT 20	17	
Proje	ect IDs		Projec	t Description			Project Type
ODOT KEY 19306 5307 Funds for Preventative Main				ance Associated	l Improvements	and Bus	Transit
MTIP ID	70717	Fleet R	eplacement FY17				
RTP ID							
Ph	iase	Year	Fund Type	Federal	Minimum	Other	Total Amount
				Amount	Local Match	Amount	
Transit		2018	5307	\$480,000	\$120,000	\$0	\$600,000
			FY 18-21 Totals	\$480,000	\$120,000	\$0	\$600,000
		Е	stimated Project Cost (YOE\$)	\$480,000	\$120,000	\$0	\$600,000

Tuesday, June 05, 2018 Page 70 of 96

Current Approved Project list with Approved Amendments



LEAD A	AGENCY	SMA	RT				
PROJEC	T NAME	SMAI	RT ASSOCIATED IMPROVEMENT	TS & PREVENTA	TIVE MAINT 20	)18	
Project IDs Proj				t Description			Project Type
ODOT KEY	19307		unds for Preventative Maintena	ance Associated	Improvements	and Bus	Transit
MTIP ID	70718	Fleet R	eplacement FY18				
RTP ID							
Ph	ase	Year	Fund Type	Federal	Minimum	Other	Total Amount
				Amount	Local Match	Amount	
Transit		2018	5307	\$500,000	\$125,000	\$0	\$625,000
FY 18-21 Totals			\$500,000	\$125,000	\$0	\$625,000	
		E	stimated Project Cost (YOE\$)	\$500,000	\$125,000	\$0	\$625,000

LEAD A	LEAD AGENCY		RT					
PROJEC	T NAME	SMART Bus and Bus Facilities (Capital) 2019						
Proje	ect IDs		Projec	t Description			Project Type	
ODOT KEY	20869	Bus an	d Bus Facility Upgrades				Transit	
MTIP ID	70899							
RTP ID								
Ph	iase	Year	Fund Type	Federal	Minimum	Other	Total Amount	
				Amount	Local Match	Amount		
Transit		2019	5339 FTA Alt Analysis	\$70,000	\$17,500	\$0	\$87,500	
			FY 18-21 Totals	\$70,000	\$17,500	\$0	\$87,500	
		Е	Estimated Project Cost (YOE\$)	\$70,000	\$17,500	\$0	\$87,500	

LEAD AGENCY		SMA	RT						
PROJEC	T NAME	SMAI	SMART Bus and Bus Facilities (Capital) 2020						
Proje	ect IDs		Projec	t Description			Project Type		
ODOT KEY	20870	Bus an	d Bus Facility Upgrades				Transit		
MTIP ID	70900								
RTP ID									
Ph	iase	Year	Fund Type	Federal	Minimum	Other	Total Amount		
				Amount	Local Match	Amount			
Transit		2020	5339 FTA Alt Analysis	\$75,000	\$18,750	\$0	\$93,750		
			FY 18-21 Totals	\$75,000	\$18,750	\$0	\$93,750		
		Е	stimated Project Cost (YOE\$)	\$75,000	\$18,750	\$0	\$93,750		

Tuesday, June 05, 2018 Page 71 of 96

Current Approved Project list with Approved Amendments



LEAD A	AGENCY	SMA	RT						
PROJEC	T NAME	SMAI	SMART Bus and Bus Facilities (Capital) 2021						
Proje	ect IDs		Projec	t Description			Project Type		
ODOT KEY	20871	Bus an	d Bus Facility Upgrades				Transit		
MTIP ID	70901								
RTP ID									
Ph	nase	Year	Fund Type	Federal Amount	Minimum Local Match	Other Amount	Total Amount		
Transit		2021	5339 FTA Alt Analysis	\$80,000	\$20,000	\$0	\$100,000		
			FY 18-21 Totals	\$80,000	\$20,000	\$0	\$100,000		
		E	stimated Project Cost (YOE\$)	\$80,000	\$20,000	\$0	\$100,000		

LEAD A	AGENCY	SMA	RT					
PROJEC	T NAME	SMART Bus Purchase/PM/Amenities and Technology 2019						
Proje	ect IDs		Projec	t Description			Project Type	
ODOT KEY	20872	Mainte	enance and Bus Fleet Replacem	ent and Softwa	re		Transit	
MTIP ID	70902							
RTP ID								
Ph	iase	Year	Fund Type	Federal	Minimum	Other	Total Amount	
				Amount	Local Match	Amount		
Transit		2019	5307	\$298,758	\$74,690	\$0	\$373,448	
FY 18			FY 18-21 Totals	\$298,758	\$74,690	\$0	\$373,448	
				•				
		E	Estimated Project Cost (YOE\$)	\$298,758	\$74,690	\$0	\$373,448	

LEAD /	AGENCY	SMA	RT					
PROJEC	T NAME	SMART Bus Purchase/PM/Amenities and Technology 2020						
Proje	ect IDs		Projec	t Description			Project Type	
ODOT KEY	20873	Mainte	enance and Bus Fleet Replacem	ent and Softwa	re		Transit	
MTIP ID	70903							
RTP ID								
Ph	iase	Year	Fund Type	Federal	Minimum	Other	Total Amount	
				Amount	Local Match	Amount		
Transit		2020	5307	\$298,758	\$74,690	\$0	\$373,448	
FY 18-21 To				\$298,758	\$74,690	\$0	\$373,448	
		Е	stimated Project Cost (YOE\$)	\$298,758	\$74,690	\$0	\$373,448	

Tuesday, June 05, 2018 Page 72 of 96

Current Approved Project list with Approved Amendments



LEAD /	AGENCY	SMA	RT				
PROJEC	T NAME	SMAI	RT Bus Purchase/PM/Amenitie	s and Technolo	gy 2021		
Project IDs Project Descri							Project Type
ODOT KEY 20874 Maintenance and Bus Fleet Replacer				ent and Softwa	re		Transit
MTIP ID	70904						
RTP ID		1					
Ph	nase	Year	Fund Type	Federal Amount	Minimum Local Match	Other Amount	Total Amount
Transit		2021	5307	\$298,758	\$74,690	\$0	\$373,448
FY 18-21 Totals			FY 18-21 Totals	\$298,758	\$74,690	\$0	\$373,448
							`
		E	stimated Project Cost (YOE\$)	\$298,758	\$74,690	\$0	\$373,448

LEAD /	AGENCY	SMA	RT						
PROJEC	T NAME	SMAI	SMART EMPLOYER OUTREACH PROGRAM 2013						
Proje	ect IDs		Projec	t Description			Project Type		
ODOT KEY	18119	TRAVE	L OPTIONS INCLUDING VANPOO	DLING RIDING T	RANSIT BICYCLI	NG WALKING	Transportation		
MTIP ID	70222	& TELE	COMMUTING				System		
IVITIF ID	70222						Management		
RTP ID							Operations		
Ph	nase	Year	Fund Type	Federal	Minimum	Other	Total Amount		
				Amount	Local Match	Amount			
Transit		2018	STP - Urban	\$70,887	\$8,113	\$0	\$79,000		
			FY 18-21 Totals	\$70,887	\$8,113	\$0	\$79,000		
		Е	stimated Project Cost (YOE\$)	\$70,887	\$8,113	\$0	\$79,000		

LEAD A	AGENCY	SMA	RT					
PROJEC	CT NAME	SMART Mobility Management (2019)						
Proje	ect IDs		Projec	t Description			Project Type	
ODOT KEY	20863	RideW	ise Travel Trainer				Transit	
MTIP ID	70893							
RTP ID								
Ph	nase	Year	Fund Type	Federal	Minimum	Other	Total Amount	
				Amount	Local Match	Amount		
Transit		2019	5310 (80/20)	\$31,686	\$7,922	\$0	\$39,608	
FY 18-2			FY 18-21 Totals	\$31,686	\$7,922	\$0	\$39,608	
				•				
		Е	stimated Project Cost (YOE\$)	\$31,686	\$7,922	\$0	\$39,608	

Tuesday, June 05, 2018 Page 73 of 96

Current Approved Project list with Approved Amendments



LEAD A	AGENCY	SMA	RT							
PROJEC	T NAME	SMAI	SMART Mobility Management (2020)							
Proje	Project IDs		Projec	t Description			Project Type			
ODOT KEY	20864	RideW	ise Travel Trainer	Transit						
MTIP ID	70894									
RTP ID										
Ph	nase	Year	Fund Type	Federal Amount	Minimum Local Match	Other Amount	Total Amount			
Transit		2020	5310 (80/20)	\$31,686	\$7,922	\$0	\$39,608			
FY 18-21 Totals			\$31,686	\$7,922	\$0	\$39,608				
		<u>'</u>		·			_			
		Е	stimated Project Cost (YOE\$)	\$31,686	\$7,922	\$0	\$39,608			

LEAD A	AGENCY	SMA	RT							
PROJEC	T NAME	SMART Regional Travel Options Program (2017)								
Proje	Project IDs		Projec	t Description			Project Type			
ODOT KEY	21123	The Re	The Regional Travel Options (RTO) program implements							
MTIP ID	71022						options			
RTP ID										
Ph	iase	Year	Fund Type	Federal	Minimum	Other	Total Amount			
				Amount	Local Match	Amount				
Other		2018	STP - Urban	\$78,938	\$9,035	\$0	\$87,973			
FY 18-21 Totals			\$78,938	\$9,035	\$0	\$87,973				
	<u> </u>	E	Estimated Project Cost (YOE\$)	\$78,938	\$9,035	\$0	\$87,973			

LEAD A	AGENCY	SMA	RT						
PROJEC	T NAME	SMAF	SMART Senior and Disabled Program (2019)						
Proje	ect IDs		Projec	t Description			Project Type		
ODOT KEY	20866	Service	es and Facility Improvements fo	r Elderly and Di	sabled Custome	ers	Transit		
MTIP ID	70896								
RTP ID									
Ph	iase	Year	Fund Type	Federal	Minimum	Other	Total Amount		
				Amount	Local Match	Amount			
Transit		2019	5310 (80/20)	\$41,000	\$10,250	\$0	\$51,250		
FY 18-21 Totals				\$41,000	\$10,250	\$0	\$51,250		
		Е	stimated Project Cost (YOE\$)	\$41,000	\$10,250	\$0	\$51,250		

Tuesday, June 05, 2018 Page 74 of 96

Current Approved Project list with Approved Amendments



LEAD A	AGENCY	SMA	RT							
PROJEC	T NAME	SMAI	SMART Senior and Disabled Program (2020)							
Proje	ect IDs		Projec	t Description			Project Type			
ODOT KEY	20867	Service	es and Facility Improvements fo	r Elderly and Di	sabled Custome	ers	Transit			
MTIP ID	70897									
RTP ID										
Ph	ase	Year	Fund Type	Federal	Minimum	Other	Total Amount			
				Amount	Local Match	Amount				
Transit		2020	5310 (80/20)	\$41,000	\$10,250	\$0	\$51,250			
FY 18-21 Totals			\$41,000	\$10,250	\$0	\$51,250				
		E	Estimated Project Cost (YOE\$)	\$41,000	\$10,250	\$0	\$51,250			

LEAD A	LEAD AGENCY		RT						
PROJEC	PROJECT NAME		SMART Senior and Disabled Program (2021)						
Project IDs			Project Description						
ODOT KEY	20868	Service	es and Facility Improvements fo	r Elderly and Di	sabled Custome	ers	Transit		
MTIP ID	70898								
RTP ID									
Ph	iase	Year	Fund Type	Federal	Minimum	Other	Total Amount		
				Amount	Local Match	Amount			
Transit		2021	5310 (80/20)	\$41,000	\$10,250	\$0	\$51,250		
FY 18-21 Totals			\$41,000	\$10,250	\$0	\$51,250			
		E	stimated Project Cost (YOE\$)	\$41,000	\$10,250	\$0	\$51,250		

LEAD /	AGENCY	Tigar	d							
PROJEC	CT NAME	Durha	Durham Rd/Upper Boones Ferry Rd. OR99W - I-5							
Proje	ect IDs		Projec	t Description			Project Type			
ODOT KEY	18311	Design	upgrades to signal hardware a	nd communicat	ion. Add adapti	ive signal	Transportation			
MTIP ID	70647	timing a	and detection				System			
IVITII ID	70047						Management			
RTP ID							Operations			
Ph	nase	Year	Fund Type	Federal	Minimum	Other	Total Amount			
				Amount	Local Match	Amount				
Constructio	n	2018	STP - Urban	\$445,790	\$51,023	\$0	\$496,813			
Constructio	n	2018	OTHER	\$0	\$0	\$123,641	\$123,641			
			FY 18-21 Totals	\$445,790	\$51,023	\$123,641	\$620,454			
		_	Prior Years' Totals	\$554,209	\$63,432	\$0	\$617,641			
		E	stimated Project Cost (YOE\$)	\$999,999	\$114,455	\$123,641	\$1,238,095			

Tuesday, June 05, 2018 Page 75 of 96

Current Approved Project list with Approved Amendments



LEAD AGENCY		Tigar	Tigard						
PROJEC	T NAME	Fanne	Fanno Crk Trail: Woodard Pk to Bonita Rd/85th Ave - Tualatin BR						
Proje	ect IDs		Projec	t Description			Project Type		
ODOT KEY	19327		oject will construct four section	Roadway and					
MTIP ID	70690	Park to	Bonita Road and 85th Avenue	to Tualatin Rive	r Bridge in Tiga	rd.	bridge		
RTP ID	10766	1							
Ph	nase	Year	Fund Type	Federal	Minimum	Other	Total Amount		
				Amount	Local Match	Amount			
Purchase rig	ght of way	2019	CMAQ - URBAN	\$250,000	\$28,614	\$0	\$278,614		
Constructio	n	2019	CMAQ	\$3,000,000	\$343,363	\$0	\$3,343,363		
			FY 18-21 Totals	\$3,250,000	\$371,977	\$0	\$3,621,977		
			Prior Years' Totals	\$1,151,424	\$131,786	\$0	\$1,283,210		
Estir			stimated Project Cost (YOE\$)	\$4,401,424	\$503,763	\$0	\$4,905,187		

LEAD AGENCY		Tigar	d					
PROJEC	CT NAME	Main St Ph2: Rail Corridor-Scoffins						
Proje	ect IDs		Projec	t Description			Project Type	
ODOT KEY	17757	Green	street retrofit pedestrian amen	ities street light		Pedestrian		
MTIP ID	70594							
RTP ID								
Ph	nase	Year	Fund Type	Federal	Minimum	Other	Total Amount	
				Amount	Local Match	Amount		
Purchase rig	ght of way	2018	Local (Tigard)	\$0	\$0	\$167,168	\$167,168	
Preliminary	engineering	2018	Local (Tigard)	\$0	\$0	\$445,782	\$445,782	
Constructio	n	2018	Local (Tigard)	\$0	\$0	\$1,612,050	\$1,612,050	
F			FY 18-21 Totals	\$0	\$0	\$2,225,000	\$2,225,000	
			stimated Project Cost (YOE\$)	\$0	\$0	\$2,225,000	\$2,225,000	

LEAD /	LEAD AGENCY		Tigard						
PROJEC	CT NAME	SW Wall St Extension to SW Tech Center Dr (Hunziker)							
Proje	ect IDs		Projec	t Description			Project Type		
ODOT KEY	20811	This pr	oject will connect Tigards Tech	Center Drive to	SW Wall Stree	t with more	Roads and Bridges		
MTIP ID	70888	than 35	500 feet of new public road.						
RTP ID									
Ph	nase	Year	Fund Type	Federal	Minimum	Other	Total Amount		
				Amount	Local Match	Amount			
Preliminary	engineering	2019	Local (Tigard)	\$0	\$0	\$27,985	\$27,985		
Preliminary	engineering	2019	TriMet - General Funds	\$0	\$0	\$244,506	\$244,506		
Constructio	n	2021	TriMet - General Funds	\$0	\$0	\$1,486,010	\$1,486,010		
Constructio	n	2021	Local (Tigard)	\$0	\$0	\$421,424	\$421,424		
			FY 18-21 Totals	\$0	\$0	\$2,179,925	\$2,179,925		
			Prior Years' Totals	\$0	\$0	\$144,984	\$144,984		
		E	Estimated Project Cost (YOE\$)	\$0	\$0	\$2,324,909	\$2,324,909		

Tuesday, June 05, 2018 Page 76 of 96

Current Approved Project list with Approved Amendments



LEAD /	AGENCY	TriM	et						
PROJEC	CT NAME	2018	2018 Regional High Capacity Transit Bond Payment						
Proje	ect IDs		Projec	ct Description			Project Type		
ODOT KEY	19353		Funding for the regions long term commitment to pay for development of the Transit						
MTIP ID	70797	high ca	pacity transit (HCT) system.						
RTP ID									
Ph	nase	Year	Fund Type	Federal	Minimum	Other	Total Amount		
				Amount	Local Match	Amount			
Other		2018	STP - Urban	\$5,000,000	\$572,272	\$0	\$5,572,272		
Other		2018	CMAQ - URBAN	\$11,000,000	\$1,258,999	\$0	\$12,258,999		
			FY 18-21 Totals	\$16,000,000	\$1,831,271	\$0	\$17,831,271		
							-		
		Е	stimated Project Cost (YOE\$)	\$16,000,000	\$1,831,271	\$0	\$17,831,271		

LEAD /	AGENCY	TriMe	et						
PROJEC	CT NAME	2019	2019 Regional High Capacity Transit Bond Payment						
Proje	ect IDs		Projec	ct Description			Project Type		
ODOT KEY 20830 HCT bond payment for 2019. Amour			combines iden	tified bond pay	ments from	Transit			
MTIP ID	70917		ion 08-3942 and 10-4185 17-4 380,000 for 2019.	800 17-4848 wh	ich provide the	federal total			
RTP ID			, 920,500,000 101 2015.						
Ph	nase	Year	Fund Type	Federal Amount	Minimum Local Match	Other Amount	Total Amount		
Transit		2019	STBG-URBAN	\$9,380,000	\$1,073,583	\$0	\$10,453,583		
Transit		2019	CMAQ - URBAN	\$11,000,000	\$1,258,999	\$0	\$12,258,999		
FY 18-21 Totals			\$20,380,000	\$2,332,582	\$0	\$22,712,582			
	<u> </u>								
		E	stimated Project Cost (YOE\$)	\$20,380,000	\$2,332,582	\$0	\$22,712,582		

LEAD /	AGENCY	TriM	et						
PROJEC	T NAME	2020	2020 Regional High Capacity Transit Bond Payment						
Proje	ect IDs		Projec	ct Description			Project Type		
ODOT KEY	20832		g to meet the existing commit	• •			Transit		
MTIP ID	70919		regional contribution to the P d-Lake Oswego Transit Project			•			
RTP ID			,						
Ph	iase	Year	Fund Type	Federal	Minimum	Other	Total Amount		
				Amount	Local Match	Amount			
Transit		2020	CMAQ - URBAN	\$11,000,000	\$1,258,999	\$0	\$12,258,999		
Transit		2020	STBG-URBAN	\$10,390,000	\$1,189,182	\$0	\$11,579,182		
FY 18-21 Totals				\$21,390,000	\$2,448,181	\$0	\$23,838,181		
Estimated Project Cost (YOE\$)				\$21,390,000	\$2,448,181	\$0	\$23,838,181		

Tuesday, June 05, 2018 Page 77 of 96

Current Approved Project list with Approved Amendments



LEAD A	LEAD AGENCY		TriMet						
PROJEC	T NAME	2021	2021 Regional High Capacity Transit Bond Payment						
Proje	ect IDs		Projec	ct Description			Project Type		
ODOT KEY	20834	HCT bo	and payment for 2020. Amount	Transit					
MTIP ID	70921		ion 08-3942 and 10-4185 17-4 390,000 for 2021.	800 17-4848 wh	ich provide the	federal total			
RTP ID									
Ph	nase	Year	Fund Type	Federal	Minimum	Other	Total Amount		
				Amount	Local Match	Amount			
Transit		2021	CMAQ - URBAN	\$11,000,000	\$1,258,999	\$0	\$12,258,999		
Transit		2021	STBG-URBAN	\$10,390,000	\$1,189,182	\$0	\$11,579,182		
			FY 18-21 Totals	\$21,390,000	\$2,448,181	\$0	\$23,838,181		
		E	stimated Project Cost (YOE\$)	\$21,390,000	\$2,448,181	\$0	\$23,838,181		

LEAD /	AGENCY	TriM	et							
PROJEC	CT NAME	Bus a	Bus and Rail Preventive Maintenance (RFFA-2018)							
Proje	Project IDs		Projec	t Description			Project Type			
ODOT KEY	20839	Capital	Maintenance For Bus and Rail	(Regional Flexib	ole Fund Allocat	ion Fund	Transit			
MTIP ID	70937	Exchan								
RTP ID										
Pł	nase	Year	Fund Type	Federal	Minimum	Other	Total Amount			
				Amount	Local Match	Amount				
Transit		2018	STBG-URBAN	\$2,354,155	\$269,444	\$0	\$2,623,599			
FY 18-21 Totals				\$2,354,155	\$269,444	\$0	\$2,623,599			
E			stimated Project Cost (YOE\$)	\$2,354,155	\$269,444	\$0	\$2,623,599			

LEAD /	AGENCY	TriM	et								
PROJEC	T NAME	Bus a	Bus and Rail Preventive Maintenance (RFFA-2019)								
Proje	ect IDs		Projec	t Description			Project Type				
ODOT KEY	20840	1 -	Maintenance For Bus and Rail	(Regional Flexib	ole Fund Allocat	ion Fund	Transit				
MTIP ID	70926	Exchan	hange)								
RTP ID											
Ph	iase	Year	Fund Type	Federal	Minimum	Other	Total Amount				
				Amount	Local Match	Amount					
Transit		2019	STBG-URBAN	\$1,596,466	\$182,723	\$0	\$1,779,189				
FY 18-21 Totals				\$1,596,466	\$182,723	\$0	\$1,779,189				
							-				
Estimated Project Cost (\				\$1,596,466	\$182,723	\$0	\$1,779,189				

Tuesday, June 05, 2018 Page 78 of 96

Current Approved Project list with Approved Amendments



LEAD A	AGENCY	TriM	et							
PROJEC	T NAME	Bus and Rail Preventive Maintenance (RFFA-2020)								
Proje	ect IDs		Projec	t Description			Project Type			
ODOT KEY	20841		Maintenance For Bus and Rail	(Regional Flexib	ole Fund Allocat	ion Fund	Transit			
MTIP ID	70927	Exchan	ge)							
RTP ID										
Ph	nase	Year	Fund Type	Federal	Minimum	Other	Total Amount			
				Amount	Local Match	Amount				
Transit		2020	STBG-URBAN	\$4,402,657	\$503,904	\$0	\$4,906,561			
			FY 18-21 Totals	\$4,402,657	\$503,904	\$0	\$4,906,561			
		Е	Stimated Project Cost (YOE\$)	\$4,402,657	\$503,904	\$0	\$4,906,561			

LEAD A	AGENCY	TriM	et							
PROJEC	T NAME	Bus a	Bus and Rail Preventive Maintenance (RFFA-2021)							
Proje	ect IDs		Projec	t Description			Project Type			
ODOT KEY	20842		Maintenance For Bus and Rail	Transit						
MTIP ID	70928	Exchan	ge)							
RTP ID										
Ph	nase	Year	Fund Type	Federal	Minimum	Other	Total Amount			
				Amount	Local Match	Amount				
Transit		2021	STBG-URBAN	\$2,506,749	\$286,909	\$0	\$2,793,658			
FY 18-21 Totals				\$2,506,749	\$286,909	\$0	\$2,793,658			
		Е	stimated Project Cost (YOE\$)	\$2,506,749	\$286,909	\$0	\$2,793,658			

LEAD AGENCY		TriM	et								
PROJEC	T NAME	Bus P	Bus Purchase (5339 Funds)								
Proje	ect IDs		Projec	t Description			Project Type				
<b>ODOT KEY 21241</b> FY2017 bus purchases - carryover from Key 19330					om FY 2017 and	the 2015	Transit				
MTIP ID	70733	MTIP ir	nto the 2018 MTIP in FY 2018								
RTP ID											
Ph	iase	Year	Fund Type	Federal	Minimum	Other	Total Amount				
				Amount	Local Match	Amount					
Transit		2018	5309c Bus	\$2,767,887	\$691,972	\$0	\$3,459,859				
			FY 18-21 Totals	\$2,767,887	\$691,972	\$0	\$3,459,859				
	<u> </u>	Е	stimated Project Cost (YOE\$)	\$2,767,887	\$691,972	\$0	\$3,459,859				

Tuesday, June 05, 2018 Page 79 of 96

Current Approved Project list with Approved Amendments



LEAD A	AGENCY	TriM	et							
PROJEC	PROJECT NAME		Community Job Connector Shuttle 2018							
Proje	ect IDs		Projec	t Description			Project Type			
ODOT KEY	19712	-	nent a new job connector shutt		•					
MTIP ID	70857	District	d middle wage workers transit r	needs within the	e North Hillsbor	o industrial				
RTP ID										
Ph	iase	Year	Fund Type	Federal	Minimum	Other	Total Amount			
				Amount	Local Match	Amount				
Transit		2018	5307 (50/50)	\$620,000	\$620,000	\$0	\$1,240,000			
FY 18-21 Totals				\$620,000	\$620,000	\$0	\$1,240,000			
		Е	stimated Project Cost (YOE\$)	\$620,000	\$620,000	\$0	\$1,240,000			

LEAD A	AGENCY	TriM	et							
PROJEC	T NAME	Comr	Community Job Connectors (2019)							
Proje	ect IDs		Projec	t Description			Project Type			
ODOT KEY	20824		rove access to jobs and job-rela				Transit			
MTIP ID	70911		transport residents in urbanized ment opportunities.	d and non-urba	nized areas to s	uburban				
RTP ID		] ' '	The system opportunities.							
Ph	ase	Year	Fund Type	Federal	Minimum	Other	Total Amount			
				Amount	Local Match	Amount				
Transit		2019	5307 (50/50)	\$887,400	\$887,400	\$0	\$1,774,800			
FY 18-21 Totals				\$887,400	\$887,400	\$0	\$1,774,800			
Estimated Project Cost (Y				\$887,400	\$887,400	\$0	\$1,774,800			

LEAD A	AGENCY	TriMe	TriMet							
PROJEC	T NAME	Comm	Community Job Connectors (2020)							
Proje	ect IDs		Projec	t Description			Project Type			
ODOT KEY	20825	To impr	ove access to jobs and job-rela	ated activities fo	or the low-incor	ne workforce	Transit			
MTIP ID	70912		ransport residents in urbanize ment opportunities.	d and non-urba	nized areas to s	uburban				
RTP ID		- 1 - 7	imployment opportunities.							
Ph	iase	Year	Fund Type	Federal	Minimum	Other	Total Amount			
				Amount	Local Match	Amount				
Transit		2020	5307 (50/50)	\$1,160,148	\$1,160,148	\$0	\$2,320,296			
FY 18-21 Totals				\$1,160,148	\$1,160,148	\$0	\$2,320,296			
		Es	stimated Project Cost (YOE\$)	\$1,160,148	\$1,160,148	\$0	\$2,320,296			

Tuesday, June 05, 2018 Page 80 of 96

Current Approved Project list with Approved Amendments



LEAD A	AGENCY	TriM	et							
PROJEC	T NAME	Comr	Community Job Connectors (2021)							
Proje	ect IDs		Projec	t Description			Project Type			
ODOT KEY	20826	-	rove access to jobs and job-rela	Transit						
MTIP ID	70913		transport residents in urbanize ment opportunities.	d and non-urba	nized areas to s	suburban				
RTP ID		' '	ipoyment opportunities.							
Ph	ase	Year	Fund Type	Federal Amount	Minimum Local Match	Other Amount	Total Amount			
Transit		2021	5307 (50/50)	\$1,438,351	\$1,438,351	\$0	\$2,876,702			
FY 18-21 Totals				\$1,438,351	\$1,438,351	\$0	\$2,876,702			
						•	·			
Estimated Project Cost				\$1,438,351	\$1,438,351	\$0	\$2,876,702			

LEAD A	AGENCY	TriM	et						
PROJEC	T NAME	Divisi	Division Transit Project (2019)						
Project IDs			Projec	t Description			Project Type		
ODOT KEY	20844	Hight o	capacity transit on Division fron	Transit					
MTIP ID	70930	Gresha	m Town Center.						
RTP ID									
Ph	nase	Year	Fund Type	Federal	Minimum	Other	Total Amount		
				Amount	Local Match	Amount			
Transit		2019	5309 Small Starts	\$7,718,985	\$5,145,990	\$0	\$12,864,975		
FY 18-21 Totals				\$7,718,985	\$5,145,990	\$0	\$12,864,975		
		_				<u> </u>			
		E	stimated Project Cost (YOE\$)	\$7,718,985	\$5,145,990	\$0	\$12,864,975		

LEAD A	AGENCY	TriM	TriMet						
PROJEC	T NAME	Divisi	Division Transit Project (2020)						
Proje	ect IDs		Projec	ct Description			Project Type		
ODOT KEY	20845	_	capacity transit on Division fron	n Portland Cent	ral Business Dis	trict to	Transit		
MTIP ID	70931	Gresha	m Town Center.						
RTP ID									
Ph	iase	Year	Fund Type	Federal	Minimum	Other	Total Amount		
				Amount	Local Match	Amount			
Transit		2020	5309 Small Starts	\$56,005,914	\$37,337,276	\$0	\$93,343,190		
			FY 18-21 Totals	\$56,005,914	\$37,337,276	\$0	\$93,343,190		
		Е	Stimated Project Cost (YOE\$)	\$56,005,914	\$37,337,276	\$0	\$93,343,190		

Tuesday, June 05, 2018 Page 81 of 96

Current Approved Project list with Approved Amendments



LEAD A	AGENCY	TriM	et						
PROJEC	T NAME	Divisi	Division Transit Project (2021)						
Proje	ect IDs		Projec	ct Description			Project Type		
ODOT KEY	20846		capacity transit on Division from	n Portland Cent	ral Business Dis	trict to	Transit		
MTIP ID	70932	Gresha	m Town Center.						
RTP ID		1							
Ph	ase	Year	Fund Type	Federal Amount	Minimum Local Match	Other Amount	Total Amount		
Transit		2021	5309 Small Starts	\$34,688,806	\$23,125,871	\$0	\$57,814,677		
FY 18-21 Totals				\$34,688,806	\$23,125,871	\$0	\$57,814,677		
		E	stimated Project Cost (YOE\$)	\$34,688,806	\$23,125,871	\$0	\$57,814,677		

LEAD A	AGENCY	TriM	et						
PROJEC	T NAME	FY 20	FY 2017 Bus and Rail Preventive Maintenance (5307)						
Proje	ect IDs		Projec	ct Description			Project Type		
ODOT KEY 21244 Capital Maintenance For Bus And Rail (un-obligated carry)					arryover from I	Key 19333	Transit		
MTIP ID	71039	from F	Y 2017 and the 2015 MTIP into	the 2018 MTIP i	in FY 2018				
RTP ID									
Ph	nase	Year	Fund Type	Federal	Minimum	Other	Total Amount		
				Amount	Local Match	Amount			
Transit		2018	5307	\$16,732,279	\$4,183,070	\$0	\$20,915,349		
FY 18-21 Totals				\$16,732,279	\$4,183,070	\$0	\$20,915,349		
		E	Estimated Project Cost (YOE\$)	\$16,732,279	\$4,183,070	\$0	\$20,915,349		

LEAD A	AGENCY	TriM	et							
PROJEC	T NAME	FY16 Bus & Rail Preventive Maintenance								
Proje	ect IDs		Projec	t Description			Project Type			
ODOT KEY	ODOT KEY 21250 5337 funds for capital Maintenance for Bus and Rail (from Key 19339)						Transit			
MTIP ID	70741									
RTP ID		1								
Ph	iase	Year	Fund Type	Federal	Minimum	Other	Total Amount			
				Amount	Local Match	Amount				
Transit		2018	5337	\$653	\$163	\$0	\$816			
			FY 18-21 Totals	\$653	\$163	\$0	\$816			
		Е	stimated Project Cost (YOE\$)	\$653	\$163	\$0	\$816			

Tuesday, June 05, 2018 Page 82 of 96

Current Approved Project list with Approved Amendments



LEAD /	AGENCY	TriM	et						
PROJEC	CT NAME	FY16 Bus & Rail Preventive Maintenance (5307)							
Proje	ect IDs		Projec	t Description			Project Type		
ODOT KEY	21249	Carry-d	over of Capital Maintenance for	Transit					
MTIP ID	70735								
RTP ID									
Ph	nase	Year	Fund Type	Federal	Minimum	Other	Total Amount		
				Amount	Local Match	Amount			
Transit		2018	5307	\$32,189	\$8,047	\$0	\$40,236		
FY 18-21 Totals			\$32,189	\$8,047	\$0	\$40,236			
		E	stimated Project Cost (YOE\$)	\$32,189	\$8,047	\$0	\$40,236		

LEAD A	AGENCY	TriM	et						
PROJEC	T NAME	FY17	FY17 Bus and Rail Preventive Maintenance						
Proje	ect IDs		Projec	ct Description			Project Type		
ODOT KEY	21245	Capita	l Maintenance For Bus And Rail	(un-obligated o	arryover from I	Key 19340	Transit		
MTIP ID	71040	from F	Y 2017 and the 2015 MTIP into	the 2018 MTIP i	in FY 2018				
RTP ID									
Ph	iase	Year	Fund Type	Federal Amount	Minimum Local Match	Other Amount	Total Amount		
Transit		2018	5337	\$10,115,923	\$2,528,981	\$0	\$12,644,904		
FY 18-21 Totals			\$10,115,923	\$2,528,981	\$0	\$12,644,904			
		E	Estimated Project Cost (YOE\$)	\$10,115,923	\$2,528,981	\$0	\$12,644,904		

LEAD /	AGENCY	TriM	et					
PROJEC	T NAME	FY18 Bus & Rail Preventive Maint (5307)						
Proje	ect IDs		Projec	ct Description			Project Type	
ODOT KEY	19334	Capita	l Maintenance For Bus And Rail				Transit	
MTIP ID	70737							
RTP ID								
Ph	iase	Year	Fund Type	Federal	Minimum	Other	Total Amount	
				Amount	Local Match	Amount		
Transit		2018	5307 (FF91 - 80/20)	\$38,757,589	\$9,689,397	\$0	\$48,446,986	
FY 18-21 Totals				\$38,757,589	\$9,689,397	\$0	\$48,446,986	
		E	Stimated Project Cost (YOE\$)	\$38,757,589	\$9,689,397	\$0	\$48,446,986	

Tuesday, June 05, 2018 Page 83 of 96

Current Approved Project list with Approved Amendments



LEAD A	AGENCY	TriM	et						
PROJEC	T NAME	FY18	FY18 TriMet Prevent Maint (Tod Fund Exchange)						
Proje	ect IDs		Projec	t Description			Project Type		
ODOT KEY	21126	Enable	s the annual Transit Oriented D	evelopment (To	OD) fund excha	nge to occur	Transit		
MTIP ID	71020								
RTP ID									
Ph	iase	Year	Fund Type	Federal	Minimum	Other	Total Amount		
				Amount	Local Match	Amount			
Other		2018	STP - Urban	\$3,105,713	\$355,463	\$0	\$3,461,176		
FY 18-21 Totals				\$3,105,713	\$355,463	\$0	\$3,461,176		
		E	stimated Project Cost (YOE\$)	\$3,105,713	\$355,463	\$0	\$3,461,176		

LEAD A	AGENCY	TriM	et							
PROJEC	T NAME	Low -	Low - No Zero Emission Bus Project (2019)							
Proje	ect IDs		Projec	t Description			Project Type			
ODOT KEY	20847		rocurement and deployment o	•			Transit			
MTIP ID	70933	_	g infrastructure to be deployed ermined.	l from Merlo ga	rage on a West	side route to				
RTP ID			, 4000							
Ph	ase	Year	Fund Type	Federal	Minimum	Other	Total Amount			
				Amount	Local Match	Amount				
Transit		2019	5339 (Low No 53.12%)	\$2,117,750	\$2,399,635	\$0	\$4,517,385			
			FY 18-21 Totals	\$2,117,750	\$2,399,635	\$0	\$4,517,385			
		Е	stimated Project Cost (YOE\$)	\$2,117,750	\$2,399,635	\$0	\$4,517,385			

LEAD A	AGENCY	TriM	et							
PROJEC	T NAME	Low -	Low - No Zero Emission Bus Project (2020)							
Proje	ect IDs		Projec	t Description			Project Type			
ODOT KEY	20848	Fund p	rocurement and deployment o	Transit						
MTIP ID	70934	_	g infrastructure to be deployed ermined.	from Merlo ga	rage on a West	side route to				
RTP ID			. determined.							
Ph	iase	Year	Fund Type	Federal	Minimum	Other	Total Amount			
				Amount	Local Match	Amount				
Transit		2020	5339 (Low No 53.12%)	\$50,000	\$56,655	\$0	\$106,655			
FY 18-21 Totals				\$50,000	\$56,655	\$0	\$106,655			
		E	stimated Project Cost (YOE\$)	\$50,000	\$56,655	\$0	\$106,655			

Tuesday, June 05, 2018 Page 84 of 96

Current Approved Project list with Approved Amendments



LEAD A	AGENCY	TriM	et						
PROJEC	T NAME	MAX	MAX Redline Extension to Gateway Double Track Project						
Proje	ect IDs		Projec	t Description			Project Type		
ODOT KEY	20849		ucting pocket track at Fair Com	Transit					
MTIP ID	70935		ned with new track work and a i land Airport MAX station to imp		•				
RTP ID		funds f	or project development.						
Ph	ase	Year	Fund Type	Federal Amount	Minimum Local Match	Other Amount	Total Amount		
Transit		2021	5309 (50/50)	\$5,000,000	\$5,000,000	\$0	\$10,000,000		
			FY 18-21 Totals	\$5,000,000	\$5,000,000	\$0	\$10,000,000		
Estimated Project Cost (YO				\$5,000,000	\$5,000,000	\$0	\$10,000,000		

LEAD A	AGENCY	TriM	et						
PROJEC	T NAME	Open	Open Trip Planner						
Proje	ect IDs		Projec	t Description			Project Type		
ODOT KEY	20850		o current Open Trip Planner (O1	•	. •		Transit		
MTIP ID	70936	-	orate first/last mile connections ts connections to transit by bike		and bike share.	Already OTP			
RTP ID			,						
Ph	ase	Year	Fund Type	Federal	Minimum	Other	Total Amount		
				Amount	Local Match	Amount			
Transit		2019	5312 (80%)	\$10,000	\$2,500	\$2,279	\$14,779		
FY 18-21 Totals				\$10,000	\$2,500	\$2,279	\$14,779		
	<u> </u>	_							
Estimated Project Cost				\$10,000	\$2,500	\$2,279	\$14,779		

LEAD /	AGENCY	TriMo	et						
PROJEC	CT NAME	OR99	OR99W: SW Lane St (Portland) - SW Naeve St (Tigard)						
Proje	ect IDs		Projec	t Description			Project Type		
ODOT KEY	18838	Sidewa	lk infill enhanced pedestrian cr	ossings bus she	lters and pads	bike and	Active		
MTIP ID	70779	pedestr signals	ian facilities retaining walls and	d drainage impr	ovements trans	sit priority	Transportation		
RTP ID									
Pł	nase	Year	Fund Type	Federal	Minimum	Other	Total Amount		
				Amount	Local Match	Amount			
Purchase rig	ght of way	2018	ACP0 - Advance CN	\$132,221	\$15,133	\$0	\$147,354		
Constructio	n	2018	State STP (M240)	\$2,063,790	\$236,210	\$0	\$2,300,000		
FY 18-21 Total				\$2,196,011	\$251,343	\$0	\$2,447,354		
			Prior Years' Totals	\$1,038,755	\$118,890	\$0	\$1,157,645		
	·	E	stimated Project Cost (YOE\$)	\$3,234,766	\$370,233	\$0	\$3,604,999		

Tuesday, June 05, 2018 Page 85 of 96

Current Approved Project list with Approved Amendments



LEAD A	AGENCY	TriM	et						
PROJEC	TNAME	Portla	Portland to Milwaukie Light Rail (2018)						
Proje	ect IDs		Proje	ct Description			Project Type		
ODOT KEY	19350		roject extends light rail from PS				Transit		
MTIP ID	70752		Clackamas County. It includes a ar buses bicycles and pedestria		idge carrying lig	ht rail			
RTP ID									
Ph	ase	Year	Fund Type	Federal Amount	Minimum Local Match	Other Amount	Total Amount		
Transit		2018	5309 (50/50)	\$100,000,000	100,000,000	\$0	\$200,000,000		
FY 18-21 Totals				\$100,000,000	100,000,000	\$0	\$200,000,000		
Estimated Project Cost (YOE\$)				\$100,000,000	100,000,000	\$0	\$200,000,000		

LEAD /	AGENCY	TriM	et						
PROJEC	T NAME	Portla	Portland to Milwaukie Light Rail (2019)						
Proje	ect IDs		Projec	ct Description			Project Type		
ODOT KEY	20843	This pr	oject extends light rail from PS	U in downtown	Portland to Mi	lwaukie and	Transit		
MTIP ID	70929		Clackamas County. It includes a eetcar/buses/bicycles and pede		idge carrying lig	ght			
RTP ID			, , , ,						
Ph	nase	Year	Fund Type	Federal Amount	Minimum Local Match	Other Amount	Total Amount		
Transit		2019	5309 New Starts	\$65,664,144	\$43,776,096	\$0	\$109,440,240		
Transit		2019	OTHER - LOCAL	\$0	\$0	\$8,075,609	\$8,075,609		
FY 18-21 Totals			\$65,664,144	\$43,776,096	\$8,075,609	\$117,515,849			
	<u> </u>	_							
		E	stimated Project Cost (YOE\$)	\$65,664,144	\$43,776,096	\$8,075,609	\$117,515,849		

LEAD A	AGENCY	TriM	et					
PROJEC	T NAME	TriMet Bus and Rail Preventive Maintenance (2018)						
Project IDs			Projec	t Description			Project Type	
ODOT KEY	TKEY 19341 Capital Maintenance For Bus and Rail						Transit	
MTIP ID	70743							
RTP ID								
Ph	iase	Year	Fund Type	Federal	Minimum	Other	Total Amount	
				Amount	Local Match	Amount		
Transit		2018	5337	\$25,887,564	\$6,471,891	\$29,200,000	\$61,559,455	
FY 18-21 Totals			\$25,887,564	\$6,471,891	\$29,200,000	\$61,559,455		
		E	stimated Project Cost (YOE\$)	\$25,887,564	\$6,471,891	\$29,200,000	\$61,559,455	

Tuesday, June 05, 2018 Page 86 of 96

Current Approved Project list with Approved Amendments



LEAD A	AGENCY	TriM	et					
PROJEC	T NAME	TriMet Bus and Rail Preventive Maintenance (2019)						
Proje	ect IDs		Projec	ct Description			Project Type	
ODOT KEY	20821	Capita	Maintenance For Bus And Rail		Transit			
MTIP ID	70908	1						
RTP ID		1						
Ph	iase	Year	Fund Type	Federal Amount	Minimum Local Match	Other Amount	Total Amount	
Transit		2019	5307 (FF91 - 80/20)	\$38,701,566	\$9,675,392	\$0	\$48,376,958	
FY 18-21 Totals			\$38,701,566	\$9,675,392	\$0	\$48,376,958		
	Estimated Project Cost (YOE\$)				\$9,675,392	\$0	\$48,376,958	

LEAD A	AGENCY	TriM	et				
PROJEC	CT NAME	TriMe	et Bus and Rail Preventive Mai	ntenance (2019	))		
Proje	ect IDs		Projec	ct Description			Project Type
ODOT KEY	20827	Capita	l Maintenance For Bus And Rail				Transit
MTIP ID	70914						
RTP ID							
Ph	nase	Year	Fund Type	Federal	Minimum	Other	Total Amount
				Amount	Local Match	Amount	
Transit		2019	5337	\$24,982,326	\$6,245,582	\$0	\$31,227,908
FY 18-21 Totals			\$24,982,326	\$6,245,582	\$0	\$31,227,908	
						_	
		E	Stimated Project Cost (YOE\$)	\$24,982,326	\$6,245,582	\$0	\$31,227,908

Tuesday, June 05, 2018 Page 87 of 96

Current Approved Project list with Approved Amendments



LEAD A	AGENCY	TriM	et						
PROJEC	T NAME	TriMe	TriMet Bus and Rail Preventive Maintenance (2020)						
Proje	ect IDs		Projec	ct Description			Project Type		
ODOT KEY	20822	Capita	l Maintenance For Bus And Rail				Transit		
MTIP ID	70909								
RTP ID									
Ph	ase	Year	Fund Type	Federal Amount	Minimum Local Match	Other Amount	Total Amount		
Transit		2020	5307 (FF91 - 80/20)	\$39,220,597	\$9,805,149	\$0	\$49,025,746		
FY 18-21 Totals			\$39,220,597	\$9,805,149	\$0	\$49,025,746			
							<u>-</u>		
Estimated P			stimated Project Cost (YOE\$)	\$39,220,597	\$9,805,149	\$0	\$49,025,746		

LEAD A	AGENCY	TriM	et						
PROJEC	PROJECT NAME		TriMet Bus and Rail Preventive Maintenance (2020)						
Proje	ect IDs		Projec	ct Description			Project Type		
ODOT KEY	20828	Capita	l Maintenance For Bus And Rail				Transit		
MTIP ID	70915	1							
RTP ID									
Ph	nase	Year	Fund Type	Federal	Minimum	Other	Total Amount		
				Amount	Local Match	Amount			
Transit		2020	5337	\$25,481,972	\$6,370,493	\$0	\$31,852,465		
FY 18-21 Totals			\$25,481,972	\$6,370,493	\$0	\$31,852,465			
	Estimated Project Cost (YOE\$)				\$6,370,493	\$0	\$31,852,465		

Tuesday, June 05, 2018 Page 88 of 96

Current Approved Project list with Approved Amendments



LEAD A	AGENCY	TriM	et						
PROJEC	T NAME	TriMe	TriMet Bus and Rail Preventive Maintenance (2021)						
Proje	ect IDs		Projec	ct Description			Project Type		
ODOT KEY	20823	Capita	Maintenance For Bus And Rail	I			Transit		
MTIP ID	70910								
RTP ID									
Ph	nase	Year	Fund Type	Federal	Minimum	Other	Total Amount		
				Amount	Local Match	Amount			
Transit		2021	5307 (FF91 - 80/20)	\$39,750,009	\$9,937,502	\$0	\$49,687,511		
FY 18-21 Totals			\$39,750,009	\$9,937,502	\$0	\$49,687,511			
			stimated Project Cost (YOE\$)	\$39,750,009	\$9,937,502	\$0	\$49,687,511		

LEAD A	AGENCY	TriM	et					
PROJEC	T NAME	TriMet Bus and Rail Preventive Maintenance (2021)						
Project IDs			Projec	ct Description			Project Type	
ODOT KEY	ODOT KEY 20829 Capital Maintenance For Bus And Rail						Transit	
MTIP ID	70916							
RTP ID								
Ph	iase	Year	Fund Type	Federal	Minimum	Other	Total Amount	
				Amount	Local Match	Amount		
Transit		2021	5337	\$25,991,611	\$6,497,903	\$0	\$32,489,514	
FY 18-21 Totals			\$25,991,611	\$6,497,903	\$0	\$32,489,514		
	<u> </u>	E	Estimated Project Cost (YOE\$)	\$25,991,611	\$6,497,903	\$0	\$32,489,514	

LEAD A	AGENCY	TriM	et						
PROJEC	T NAME	TriMe	TriMet Bus Purchase (2018)						
Proje	ect IDs		Projec	t Description			Project Type		
ODOT KEY	19331	Bus Pu	rchase				Transit		
MTIP ID	70734								
RTP ID									
Ph	iase	Year	Fund Type	Federal	Minimum	Other	Total Amount		
				Amount	Local Match	Amount			
Transit		2018	5339 FTA Alt Analysis	\$3,361,895	\$840,474	\$25,000,000	\$29,202,369		
FY 18-21 Total			FY 18-21 Totals	\$3,361,895	\$840,474	\$25,000,000	\$29,202,369		
		E	stimated Project Cost (YOE\$)	\$3,361,895	\$840,474	\$25,000,000	\$29,202,369		

Tuesday, June 05, 2018 Page 89 of 96

Current Approved Project list with Approved Amendments



LEAD A	AGENCY	TriM	et						
PROJEC	T NAME	TriMe	TriMet Bus Purchase (2019)						
Proje	ect IDs		Projec	t Description			Project Type		
ODOT KEY	20818	Bus Pu	rchase				Transit		
MTIP ID	70905								
RTP ID									
Ph	nase	Year	Fund Type	Federal Amount	Minimum Local Match	Other Amount	Total Amount		
Transit		2019	5339 FTA Alt Analysis	\$3,429,133	\$857,283	\$0	\$4,286,416		
FY 18-21 Totals			\$3,429,133	\$857,283	\$0	\$4,286,416			
							`		
		E	Estimated Project Cost (YOE\$)	\$3,429,133	\$857,283	\$0	\$4,286,416		

LEAD A	AGENCY	TriM	et						
PROJEC	T NAME	TriMe	TriMet Bus Purchase (2020)						
Proje	ect IDs		Projec	t Description			Project Type		
ODOT KEY	20819	Bus Pu	rchase				Transit		
MTIP ID	70906								
RTP ID									
Ph	iase	Year	Fund Type	Federal	Minimum	Other	Total Amount		
				Amount	Local Match	Amount			
Transit		2020	5339 FTA Alt Analysis	\$3,497,716	\$874,429	\$0	\$4,372,145		
FY 18-21 Totals			\$3,497,716	\$874,429	\$0	\$4,372,145			
		Е	Estimated Project Cost (YOE\$)	\$3,497,716	\$874,429	\$0	\$4,372,145		

LEAD /	AGENCY	TriM	et						
PROJEC	T NAME	TriMo	TriMet Bus Purchase (2021)						
Proje	ect IDs		Projec	t Description			Project Type		
ODOT KEY	20820	Bus Pu	rchase				Transit		
MTIP ID	70907								
RTP ID		1							
Ph	ase	Year	Fund Type	Federal	Minimum	Other	Total Amount		
				Amount	Local Match	Amount			
Transit		2021	5339 FTA Alt Analysis	\$3,567,670	\$891,918	\$0	\$4,459,588		
FY 18-21 Totals			\$3,567,670	\$891,918	\$0	\$4,459,588			
			- · · · · · · · · · · · · · · · · · · ·	40 - 5- 5-0	4004.040	40	44 450 500		
		Е	Estimated Project Cost (YOE\$)	\$3,567,670	\$891,918	\$0	\$4,459,588		

Tuesday, June 05, 2018 Page 90 of 96

Current Approved Project list with Approved Amendments



LEAD A	AGENCY	TriM	et						
PROJEC	TNAME	TriMe	TriMet Bus/Rail Transit Enhancements (FY14)						
Proje	ect IDs		Projec	t Description			Project Type		
ODOT KEY	18050		Sec 5307 Appropriations For Tr	Transit					
MTIP ID	70516	Time Si	gnage						
RTP ID									
Ph	ase	Year	Fund Type	Federal	Minimum	Other	Total Amount		
				Amount	Local Match	Amount			
Other		2018	5307 (FF91 - 80/20)	\$368,320	\$92,080	\$0	\$460,400		
FY 18-21 Totals			FY 18-21 Totals	\$368,320	\$92,080	\$0	\$460,400		
							`		
		E	stimated Project Cost (YOE\$)	\$368,320	\$92,080	\$0	\$460,400		

LEAD A	AGENCY	TriM	et						
PROJEC	TNAME	TriMet Bus/Rail Transit Enhancements (FY15)							
Proje	ect IDs		Projec	t Description			Project Type		
ODOT KEY	18051		Sec 5307 Appropriations For Tra	ansit Amenities	Improvements	Such As Real-			
MTIP ID	70517	Time Si	gnage						
RTP ID									
Ph	ase	Year	Fund Type	Federal	Minimum	Other	Total Amount		
				Amount	Local Match	Amount			
Other		2018	5307	\$380,000	\$95,000	\$0	\$475,000		
FY 18-21 To			FY 18-21 Totals	\$380,000	\$95,000	\$0	\$475,000		
		Е	stimated Project Cost (YOE\$)	\$380,000	\$95,000	\$0	\$475,000		

LEAD AGENCY		TriM	et							
PROJEC	T NAME	TriMe	TriMet Elderly and Disabled Program (2018)							
Proje	ect IDs		Projec	t Description			Project Type			
ODOT KEY 19347 Services and Facility Improvements In Excess Of ADA					Require		Transit			
MTIP ID	70749	†								
RTP ID										
Ph	iase	Year	Fund Type	Federal	Minimum	Other	Total Amount			
				Amount	Local Match	Amount				
Transit		2018	5310 (80/20)	\$1,881,494	\$470,374	\$0	\$2,351,868			
FY 18-21 Totals				\$1,881,494	\$470,374	\$0	\$2,351,868			
	<u> </u>	Е	stimated Project Cost (YOE\$)	\$1,881,494	\$470,374	\$0	\$2,351,868			

Tuesday, June 05, 2018 Page 91 of 96

Current Approved Project list with Approved Amendments



LEAD A	AGENCY	TriM	et							
PROJEC	T NAME	TriMet Elderly and Disabled Program (2019)								
Proje	ect IDs		Projec	t Description			Project Type			
ODOT KEY	20836	Service	es And Facility Improvements In	Transit						
MTIP ID	70923									
RTP ID										
Ph	ase	Year	Fund Type	Federal	Minimum	Other	Total Amount			
				Amount	Local Match	Amount				
Transit		2019	5310 (80/20)	\$1,919,124	\$479,781	\$0	\$2,398,905			
FY 18-21 Totals			FY 18-21 Totals	\$1,919,124	\$479,781	\$0	\$2,398,905			
		E	stimated Project Cost (YOE\$)	\$1,919,124	\$479,781	\$0	\$2,398,905			

LEAD A	AGENCY	TriM	et							
PROJEC	T NAME	TriMe	TriMet Elderly and Disabled Program (2020)							
Proje	ect IDs		Projec	t Description			Project Type			
ODOT KEY	20837	Service	es And Facility Improvements In	Transit						
MTIP ID	70924									
RTP ID										
Ph	iase	Year	Fund Type	Federal	Minimum	Other	Total Amount			
				Amount	Local Match	Amount				
Transit		2020	5310 (80/20)	\$1,957,506	\$489,377	\$0	\$2,446,883			
FY 18-21 Totals			\$1,957,506	\$489,377	\$0	\$2,446,883				
		E	stimated Project Cost (YOE\$)	\$1,957,506	\$489,377	\$0	\$2,446,883			

LEAD /	AGENCY	TriM	et							
PROJEC	CT NAME	TriMet Elderly and Disabled Program (2021)								
Proje	ect IDs		Projec	t Description			Project Type			
ODOT KEY	20838	Service	es And Facility Improvements In	Transit						
MTIP ID	70925									
RTP ID										
Ph	nase	Year	Fund Type	Federal	Minimum	Other	Total Amount			
				Amount	Local Match	Amount				
Transit		2021	5310 (80/20)	\$1,996,656	\$499,164	\$0	\$2,495,820			
FY 18-21 Totals			\$1,996,656	\$499,164	\$0	\$2,495,820				
		E	stimated Project Cost (YOE\$)	\$1,996,656	\$499,164	\$0	\$2,495,820			

Tuesday, June 05, 2018 Page 92 of 96

Current Approved Project list with Approved Amendments



LEAD A	AGENCY	TriM	et							
PROJEC	T NAME	TriMo	TriMet Preventive Maintenance (TOD) 2018							
Proje	ect IDs		Projec	t Description			Project Type			
ODOT KEY	21262		deral fund portion to the annua				Other			
MTIP ID	71044		velopment (TOD) STP and Local funds exchange. The Metro STP supports  Met's Preventive Maint 2018 program. (2016-18 RFFA TOD Allocation)							
RTP ID										
Ph	nase	Year	Fund Type	Federal	Minimum	Other	Total Amount			
				Amount	Local Match	Amount				
Other		2018	STP - Urban	\$3,105,713	\$355,463	\$0	\$3,461,176			
FY 18-21 Totals			\$3,105,713	\$355,463	\$0	\$3,461,176				
Estimated Project			Stimated Project Cost (YOE\$)	\$3,105,713	\$355,463	\$0	\$3,461,176			

LEAD A	AGENCY	TriM	et							
PROJEC	T NAME	TriMet Preventive Maintenance (TOD) 2019								
Proje	ect IDs		Projec	t Description			Project Type			
ODOT KEY	21263		deral fund portion to the annua							
MTIP ID	71045		pment (TOD) STP and Local fun 's Preventive Maint 2019 progra	_		• •				
RTP ID										
Ph	iase	Year	Fund Type	Federal	Minimum	Other	Total Amount			
				Amount	Local Match	Amount				
Other		2019	STBG-URBAN	\$3,190,169	\$365,129	\$0	\$3,555,298			
FY 18-21 Totals				\$3,190,169	\$365,129	\$0	\$3,555,298			
Estimated Project Cost				\$3,190,169	\$365,129	\$0	\$3,555,298			

LEAD A	AGENCY	TriM	et						
PROJEC	T NAME	TriMe	TriMet Preventive Maintenance (TOD) 2020						
Proje	ect IDs		Projec	t Description			Project Type		
ODOT KEY	21266		deral fund portion to the annua				Transit		
MTIP ID	71046		pment (TOD) STP and Local fun 's Preventive Maint 2020 progra	_					
RTP ID						,			
Ph	iase	Year	Fund Type	Federal	Minimum	Other	Total Amount		
				Amount	Local Match	Amount			
Other		2020	STBG-URBAN	\$3,286,135	\$376,113	\$0	\$3,662,248		
FY 18-21 Totals				\$3,286,135	\$376,113	\$0	\$3,662,248		
			stimated Project Cost (YOE\$)	\$3,286,135	\$376,113	\$0	\$3,662,248		

Tuesday, June 05, 2018 Page 93 of 96

Current Approved Project list with Approved Amendments



LEAD A	AGENCY	TriM	et								
PROJEC	T NAME	TriMo	TriMet Preventive Maintenance (TOD) 2021								
Proje	ect IDs		Projec	t Description			Project Type				
ODOT KEY	21267		deral fund portion to the annua				Transit				
MTIP ID	71047		velopment (TOD) STP and Local funds exchange. The Metro STP supports  Met's Preventive Maint 2021 program. 2019-21 RFFA TOD Allocation)								
RTP ID											
Ph	iase	Year	Fund Type	Federal	Minimum	Other	Total Amount				
				Amount	Local Match	Amount					
Other		2021	STBG-URBAN	\$3,393,696	\$388,424	\$0	\$3,782,120				
FY 18-21 Totals				\$3,393,696	\$388,424	\$0	\$3,782,120				
Estimated P			stimated Project Cost (YOE\$)	\$3,393,696	\$388,424	\$0	\$3,782,120				

LEAD A	AGENCY	TriM	et					
PROJEC	CT NAME	TriMet-5310 E&D Transit Capital (17-19)						
Proje	Project IDs		Projec	t Description			Project Type	
ODOT KEY	21106	Vehicle	e Purchase and contracted serv	Transit				
MTIP ID	71027							
RTP ID								
Ph	nase	Year	Fund Type	Federal	Minimum	Other	Total Amount	
				Amount	Local Match	Amount		
Other		2018	STBG - STATE	\$3,201,779	\$366,458	\$0	\$3,568,237	
FY 18-21 Totals			FY 18-21 Totals	\$3,201,779	\$366,458	\$0	\$3,568,237	
		E	stimated Project Cost (YOE\$)	\$3,201,779	\$366,458	\$0	\$3,568,237	

LEAD AGENCY		Tualat	tin							
PROJECT NAME		SW He	SW Herman Rd: SW 124th Ave - SW Cheyenne Way							
Proje	Project IDs		Projec	t Description			Project Type			
ODOT KEY	20815	In the c	ity of Tualatin on SW Herman	Rd between SW	/ 124th Ave and	SW	Roads and Bridges			
MTIP ID	70881		Cheyenne Way complete project development activities to support constructing bike lanes and sidewalks along a half-mile stretch of Herman Road (2019-21 RFFA							
RTP ID		1	Awarded Project).							
Ph	nase	Year	Fund Type	Federal	Minimum	Other	Total Amount			
				Amount	Local Match	Amount				
Planning		2019	STBG-URBAN	\$625,000	\$71,534	\$28,466	\$725,000			
			FY 18-21 Totals	\$625,000	\$71,534	\$28,466	\$725,000			
		Es	stimated Project Cost (YOE\$)	\$625,000	\$71,534	\$28,466	\$725,000			

Tuesday, June 05, 2018 Page 94 of 96

Current Approved Project list with Approved Amendments



LEAD AGENCY		Tualatin Hills PRD							
PROJECT NAME		Beaverton Creek Trail: Westside Trail - SW Hocken Ave							
Project IDs			Project Type						
ODOT KEY	19357	1	The project will design and construct a 1.4-mile multiuse off-street trail along the						
MTIP ID	70689		riMet light rail corridor between the Westside Regional Trail and SW Hocken wenue in Beaverton.						
RTP ID	10811								
Ph	nase	Year	Fund Type	Federal	Minimum	Other	Total Amount		
				Amount	Local Match	Amount			
Preliminary	engineering	2019	STBG-URBAN	\$589,309	\$67,449	\$0	\$656,758		
Construction		2021	STBG-URBAN	\$3,103,903	\$355,256	\$827,115	\$4,286,274		
FY 18-21 Totals				\$3,693,212	\$422,705	\$827,115	\$4,943,032		
Prior Years' Total				\$800,000	\$91,564	\$0	\$891,564		
		Е	stimated Project Cost (YOE\$)	\$4,493,212	\$514,269	\$827,115	\$5,834,596		

LEAD AGENCY		Washington County								
PROJECT NAME		Basal	Basalt Creek Ext: Grahams Ferry Rd - Boones Ferry Rd.							
Project IDs			Project Type							
ODOT KEY	19358	Extend	the new east-west arterial from	m Grahams Ferr	y Road to Boo	nes Ferry	Roadway and			
MTIP ID	70789	Road a	Road and provide access between I-5 and the Basalt Creek industrial area.							
RTP ID										
Phase		Year	Fund Type	Federal Amount	Minimum Local Match	Other Amount	Total Amount			
Purchase rig	ght of way	2020	STBG-URBAN	\$2,803,605	\$320,885	\$875,510	\$4,000,000			
Construction		2021	Local (Wash Co)	\$0	\$0	\$28,798,000	\$28,798,000			
			FY 18-21 Totals	\$2,803,605	\$320,885	\$29,673,510	\$32,798,000			
	<u> </u>	_	Prior Years' Totals	\$2,132,000	\$244,017	\$0	\$2,376,017			
	<u> </u>	E	stimated Project Cost (YOE\$)	\$4,935,605	\$564,902	\$29,673,510	\$35,174,017			

LEAD AGENCY		Wash	Washington County							
PROJECT NAME		Beef	Beef Bend Culvert Replacement							
Project IDs			Project Description							
ODOT KEY	19749	In Was	hington County on Beef Bend F	Road culvert an	d embankment	replacement	Other			
MTIP ID	70848									
RTP ID										
Ph	nase	Year	Fund Type	Federal	Minimum	Other	Total Amount			
				Amount	Local Match	Amount				
Purchase rig	Purchase right of way		Emergency Relief	\$128,314	\$14,686	\$0	\$143,000			
Constructio	Construction		Emergency Relief	\$1,112,652	\$127,348	\$0	\$1,240,000			
			FY 18-21 Totals	\$1,240,966	\$142,034	\$0	\$1,383,000			
Prior Years' Totals				\$542,867	\$62,134	\$0	\$605,001			
		E	stimated Project Cost (YOE\$)	\$1,783,833	\$204,168	\$0	\$1,988,001			

Tuesday, June 05, 2018 Page 95 of 96

Current Approved Project list with Approved Amendments



LEAD AGENCY		West	: Linn						
PROJECT NAME		OR43: Arbor Dr - Hidden Springs Rd							
Project IDs			Project Type						
ODOT KEY	20329	Constr	Construct a new cycle track and sidewalk along OR-43 from Arbor Dr to Hidden						
MTIP ID	70882		Rd and construct about 7500 s Ild River Rd	dden Springs					
RTP ID									
Phase		Year	Fund Type	Federal Amount	Minimum Local Match	Other Amount	Total Amount		
Preliminary	engineering	2018	OTHER - LOCAL	\$0	\$0	\$213,007	\$213,007		
Preliminary	Preliminary engineering		STBG - STATE	\$563,721	\$64,520	\$0	\$628,241		
Purchase rig	ght of way	2019	OTHER - LOCAL	\$0	\$0	\$111,354	\$111,354		
Purchase rig	ght of way	2019	NHPP (Z001)	\$294,696	\$33,729	\$0	\$328,425		
Constructio	n	2020	OTHER - LOCAL	\$0	\$0	\$1,224,579	\$1,224,579		
Constructio	n	2020	NHPP (Z001)	\$241,584	\$27,650	\$0	\$269,234		
Construction		2020	STBG-URBAN	\$3,000,000	\$343,363	\$0	\$3,343,363		
FY 18-21 Totals			\$4,100,001	\$469,262	\$1,548,940	\$6,118,203			
	Estimated Project Cost (YOE\$)				\$469,262	\$1,548,940	\$6,118,203		

LEAD AGENCY		Wilsonville							
PROJECT NAME		I-5 Bike/Ped O-xing: SW Barber - SW Town Center Loop							
Project IDs			Projec	t Description			Project Type		
ODOT KEY	20816		t wide pedestrian and bicycle b				Active		
MTIP ID	70883		Ferry Road and Interstate 5 connecting SW Barber Street with SW Town Center  Loop West  Transporta						
RTP ID		<u> </u>	The same of the sa						
Pł	nase	Year	Fund Type	Federal Amount	Minimum Local Match	Other Amount	Total Amount		
Preliminary	engineering	2019	STBG-URBAN	\$1,155,000	\$132,195	\$0	\$1,287,195		
Preliminary	engineering	2019	TA - URBAN	\$395,000	\$45,210	\$0	\$440,210		
			FY 18-21 Totals	\$1,550,000	\$177,405	\$0	\$1,727,405		
		E	stimated Project Cost (YOE\$)	\$1,550,000	\$177,405	\$0	\$1,727,405		

LEAD AGENCY		Wilso	onville							
PROJECT NAME		Wilso	Wilsonville Mass Transit Program (15-17)							
Project IDs			Project Description							
ODOT KEY	DDOT KEY 19911 CATEGORY A VEHICLE REPLACEMENT - 1 VEHICLE						Transit			
MTIP ID	70865									
RTP ID										
Phase		Year	Fund Type	Federal Amount	Minimum Local Match	Other Amount	Total Amount			
Other		2018	State STP (M240)	\$381,353	\$43,648	\$0	\$425,001			
			FY 18-21 Totals	\$381,353	\$43,648	\$0	\$425,001			
Estimated Project Cost (YOE\$)				\$381,353	\$43,648	\$0	\$425,001			

Tuesday, June 05, 2018 Page 96 of 96