

Amended as of January 31, 2018

oregonmetro.gov

Metro 600 NE Grand Ave. Portland, OR 97232-2736 503-797-1700 As the metropolitan planning organization for the Portland region, Metro is required to prepare the MTIP, documenting funded projects scheduled for the next four years.

The MTIP is incorporated without change into the <u>State Transportation Improvement Program</u>, Oregon's statewide four-year transportation capital improvement program. Like the MTIP, Oregon's STIP covers a four-year construction period, and is updated every two to three years.

The MTIP (and STIP) are "living" documents, subject to updates through an amendment process. The project programming tables in this report have been updated to include the MTIP amendments approved and processed prior to the date of this report. The adopted version of the 2018-21 MTIP can be found in its entirety here: 2018-21 MTIP

# **MTIP** Content and Timeline

The 2018-21 MTIP represents an overall capital expenditure program for the regional transportation system in a four-year timeframe. The transportation investments identified in the MTIP serves as a snapshot of the transportation expenditures for the Portland urbanized area during the four-year period beginning October 1, 2017 and ending September 30, 2021 (federal fiscal years 2018 through 2021). Context within the MTIP includes: the amount and type of federal funding being allocated to a specific transportation project, the amount of local dollars provided as match, and how much is estimated to be spent in each year. All transportation investments (i.e. projects) in the MTIP must address federally funded highway, public transit, and state or locally funded projects which have measurable affects to the region's air quality. The most detailed information is required for federally funded projects. For federal projects, the MTIP must:

- describe the projects sufficiently to determine their air quality effects;
- identify the type of federal funding that will be used, and the amount of local matching funds;
- schedule the anticipated year in which money will be committed to a particular project; and specify the phases of work to be supported by identified funds (e.g., construction, right-of-way acquisition or design);
- include total project cost; and
- show prior allocations.

# **MTIP Programming**

Programming of funds refers to the assignment of transportation investments by phase (planning, project development, preliminary engineering, final design, right-of-way and construction) to the types of federal funds and expected years of expenditure. Metro works in cooperation with all of the region's local agencies, the regional transportation agencies, and ODOT to incorporate all the federally funded and regionally significant projects into the MTIP. Metro staff coordinates with sponsoring agencies to determine the expected timing of project phases and seeks to schedule expected revenue to planned work phases in each year of the program. The goal is to assure that all regionally funded projects are able to advance in a timely, logical fashion. Typically, this involves transportation funding being split into different fiscal years with preliminary engineering in year one, right-of-way acquisition in year two and construction in year three. It is very rare that a project can execute more than one phase of work in a single year.

# **MTIP Amendments**

#### **Background: The Need for MTIP Amendments**

23 CFR 450.324 identifies MTIP requirements when the MTIP updated. In between MTIP Updates, US DOT authorizes modifications to the MTIP that do not result or contribute to increases mobile emissions and negatively regional air conformity, or negatively impact the fiscal constraint to the degree that the MTIP fiscal constraint finding would be invalidated. From initial federal award/allocation through programming and fund obligation to implementation and final project delivery, the federal transportation process could be described as living and ever changing. 23 CFR 450.326 acknowledges that periodic project modifications in scope, funding, work elements, etc.

will need to occur and modifications to projects programmed in the MTIP via amendments will have to be completed.

Projects programmed in the MTIP are to be maintained as accurately as currently approved. Therefore, if a required change to a project emerges during project development, or other implementation phases, the project in the MTIP also needs to be amended to reflect the change. However, USDOT has placed limits on the degree and types of changes allowed through an MTIP amendment process. Generally, the MTIP amendment process is governed under the following basic rules for project changes:

- Any and all changes must result in the project still being consistent with the original approved project in the RTP.
- The changes result in a project that still supports the goals and strategies of the RTP.
- The impact of the changes does not negatively result in higher emissions or negatively impact air conformity.
- The changes do not negatively impact the fiscal constraint finding for the RTP and/or MTIP.
- The changes will be made in a transparent and open process allowing necessary public review/and comment for major and significant project changes that are allowed through an MTIP amendment.
- The changes are necessary to ensure the MTIP and the draft environmental document match.

#### **Objectives of the MTIP Amendment Process**

Developing, implementing, and managing MTIP amendments must adhere to the above basic rules and meet seven key objectives. The objectives are:

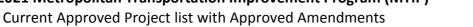
- 1. Ensure that federal requirements are properly met for use of available federal funds, including the requirement that projects using federal funds, and all projects of regional significance are included in the TIP and that the projects are consistent with the financially constrained element of the RTP.
- 2. Ensure regional consideration of proposed amendments having an impact on the priority for use of limited available resources or having an effect on other parts of the transportation system, other modes of transportation or other jurisdictions.
- 3. Ensure that the responsibilities for project management and cost control remain with the agency sponsoring the project.
- 4. Authorize routine amendments to the MTIP to proceed expeditiously to avoid unnecessary delays and committee activity.
- 5. Provide for dealing with emergency situations.
- 6. Ensure projects are progressing to fully obligate annual funding in order to avoid a lapse of funds.
- 7. The changes required through the amendment do not violate any of the six core amendment rules stated on the previous page.

🛱 Metro

LEAD AGENCY		Beav	erton							
PROJEC	CT NAME	OR21	OR210: SW Scholls Ferry Rd to SW Hall ITS							
Proje	ect IDs		Projec	t Description			Project Type			
ODOT KEY	21121	Throug	h this project the city of Beave	Transportation						
MTIP ID	71018	-					System			
	/1018						Management			
RTP ID							Operations			
Ph	nase	Year	Fund Type	Federal	Minimum	Other	Total Amount			
				Amount	Local Match	Amount				
Other		2018	STP-Urban	\$310,466	\$35,534	\$0	\$346,000			
Preliminary	engineering	2019	STP-Urban	\$134,595	\$15,405	\$0	\$150,000			
Constructio	n	2020	STP-Urban	\$304,939	\$34,902	\$0	\$339,841			
			FY 18-21 Totals	\$750,000	\$85,841	\$0	\$835,841			
		E	stimated Project Cost (YOE\$)	\$750,000	\$85,841	\$0	\$835,841			

LEAD AGENCY		Clack	Clackamas County						
PROJEC	CT NAME	232nd Drive at MP 0.3							
Proje	ect IDs		Projec	t Description			Project Type		
ODOT KEY	21221		232nd Dr in Clackamas County S				Roadway and		
MTIP ID	71038	-	'SE232nd Dr intersection Emerg ruct and reinforce roadway	ency Relief Res	ponse to stabili	ze	bridge		
RTP ID									
Pł	nase	Year	Fund Type	Federal	Minimum	Other	Total Amount		
				Amount	Local Match	Amount			
Preliminary	engineering	2018	Emergency Relief	\$224,325	\$25,675	\$0	\$250,000		
Purchase rig	ght of way	2019	Emergency Relief	\$26,919	\$3,081	\$0	\$30,000		
Constructio	n	2020	Emergency Relief	\$264,704	\$30,297	\$0	\$295,001		
FY 18-21 Totals				\$515,948	\$59,053	\$0	\$575,001		
		E	stimated Project Cost (YOE\$)	\$515,948	\$59,053	\$0	\$575,001		

LEAD	AGENCY	Clack	amas County							
PROJEC	CT NAME	Clack	Clackamas County Regional Freight ITS Project							
Proje	ect IDs		Projec	t Description			Project Type			
ODOT KEY	18001	Improv	es the reliability of the regiona	l freight system	by reducing fre	eight vehicle	Roadway and			
MTIP ID	70478	delay ir	n known congested areas thoug	sh a variety of IT	S system enhar	ncements.	bridge			
RTP ID		-								
Pł	nase	Year	Fund Type	Federal	Minimum	Other	Total Amount			
				Amount	Local Match	Amount				
Preliminary	engineering	2018	STP-Urban	\$311,542	\$35,657	\$0	\$347,199			
Constructio	n	2020	STP-Urban	\$1,524,620	\$174,500	\$0	\$1,699,120			
			FY 18-21 Totals	\$1,836,162	\$210,157	\$0	\$2,046,319			
			Prior Years' Totals	\$183,838	\$21,041	\$0	\$204,879			
		E	stimated Project Cost (YOE\$)	\$2,020,000	\$231,198	\$0	\$2,251,198			





LEAD /	AGENCY	Clack	amas County						
PROJEC		Jenni	Jennings Ave: OR 99E to Oatfield Rd						
Proje	Project IDs		Projec	t Description			Project Type		
ODOT KEY	19276	<b>19276</b> The project will construct curb tight sidewalks and bike lanes along Jennings Ave					Pedestrian		
MTIP ID	70674	betwee	n OR 99E (McLoughlin Blvd) an	d Oatfield Rd.					
RTP ID		-							
Ph	nase	Year	Fund Type	Federal Amount	Minimum Local Match	Other Amount	Total Amount		
Purchase rig	ght of way	2018	STP-Urban	\$403,785	\$46,215	\$0	\$450,000		
Constructio	n	2019	STP-Urban	\$2,638,253	\$301,960	\$0	\$2,940,213		
			FY 18-21 Totals	\$3,042,038	\$348,175	\$0	\$3,390,213		
			Prior Years' Totals	\$583,245	\$66,755	\$0	\$650,000		
		E	stimated Project Cost (YOE\$)	\$3,625,283	\$414,930	\$0	\$4,040,213		

LEAD A	AGENCY	Clack	Clackamas County							
PROJEC	CT NAME	South	South End Road at MP 3.8							
Proje	ect IDs		Projec	t Description			Project Type			
ODOT KEY	21257	-	on City of South End Rd at MP	3.8 ER project 1	to repair roadw	ay and	Roadway and			
MTIP ID	71041	stabilize	e hillside				bridge			
RTP ID		-								
Ph	lase	Year	Fund Type	Federal	Minimum	Other	Total Amount			
				Amount	Local Match	Amount				
Preliminary	engineering	2018	Emergency Relief	\$388,779	\$44,497	\$0	\$433,276			
Purchase rig	ght of way	2019	Emergency Relief	\$35,892	\$4,108	\$0	\$40,000			
Construction	n	2020	Emergency Relief	\$2,033,931	\$232,793	\$0	\$2,266,724			
			FY 18-21 Totals	\$2,458,602	\$281,398	\$0	\$2,740,000			
Estimated Project Cost (YOE\$)			\$2,458,602	\$281,398	\$0	\$2,740,000				

LEAD A	AGENCY	Clack	amas County							
PROJEC	T NAME	Sunris	se System: Industrial Area Frei	ght Access						
Proje	ect IDs		Projec	t Description			Project Type			
ODOT KEY	19354	The pro	oject will construct a new two-l	ane state highw	vay to provide f	reight access	Roadway and			
MTIP ID	70681	to the C multius	Clackamas Industrial Area and a e path.	multiuse path	connecting to t	he I-205	bridge			
RTP ID										
Ph	ase	Year	Fund Type	Federal Amount	Minimum Local Match	Other Amount	Total Amount			
Construction	n	2018	STP-Urban	\$8,267,000	\$946,195	\$0	\$9,213,195			
FY 18-21 Totals				\$8,267,000	\$946,195	\$0	\$9,213,195			
Estimated Project Cost (YOE\$)				\$8,267,000	\$946,195	\$0	\$9,213,195			



LEAD A	AGENCY	Gres	ham						
PROJEC	CT NAME	Divisi	Division Street Corridor Improvements (Gresham)						
Proje	ect IDs		Projec	t Description			Project Type		
ODOT KEY	16986	Constr	Construct sidewalks and bicycle lanes on each side of Division Street between						
MTIP ID	70542	Gresha	m/Fairview Trail and NW Wallu	la Ave.					
RTP ID									
Ph	lase	Year	Fund Type	Federal	Minimum	Other	Total Amount		
				Amount	Local Match	Amount			
Preliminary	engineering	2018	LOCAL	\$0	\$0	\$100,000	\$100,000		
FY 18-21 Tota				\$0	\$0	\$100,000	\$100,000		
			Prior Years' Totals	\$161,514	\$18,486	\$0	\$180,000		
		E	stimated Project Cost (YOE\$)	\$161,514	\$18,486	\$100,000	\$280,000		

LEAD /	AGENCY	Gres	ham					
PROJEC	PROJECT NAME East Metro Connections ITS							
Proje	ect IDs		Projec	t Description			Project Type	
ODOT KEY	18306	Update	e traffic signal hardware and co	mmunications:	intsall changea	ble message	Transportation	
MTIP ID	70609	sign.					System Management	
RTP ID							Operations	
Ph	lase	Year	Fund Type	Federal Amount	Minimum Local Match	Other Amount	Total Amount	
							4 4 5 5 5 5 5	
Other		2018	State STP (M240)	\$56,379	\$6,453	\$0	\$62,832	
Other		2018	NHS	\$10,918	\$1,250	\$0	\$12,168	
Constructio	n	2018	State STP (M240)	\$264,161	\$30,234	\$0	\$294,395	
Constructio	n	2018	OTHER	\$0	\$0	\$127,714	\$127,714	
Constructio	n	2018	CMAQ	\$200,000	\$22,891	\$0	\$222,891	
	FY 18-21 Totals \$531,458 \$60,828 \$127,714							
	Prior Years' Totals     \$318,542     \$36,459     \$0							
	Estimated Project Cost (YOE\$) \$850,000 \$97,287 \$127,714							

LEAD AGENCY		Gresh	nam						
PROJEC	CT NAME	East N	East Multnomah County Road Connection ITS						
Proje	ect IDs		Projec	t Description			Project Type		
ODOT KEY	21195	Install a	a VMS sign along NB US126 nea	ar SE 267th Ave	to inform drive	rs of the	Transportation		
MTIP ID	71015	travel ti	mes along four major north/sc	outh routes thro	ough Gresham.		System		
	/1013						Management		
RTP ID							Operations		
Pł	nase	Year	Fund Type	Federal	Minimum	Other	Total Amount		
				Amount	Local Match	Amount			
Other		2018	STP-Urban	\$98,703	\$11,297	\$0	\$110,000		
Preliminary	engineering	2019	STP-Urban	\$134,595	\$15,405	\$0	\$150,000		
Constructio	n	2020	STP-Urban	\$384,044	\$43,956	\$0	\$428,000		
FY 18-21 Totals				\$617,342	\$70,658	\$0	\$688,000		
		E	stimated Project Cost (YOE\$)	\$617,342	\$70,658	\$0	\$688,000		



LEAD AGENCY		Gres	ham							
PROJEC	T NAME	NE CI	NE Cleveland Ave.: SE Stark St - NE Burnside							
Proje	ect IDs		Projec	t Description			Project Type			
ODOT KEY	20808	Providi	Providing bike lanes sidewalks curbs and gutters.							
MTIP ID	70878	Ī								
RTP ID		+								
Ph	lase	Year	Fund Type	Federal	Minimum	Other	Total Amount			
				Amount	Local Match	Amount				
Preliminary	engineering	2019	STBG-URBAN	\$451,491	\$51,675	\$0	\$503,166			
Purchase rig	ght of way	2021	STBG-URBAN	\$376,569	\$43,100	\$0	\$419,669			
Constructio	n	2021	STBG-URBAN	\$2,313,096	\$264,744	\$687,528	\$3,265,368			
FY 18-21 Totals			\$3,141,156	\$359,519	\$687,528	\$4,188,203				
	Estimated Project Cost (YOE\$)				\$359,519	\$687,528	\$4,188,203			

LEAD AGENCY		Gresh	nam							
PROJEC	CT NAME	NE Ka	NE Kane Drive at Kelly Creek Culvert							
Proje	ect IDs		Projec	t Description			Project Type			
ODOT KEY	19787		Kane Dr at Kelly Creek Culvert			0	Roadway and			
MTIP ID	70850	-	temporary culvert. Install new y. Work includes upstream rest			•	bridge			
RTP ID		(Emerge	ency Rel)							
Ph	nase	Year	Fund Type	Federal Amount	Minimum Local Match	Other Amount	Total Amount			
Other		2018	Emergency Relief	\$448,650	\$51,350	\$0	\$500,000			
Constructio	n	2018	Emergency Relief	\$3,416,021	\$390,979	\$0	\$3,807,000			
FY 18-21 Totals			FY 18-21 Totals	\$3,864,671	\$442,329	\$0	\$4,307,000			
Prior Years' Totals			Prior Years' Totals	\$1,317,237	\$150,764	\$0	\$1,468,001			
Estimated Pr			stimated Project Cost (YOE\$)	\$5,181,908	\$593,093	\$0	\$5,775,001			

LEAD	AGENCY	Gres	Gresham							
PROJEC	CT NAME	Sandy	/ Blvd: NE 181st Ave to E Gresh	nam City Limit						
Proje	ect IDs		Projec	t Description			Project Type			
ODOT KEY	19279		oject will construct multimodal		Roadway and					
MTIP ID	70684	along S	andy Boulevard between 181st	: Avenue and ea	st Gresham city	ı limits.	bridge			
RTP ID	10443									
Pł	nase	Year	Fund Type	Federal	Minimum	Other	Total Amount			
				Amount	Local Match	Amount				
Purchase rig	ght of way	2018	STP-Urban	\$895,750	\$102,523	\$0	\$998,273			
Constructio	n	2019	STP-Urban	\$2,091,000	\$239,324	\$0	\$2,330,324			
			FY 18-21 Totals	\$2,986,750	\$341,847	\$0	\$3,328,597			
			Prior Years' Totals	\$596,350	\$68,255	\$0	\$664,605			
		E	stimated Project Cost (YOE\$)	\$3,583,100	\$410,102	\$0	\$3,993,202			

🛱 Metro

LEAD /	AGENCY	Нарр	y Valley							
PROJEC	CT NAME	SE 12	SE 129th Avenue - Bike Lane and Sidewalk Project							
Proje	ect IDs		Projec	t Description			Project Type			
ODOT KEY	19280	The pr	oject will build a sidewalk and a	Roadway and						
MTIP ID	70683	-					bridge			
RTP ID	10081									
Pł	nase	Year	Fund Type	Federal	Minimum	Other	Total Amount			
				Amount	Local Match	Amount				
Purchase rig	ght of way	2018	TAP Metro	\$89,730	\$10,270	\$0	\$100,000			
Constructio	n	2018	OTHER	\$0	\$0	\$339,901	\$339,901			
Constructio	n	2018	TAP Metro	\$474,104	\$54,263	\$0	\$528,367			
Constructio	n	2018	STP-Urban	\$1,738,727	\$199,005	\$0	\$1,937,732			
			FY 18-21 Totals	\$2,302,561	\$263,538	\$339,901	\$2,906,000			
Prior Years' Totals \$803,084 \$91,917 \$0							\$895,001			
	Estimated Project Cost (YOE\$) \$3,105,645 \$355,455 \$339,901									

	Hillsboro								
NAME	Oak and Baseline: SW Adams - SE 10th at Maple to Main St								
IDs		Project	Description			Project Type			
18004		-		-	-	Pedestrian			
70497									
e	Year	Fund Type	Federal Amount	Minimum Local Match	Other Amount	Total Amount			
	2018	STP-Urban	\$500,000	\$57,227	\$0	\$557,227			
FY 18-21 Totals				\$57,227	\$0	\$557,227			
	Es	timated Project Cost (YOE\$)	\$500,000	\$57,227	\$0	\$557,227			
-	IDs 18004 70497	IDs The Oal 18004 The Oal 70497 features from 3 t P Year 2018	IDs Project   18004 The Oak/Baseline road diet will enhant   70497 features reducing vehicle speeds possib   rom 3 to 2 lanes (on each street) and i   e Year   2018 STP-Urban	IDs   Project Description     18004   The Oak/Baseline road diet will enhance safety by profeatures reducing vehicle speeds possibly reducing th from 3 to 2 lanes (on each street) and improving peder     70497   features reducing vehicle speeds possibly reducing th from 3 to 2 lanes (on each street) and improving peder     e   Year   Fund Type     70497   Federal Amount     2018   STP-Urban     \$500,000   FY 18-21 Totals	IDs   Project Description     18004   The Oak/Baseline road diet will enhance safety by providing traffic car features reducing vehicle speeds possibly reducing the number of tra from 3 to 2 lanes (on each street) and improving pedestrian and bicyce     e   Year   Fund Type   Federal Amount   Minimum Local Match     2018   STP-Urban   \$500,000   \$57,227     FY 18-21 Totals   \$500,000	IDs   Project Description     18004   The Oak/Baseline road diet will enhance safety by providing traffic calming features reducing vehicle speeds possibly reducing the number of travel lanes from 3 to 2 lanes (on each street) and improving pedestrian and bicycle access.     70497   features reducing vehicle speeds possibly reducing the number of travel lanes from 3 to 2 lanes (on each street) and improving pedestrian and bicycle access.     e   Year   Fund Type   Federal Amount   Minimum Local Match Amount     2018   STP-Urban   \$500,000   \$57,227   \$0     FY 18-21 Totals     FY 18-21 Totals			

LEAD /	AGENCY	King	City							
PROJEC	CT NAME	OR99	OR99W: SW Beef Bend Rd - SW Durham Rd							
Proje	ect IDs		Projec	t Description			Project Type			
ODOT KEY	ODOT KEY     18807     Install sidewalk on the west side of OR99W						Pedestrian			
MTIP ID	70769									
RTP ID		-								
Ph	nase	Year	Fund Type	Federal	Minimum	Other	Total Amount			
				Amount	Local Match	Amount				
Purchase rig	ght of way	2018	State STP (M240)	\$26,919	\$3,081	\$0	\$30,000			
Constructio	n	2018	OTHER	\$0	\$0	\$107,275	\$107,275			
Constructio	n	2018	State STP (M240)	\$753,133	\$86,199	\$0	\$839,332			
			FY 18-21 Totals	\$780,052	\$89,280	\$107,275	\$976,607			
			Prior Years' Totals	\$133,787	\$15,313	\$15,313	\$164,413			
		E	stimated Project Cost (YOE\$)	\$913,839	\$104,593	\$122,588	\$1,141,020			



LEAD A	AGENCY	Lake	Oswego							
PROJEC	T NAME	Boon	Boones Ferry Rd: Oakridge/Reese-Madrona St							
Proje	ect IDs		Projec	t Description			Project Type			
ODOT KEY	18809	Bicycle	and pedestrian improvements				Bike			
MTIP ID	70770									
RTP ID		-								
Ph	lase	Year	Fund Type	Federal	Minimum	Other	Total Amount			
				Amount	Local Match	Amount				
Constructio	n	2018	OTHER	\$0	\$0	\$19,690,000	\$19,690,000			
			FY 18-21 Totals	\$0	\$0	\$19,690,000	\$19,690,000			
Prior Years' Totals \$3,718,240 \$425,569						\$5,806,191	\$9,950,000			
Estimated Project Cost (YOE\$) \$3,718,240 \$425,569 \$25,496,191							\$29,640,000			

LEAD A	AGENCY	Metr	0							
PROJEC	T NAME	Corrie	Corridor and Systems Planning (2018)							
Proje	ect IDs		Projec	t Description			Project Type			
ODOT KEY	19295	Corrido	ors and Systems Planning Progra	am conducts pl	anning level wo	rk in	System/corridor			
MTIP ID	70673		rs. Emphasizes the integration on I system needs functions desire				planning			
RTP ID		investr	nent strategies.							
Ph	lase	Year	Fund Type	Federal Amount	Minimum Local Match	Other Amount	Total Amount			
Planning		2018	STP-Urban	\$522,610	\$59,815	\$0	\$582,425			
FY 18-21 Totals				\$522,610	\$59,815	\$0	\$582,425			
		E	stimated Project Cost (YOE\$)	\$522,610	\$59,815	\$0	\$582,425			

LEAD /	AGENCY	Metr	0							
PROJEC		Corrie	Corridor and Systems Planning (2019)							
Proje	ect IDs		Projec	t Description			Project Type			
ODOT KEY	20887		ors and Systems Planning Progra		•		System/corridor			
MTIP ID	70871		rs. Emphasizes the integration on Il system needs functions desire				planning			
RTP ID		investr	nent strategies.	·						
Ph	nase	Year	Fund Type	Federal	Minimum	Other	Total Amount			
				Amount	Local Match	Amount				
Planning		2019	STBG-URBAN	\$536,391	\$61,392	\$0	\$597,783			
FY 18-21 Totals				\$536,391	\$61,392	\$0	\$597,783			
		E	stimated Project Cost (YOE\$)	\$536,391	\$61,392	\$0	\$597,783			



LEAD A	AGENCY	Metro		Metro						
PROJEC		Corrido	Corridor and Systems Planning (2020)							
Proje	ect IDs		Project	t Description			Project Type			
ODOT KEY	20888	Corridors	and Systems Planning Progra	am conducts pl	anning level wo	rk in	System/corridor			
MTIP ID	70871		Emphasizes the integration or ystem needs functions desire		•		planning			
RTP ID			, nt strategies.	·						
Ph	iase	Year	Fund Type	Federal Amount	Minimum Local Match	Other Amount	Total Amount			
Planning		2020	STBG-URBAN	\$552,539	\$63,241	\$0	\$615,780			
FY 18-21 Totals				\$552,539	\$63,241	\$0	\$615,780			
		Esti	Estimated Project Cost (YOE\$) \$552,539 \$63,241 \$0				\$615,780			

LEAD	AGENCY	Metr	Metro							
PROJEC	CT NAME	Corrie	Corridor and Systems Planning (2021)							
Proje	ect IDs		Projec	t Description			Project Type			
ODOT KEY	20889	Corrido	ors and Systems Planning Progr	am conducts pl	anning level wo	rk in	System/corridor			
MTIP ID	70871		rs. Emphasizes the integration of I system needs functions desire				planning			
RTP ID		investr	nent strategies.							
Pł	nase	Year	Fund Type	Federal Amount	Minimum Local Match	Other Amount	Total Amount			
Planning		2021	STBG-URBAN	\$571,070	\$65,362	\$0	\$636,432			
		<u>.</u>	FY 18-21 Totals	\$571,070	\$65,362	\$0	\$636,432			
		E	stimated Project Cost (YOE\$)	\$571,070	\$65,362	\$0	\$636,432			

LEAD A	AGENCY	Metr	Metro							
PROJEC	T NAME	High-0	High-Capacity Transit Bond Commitment (New) 2020							
Proje	ect IDs		Projec	t Description			Project Type			
ODOT KEY	20891	Bond fo	or an additional amount of flex	ible funds to co	ntinue investin	g in the	Transit			
MTIP ID	70890	regions	high-capacity transit (HCT) net	work.						
RTP ID		1								
Ph	lase	Year	Fund Type	Federal	Minimum	Other	Total Amount			
				Amount	Local Match	Amount				
Transit		2020	STBG-URBAN	\$5,140,000	\$588,296	\$0	\$5,728,296			
			FY 18-21 Totals	\$5,140,000	\$588,296	\$0	\$5,728,296			
		E	stimated Project Cost (YOE\$)	\$5,140,000	\$588,296	\$0	\$5,728,296			



LEAD /	AGENCY	Metro		Metro							
PROJEC	CT NAME	High-Ca	High-Capacity Transit Bond Commitment (New) 2021								
Proje	ect IDs		Projec	t Description			Project Type				
ODOT KEY	20892	Bond for	an additional amount of flex	ible funds to co	ntinue investing	g in the	Transit				
MTIP ID	70890	regions h									
RTP ID		_									
Ph	lase	Year	Fund Type	Federal Amount	Minimum Local Match	Other Amount	Total Amount				
Transit		2021	STBG-URBAN	\$5,140,000	\$588,296	\$0	\$5,728,296				
FY 18-21 Totals				\$5,140,000	\$588,296	\$0	\$5,728,296				
		Est	imated Project Cost (YOE\$)	\$5,140,000	\$588,296	\$0	\$5,728,296				

LEAD .	AGENCY	Metro	0							
PROJE	CT NAME	PORT	PORTLAND METRO PLANNING SFY20							
Proj	ect IDs		Projec	t Description			Project Type			
ODOT KEY	20595	Portlan	d Metro MPO planning funds f	or Federal fisca	l year 2019. Pro	ojects will be	Other			
MTIP ID	70984	selected	d in the future through the MP	O process.						
RTP ID										
Pł	nase	Year	Fund Type	Federal	Minimum	Other	Total Amount			
				Amount	Local Match	Amount				
Planning		2019	Metro PL (5303)	\$618,917	\$70,838	\$0	\$689,755			
Planning		2019	Metro Planning (Z450)	\$1,907,827	\$218,359	\$0	\$2,126,186			
FY 18-21 Totals				\$2,526,744	\$289,197	\$0	\$2,815,941			
		E	stimated Project Cost (YOE\$)	\$2,526,744	\$289,197	\$0	\$2,815,941			

LEAD	AGENCY	Metr	0							
PROJEC	CT NAME	PORT	PORTLAND METRO PLANNING SFY21							
Proje	ect IDs		Projec	t Description			Project Type			
ODOT KEY	20596	Portlan	nd Metro MPO planning funds f	or Federal fisca	l year 2020. Pro	ojects will be	Other			
MTIP ID	70985	selected	elected in the future through the MPO process.							
RTP ID										
Pł	nase	Year	Fund Type	Federal	Minimum	Other	Total Amount			
				Amount	Local Match	Amount				
Planning		2020	Metro Planning (Z450)	\$1,907,827	\$218,359	\$0	\$2,126,186			
Planning		2020	Metro PL (5303)	\$618,917	\$70,838	\$0	\$689,755			
FY 18-21 Totals				\$2,526,744	\$289,197	\$0	\$2,815,941			
		E	stimated Project Cost (YOE\$)	\$2,526,744	\$289,197	\$0	\$2,815,941			



LEAD .	AGENCY	Metro	0								
PROJE	CT NAME	PORT	PORTLAND METRO PLANNING SFY22								
Proj	Project IDs		Projec	t Description			Project Type				
ODOT KEY 20597 Portland Metro MPC			d Metro MPO planning funds f	or Federal fisca	l year 2021. Pro	jects will be	Other				
MTIP ID	70986	selected	d in the future through the MP	O process.							
RTP ID											
Pł	nase	Year	Fund Type	Federal	Minimum	Other	Total Amount				
				Amount	Local Match	Amount					
Planning		2021	Metro PL (5303)	\$618,917	\$70,838	\$0	\$689,755				
Planning		2021	Metro Planning (Z450)	\$1,907,827	\$218,359	\$0	\$2,126,186				
FY 18-21 Totals				\$2,526,744	\$289,197	\$0	\$2,815,941				
		E	stimated Project Cost (YOE\$)	\$2,526,744	\$289,197	\$0	\$2,815,941				

LEAD AGENCY		Metr	0							
PROJEC	PROJECT NAME		Project Development Bond Commitment (2020)							
Proje	ect IDs		Projec	t Description			Project Type			
ODOT KEY	20894	Fundin	g for the regions arterial and o	ther related imp	provement on b	ottlenecks.	Other			
MTIP ID	70891									
RTP ID										
Ph	lase	Year	Fund Type	Federal Amount	Minimum Local Match	Other Amount	Total Amount			
Planning		2020	STBG-URBAN	\$1,260,000	\$144,213	\$0	\$1,404,213			
FY 18-21 Totals				\$1,260,000	\$144,213	\$0	\$1,404,213			
		E	stimated Project Cost (YOE\$)	\$1,260,000	\$144,213	\$0	\$1,404,213			

LEAD A	AGENCY	Metr	0							
PROJEC	CT NAME	Proje	Project Development Bond Commitment (2021)							
Proje	ect IDs		Projec	t Description			Project Type			
ODOT KEY	20895	Fundin	g for the regions arterial and o	ther related imp	provement on b	ottlenecks.	Other			
MTIP ID	70891	1								
RTP ID										
Ph	nase	Year	Fund Type	Federal	Minimum	Other	Total Amount			
				Amount	Local Match	Amount				
Planning		2021	STBG-URBAN	\$1,260,000	\$144,213	\$0	\$1,404,213			
FY 18-21 Totals				\$1,260,000	\$144,213	\$0	\$1,404,213			
		E	stimated Project Cost (YOE\$)	\$1,260,000	\$144,213	\$0	\$1,404,213			

🛱 Metro

LEAD A	LEAD AGENCY		0							
PROJEC	T NAME	Regio	Regional Freight Studies							
Proje	ect IDs		Projec	t Description			Project Type			
ODOT KEY	20897	Region	al freight and economic develo	pment planning	g projects and s	tudies.	Roadway and			
MTIP ID	70889				bridge					
RTP ID	11103									
Ph	lase	Year	Fund Type	Federal Amount	Minimum Local Match	Other Amount	Total Amount			
Planning		2020	STBG-URBAN	\$210,000	\$24,035	\$0	\$234,035			
			FY 18-21 Totals	\$210,000	\$24,035	\$0	\$234,035			
		E	stimated Project Cost (YOE\$)	\$210,000	\$24,035	\$0	\$234,035			

LEAD /	AGENCY	Metr	0							
PROJEC	CT NAME	Regio	Regional MPO Planning (2018)							
Proje	ect IDs		Projec	t Description			Project Type			
ODOT KEY 19283 The MPO Planning program contribu					•		System/corridor			
MTIP ID	70669	Metro	that are linked to regional polic	pport	planning					
RTP ID	11103									
Ph	nase	Year	Fund Type	Federal Amount	Minimum Local Match	Other Amount	Total Amount			
Planning		2018	STP-Urban	\$1,244,481	\$142,436	\$0	\$1,386,917			
FY 18-21 Totals				\$1,244,481	\$142,436	\$0	\$1,386,917			
		E	stimated Project Cost (YOE\$)	\$1,244,481	\$142,436	\$0	\$1,386,917			

LEAD A	AGENCY	Metr	0	Metro						
PROJEC	T NAME	Regio	Regional MPO Planning (2019)							
Project IDs			Projec	t Description			Project Type			
ODOT KEY	20875		g for Metro to meet Metropoli	•	ganization man	dates	Other			
MTIP ID	70872	establis	ablished through the federal regulations.							
RTP ID										
Ph	lase	Year	Fund Type	Federal	Minimum	Other	Total Amount			
				Amount	Local Match	Amount				
Planning		2019	STBG-URBAN	\$1,280,834	\$146,597	\$0	\$1,427,431			
FY 18-21 Totals				\$1,280,834	\$146,597	\$0	\$1,427,431			
		E	stimated Project Cost (YOE\$)	\$1,280,834	\$146,597	\$0	\$1,427,431			



LEAD A	AGENCY	Metro								
PROJEC	T NAME	Regiona	Regional MPO Planning (2020)							
Proje	ect IDs		Projec	t Description			Project Type			
ODOT KEY	20876	0	for Metro to meet Metropoli	0	ganization man	dates	Other			
MTIP ID	70872	establishe	ablished through the federal regulations.							
RTP ID										
Ph	ase	Year	Fund Type	Federal Amount	Minimum Local Match	Other Amount	Total Amount			
Planning		2020	STBG-URBAN	\$1,319,289	\$150,999	\$0	\$1,470,288			
FY 18-21 Totals				\$1,319,289	\$150,999	\$0	\$1,470,288			
		Est	imated Project Cost (YOE\$)	\$1,319,289	\$150,999	\$0	\$1,470,288			

LEAD A	AGENCY	Metr	0							
PROJEC	CT NAME	Regio	Regional MPO Planning (2021)							
Proje	ect IDs		Projec	t Description			Project Type			
ODOT KEY	20877		g for Metro to meet Metropoli	•	ganization man	dates	Other			
MTIP ID	70872	establis	ablished through the federal regulations.							
RTP ID										
Ph	lase	Year	Fund Type	Federal Amount	Minimum Local Match	Other Amount	Total Amount			
Planning		2021	STBG-URBAN	\$1,359,877	\$155,644	\$0	\$1,515,521			
FY 18-21 Totals				\$1,359,877	\$155,644	\$0	\$1,515,521			
		E	stimated Project Cost (YOE\$)	\$1,359,877	\$155,644	\$0	\$1,515,521			

LEAD A	AGENCY	Metro	)							
PROJEC	T NAME	Regior	Regional Safe Routes to Schools Program (RTO)							
Proje	ect IDs		Projec	t Description			Project Type			
ODOT KEY	20896	Grant fu	unding program to support ed	ucation and end	ouragement eff	forts aimed	<b>Regional travel</b>			
MTIP ID	70892	at helpir	helping children walk and bicycle to school. options							
RTP ID										
Ph	ase	Year	Fund Type	Federal	Minimum	Other	Total Amount			
				Amount	Local Match	Amount				
Other		2019	STBG-URBAN	\$1,500,000	\$171,682	\$0	\$1,671,682			
FY 18-21 Totals				\$1,500,000	\$171,682	\$0	\$1,671,682			
		Es	stimated Project Cost (YOE\$)	\$1,500,000	\$171,682	\$0	\$1,671,682			



LEAD /	AGENCY	Metro	0							
PROJEC	CT NAME	Regio	Regional Travel Options (2018)							
Proje	ect IDs		Projec	t Description			Project Type			
ODOT KEY					-	help	Regional travel			
MTIP ID	70672	diversity	y trip choices reduce pollution	and improve m	obility.		options			
RTP ID	11054									
Ph	nase	Year	Fund Type	Federal Amount	Minimum Local Match	Other Amount	Total Amount			
Other		2018	STP-Urban	\$2,370,740	\$271,342	\$0	\$2,642,082			
FY 18-21 Totals			\$2,370,740	\$271,342	\$0	\$2,642,082				
		E	stimated Project Cost (YOE\$)	\$2,370,740	\$271,342	\$0	\$2,642,082			

LEAD A	AGENCY	Metr	0							
PROJEC	T NAME	Regio	Regional Travel Options (2019)							
Proje	ect IDs		Project Description							
ODOT KEY 20878 The Regional Travel Options (RTO) program					nts strategies to	o help	<b>Regional travel</b>			
MTIP ID	70873	diversif	ersify trip choices reduce pollution and improve mobility.							
RTP ID		-								
Ph	lase	Year	Fund Type	Federal Amount	Minimum Local Match	Other Amount	Total Amount			
Other		2019	STBG-URBAN	\$2,518,911	\$288,301	\$0	\$2,807,212			
FY 18-21 Totals				\$2,518,911	\$288,301	\$0	\$2,807,212			
		E	stimated Project Cost (YOE\$)	\$2,518,911	\$288,301	\$0	\$2,807,212			

LEAD /	AGENCY	Metr	0							
PROJEC	CT NAME	Regio	Regional Travel Options (2020)							
Proje	ect IDs		Project Description							
ODOT KEY	20879		gional Travel Options (RTO) pro	Regional travel						
MTIP ID	70873	diversif	versify trip choices reduce pollution and improve mobility. options							
RTP ID										
Ph	lase	Year	Fund Type	Federal	Minimum	Other	Total Amount			
				Amount	Local Match	Amount				
Other		2020	STBG-URBAN	\$2,594,667	\$296,971	\$0	\$2,891,638			
FY 18-21 Totals				\$2,594,667	\$296,971	\$0	\$2,891,638			
		E	stimated Project Cost (YOE\$)	\$2,594,667	\$296,971	\$0	\$2,891,638			



LEAD A	AGENCY	Metro	0							
PROJEC	T NAME	Regio	nal Travel Options (2021)							
Proje	ect IDs		Projec	t Description			Project Type			
ODOT KEY	20880		gional Travel Options (RTO) pro	• •	-	help	Regional travel			
MTIP ID	70873	diversify	ersify trip choices reduce pollution and improve mobility.							
RTP ID										
Ph	lase	Year	Fund Type	Federal Amount	Minimum Local Match	Other Amount	Total Amount			
Other		2021	STBG-URBAN	\$2,676,422	\$306,328	\$0	\$2,982,750			
FY 18-21 Totals				\$2,676,422	\$306,328	\$0	\$2,982,750			
		E	stimated Project Cost (YOE\$)	\$2,676,422	\$306,328	\$0	\$2,982,750			

LEAD A	AGENCY	Metr	0							
PROJEC	CT NAME	Regio	Regional Travel Options Program (2016)							
Proje	ect IDs		Projec	t Description			Project Type			
ODOT KEY	19290		gional Travel Options (RTO) pro		-	help	Regional travel			
MTIP ID	70672	diversif	y trip choices reduce pollution	and improve m	obility.		options			
RTP ID	11054									
Ph	iase	Year	Fund Type	Federal Amount	Minimum Local Match	Other Amount	Total Amount			
Other		2018	STP-Urban	\$1,752,348	\$200,564	\$0	\$1,952,912			
FY 18-21 Totals				\$1,752,348	\$200,564	\$0	\$1,952,912			
		E	stimated Project Cost (YOE\$)	\$1,752,348	\$200,564	\$0	\$1,952,912			

LEAD A	AGENCY	Metr	0							
PROJEC	CT NAME	Regio	Regional Travel Options Program (2017)							
Proje	ect IDs		Projec	t Description			Project Type			
ODOT KEY	19291		gional Travel Options (RTO) pro y trip choices reduce pollution	• .	•	o help	Regional travel			
MTIP ID	70672	diversit		options						
RTP ID	11054									
Ph	lase	Year	Fund Type	Federal	Minimum	Other	Total Amount			
				Amount	Local Match	Amount				
Other		2018	STP-Urban	\$1,769,576	\$202,536	\$0	\$1,972,112			
FY 18-21 Totals				\$1,769,576	\$202,536	\$0	\$1,972,112			
		E	stimated Project Cost (YOE\$)	\$1,769,576	\$202,536	\$0	\$1,972,112			



GENCY	Metro	)							
T NAME	Regior	nal TSMO Program (2016)							
ct IDs		Projec	t Description			Project Type			
21039	Facilitat	te implementation of Regional	TSMO Plan; gra	ant coordinatior	n and	Transportation			
71008	manage	System Management							
ase	Year	Fund Type	Federal Amount	Minimum Local Match	Other Amount	Total Amount			
	2018	STP-Urban	\$60,000	\$6,867	\$0	\$66,867			
		FY 18-21 Totals	\$60,000	\$6,867	\$0	\$66,867			
	Es	stimated Project Cost (YOE\$)	\$6,867	\$0	\$66,867				
	T NAME ct IDs 21039 71008	T NAME Region   ct IDs 21039   71008 Facilitat   manage   ase Year   2018	T NAME   Regional TSMO Program (2016)     ct IDs   Project     21039   Facilitate implementation of Regional management; performance data develormentation     71008   Year     Asse   Year     2018   STP-Urban	T NAME   Regional TSMO Program (2016)     ct IDs   Project Description     21039   Facilitate implementation of Regional TSMO Plan; gramanagement; performance data development and transmanagement; performanagement; performanagement; performanagement; performanagemen	Regional TSMO Program (2016)     ct IDs   Project Description     21039   Facilitate implementation of Regional TSMO Plan; grant coordination management; performance data development and tracking     71008   Year   Fund Type   Federal Amount   Minimum Local Match     ase   Year   STP-Urban   \$60,000   \$6,867     FY 18-21 Totals   \$60,000   \$6,867	T NAME   Regional TSMO Program (2016)     ct IDs   Project Description     21039   Facilitate implementation of Regional TSMO Plan; grant coordination and management; performance data development and tracking     71008   Year     Year   Fund Type     Federal Amount   Minimum Local Match     2018   STP-Urban   \$60,000     FY 18-21 Totals   \$60,000   \$6,867			

LEAD /	AGENCY	Metr	0							
PROJEC	CT NAME	Regio	Regional TSMO Program (2017)							
Proje	ect IDs		Projec	t Description			Project Type			
ODOT KEY	21038	Facilita	te implementation of Regional	TSMO Plan; gra	ant coordinatior	n and	Transportation			
MTIP ID	71010		System Management							
RTP ID										
Ph	nase	Year	Fund Type	Federal Amount	Minimum Local Match	Other Amount	Total Amount			
Other		2018	STP-Urban	\$65,454	\$7,492	\$0	\$72,946			
			FY 18-21 Totals	\$65,454	\$7,492	\$0	\$72,946			
		E	stimated Project Cost (YOE\$)	\$65,454	\$7,492	\$0	\$72,946			

LEAD /	AGENCY	Metr	0							
PROJEC	CT NAME	Regio	Regional TSMO Program 2018							
Proje	ect IDs		Projec	t Description			Project Type			
ODOT KEY	21041	Facilita	te implementation of Regional	TSMO Plan; gra	int coordinatior	n and	Transportation			
MTIP ID	71012	manage	nagement; performance data development and tracking Ma							
RTP ID			Operation							
Ph	nase	Year	Fund Type	Federal	Minimum	Other	Total Amount			
				Amount	Local Match	Amount				
Other		2018	STP-Urban	\$65,564	\$7,504	\$0	\$73,068			
			FY 18-21 Totals	\$65,564	\$7,504	\$0	\$73 <i>,</i> 068			
		E	stimated Project Cost (YOE\$)	\$65,564	\$7,504	\$0	\$73,068			



LEAD A	AGENCY	Metro	0							
PROJEC	T NAME	Transi	Transit Oriented Development Program (2018)							
Proje	ect IDs		Projec	t Description			Project Type			
ODOT KEY	19286		and portion Metro receives to t				Transit oriented			
MTIP ID	TIP ID 70670 funds exchange. The TOD program works directly with developers and local jurisdictions to create vibrant downtowns main streets and station areas by									
RTP ID		helping	to change land use							
Ph	ase	Year	Fund Type	Federal Amount	Minimum Local Match	Other Amount	Total Amount			
Other		2018	LOCAL	\$0	\$0	\$3,105,713	\$3,105,713			
			FY 18-21 Totals	\$0	\$0	\$3,105,713	\$3,105,713			
		Es	stimated Project Cost (YOE\$)	\$0	\$0	\$3,105,713	\$3,105,713			

LEAD	AGENCY	Metr	0							
PROJEC	CT NAME	Trans	Transit Oriented Development Program (2019)							
Proje	ect IDs		Projec	t Description			Project Type			
ODOT KEY	20881		D program works directly with	•	•		Transit oriented			
MTIP ID	70874		rant downtowns main streets and station areas by helping to change land use developme terns near transit.							
RTP ID		1								
Pł	nase	Year	Fund Type	Federal Amount	Minimum Local Match	Other Amount	Total Amount			
Other		2019	LOCAL	\$0	\$0	\$3,190,169	\$3,190,169			
			FY 18-21 Totals	\$0	\$0	\$3,190,169	\$3,190,169			
		E	stimated Project Cost (YOE\$)	\$0	\$0	\$3,190,169	\$3,190,169			

LEAD A	AGENCY	Metr	0							
PROJEC	T NAME	Trans	Transit Oriented Development Program (2020)							
Proje	ect IDs		Projec	t Description			Project Type			
ODOT KEY	20882	Local fu	und portion Metro receives to t	he annual Meti	ro-TriMet TOD	STP and Local	Transit oriented			
MTIP ID	70874		xchange. The TOD program wor tions to create vibrant downtow	development						
RTP ID		helping	elping to change land use							
Ph	lase	Year	Fund Type	Federal Amount	Minimum Local Match	Other Amount	Total Amount			
Other		2020	LOCAL	\$0	\$0	\$3,286,135	\$3,286,135			
			FY 18-21 Totals	\$0	\$0	\$3,286,135	\$3,286,135			
		E	stimated Project Cost (YOE\$)	\$0	\$0	\$3,286,135	\$3,286,135			



LEAD A	GENCY	Metr	Metro							
PROJEC	T NAME	Trans	Transit Oriented Development Program (2021)							
Proje	ct IDs		Projec	t Description			Project Type			
ODOT KEY	20883		D program works directly with	•	-		Transit oriented development			
MTIP ID	Vibrant downtowns main streets and station areas by helping to change land use patterns near transit.									
RTP ID										
Pha	ase	Year	Fund Type	Federal Amount	Minimum Local Match	Other Amount	Total Amount			
Other		2021	LOCAL	\$0	\$0	\$3,393,696	\$3,393,696			
			FY 18-21 Totals	\$0	\$0	\$3,393,696	\$3,393,696			
Estimated Project Cost (YOE\$) \$0 \$0 \$3,393,696										

LEAD A	AGENCY	Metr	0							
PROJEC	CT NAME	Trans	Transportation System Management & Operations (TSMO) Program 2018							
Proje	ect IDs		Projec	t Description			Project Type			
ODOT KEY	19289		ansportation System Managem				Transportation			
MTIP ID	ATIP ID 70671 coordinates both the planning and implementation of the regions system management and operations strategies to enhance multi-modal mobility for									
RTP ID	11104	people	management and operations strategies to enhance multi-modal mobility for Mana people and goods. Open							
Ph	nase	Year	Fund Type	Federal Amount	Minimum Local Match	Other Amount	Total Amount			
Other		2018	STP-Urban	\$804,386	\$92,066	\$0	\$896,452			
			FY 18-21 Totals	\$804,386	\$92,066	\$0	\$896,452			
		F	stimated Project Cost (YOE\$)	\$804,386	\$92,066	\$0	\$896,452			

LEAD	AGENCY	Metr	0						
PROJEC	CT NAME	Trans	portation System Mgmt Opera	ations/ITS (2019	Ð)				
Proje	ect IDs		Projec	t Description			Project Type		
ODOT KEY	20884	Provid	e strategic and collaborative pr	ogram managei	ment including	coordination	Transportation		
MTIP ID 70875 of activities for TransPort TSMO committee;							System		
		-					Management		
RTP ID	11104						Operations		
Ph	nase	Year	Fund Type	Federal	Minimum	Other	Total Amount		
				Amount	Local Match	Amount			
Other		2019	STBG-URBAN	\$1,693,574	\$193,837	\$0	\$1,887,411		
			FY 18-21 Totals	\$1,693,574	\$193,837	\$0	\$1,887,411		
		E	stimated Project Cost (YOE\$)	\$1,693,574	\$193,837	\$0	\$1,887,411		



LEAD A	LEAD AGENCY		Metro						
PROJEC	CT NAME	Trans	Transportation System Mgmt Operations/ITS (2020)						
Project IDs			Projec	t Description			Project Type		
ODOT KEY	20885	Provid	e strategic and collaborative pr	ogram managei	ment including	coordination	Transportation		
MTIP ID	70875	of activ	ities for TransPort TSMO comm	nittee;			System Management		
RTP ID	11104						Operations		
Ph	lase	Year	Fund Type	Federal	Minimum	Other	Total Amount		
				Amount	Local Match	Amount			
Other		2020	STBG-URBAN	\$1,744,598	\$199,677	\$0	\$1,944,275		
			FY 18-21 Totals	\$1,744,598	\$199,677	\$0	\$1,944,275		
		E	stimated Project Cost (YOE\$)	\$1,744,598	\$199,677	\$0	\$1,944,275		

LEAD AGENCY		Metr	0							
PROJEC	CT NAME	Trans	Transportation System Mgmt Operations/ITS (2021)							
Proje	ect IDs		Projec	t Description			Project Type			
ODOT KEY 20886 Provide strategic and collaborative program management inc					ment including	coordination	Transportation			
MTIP ID	70875	of activ	ities for TransPort TSMO comm	nittee;			System			
	70873						Management			
RTP ID	11104						Operations			
Ph	nase	Year	Fund Type	Federal	Minimum	Other	Total Amount			
				Amount	Local Match	Amount				
Other		2021	STBG-URBAN	\$1,801,828	\$206,227	\$0	\$2,008,055			
FY 18-21 Totals				\$1,801,828	\$206,227	\$0	\$2,008,055			
		E	stimated Project Cost (YOE\$)	\$1,801,828	\$206,227	\$0	\$2,008,055			

LEAD AGENCY		Metro	0							
PROJEC	CT NAME	Willamette Greenway Trail: Columbia Blvd Bridge								
Proje	ect IDs		Projec	t Description			Project Type			
ODOT KEY	18832	Constru	uct a bicycle and pedestrian bri	dge			Trail			
MTIP ID	70774									
RTP ID		-								
Ph	nase	Year	Fund Type	Federal	Minimum	Other	Total Amount			
				Amount	Local Match	Amount				
Purchase rig	ght of way	2018	OTHER	\$0	\$0	\$20,000	\$20,000			
Constructio	n	2018	State STP (M240)	\$1,131,861	\$129,547	\$830,973	\$2,092,381			
FY 18-21 Totals			FY 18-21 Totals	\$1,131,861	\$129,547	\$850,973	\$2,112,381			
Prior Years' Totals			Prior Years' Totals	\$448,650	\$51,350	\$0	\$500,000			
		E	stimated Project Cost (YOE\$)	\$1,580,511	\$180,897	\$850,973	\$2,612,381			



LEAD	AGENCY	Mult	Multnomah County								
PROJEC	CT NAME	NE 23	NE 238th Dr: NE Halsey St - NE Glisan St								
Proje	ect IDs		Projec	t Description			Project Type				
ODOT KEY	18833	Add a 2	14-foot SB lane and a SB 12-foo	Roadway and							
MTIP ID	70775		e/pedestrian paths on both sic ruck navigation (2016-18 RFFA		-	vegetation to	bridge				
RTP ID					· ·						
Pł	nase	Year	Fund Type	Federal	Minimum	Other	Total Amount				
				Amount	Local Match	Amount					
Purchase rig	ght of way	2019	OTHER - LOCAL	\$0	\$0	\$891	\$891				
Purchase rig	ght of way	2019	ACP0 - Advance CN	\$669,449	\$76,621	\$0	\$746,070				
Constructio	n	2020	OTHER - LOCAL	\$0	\$0	\$7,829	\$7,829				
Constructio	n	2020	State STP (M240)	\$5,879,738	\$672,962	\$0	\$6,552,700				
FY 18-21 Totals				\$6,549,187	\$749,583	\$8,720	\$7,307,490				
			Prior Years' Totals	\$1,000,000	\$114,454	\$0	\$1,114,454				
		E	stimated Project Cost (YOE\$)	\$7,549,187	\$864,037	\$8,720	\$8,421,944				

LEAD A	AGENCY	ODO	Т							
PROJEC	T NAME	2016	2016 Region 1 Curve Warning Signs							
Proje	ect IDs		Projec	t Description			Project Type			
ODOT KEY	19812	Install	curve warning signs				Transportation			
MTIP ID	70863						System Management			
RTP ID							Operations			
Ph	lase	Year	Fund Type	Federal Amount	Minimum Local Match	Other Amount	Total Amount			
Constructio	n	2018	HSIP (100%)	\$795,178	\$0	\$0	\$795,178			
			FY 18-21 Totals	\$795,178	\$0	\$0	\$795,178			
			Prior Years' Totals	\$119,277	\$0	\$0	\$119,277			
		E	Estimated Project Cost (YOE\$) \$914,455 \$0 \$0				\$914,455			

LEAD	AGENCY	OD0	Т						
PROJEC	CT NAME	CENTRAL SYSTEMIC SIGNALS AND ILLUMINATION (ODOT)							
Proje	ect IDs		Project Type						
ODOT KEY	20335	Illumin	ation; intersection work; bike a	and pedestrian i	mprovements;	ADA	Roadway and		
MTIP ID	70950		es; signal work; signs; warnings afety improvements at various		ans; utility reloc	ation; and	bridge		
RTP ID			, ,						
Pł	nase	Year	Fund Type	Federal	Minimum	Other	Total Amount		
				Amount	Local Match	Amount			
Purchase rig	ght of way	2018	HSIP (100%)	\$246,000	\$0	\$0	\$246,000		
Preliminary	engineering	2018	HSIP (100%)	\$645,300	\$0	\$0	\$645,300		
Constructio	n	2020	HSIP (100%)	\$2,549,500	\$0	\$0	\$2,549,500		
FY 18-21 Totals			\$3,440,800	\$0	\$0	\$3,440,800			
		E	stimated Project Cost (YOE\$)	\$3,440,800	\$0	<b>\$0</b>	\$3,440,800		

🛱 Metro

LEAD A	AGENCY	ODOT	ODOT							
PROJEC	CT NAME	CITY OF	CITY OF GRESHAM SAFETY PROJECT							
Proje	ect IDs		Projec	t Description			Project Type			
ODOT KEY	20303		ion improvements; upgrade			-	Roadway and			
MTIP ID	70943	improven	traffic separators; striping; si nents.	gning; warning:	s; and other safe	ety	bridge			
RTP ID		•								
Ph	nase	Year	Fund Type	Federal	Minimum	Other	Total Amount			
				Amount	Local Match	Amount				
Preliminary	engineering	2019	HSIP (100%)	\$367,866	\$0	\$31,034	\$398,900			
Purchase rig	ght of way	2020	HSIP (100%)	\$156,774	\$0	\$13,226	\$170,000			
Other		2020	HSIP (100%)	\$9,222	\$0	\$778	\$10,000			
Constructio	n	2021	HSIP (100%)	\$1,096,404	\$0	\$92,496	\$1,188,900			
FY 18-21 Tota				\$1,630,266	\$0	\$137,534	\$1,767,800			
		Est	imated Project Cost (YOE\$)	\$1,630,266	\$0	\$137,534	\$1,767,800			

LEAD A	AGENCY	ODO.	ODOT							
PROJEC	CT NAME	CITY C	CITY OF PORTLAND SAFETY PROJECT							
Proje	ect IDs		Projec	t Description			Project Type			
ODOT KEY	20304		nay include intersection improv			-	Roadway and			
MTIP ID	70944	-	vork; medians; traffic seperator mprovements.	rs; striping; sign	ing; warnings aı	nd other	bridge			
RTP ID										
Ph	lase	Year	Fund Type	Federal	Minimum	Other	Total Amount			
				Amount	Local Match	Amount				
Preliminary	engineering	2019	NHPP (Z001)	\$213,989	\$24,492	\$20,119	\$258,600			
Purchase rig	ght of way	2020	HSIP (100%)	\$33,199	\$0	\$2,801	\$36,000			
Constructio	n	2021	HSIP (100%)	\$2,125,487	\$0	\$179,313	\$2,304,800			
FY 18-21 T			FY 18-21 Totals	\$2,372,675	\$24,492	\$202,233	\$2,599,400			
Estimated Project Cost (YOE\$)				\$2,372,675	\$24,492	\$202,233	\$2,599,400			

LEAD	AGENCY	ODO.	Т						
PROJEC	CT NAME	CLACKAMAS AND PORTLAND TRAFFIC SEPARATORS							
Proje	ect IDs		Project Type						
ODOT KEY	20476	Install	traffic separators in various loc	ations in Portla	nd with associat	ted striping;	Roadway and		
MTIP ID	71004	illumina	ation; and signal coordination v	vork.			bridge		
RTP ID									
Pł	nase	Year	Fund Type	Federal	Minimum	Other	Total Amount		
				Amount	Local Match	Amount			
Purchase rig	ght of way	2018	HSIP (100%)	\$11,200	\$0	\$0	\$11,200		
Preliminary	engineering	2018	HSIP (100%)	\$286,726	\$0	\$15,374	\$302,100		
Constructio	n	2020	HSIP (100%)	\$557,013	\$0	\$26,187	\$583,200		
FY 18-21 Tota				\$854,939	\$0	\$41,561	\$896,500		
		E	stimated Project Cost (YOE\$)	\$854,939	\$0	\$41,561	\$896,500		



LEAD /	LEAD AGENCY		ODOT							
PROJEC	CT NAME	EAST	EAST SYSTEMIC SIGNALS AND ILLUMINATION (ODOT)							
Proje	ect IDs		Projec	t Description			Project Type			
ODOT KEY	DOT KEY 20339 Projects at locations in east jurisdictions of Portland. Work r						Roadway and			
MTIP ID	70953		ation; intersection work; bike/p vork; signs; warnings; striping;				bridge			
RTP ID		improv	ements			-				
Ph	nase	Year	Fund Type	Federal	Minimum	Other	Total Amount			
				Amount	Local Match	Amount				
Purchase rig	ght of way	2018	HSIP (100%)	\$66,900	\$0	\$0	\$66,900			
Preliminary	engineering	2018	HSIP (100%)	\$549,400	\$0	\$0	\$549,400			
Constructio	n	2020	HSIP (100%)	\$2,559,700	\$0	\$0	\$2,559,700			
			FY 18-21 Totals	\$3,176,000	\$0	\$0	\$3,176,000			
		E	stimated Project Cost (YOE\$)	\$3,176,000	\$0	\$0	\$3,176,000			

LEAD	AGENCY	ODOT	Γ						
PROJEC	CT NAME	FULL SIGNAL UPGRADE (PORTLAND)							
Proje	ect IDs		Projec	t Description			Project Type		
ODOT KEY	20389	-	rebuild and upgrades at variou				Roadway and		
MTIP ID	70962		and installation of signals; war grades; traffic separators; and	• •			bridge		
RTP ID									
Pł	nase	Year	Fund Type	Federal	Minimum	Other	Total Amount		
				Amount	Local Match	Amount			
Purchase rig	ght of way	2019	HSIP (100%)	\$56,254	\$0	\$4,746	\$61,000		
Preliminary	engineering	2019	HSIP (100%)	\$853,404	\$0	\$71,996	\$925,400		
Other		2019	HSIP (100%)	\$57,176	\$0	\$4,824	\$62,000		
Constructio	n	2021	HSIP (100%)	\$2,508,476	\$0	\$211,624	\$2,720,100		
FY 18-21 Totals				\$3,475,310	\$0	\$293,190	\$3,768,500		
		F	stimated Project Cost (YOE\$)	\$3,475,310	\$0	\$293,190	\$3,768,500		
L		L		,,,,,,,,,,,,,,,,,,,,,,,,,,,,,,,,,,,,,,	ŞU	<i>7233,130</i>	<b>43,708,300</b>		

LEAD	AGENCY	ODO	ODOT							
PROJEC	CT NAME	GERMANTOWN ROAD: MP 2.5 - MP 3.5 (MULTNOMAH)								
Project IDs			Projec	t Description			Project Type			
ODOT KEY	20338	<b>38</b> Install enhanced curve warning signs; includes 4 curves between mile points 2.5								
MTIP ID	70952	and 3.5	on Germantown Road				bridge			
RTP ID										
Pł	nase	Year	Fund Type	Federal	Minimum	Other	Total Amount			
				Amount	Local Match	Amount				
Preliminary	engineering	2018	HSIP (100%)	\$39,813	\$0	\$3,359	\$43,172			
Constructio	n	2020	HSIP (100%)	\$270,599	\$0	\$22,829	\$293,428			
	FY 18-21 Totals			\$310,412	\$0	\$26,188	\$336,600			
		E	stimated Project Cost (YOE\$)	\$310,412	\$0	\$26,188	\$336,600			



LEAD /	AGENCY	ODOT	•						
PROJEC		I-205 E	EXIT RAMPS AT SE DIVISION S	Г					
Proje	ect IDs		Projec	t Description			Project Type		
ODOT KEY	20480	-	mprovements on NB and SB I-2				Roadway and		
MTIP ID	71006		lane adjustments; ramp wide tion; signing; and ADA improve	•		<;	bridge		
RTP ID									
Ph	nase	Year	Fund Type	Federal	Minimum	Other	Total Amount		
				Amount	Local Match	Amount			
Purchase rig	ght of way	2019	HSIP (100%)	\$35,000	\$0	\$0	\$35,000		
Constructio	n	2021	HSIP (100%)	\$2,377,117	\$0	\$0	\$2,377,117		
FY 18-21 Totals				\$2,412,117	\$0	\$0	\$2,412,117		
Prior Years' Totals				\$950,847	\$0	\$0	\$950,847		
		Es	stimated Project Cost (YOE\$)	\$3,362,964	\$0	\$0	\$3,362,964		

LEAD /	AGENCY	ODO	Т							
PROJEC	CT NAME	I-205	I-205 I-84 - Holgate Blvd							
Proje	ect IDs		Projec	t Description			Project Type			
ODOT KEY	21193	On I-20	05 (between MP 16.2 to 25.6)co	Roadway and						
MTIP ID	71032	rehab i	mprovements within the I-205	CBOS and ATMS	5 project limits		bridge			
RTP ID										
Ph	nase	Year	Fund Type	Federal Amount	Minimum Local Match	Other Amount	Total Amount			
Constructio	n	2019	ACP0 (92.22%)	\$4,611,000	\$389,000	\$0	\$5,000,000			
FY 18-21 Totals				\$4,611,000	\$389,000	\$0	\$5,000,000			
Estimated Project Cost (YOE\$)				\$4,611,000	\$389,000	\$0	\$5,000,000			

LEAD AGENCY		OD0	Г						
PROJEC	CT NAME	I-205	I-205 Johnson Creek-Glen Jackson Phase 2						
Proje	ect IDs		Projec	ct Description			Project Type		
ODOT KEY	21157		uct NB Aux lane segments from	•	•		Roadway and		
MTIP ID	71030		ements to impacted interchang ement System (ATMS).	ges plus implem	ent Advance Tra	affic	bridge		
RTP ID									
Ph	lase	Year	Fund Type	Federal	Minimum	Other	Total Amount		
				Amount	Local Match	Amount			
Preliminary	engineering	2018	ACP0 (92.22%)	\$8,299,800	\$700,200	\$0	\$9,000,000		
Other		2018	ACP0 (92.22%)	\$2,766,600	\$233,400	\$0	\$3,000,000		
Constructio	n	2019	ACP0 (92.22%)	\$17,245,140	\$1,454,860	\$0	\$18,700,000		
FY 18-21 Totals				\$28,311,540	\$2,388,460	\$0	\$30,700,000		
		E	stimated Project Cost (YOE\$)	\$28,311,540	\$2,388,460	\$0	\$30,700,000		



LEAD A	AGENCY	ODO.	Т							
PROJEC	T NAME	I-205	I-205 Shared Use Path at Maywood Park							
Proje	ect IDs		Projec	t Description			Project Type			
ODOT KEY	19265	Repave	e ADA drainage and address tre	transition to	Bike					
MTIP ID	70804	existing	structure near I-84WB to I-205	to correct sett	lement.					
RTP ID										
Ph	ase	Year	Fund Type	Federal Amount	Minimum Local Match	Other Amount	Total Amount			
Construction	n	2018	NHPP (Z001)	\$533,893	\$61,106	\$0	\$594,999			
FY 18-21 Totals \$					\$61,106	\$0	\$594,999			
			Prior Years' Totals	\$134,595	\$15,405	\$0	\$150,000			
		E	stimated Project Cost (YOE\$)	\$668,488	\$76,511	\$0	\$744,999			

LEAD AGENCY		OD0	Т				
PROJEC	CT NAME	I-205	<b>UNDERCROSSING (SULLIVANS</b>	GULCH)			
Proje	ect IDs		Projec	t Description			Project Type
ODOT KEY	20332	Provide	e safe access across I-205 for bi	cyclists and pec	lestrians by imp	proving local	Active
MTIP ID	70947		corridors on the west side of I-2 destrian undercrossing.	05 and construe	cting an east-w	est bicycle	Transportation
RTP ID							
Pł	nase	Year	Fund Type	Federal	Minimum	Other	Total Amount
				Amount	Local Match	Amount	
Purchase rig	ght of way	2019	STATE-GEN	\$0	\$0	\$107,900	\$107,900
Preliminary	engineering	2019	STATE-GEN	\$0	\$0	\$962,209	\$962,209
Constructio	'n	2020	STBG - STATE	\$1,682,468	\$192,566	\$645,047	\$2,520,081
FY 18-21 Totals				\$1,682,468	\$192,566	\$1,715,156	\$3,590,190
		E	stimated Project Cost (YOE\$)	\$1,682,468	\$192,566	\$1,715,156	\$3,590,190

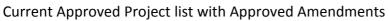
LEAD AGENCY		ODO	Т							
PROJEC	CT NAME	I-205	I-205: ABERNETHY BRIDGE - SE 82ND DR							
Proje	ect IDs		Projec	t Description			Project Type			
ODOT KEY	20508		e and replace asphalt surface t		•	-	Roadway and			
MTIP ID	70982	-	neters detection loops replace e 05 mainline plus 2 feet of outsions of the second			connections	bridge			
RTP ID			·		-					
Pł	nase	Year	Fund Type	Federal	Minimum	Other	Total Amount			
				Amount	Local Match	Amount				
Purchase rig	ght of way	2018	NHFP (Z460) 92.22%	\$917	\$77	\$0	\$994			
Preliminary	engineering	2018	NHPP (92.22%)	\$746,982	\$63,018	\$0	\$810,000			
Constructio	n	2020	NHPP (92.22%)	\$4,736,690	\$399,604	\$0	\$5,136,294			
FY 18-21 Totals				\$5,484,589	\$462,699	\$0	\$5,947,288			
		E	stimated Project Cost (YOE\$)	\$5,484,589	\$462,699	\$0	\$5,947,288			



LEAD A	AGENCY	ODO	Т							
PROJEC	T NAME	I-405	I-405 NB TO US26 WB OVER I-405 CONNECTION BRIDGE							
Proje	ect IDs		Projec	t Description			Project Type			
ODOT KEY	20482		verlay to seal the cracks and pr		Roadway and					
MTIP ID	70974	reinfor	cement. Rail retrofit. Address	eaking joints.			bridge			
RTP ID										
Ph	ase	Year	Fund Type	Federal	Minimum	Other	Total Amount			
				Amount	Local Match	Amount				
Construction	n	2019	NHPP (Z001)	\$1,249,244	\$142,982	\$0	\$1,392,226			
FY 18-21 Totals \$1,249,244 \$142,982						\$0	\$1,392,226			
			Prior Years' Totals     \$139,979     \$16,021     \$0			\$156,000				
		E	stimated Project Cost (YOE\$)	\$1,389,223	\$159,003	\$0	\$1,548,226			

LEAD A	AGENCY	OD0	Т							
PROJEC	T NAME	I-405:	I-405: FREMONT BRIDGE							
Proje	ect IDs		Projec	ct Description			Project Type			
ODOT KEY	19533	Replac	e modular joints and repair de	cks.			Roadway and			
MTIP ID	70836	-					bridge			
RTP ID										
Ph	lase	Year	Fund Type	Federal Amount	Minimum Local Match	Other Amount	Total Amount			
Constructio	n	2018	NHPP (92.22%)	\$17,660,130	\$1,489,870	\$0	\$19,150,000			
	FY 18-21 Totals \$17,660,130 \$1,489,870 \$0						\$19,150,000			
			Prior Years' Totals \$1,890,510 \$159,490 \$0		\$2,050,000					
		E	stimated Project Cost (YOE\$)	\$19,550,640	\$1,649,360	\$0	\$21,200,000			

LEAD	LEAD AGENCY		Г							
PROJEC	CT NAME	I-405:	I-405: WILLAMETTE RIVER (FREMONT) BRIDGE							
Proje	ect IDs		Projec	ct Description			Project Type			
ODOT KEY	20481	Paint b	ridge approaches; other sectio	Roadway and						
MTIP ID	70973	-					bridge			
RTP ID										
Pł	nase	Year	Fund Type	Federal	Minimum	Other	Total Amount			
				Amount	Local Match	Amount				
Preliminary	engineering	2019	NHPP (Z001)	\$843,783	\$96,575	\$0	\$940,358			
Constructio	n	2021	NHPP (Z001)	\$26,842,310	\$3,072,222	\$0	\$29,914,532			
	FY 18-21 Totals				\$3,168,797	\$0	\$30,854,890			
	Estimated Project Cost (YOE\$) \$27,686,093 \$3,168,797 \$0									





LEAD	AGENCY	ODOT	ODOT							
PROJE	CT NAME	I-5 AT	I-5 AT I-205 INTERCHANGE							
Proj	ect IDs		Projec	t Description			Project Type			
ODOT KEY	20450	Upgrad	e illumination towers up to am	Roadway and						
MTIP ID	70995	work wi	th pavement preservation proj	ect in area.			bridge			
RTP ID		1								
Pł	nase	Year	Fund Type	Federal Amount	Minimum Local Match	Other Amount	Total Amount			
Preliminary	engineering	2018	NHPP (Z001)	\$89,730	\$10,270	\$0	\$100,000			
Constructio	'n	2019	NHPP (Z001)	\$358,920	\$41,080	\$0	\$400,000			
FY 18-21 Totals				\$448,650	\$51,350	\$0	\$500,000			
		Es	stimated Project Cost (YOE\$)	\$448,650	\$51,350	\$0	\$500,000			

LEAD A	AGENCY	ODO	Т					
PROJEC		I-5 Columbia River (Interstate) Bridges						
Proje	ect IDs		Projec	t Description			Project Type	
ODOT KEY	21158	On I-5	at the Columbia River Bridges in	n north Portland	d (MP 308.04 to	308.72)	<b>Roads and Bridges</b>	
MTIP ID	71037		the clearances and alignment of to raise and lower lift spans	of gears and bea	arings that are p	part of the		
RTP ID								
Ph	nase	Year	Fund Type	Federal Amount	Minimum Local Match	Other Amount	Total Amount	
Preliminary	engineering	2018	OTHER - LOCAL	\$0	\$0	\$112,500	\$112,500	
Preliminary	engineering	2018	NHPP (92.22%)	\$103,748	\$8,753	\$0	\$112,501	
Constructio	n	2019	OTHER - LOCAL	\$0	\$0	\$619,250	\$619,250	
Constructio	n	2019	NHFP (Z460) 92.22%	\$571,072	\$48,178	\$0	\$619,250	
FY 18-21 Totals				\$674,820	\$56,931	\$731,750	\$1,463,501	
		E	Estimated Project Cost (YOE\$)	\$674,820	\$56,931	\$731,750	\$1,463,501	

LEAD	AGENCY	ODO	Т							
PROJEC		I-5 O\	I-5 OVER 26TH AVENUE BRIDGE							
Proje	ect IDs		Proje	ct Description			Project Type			
ODOT KEY	20486	Replac	e bridge.	Roadway and						
MTIP ID	70977						bridge			
RTP ID										
Pł	nase	Year	Fund Type	Federal	Minimum	Other	Total Amount			
				Amount	Local Match	Amount				
Preliminary	engineering	2018	NHPP (Z001)	\$4,529,004	\$518,365	\$0	\$5,047,369			
Purchase rig	ght of way	2019	NHPP (Z001)	\$224,325	\$25,675	\$0	\$250,000			
Constructio	n	2020	NHPP (Z001)	\$26,069,823	\$2,983,808	\$0	\$29,053,631			
FY 18-21 Totals				\$30,823,152	\$3,527,848	\$0	\$34,351,000			
	Estimated Project Cost (YOE\$) \$30,823,152 \$3,527,848 \$0									

🛱 Metro

LEAD AGENCY		ODO.	Т							
PROJEC	CT NAME	I-5 Ov	I-5 Over NE Hassalo St and NE Holiday St (BR#08583)							
Proje	ect IDs		Projec	t Description			Project Type			
ODOT KEY	21219		over NE Hassalo St and SE Holla	Roadway and						
MTIP ID	71043	structu	ral overlay (HB2017 Awarded P	roject \$500000	0 Original Awar	d)	bridge			
RTP ID										
Pł	nase	Year	Fund Type	Federal	Minimum	Other	Total Amount			
				Amount	Local Match	Amount				
Preliminary	engineering	2019	ACP0 (92.22%)	\$922,200	\$77,800	\$0	\$1,000,000			
Constructio	n	2021	ACP0 (92.22%)	\$3,688,800	\$311,200	\$0	\$4,000,000			
FY 18-21 Totals			\$4,611,000	\$389,000	\$0	\$5,000,000				
		E	stimated Project Cost (YOE\$)	\$4,611,000	\$389,000	\$0	\$5,000,000			

LEAD AGENCY		ODO.	ODOT							
PROJEC		I-5 Ro	I-5 Rose Quarter Improvement Project							
Proje	ect IDs		Projec	ct Description			Project Type			
ODOT KEY	19071	Develo	p a project for future construc	tion funding			Roadway and			
MTIP ID	70784						bridge			
RTP ID		ĺ								
Ph	nase	Year	Fund Type	Federal	Minimum	Other	Total Amount			
				Amount	Local Match	Amount				
Preliminary	engineering	2018	NHPP (92.22%)	\$2,305,500	\$194,500	\$0	\$2,500,000			
Preliminary	engineering	2018	NHFP (Z460) 92.22%	\$14,594,990	\$1,231,284	\$0	\$15,826,274			
Preliminary	engineering	2018	ACP0 (92.22%)	\$1,500,000	\$126,545	\$0	\$1,626,545			
FY 18-21 Totals			FY 18-21 Totals	\$18,400,490	\$1,552,329	\$0	\$19,952,819			
	Prior Years' Totals     \$3,805,500     \$321,045     \$0						\$4,126,545			
	Estimated Project Cost (YOE\$) \$22,205,990 \$1,873,374 \$0						\$24,079,364			

LEAD	AGENCY	ODO.	Т							
PROJEC	CT NAME	I-5: B/	I-5: BARBUR BLVD NB CONNECTION BRIDGE							
Proje	ect IDs		Projec	t Description			Project Type			
ODOT KEY	20465	Paint s	tructure; remove pack rust. Re	place rivets and	bolts.		Roadway and			
MTIP ID	70998	-					bridge			
RTP ID										
Pł	nase	Year	Fund Type	Federal	Minimum	Other	Total Amount			
				Amount	Local Match	Amount				
Preliminary	engineering	2018	NHPP (Z001)	\$122,033	\$13,967	\$0	\$136,000			
Constructio	n	2019	NHPP (Z001)	\$1,376,436	\$157,539	\$0	\$1,533,975			
FY 18-21 Totals			\$1,498,469	\$171,506	\$0	\$1,669,975				
		E	stimated Project Cost (YOE\$)	\$1,498,469	\$171,506	\$0	\$1,669,975			



LEAD AGENCY		ODO.	Т							
PROJE	CT NAME	I-5: I-2	I-5: I-205 INTERCHANGE - WILLAMETTE RIVER							
Proj	ect IDs		Projec	t Description			Project Type			
ODOT KEY	20411	Remov	e and replace asphalt surface t	o repair rutted	pavement.		Roadway and			
MTIP ID	70968	-	bridge							
RTP ID										
Pł	nase	Year	Fund Type	Federal	Minimum	Other	Total Amount			
				Amount	Local Match	Amount				
Preliminary	engineering	2019	NHPP (Z001)	\$583,763	\$66,814	\$0	\$650,577			
Constructio	'n	2021	NHPP (Z001)	\$5,837,631	\$668,143	\$0	\$6,505,774			
	FY 18-21 Totals			\$6,421,394	\$734,957	\$0	\$7,156,351			
Estimated Project Cost (YOE\$)				\$6,421,394	\$734,957	\$0	\$7,156,351			

LEAD AGENCY		ODO.	ODOT								
PROJEC	CT NAME	I-5: In	I-5: Interstate BR (NB) Trunnion Shaft Replacement								
Proje	ect IDs		Projec	t Description			Project Type				
ODOT KEY	19651		e trunnion shaft; bridge #01377	7A. ODOT is lead	d on project wi	th WSDOT	Roadway and				
MTIP ID	70832	paying	50% of total.				bridge				
RTP ID											
Pł	nase	Year	Fund Type	Federal	Minimum	Other	Total Amount				
				Amount	Local Match	Amount					
Constructio	n	2019	OTHER - WSDOT	\$0	\$0	\$5,374,568	\$5,374,568				
Constructio	n	2019	NHPP (Z001)	\$4,822,600	\$551,968	\$0	\$5,374,568				
FY 18-21 Totals				\$4,822,600	\$551,968	\$5,374,568	\$10,749,136				
Prior Years' Totals				\$1,169,426	\$114,574	\$1,284,000	\$2,568,000				
		E	stimated Project Cost (YOE\$)	\$5,992,026	\$666,542	\$6,658,568	\$13,317,136				

LEAD A	AGENCY	ODO	Т						
PROJEC	T NAME	I-5: Ir	I-5: Interstate Bridge - Hassalo St						
Proje	ect IDs		Projec	t Description			Project Type		
ODOT KEY	17516	Pavem	ent preservation project				Roadway and		
MTIP ID	70445	1					bridge		
RTP ID		1							
Ph	lase	Year	Fund Type	Federal	Minimum	Other	Total Amount		
				Amount	Local Match	Amount			
Other		2018	State STP - Interstate (92.22)	\$431,893	\$36,436	\$0	\$468,329		
Constructio	n	2018	NHPP (92.22%)	\$900,989	\$76,011	\$0	\$977,000		
Constructio	n	2018	State STP - Interstate (92.22)	\$14,109,660	\$1,190,340	\$0	\$15,300,000		
FY 18-2			FY 18-21 Totals	\$15,442,542	\$1,302,787	\$0	\$16,745,329		
			Prior Years' Totals	\$997,517	\$84,154	\$0	\$1,081,671		
Estimated Project Cost (YOE\$)			\$16,440,059	\$1,386,941	\$0	\$17,827,000			

🛱 Metro

LEAD A	AGENCY	ODO	Т						
PROJEC	PROJECT NAME		I-5: MARQUAM BR ELECTRIC AND LIGHTING SYSTEM REPLACE						
Proje	ect IDs		Projec	t Description			Project Type		
ODOT KEY	19652	Replac	e electrical and lighting system	; bridge #08328			Roadway and		
MTIP ID	70833	1					bridge		
RTP ID									
Ph	lase	Year	Fund Type	Federal Amount	Minimum Local Match	Other Amount	Total Amount		
Constructio	n	2018	NHPP (Z001)	\$1,439,741	\$164,785	\$0	\$1,604,526		
FY 18-21 Totals \$1,439,741 \$164,785 \$0						\$0	\$1,604,526		
			Prior Years' Totals \$224,602 \$18,948 \$0			\$243,550			
		E	stimated Project Cost (YOE\$)	\$1,664,343	\$183,733	\$0	\$1,848,076		

LEAD A	AGENCY	ODO	Т						
PROJEC	CT NAME	I-5: N	I-5: MP 303.27 - MP 308.63						
Proje	ect IDs		Projec	t Description			Project Type		
ODOT KEY	20430	Install	variable speed advisory signs o	n I-5 northboun	d and southbo	und from the	Roadway and		
MTIP ID	70972	Fremor	nt Bridge to Marine Drive				bridge		
RTP ID									
Ph	nase	Year	Fund Type	Federal Amount	Minimum Local Match	Other Amount	Total Amount		
Constructio	n	2020	HSIP (100%)	\$6,413,000	\$0	\$0	\$6,413,000		
	FY 18-21 Totals \$6,413,000 \$0 \$0								
			Prior Years' Totals     \$1,386,500     \$0     \$0			\$0	\$1,386,500		
		E	Estimated Project Cost (YOE\$)     \$7,799,500     \$0     \$0     \$7,799				\$7,799,500		

LEAD A	AGENCY	ODO	Т						
PROJEC	T NAME	I-5: N	I-5: N Denver Ave NB Tunnel Illumination						
Proje	ect IDs		Projec	t Description			Project Type		
ODOT KEY	18760	Ilumin	ation upgrades				Roadway and		
MTIP ID	70759						bridge		
RTP ID									
Ph	lase	Year	Fund Type	Federal	Minimum	Other	Total Amount		
				Amount	Local Match	Amount			
Constructio	n	2018	State STP (M240)	\$226,861	\$25,965	\$0	\$252,826		
			FY 18-21 Totals	\$226,861	\$25,965	\$0	\$252,826		
			Prior Years' Totals	\$69,165	\$7,916	\$0	\$77,081		
		E	stimated Project Cost (YOE\$)	\$296,026	\$33,881	\$0	\$329,907		



LEAD AGENCY		ODO.	Т						
PROJEC	T NAME	I-84/I-5: BANFIELD INTERCHANGE DECK OVERLAY & BRIDGE RAIL RETROFIT							
Proje	ect IDs		Projec	t Description			Project Type		
ODOT KEY	19531	Concre	te deck overlay & bridge rail re		Roadway and				
MTIP ID	70835						bridge		
RTP ID									
Ph	ase	Year	Fund Type	Federal	Minimum	Other	Total Amount		
				Amount	Local Match	Amount			
Construction	n	2018	NHPP (92.22%)	\$6,939,555	\$585,445	\$0	\$7,525,000		
			FY 18-21 Totals	\$6,939,555	\$585,445	\$0	\$7,525,000		
			Prior Years' Totals	\$1,018,109	\$85,891	\$0	\$1,104,000		
		E	stimated Project Cost (YOE\$)	\$7,957,664	\$671,336	\$0	\$8,629,000		

LEAD AGENCY		ODO	ODOT						
PROJEC	CT NAME	I-84: FAIRVIEW - MARINE DRIVE AND TOOTH ROCK TUNNEL							
Proje	ect IDs		Projec	t Description			Project Type		
ODOT KEY	20298		e a section of I-84 between Fair		•		Roadway and		
MTIP ID	70939		and installs a full signal upgrade and repair joints on the McCo		•	ve. Deck	bridge		
RTP ID									
Pł	nase	Year	Fund Type	Federal	Minimum	Other	Total Amount		
				Amount	Local Match	Amount			
Preliminary	engineering	2019	ACP0 (92.22%)	\$322,770	\$27,230	\$0	\$350,000		
Preliminary	engineering	2019	NHPP (92.22%)	\$370,660	\$31,270	\$0	\$401,930		
Purchase rig	ght of way	2020	NHPP (92.22%)	\$2,294	\$194	\$0	\$2,488		
Constructio	n	2021	NHPP (Z001)	\$3,937,110	\$450,620	\$0	\$4,387,730		
Constructio	Construction		ACP0 (92.22%)	\$599,430	\$50,570	\$0	\$650,000		
			FY 18-21 Totals	\$5,232,264	\$559,884	\$0	\$5,792,148		
		E	stimated Project Cost (YOE\$)	\$5,232,264	\$559,884	\$0	\$5,792,148		

LEAD AGENCY		OD0	Г						
PROJEC	CT NAME	I-84: Graham Road Bridge Replacements							
Proje	ect IDs		Projec	ct Description			Project Type		
ODOT KEY	19763	Improv	ements to Graham Road at the	e intersection w	ith I-84 in City o	of Troutdale -	Roadway and		
MTIP ID	70858		bridges and widen the section e roads (HB2017 awarded proj			tween the	bridge		
RTP ID									
Ph	nase	Year	Fund Type	Federal	Minimum	Other	Total Amount		
				Amount	Local Match	Amount			
Constructio	n	2018	ACP0 (92.22%)	\$2,766,600	\$233,400	\$383,600	\$3,383,600		
Constructio	n	2018	NHFP (Z460) 92.22%	\$6,824,280	\$575,720	\$0	\$7,400,000		
Constructio	n	2018	JTA	\$0	\$0	\$4,594,714	\$4,594,714		
			FY 18-21 Totals	\$9,590,880	\$809,120	\$4,978,314	\$15,378,314		
			Prior Years' Totals	\$2,766,600	\$233,400	\$400,000	\$3,400,000		
		E	stimated Project Cost (YOE\$)	\$12,357,480	\$1,042,520	\$5,378,314	\$18,778,314		



LEAD /	AGENCY	ODO.	Т							
PROJEC	CT NAME	I-84: I	I-84: I-205 - NE 181st Avenue							
Proje	ect IDs		Projec	t Description			Project Type			
ODOT KEY	20410		from I-205 to NE 181st remov	Roadway and						
MTIP ID	70967	rutted	pavement. (HB2017 Awarded P	roject \$310000	0 awarded fund	ling)	bridge			
RTP ID										
Ph	lase	Year	Fund Type	Federal Amount	Minimum Local Match	Other Amount	Total Amount			
Preliminary	engineering	2019	NHPP (Z001)	\$448,650	\$51,350	\$0	\$500,000			
Constructio	n	2020	ACP0 (92.22%)	\$2,858,820	\$241,180	\$0	\$3,100,000			
FY 18-21 Totals			\$3,307,470	\$292,530	\$0	\$3,600,000				
				ć2 207 470	¢202 520	ćo	<u> </u>			
<u> </u>		E	stimated Project Cost (YOE\$)	\$3,307,470	\$292,530	\$0	\$3,600,000			

LEAD A	AGENCY	ODOT	ODOT						
PROJEC	CT NAME	MORRISON STREET: WILLAMETTE RIVER (MORRISON) BR							
Proje	ect IDs		Projec	ct Description			Project Type		
ODOT KEY	20382		e existing lead-based paint and		-		Roadway and		
MTIP ID	70959		debris from bridge bearings; p d river spans.	baint. Add a mai	ntenance acces	s catwalk for	bridge		
RTP ID			•						
Ph	lase	Year	Fund Type	Federal Amount	Minimum Local Match	Other Amount	Total Amount		
Preliminary	engineering	2018	NHPP (Z001)	\$1,783,840	\$204,168	\$0	\$1,988,008		
Constructio	n	2020	NHPP (Z001)	\$17,369,424	\$1,988,008	\$0	\$19,357,432		
FY 18-21 Totals				\$19,153,264	\$2,192,176	\$0	\$21,345,440		
		Es	stimated Project Cost (YOE\$)	\$19,153,264	\$2,192,176	\$0	\$21,345,440		

LEAD	LEAD AGENCY		Т						
PROJEC	CT NAME	NORTH DAKOTA STREET: FANNO CREEK BRIDGE							
Proje	ect IDs		Projec	t Description			Project Type		
ODOT KEY	20488		uct a new single span bridge or	-			Roadway and		
MTIP ID	70979	grade li	ne to improve site distance app	proaching the ra	ailroad crossing		bridge		
RTP ID		1							
Pł	nase	Year	Fund Type	Federal	Minimum	Other	Total Amount		
				Amount	Local Match	Amount			
Preliminary	engineering	2018	NHPP (Z001)	\$478,956	\$54,819	\$0	\$533,775		
Purchase rig	ght of way	2019	NHPP (Z001)	\$50,505	\$5,781	\$0	\$56,286		
Constructio	n	2020	NHPP (Z001)	\$2,985,218	\$341,672	\$0	\$3,326,890		
FY 18-21 Totals			\$3,514,679	\$402,272	\$0	\$3,916,951			
		E	stimated Project Cost (YOE\$)	\$3,514,679	\$402,272	\$0	\$3,916,951		



LEAD AGENCY		ODO	ODOT							
PROJEC	T NAME	NW T	NW THURMAN ST OVER MACLEAY PARK							
Proje	ect IDs		Projec	t Description			Project Type			
ODOT KEY	20384	Design	shelf ready plans to paint the b	oridge trusses a	nd bents.		Roadway and			
MTIP ID	70960						bridge			
RTP ID										
Ph	ase	Year	Fund Type	Federal Amount	Minimum Local Match	Other Amount	Total Amount			
Preliminary	engineering	2018	NHPP (Z001)	\$476,421	\$54,529	\$0	\$530,950			
			FY 18-21 Totals	\$476,421	\$54,529	\$0	\$530,950			
		E	stimated Project Cost (YOE\$)	\$476,421	\$54,529	\$0	\$530,950			

LEAD AGENCY		ODO.	Г							
PROJEC	CT NAME	OR14	OR141 (Hall Blvd): Scholls Ferry Rd - Hemlock St							
Proje	ect IDs		Project Description							
ODOT KEY	19267	ADA Ra	amps and sidewalk fill	Pedestrian						
MTIP ID	70806									
RTP ID										
Ph	nase	Year	Fund Type	Federal	Minimum	Other	Total Amount			
				Amount	Local Match	Amount				
Purchase rig	ght of way	2018	State STP (M240)	\$134,595	\$15,405	\$0	\$150,000			
Purchase rig	ght of way	2018	STBG - STATE	\$61,016	\$6,984	\$0	\$68,000			
Constructio	n	2018	STBG - STATE	\$50,697	\$5,802	\$0	\$56,499			
Constructio	n	2018	State STP (M240)	\$113,694	\$13,013	\$0	\$126,707			
			FY 18-21 Totals	\$360,002	\$41,204	\$0	\$401,206			
	Prior Years' Totals				\$33,891	\$0	\$330,000			
		E	stimated Project Cost (YOE\$)	\$656,111	\$75,095	\$0	\$731,206			

LEAD /	AGENCY	ODO.	Т						
PROJEC	CT NAME	OR21	0 OVER OR217						
Proje	Project IDs		Projec	t Description			Project Type		
ODOT KEY	20473	Deck overlay; replace joints; patch column spalls.					Roadway and		
MTIP ID	71001	-					bridge		
RTP ID									
Ph	nase	Year	Fund Type	Federal	Minimum	Other	Total Amount		
				Amount	Local Match	Amount			
Preliminary	engineering	2020	NHPP (Z001)	\$215,352	\$24,648	\$0	\$240,000		
Constructio	n	2021	NHPP (Z001)	\$1,456,644	\$166,719	\$0	\$1,623,363		
FY 18-			FY 18-21 Totals	\$1,671,996	\$191,367	\$0	\$1,863,363		
		E	stimated Project Cost (YOE\$)	\$1,671,996	\$191,367	\$0	\$1,863,363		



LEAD	AGENCY	ODOT	Г							
PROJE	CT NAME	OR212	OR212: Rock Creek at Richey Rd							
Proj	ect IDs		Projec	t Description			Project Type			
ODOT KEY	19355	On OR2	212 west of Damascus to almost	st 152nd Ave th	en east to Riche	ey Rd at	<b>Roads and Bridges</b>			
MTIP ID	70807	• •	pavement preservation repave ds (HB2017 Awarded Project \$	•		current				
RTP ID				-	,					
Pł	nase	Year	Fund Type	Federal	Minimum	Other	Total Amount			
				Amount	Local Match	Amount				
Purchase rig	ght of way	2018	NHPP (Z001)	\$26,919	\$3,081	\$0	\$30,000			
Constructio	'n	2019	NHPP (Z001)	\$4,195,533	\$480,198	\$0	\$4,675,731			
Constructio	n	2019	ACP0 - Advance CN	\$591,012	\$67,644	\$0	\$658,656			
FY 18-21				\$4,813,464	\$550,923	\$0	\$5,364,387			
	Prior Years' Totals				\$140,164	\$0	\$1,364,795			
Estimated Project Cost (YOE\$) \$6,0					\$691,087	\$0	\$6,729,182			

LEAD AGENCY		ODO	Т							
PROJEC	CT NAME	OR21	OR212: SE Richey Rd - US26							
Proje	ect IDs		Projec	t Description			Project Type			
ODOT KEY	18772	3R Pav	ement preservation				Roadway and			
MTIP ID	70761						bridge			
RTP ID										
Ph	nase	Year	Fund Type	Federal	Minimum	Other	Total Amount			
				Amount	Local Match	Amount				
Purchase rig	ght of way	2018	NHPP (Z001)	\$206,379	\$23,621	\$0	\$230,000			
Constructio	n	2019	NHPP (Z001)	\$2,069,174	\$236,826	\$0	\$2,306,000			
Constructio	n	2019	State STP (M240)	\$655,926	\$75,074	\$0	\$731,000			
			FY 18-21 Totals	\$2,931,479	\$335,521	\$0	\$3,267,000			
Prior Years' Totals \$700,425				\$700,425	\$80,166	\$700,000	\$1,480,591			
Estimated Project Cost (YOE\$) \$3,631,904 \$415,687 \$700,						\$700,000	\$4,747,591			

LEAD A	AGENCY	OD0	Т						
PROJEC	CT NAME	OR21	OR212: UPRR Structure - Rock Creek						
Proje	ect IDs		Projec	t Description			Project Type		
ODOT KEY	19356	On OR	212 east of I-205 from the UPR	R structure to R	ock Creek near	OR224	Roadway and		
MTIP ID	70808	-	ent repair including three inch i ds and other improvements as	•			bridge		
RTP ID		Origina	l Award)	·					
Ph	lase	Year	Fund Type	Federal	Minimum	Other	Total Amount		
				Amount	Local Match	Amount			
Purchase rig	ght of way	2018	NHPP (Z001)	\$62,502	\$7,154	\$0	\$69,656		
FY 18-21 Totals				\$62,502	\$7,154	\$0	\$69,656		
			Prior Years' Totals \$5,016,707 \$574,185 \$0			\$5,590,892			
		E	stimated Project Cost (YOE\$)	\$5,079,209	\$581,339	\$0	\$5,660,548		



LEAD A	AGENCY	ODO	Т						
PROJEC	CT NAME	OR213 (82ND AVE) AT MADISON HIGH SCHOOL							
Proje	ect IDs		Projec	t Description			Project Type		
ODOT KEY	20507		e signal; rebuild and restripe ex	isting crosswall	k; add crosswall	ks and close a	Pedestrian		
MTIP ID	70981	drivewa	ay.						
RTP ID									
Ph	lase	Year	Fund Type	Federal	Minimum	Other	Total Amount		
				Amount	Local Match	Amount			
Preliminary	engineering	2019	STBG - STATE	\$192,920	\$22,081	\$0	\$215,001		
Purchase rig	ght of way	2020	STBG - STATE	\$134,146	\$15,354	\$0	\$149,500		
Other		2020	STBG - STATE	\$9,870	\$1,130	\$0	\$11,000		
Constructio	n	2021	STBG - STATE	\$668,489	\$76,512	\$0	\$745,001		
FY 18-21 Totals				\$1,005,425	\$115,077	\$0	\$1,120,502		
	Estimated Project Cost (YOE\$) \$1,005,425 \$115,077 \$0								

LEAD A	AGENCY	ODO	Т						
PROJEC	CT NAME	OR213 (82nd Ave): SE Foster Rd - SE Lindy St							
Proje	ect IDs		Projec	t Description			Project Type		
ODOT KEY	21177	On OR	213 (82nd Ave) from SE Foster	Rd south to SE I	indy St repave,	/rehab	Roadway and		
MTIP ID	71035		ay upgrade ADA ramps and add \$9200000 Original Award)	ress drainage as	needed (HB20	17 Awarded	bridge		
RTP ID									
Ph	iase	Year	Fund Type	Federal Amount	Minimum Local Match	Other Amount	Total Amount		
Preliminary	engineering	2018	ACP0 - Advance CN	\$1,076,760	\$123,240	\$0	\$1,200,000		
Purchase rig	ght of way	2019	ACP0 - Advance CN	\$1,983,033	\$226,967	\$0	\$2,210,000		
Other		2019	ACP0 - Advance CN	\$80,757	\$9,243	\$0	\$90,000		
Constructio	n	2020	ACP0 - Advance CN	\$5,114,610	\$585,390	\$0	\$5,700,000		
FY 18-21 Totals			\$8,255,160	\$944,840	\$0	\$9,200,000			
		E	stimated Project Cost (YOE\$)	\$8,255,160	\$944,840	\$0	\$9,200,000		

LEAD A	AGENCY	ODO	Т				
PROJEC	T NAME	OR21	3 Operational Improvements				
Proje	ect IDs		Projec	t Description			Project Type
ODOT KEY	18757	ADA Ra	amps signal replacement audib	le pedestrian ec	quipment and d	rainage at	Roadway and
MTIP ID	70756	the inte	ersections of Foster Rd. Woods	tock Blvd and Fl	avel St.		bridge
RTP ID							
Ph	lase	Year	Fund Type	Federal	Minimum	Other	Total Amount
				Amount	Local Match	Amount	
Construction	n	2019	ACP0 - Advance CN	\$2,714,333	\$310,668	\$0	\$3,025,001
FY 18-21 Totals \$2,					\$310,668	\$0	\$3,025,001
			Prior Years' Totals	\$1,502,080	\$171,920	\$0	\$1,674,000
		E	Estimated Project Cost (YOE\$) \$4,216,413 \$482,588 \$0 \$4,699				\$4,699,001



LEAD A	AGENCY	ODO.	Т							
PROJEC	CT NAME	OR21	OR217/OR224: Bridge Rail Retrofit							
Proje	ect IDs		Projec	t Description			Project Type			
ODOT KEY	19918	Bridge	rail retrofit bridges 16134 1614	13 09623			Roadway and			
MTIP ID	70867						bridge			
RTP ID										
Ph	lase	Year	Fund Type	Federal Amount	Minimum Local Match	Other Amount	Total Amount			
Constructio	n	2018	State STP (M240)	\$1,459,907	\$167,093	\$0	\$1,627,000			
FY 18-21 Totals \$1,459,907 \$167,093						\$0	\$1,627,000			
			Prior Years' Totals	\$291,623	\$33,378	\$0	\$325,001			
		E	stimated Project Cost (YOE\$)	\$1,751,530	\$200,471	\$0	\$1,952,001			

LEAD A	AGENCY	ODO	Т							
PROJEC	CT NAME	OR21	OR217: OR210 SW Scholl's Ferry Rd - SW 72nd Ave							
Proje	ect IDs		Projec	t Description			Project Type			
ODOT KEY	21179	On OR	217 from about 72nd Ave to SV	V Scholl's Ferry	Road (OR210) c	onstruct New	Roadway and			
MTIP ID	71034	NB aux	iliary lane segments (HB2017 a	warded Project	\$54000000 orig	ginal award)	bridge			
RTP ID		1								
Ph	iase	Year	Fund Type	Federal Amount	Minimum Local Match	Other Amount	Total Amount			
Preliminary	engineering	2018	ACP0 - Advance CN	\$8,434,620	\$965,380	\$0	\$9,400,000			
			FY 18-21 Totals	\$8,434,620	\$965,380	\$0	\$9,400,000			
		E	stimated Project Cost (YOE\$)	\$8,434,620	\$965,380	\$0	\$9,400,000			

LEAD A	AGENCY	OD0	Т						
PROJEC	T NAME	OR21	7: SW Allen Blvd & SW Denny	Rd Intrchgs					
Proje	ect IDs		Projec	t Description			Project Type		
ODOT KEY	18761	Ilumina	ation upgrades		Roadway and				
MTIP ID	70760						bridge		
RTP ID									
Ph	lase	Year	Fund Type	Federal	Minimum	Other	Total Amount		
				Amount	Local Match	Amount			
Construction	n	2018	State STP (M240)	\$140,876	\$16,124	\$0	\$157,000		
			FY 18-21 Totals	\$140,876	\$16,124	\$0	\$157,000		
			Prior Years' Totals	\$43,070	\$4,930	\$0	\$48,000		
		E	stimated Project Cost (YOE\$)	\$183,946	\$21,054	\$0	\$205,000		



LEAD AGENCY		ODO	Т							
PROJEC	CT NAME	OR219 at Laurel Midway and I-84 at Fairview Ramp								
Proje	ect IDs		Projec	t Description			Project Type			
ODOT KEY	20719	-	duce the	Roadway and						
MTIP ID	71025	severity	/				bridge			
RTP ID		-								
Ph	nase	Year	Fund Type	Federal	Minimum	Other	Total Amount			
				Amount	Local Match	Amount				
Preliminary	engineering	2018	SEC 164 (100%)	\$5,000	\$0	\$0	\$5,000			
Constructio	n	2018	SEC 164 (100%)	\$167,000	\$0	\$0	\$167,000			
FY 18-21 Totals			\$172,000	\$0	\$0	\$172,000				
Estimated Project Cost (YOE\$)				\$172,000	\$0	\$0	\$172,000			

LEAD .	LEAD AGENCY		Т								
PROJE	CT NAME	OR22	OR224 AT LAKE/HARMONY								
Proj	ect IDs		Projec	t Description			Project Type				
ODOT KEY	20454	Replac	e overhead flasher with ground	l mounted adva	nce flashers.		Roadway and				
MTIP ID	70997	-					bridge				
RTP ID											
Pł	nase	Year	Fund Type	Federal	Minimum	Other	Total Amount				
				Amount	Local Match	Amount					
Preliminary	engineering	2020	STBG - STATE	\$49,466	\$5,662	\$0	\$55,128				
Constructio	'n	2021	STBG - STATE	\$48,409	\$5,541	\$0	\$53,950				
FY 18-21 Totals			\$97,875	\$11,203	\$0	\$109,078					
Estimated Project Cost (YOE\$) \$97,875 \$11,203						\$0	\$109,078				

LEAD AGENCY ODOT										
PROJEC	CT NAME	OR8 a	OR8 at OR219 and SE 44TH Ave (Hillsboro)							
Proje	ect IDs		Projec	t Description			Project Type			
ODOT KEY	18791	On OR	3 at OR219 and at SE 44th and	signal at	Roadway and					
MTIP ID	70764		n add a striped island and canc ped flashing beacon with RRFE		•		bridge			
RTP ID			- F							
Ph	nase	Year	Fund Type	Federal	Minimum	Other	Total Amount			
				Amount	Local Match	Amount				
Purchase rig	ght of way	2018	HSIP (100%)	\$28,500	\$0	\$0	\$28,500			
Constructio	n	2019	ACP0 (100%)	\$1,813,053	\$0	\$0	\$1,813,053			
			FY 18-21 Totals	\$1,841,553	\$0	\$0	\$1,841,553			
			Prior Years' Totals	\$539,647	\$0	\$0	\$539,647			
		E	stimated Project Cost (YOE\$)	\$2,381,200	\$0	\$0	\$2,381,200			



LEAD A	AGENCY	OD0	Т					
PROJEC	T NAME	OR8 A	AT RIVER ROAD					
Proje	ect IDs		Projec	t Description			Project Type	
ODOT KEY	20451	Full sig	nal upgrade with illumination a	and ADA improv	ements.		Roadway and	
MTIP ID	70996	-					bridge	
RTP ID		+						
Ph	ase	Year	Fund Type	Federal	Minimum	Other	Total Amount	
				Amount	Local Match	Amount		
Preliminary	engineering	2019	STBG - STATE	\$253,826	\$29,052	\$0	\$282,878	
Purchase rig	ght of way	2020	STBG - STATE	\$82,146	\$9,402	\$0	\$91,548	
Construction	n	2021	STBG - STATE	\$725,213	\$83,004	\$0	\$808,217	
	FY 18-21 Totals			\$1,061,185	\$121,458	\$0	\$1,182,643	
		E	stimated Project Cost (YOE\$)	\$1,061,185	\$121,458	\$0	\$1,182,643	

LEAD AGENCY		ODO <sup>-</sup>	Г							
PROJEC	CT NAME	OR8 C	OR8 Corridor Safety and Access to Transit							
Proje	ect IDs		Projec	t Description			Project Type			
ODOT KEY	18839	Improv	e safety active transportation a	access and trans	sit operations		Active			
MTIP ID	70780	-					Transportation			
RTP ID										
Pł	lase	Year	Fund Type	Federal Amount	Minimum Local Match	Other Amount	Total Amount			
Constructio	n	2018	State STP (M240)	\$952,215	\$108,985	\$0	\$1,061,200			
Constructio	n	2018	OTHER	\$0	\$0	\$230,000	\$230,000			
			FY 18-21 Totals	\$952,215	\$108,985	\$230,000	\$1,291,200			
Prior Years' Total			Prior Years' Totals	\$496,027	\$56,773	\$0	\$552,800			
Estimated Project Cost (YOE\$				\$1,448,242	\$165,758	\$230,000	\$1,844,000			

LEAD	AGENCY	ODO	Т				
PROJEC	CT NAME	OR8 0	CORRIDOR SAFETY AND ACCES	S TO TRANSIT II			
Proje	ect IDs		Projec	t Description			Project Type
ODOT KEY	20328	Improv	ve safety and access to transit f	g OR-8. Work	Active		
MTIP ID	70945		s: bike lane from SW 182nd Ave ed walkway and bike lane acro			rossings and	Transportation
RTP ID					-		
Ph	nase	Year	Fund Type	Federal	Minimum	Other	Total Amount
				Amount	Local Match	Amount	
Preliminary	engineering	2019	STBG - STATE	\$555,264	\$63,552	\$0	\$618,816
Purchase rig	ght of way	2020	STBG - STATE	\$26,919	\$3,081	\$0	\$30,000
Constructio	n	2021	STBG - STATE	\$2,776,322	\$317,762	\$0	\$3,094,084
FY 18-21 Totals				\$3,358,505	\$384,395	\$0	\$3,742,900
		E	stimated Project Cost (YOE\$)	\$3,358,505	\$384,395	\$0	\$3,742,900



LEAD AGENCY		OD0	Г						
PROJEC	CT NAME	OR8: SE Minter Bridge Rd - SE 73rd Ave							
Proje	ect IDs		Projec	t Description			Project Type		
ODOT KEY	21247	"In	southern Hillsboro on OR8 rep	ave roadway up	ograde ADA ram	ps to current			
MTIP ID	71042		ds and address drainage as nee I Award)	eded (HB2017 A	warded Project	\$1500000			
RTP ID		U	,						
Ph	lase	Year	Fund Type	Federal	Minimum	Other	Total Amount		
				Amount	Local Match	Amount			
Preliminary	engineering	2019	ACP0 - Advance CN	\$1,345,950	\$154,050	\$0	\$1,500,000		
FY 18-21 Totals				\$1,345,950	\$154,050	\$0	\$1,500,000		
		E	stimated Project Cost (YOE\$)	\$1,345,950	\$154,050	\$0	\$1,500,000		

LEAD	AGENCY	ODO.	Г							
PROJEC	CT NAME	<b>OR8</b> :	OR8: SW 10TH - SW 110TH							
Proje	ect IDs		Projec	t Description			Project Type			
ODOT KEY	ODOT KEY 18794 Systematic safety improvements						Roadway and			
MTIP ID	70766	_					bridge			
RTP ID										
Pł	nase	Year	Fund Type	Federal	Minimum	Other	Total Amount			
				Amount	Local Match	Amount				
Constructio	n	2018	HSIP (100%)	\$1,053,100	\$0	\$0	\$1,053,100			
Constructio	n	2018	State STP (M240)	\$333,796	\$38,204	\$0	\$372,000			
FY 18-21 Totals \$1,386,896					\$38,204	\$0	\$1,425,100			
Prior Years' Tot				\$437,500	\$0	\$0	\$437,500			
Estimated Project Cost (YOE\$) \$1,824,396 \$38					\$38,204	\$0	\$1,862,600			

LEAD AGENCY		ODO.	Г							
PROJEC		OR8:	OR8: SW Hocken Ave - SW Short St							
Proje	ect IDs		Projec	t Description			Project Type			
ODOT KEY	18758	Design	and construct streetscape safe	ty and operatio	nal improveme	nts	Roadway and			
MTIP ID	70757						bridge			
RTP ID		-								
Pł	nase	Year	Fund Type	Federal	Minimum	Other	Total Amount			
				Amount	Local Match	Amount				
Constructio	n	2018	OTHER - LOCAL	\$0	\$0	\$650,000	\$650,000			
Constructio	n	2018	STP-Urban	\$1,974,955	\$226,042	\$0	\$2,200,997			
Constructio	n	2018	State STP (M240)	\$595,807	\$68,193	\$0	\$664,000			
FY 18-21 Total			FY 18-21 Totals	\$2,570,762	\$294,235	\$650,000	\$3,514,997			
			Prior Years' Totals	\$1,915,736	\$219,264	\$0	\$2,135,000			
		E	stimated Project Cost (YOE\$)	\$4,486,498	\$513,499	\$650,000	\$5,649,997			



LEAD /	AGENCY	ODO	ODOT							
PROJEC		OR99E OVER UPRR AT BALDWIN STREET BRIDGE								
Proje	Project IDs		Projec	t Description			Project Type			
ODOT KEY	20487		ss the structural and safety issu				Roadway and			
MTIP ID	70978	and sea	al spalls and cracks; and other n	neasures for sei	smic retrofittin	g.	bridge			
RTP ID										
Ph	nase	Year	Fund Type	Federal	Minimum	Other	Total Amount			
				Amount	Local Match	Amount				
Preliminary	engineering	2018	NHPP (Z001)	\$501,435	\$57,391	\$0	\$558,826			
Purchase rig	ght of way	2019	NHPP (Z001)	\$137,513	\$15,739	\$0	\$153,252			
Constructio	n	2020	NHPP (Z001)	\$2,396,894	\$274,335	\$0	\$2,671,229			
			FY 18-21 Totals	\$3,035,842	\$347,465	\$0	\$3,383,307			
Estimated Project Cost (			stimated Project Cost (YOE\$)	\$3,035,842	\$347,465	\$0	\$3,383,307			

LEAD AGENCY		ODO	Т						
PROJEC	CT NAME	OR99	OR99E Railroad Tunnel Illumination and ITS						
Proje	ect IDs		Projec	t Description			Project Type		
ODOT KEY	18759	Ilumina	ation upgrades and queue warr	ning ITS.			Roadway and		
MTIP ID	70758						bridge		
RTP ID									
Ph	lase	Year	Fund Type	Federal Amount	Minimum Local Match	Other Amount	Total Amount		
Construction	n	2018	State STP (M240)	\$1,334,285	\$152,715	\$0	\$1,487,000		
	FY 18-21 Totals \$1,334,285 \$152,715					\$0	\$1,487,000		
			Prior Years' Totals	\$406,477	\$46,523	\$0	\$453,000		
		E	stimated Project Cost (YOE\$)	\$1,740,762	\$199,238	\$0	\$1,940,000		

LEAD AGENCY		OD0	Т							
PROJEC	CT NAME	OR99	OR99E: Rockfall Mitigation MP12.62 - MP14.06							
Proje	ect IDs		Projec	t Description			Project Type			
ODOT KEY	18769	Rockfa	ll Mitigation				Roadway and			
MTIP ID	70801	+					bridge			
RTP ID										
Ph	nase	Year	Fund Type	Federal	Minimum	Other	Total Amount			
				Amount	Local Match	Amount				
Other		2018	ACP0 - Advance CN	\$44,865	\$5,135	\$0	\$50,000			
Constructio	n	2018	ACP0 - Advance CN	\$1,456,318	\$166,682	\$0	\$1,623,000			
FY 18-21 Totals				\$1,501,183	\$171,817	\$0	\$1,673,000			
Prior Years' Totals \$1					\$22,183	\$0	\$216,000			
	Estimated Project Cost (YOE\$) \$1,695,000 \$194,000						\$1,889,000			



LEAD AGENCY		ODO	Т	ODOT						
PROJEC	CT NAME	OR99W (BARBUR BLVD) AT SW CAPITOL HWY								
Proje	ect IDs		Projec	t Description			Project Type			
ODOT KEY	20438		it NB left turns from OR99W or			-	Roadway and			
MTIP ID	70991		Idle; Install EB right turn lane ar I gaps and striping; Add/improv	•			bridge			
RTP ID										
Ph	nase	Year	Fund Type	Federal	Minimum	Other	Total Amount			
				Amount	Local Match	Amount				
Preliminary	engineering	2018	HSIP (100%)	\$720,100	\$0	\$0	\$720,100			
Purchase rig	ght of way	2019	HSIP (100%)	\$139,000	\$0	\$0	\$139,000			
Constructio	n	2021	HSIP (100%)	\$2,116,600	\$0	\$0	\$2,116,600			
			FY 18-21 Totals	\$2,975,700	\$0	\$0	\$2,975,700			
Estimated Project Cost (YOE\$				\$2,975,700	\$0	\$0	\$2,975,700			

LEAD /	AGENCY	ODO <sup>-</sup>	Г						
PROJEC	CT NAME	OR99W (BARBUR BLVD): MP 4.08 TO MP 7.55							
Proje	ect IDs		Projec	t Description			Project Type		
ODOT KEY	20441	Install i	Illumination at 60th Ave; 64th A	Install	Roadway and				
MTIP ID	70994		rized backplates and suppleme apitol Hill Rd; 19th Ave; 24th Av	-	-		bridge		
RTP ID		Ave							
Ph	nase	Year	Fund Type	Federal	Minimum	Other	Total Amount		
				Amount	Local Match	Amount			
Preliminary	engineering	2018	HSIP (100%)	\$52,700	\$0	\$0	\$52,700		
Purchase rig	ght of way	2019	HSIP (100%)	\$11,500	\$0	\$0	\$11,500		
Constructio	n	2021	HSIP (100%)	\$365,200	\$0	\$0	\$365,200		
FY 18-21 Totals				\$429,400	\$0	\$0	\$429 <i>,</i> 400		
		E	stimated Project Cost (YOE\$)	\$429,400	\$0	\$0	\$429,400		

LEAD	AGENCY	ODOT	Г						
PROJEC	CT NAME	OR99W (BARBUR BLVD): MP 7.58 TO MP 15.00							
Proje	ect IDs		Projec	t Description			Project Type		
ODOT KEY	20440		llumination; reflectorized back	•			Roadway and		
MTIP ID	70993		locations within the project lir ed/permissive left turns to pro	•	•		bridge		
RTP ID									
Pł	nase	Year	Fund Type	Federal	Minimum	Other	Total Amount		
				Amount	Local Match	Amount			
Preliminary	engineering	2018	HSIP (100%)	\$245,500	\$0	\$0	\$245,500		
Purchase rig	ght of way	2019	HSIP (100%)	\$61,900	\$0	\$0	\$61,900		
Constructio	n	2021	HSIP (100%)	\$1,142,600	\$0	\$0	\$1,142,600		
FY 18-21 Totals			\$1,450,000	\$0	\$0	\$1,450,000			
		E	stimated Project Cost (YOE\$)	\$1,450,000	\$0	\$0	\$1,450,000		



LEAD	AGENCY	ODO	Т						
PROJEC	CT NAME	OR99W (BARBUR BLVD): MP 8.01 TO MP 11.50							
Proje	ect IDs		Projec	t Description			Project Type		
ODOT KEY	20439	Install	Illumination at 72nd Ave; Main	and Johnson; N	/IcKenzie; Schoo	ol; Walnut;	Roadway and		
MTIP ID	70992	Frewing	g; Garrett; Park; Royalty Parkwa	ay; and Durham	Rd.		bridge		
RTP ID									
Pł	nase	Year	Fund Type	Federal Amount	Minimum Local Match	Other Amount	Total Amount		
Preliminary	engineering	2018	HSIP (100%)	\$208,694	\$0	\$17,606	\$226,300		
Purchase rig	ght of way	2019	HSIP (100%)	\$126,803	\$0	\$10,698	\$137,501		
Other		2020	HSIP (100%)	\$3,504	\$0	\$296	\$3,800		
Constructio	n	2021	HSIP (100%)	\$746,429	\$0	\$62,971	\$809,400		
FY 18-21 Totals				\$1,085,430	\$0	\$91,571	\$1,177,001		
		E	stimated Project Cost (YOE\$)	\$1,085,430	\$0	\$91,571	\$1,177,001		

LEAD AGENCY		ODO.	Т							
PROJEC	CT NAME	OR99	OR99W (PACIFIC HWY WEST) AT SW 72ND							
Project IDs			Project	t Description			Project Type			
ODOT KEY	20432	-	partial signal rebuild; channeliz	ation; ADA;	Roadway and					
MTIP ID	70987	and nev	I new crosswalk on SW leg of intersection bridge							
RTP ID										
Ph	nase	Year	Fund Type	Federal Amount	Minimum Local Match	Other Amount	Total Amount			
Preliminary	engineering	2018	HSIP (100%)	\$136,500	\$0	\$0	\$136,500			
	FY 18-21 Totals			\$136,500	\$0	\$0	\$136,500			
		E	stimated Project Cost (YOE\$)	\$136,500	\$0	\$0	\$136,500			

LEAD	AGENCY	OD0	Г							
PROJE	CT NAME	OR99	OR99W AT DURHAM RD							
Proj	ect IDs		Projec	t Description			Project Type			
ODOT KEY	20436	Signal I	Jpgrade with ADA improvemer	Roadway and						
MTIP ID	70989	-					bridge			
RTP ID		-								
Pł	nase	Year	Fund Type	Federal	Minimum	Other	Total Amount			
				Amount	Local Match	Amount				
Preliminary	engineering	2018	STBG - STATE	\$217,261	\$24,866	\$0	\$242,127			
Purchase rig	ght of way	2019	STBG - STATE	\$31,251	\$3,577	\$0	\$34,828			
Constructio	n	2021	STBG - STATE	\$620,747	\$71,047	\$0	\$691,794			
			FY 18-21 Totals	\$869,259	\$99,490	\$0	\$968,749			
		E	stimated Project Cost (YOE\$)	\$869,259	\$99,490	\$0	\$968,749			



LEAD	LEAD AGENCY		ODOT							
PROJEC	CT NAME	OR99	OR99W SB Ramp to I-5 SB (Capital Hwy Intchg)							
Proje	ect IDs		Projec	t Description			Project Type			
ODOT KEY 20702 In SW Portland on OR99W at SW Ca				tal Highway IC o	on SB Ramp to I	-5 preserve	Roadway and			
MTIP ID	71016	deck wi	ith structural overlay				bridge			
RTP ID										
Pł	nase	Year	Fund Type	Federal	Minimum	Other	Total Amount			
				Amount	Local Match	Amount				
Preliminary	engineering	2018	ACP0 - Advance CN	\$35,892	\$4,108	\$0	\$40,000			
Constructio	n	2019	ACP0 - Advance CN	\$330,206	\$37,794	\$0	\$368,000			
FY 18-21 Tot			FY 18-21 Totals	\$366,098	\$41,902	\$0	\$408,000			
Estimated Project Cost (YC			stimated Project Cost (YOE\$)	\$366,098	\$41,902	\$0	\$408,000			

LEAD AGENCY		ODO.	Т							
PROJEC	CT NAME	OR99	OR99W: CORRIDOR SAFETY AND ACCESS TO TRANSIT							
Proje	ect IDs		Projec	t Description			Project Type			
ODOT KEY	18838	Improv	ve safety active transportation a	access and trans	sit operations		Active			
MTIP ID	70779	-					Transportation			
RTP ID										
Ph	lase	Year	Fund Type	Federal Amount	Minimum Local Match	Other Amount	Total Amount			
Constructio	n	2018	State STP (M240)	\$2,482,036	\$284,080	\$0	\$2,766,116			
			FY 18-21 Totals	\$2,482,036	\$284,080	\$0	\$2,766,116			
			Prior Years' Totals	\$752,730	\$86,153	\$0	\$838,883			
		E	stimated Project Cost (YOE\$)	\$3,234,766	\$370,233	\$0	\$3,604,999			

LEAD A	AGENCY	ODO	Т							
PROJEC	T NAME	OR99	OR99W: I-5 - MCDONALD BIKE PED INFILL							
Proje	ect IDs		Projec	t Description			Project Type			
ODOT KEY	20437	Fill in s	idewalk and bike lane gaps alor	ng OR99W in co	njunction with	the	Active			
MTIP ID	70990	paveme	vement preservation project planned in the area. Transportation							
RTP ID										
Ph	lase	Year	Fund Type	Federal	Minimum	Other	Total Amount			
				Amount	Local Match	Amount				
Construction	n	2020	STBG - STATE	\$884,738	\$101,262	\$0	\$986,000			
FY 18-21 Totals				\$884,738	\$101,262	\$0	\$986,000			
		E	stimated Project Cost (YOE\$)	\$884,738	\$101,262	\$0	\$986,000			



LEAD A	AGENCY	OD0	Т							
PROJEC	T NAME	OR99	OR99W: I-5 - MCDONALD ST							
Proje	ect IDs		Projec	ct Description			Project Type			
ODOT KEY	20435		e roadway; upgrade ADA ramp				Roadway and			
MTIP ID	70988	-	ement; and address drainage a n/Main.	s needed. Includ	tes full signal up	ograde at	bridge			
RTP ID										
Ph	ase	Year	Fund Type	Federal	Minimum	Other	Total Amount			
				Amount	Local Match	Amount				
Preliminary	engineering	2018	NHPP (Z001)	\$1,725,435	\$197,484	\$0	\$1,922,919			
Purchase rig	sht of way	2019	NHPP (Z001)	\$986,649	\$112,926	\$0	\$1,099,575			
Construction	n	2020	NHPP (Z001)	\$6,617,413	\$757,393	\$0	\$7,374,806			
Construction	n	2020	ACP0 - Advance CN	\$897,300	\$102,700	\$0	\$1,000,000			
FY 18-21 Tota			FY 18-21 Totals	\$10,226,797	\$1,170,503	\$0	\$11,397,300			
Estimated Project Cost (YOE\$) \$10,226,797 \$1,170,503						\$0	\$11,397,300			

LEAD	AGENCY	ODOT								
PROJEC	CT NAME	OR99V	OR99W: SW NAITO PKWY - SW HUBER ST PHASE 2							
Proje	ect IDs		Projec	t Description			Project Type			
ODOT KEY	<b>21071</b> Erect two overhead signs to increase sign visibility and improve way finding						Roadway and			
MTIP ID	71029						bridge			
RTP ID										
Pł	nase	Year	Fund Type	Federal	Minimum	Other	Total Amount			
				Amount	Local Match	Amount				
Purchase rig	ght of way	2018	HSIP (100%)	\$50,000	\$0	\$0	\$50,000			
Other		2018	HSIP (100%)	\$20,000	\$0	\$0	\$20,000			
Constructio	n	2018	HSIP (100%)	\$543,000	\$0	\$0	\$543,000			
FY 18-21 Totals				\$613,000	\$0	\$0	\$613,000			
			Prior Years' Totals	\$162,000	\$0	\$0	\$162,000			
		Es	timated Project Cost (YOE\$)	\$775,000	\$0	\$0	\$775,000			

LEAD	AGENCY	OD0	Т							
PROJE	CT NAME	OR99	OR99W: Tualatin River Northbound Bridge							
Proj	ect IDs		Projec	t Description			Project Type			
ODOT KEY	20471	"Or	n OR99W near King City replace	e the current str	uctural overlay	(HB2017	Roadway and			
MTIP ID	70999	Awarde	ed Project \$1202900 Original Av	ward)â€⊠			bridge			
RTP ID										
Pł	nase	Year	Fund Type	Federal	Minimum	Other	Total Amount			
				Amount	Local Match	Amount				
Preliminary	engineering	2018	NHPP (Z001)	\$169,141	\$19,359	\$0	\$188,500			
Constructio	'n	2020	ACP0 - Advance CN	\$1,079,362	\$123,538	\$0	\$1,202,900			
FY 18-21 Totals				\$1,248,503	\$142,897	\$0	\$1,391,400			
Estimated Project Cost (YOE\$)				\$1,248,503	\$142,897	\$0	\$1,391,400			



LEAD /	AGENCY	ODOT							
PROJEC	CT NAME	REGIO	REGION 1 BIKE PED CROSSINGS						
Proje	ect IDs		Projec	t Description			Project Type		
ODOT KEY	20479		d pedestrian improvements at		Active				
MTIP ID	71005	0	hlin (OR-99E) and on Powell (L tion; crosswalks; tree trimming	•			Transportation		
RTP ID		improve	ments.						
Ph	lase	Year	Fund Type	Federal Amount	Minimum Local Match	Other Amount	Total Amount		
Purchase rig	ght of way	2018	HSIP (100%)	\$74,000	\$0	\$0	\$74,000		
Constructio	n	2020	HSIP (100%)	\$1,643,400	\$0	\$0	\$1,643,400		
FY 18-21 Totals				\$1,717,400	\$0	\$0	\$1,717,400		
Prior Years' Totals				\$581,600	\$0	\$0	\$581,600		
Estimated Project Cost (YOE\$)				\$2,299,000	\$0	\$0	\$2,299,000		

LEAD A	AGENCY	ODO	Т							
PROJEC	CT NAME	Regio	Region 1 Bridge Screening Project							
Proje	ect IDs		Projec	t Description			Project Type			
ODOT KEY	21019		ous locations in the Metro region		of bridge protec	tive	Roadway and			
MTIP ID	71023	screeni	ng and bridge rail repair/replac	ement			bridge			
RTP ID										
Ph	lase	Year	Fund Type	Federal Amount	Minimum Local Match	Other Amount	Total Amount			
Constructio	n	2019	ACP0 - Advance CN	\$2,444,958	\$279,836	\$0	\$2,724,794			
	FY 18-21 Totals \$2,444,958 \$279,836 \$0						\$2,724,794			
			Prior Years' Totals	\$148,959	\$17,049	\$0	\$166,008			
		E	stimated Project Cost (YOE\$)	\$2,593,917	\$296,885	\$0	\$2,890,802			

LEAD A	AGENCY	ODO	Т				
PROJEC	T NAME	Regio	nal Active Traffic Managemen	t (ATM) Project			
Proje	ect IDs		Projec	ct Description			Project Type
ODOT KEY	19100	Design	ITS System				Transportation
MTIP ID	70786	-					System
	70780	_					Management
RTP ID							Operations
Ph	ase	Year	Fund Type	Federal	Minimum	Other	Total Amount
				Amount	Local Match	Amount	
Other		2018	NHPP (92.22%)	\$59,943	\$5,057	\$0	\$65,000
			FY 18-21 Totals	\$59,943	\$5,057	\$0	\$65,000
			Prior Years' Totals \$13,607,782 \$189,443 \$1,680,000			\$15,477,225	
Estimated Project Cost (YOE\$) \$13,667,725 \$194,500 \$1					\$1,680,000	\$15,542,225	



LEAD AGENCY		ODOT	-							
PROJEC	T NAME	Regior	Regional ITS Communications Infrastructure (ODOT)							
Proje	ct IDs		Projec	t Description			Project Type			
ODOT KEY	18316	Comple	te gaps and deficiencies ident	ified in the regi	on ITS commun	ications Plan	Transportation			
MTIP ID	70653						System Management			
RTP ID							Operations			
Pha	ase	Year	Fund Type	Federal Amount	Minimum Local Match	Other Amount	Total Amount			
Construction	า	2018	STP-Urban	\$530,000	\$60,661	\$0	\$590,661			
			FY 18-21 Totals	\$530,000	\$60,661	\$0	\$590,661			
		Estimated Project Cost (YOE\$) \$530,000 \$60,661				\$0	\$590,661			

LEAD	AGENCY	ODO.	Т				
PROJEC	CT NAME	REGIO	ONWIDE ITS IMPROVEMENTS A	AND UPGRADES			
Proje	ect IDs		Projec	t Description			Project Type
ODOT KEY	20474	Install	new or upgraded variable mess	age signs (VMS	); travel-time si	gns;	Transportation
MTIP ID	71002		k/communication technology; nctionality at various locations		igent transporta	ation system	System Management
RTP ID							Operations
Pł	nase	Year	Fund Type	Federal Amount	Minimum Local Match	Other Amount	Total Amount
Preliminary	engineering	2018	STBG - STATE	\$156,669	\$17,931	\$0	\$174,600
Constructio	n	2020	STBG - STATE	\$1,410,017	\$161,383	\$0	\$1,571,400
	FY 18-21 Totals			\$1,566,686	\$179,314	\$0	\$1,746,000
		E	stimated Project Cost (YOE\$)	\$1,566,686	\$179,314	\$0	\$1,746,000

LEAD A	AGENCY	ODO.	Т						
PROJEC	T NAME	ROAD	ROAD SAFETY AUDIT IMPLEMENTATION						
Proje	ect IDs		Projec	t Description			Project Type		
ODOT KEY	20414	Addres	ss unanticipated safety improve	ements as identi	ified		Roadway and		
MTIP ID	70970						bridge		
RTP ID									
Ph	lase	Year	Fund Type	Federal Amount	Minimum Local Match	Other Amount	Total Amount		
Other		2019	HSIP (100%)	\$3,034,244	\$0	\$0	\$3,034,244		
			FY 18-21 Totals	\$3,034,244	\$0	\$0	\$3,034,244		
		E	stimated Project Cost (YOE\$)	\$3,034,244	\$0	\$0	\$3,034,244		



LEAD A	AGENCY	ODO <sup>-</sup>	ODOT						
PROJEC	CT NAME	RUMBLE STRIPS (ODOT)							
Proje	ect IDs		Projec	t Description			Project Type		
ODOT KEY	DOT KEY     20341     Install centerline rumble strips and i       43; US-26; OR-8; I-205; I-405; OR-99I				•		Roadway and		
MTIP ID	70955		26; OR-8; I-205; I-405; OR-99E; ; HWY-173 (Timberline); OR-21	,		13; UR-211;	bridge		
RTP ID									
Ph	lase	Year	Fund Type	Federal Amount	Minimum Local Match	Other Amount	Total Amount		
Preliminary	engineering	2018	HSIP (100%)	\$150,600	\$0	\$0	\$150,600		
Constructio	n	2019	HSIP (100%)	\$950,854	\$0	\$0	\$950,854		
FY 18-21 Totals			\$1,101,454	\$0	\$0	\$1,101,454			
	Estimated Project Cost (YOE\$)			\$1,101,454	\$0	\$0	\$1,101,454		

LEAD	AGENCY	ODOT	-						
PROJEC	CT NAME	RUMBLE STRIPS AND CONFLICT MARKINGS (COP/WASH CO)							
Proje	ect IDs		Projec	t Description			Project Type		
ODOT KEY	20340	Install c	enterline rumble strips; green	conflict markin	gs and/or profil	e edge line	Roadway and		
MTIP ID	70954	paveme	nt markings at various locatior	is in Portland.			bridge		
RTP ID		-							
Pł	nase	Year	Fund Type	Federal Amount	Minimum Local Match	Other Amount	Total Amount		
Preliminary	engineering	2018	HSIP (100%)	\$52,658	\$0	\$4,442	\$57,100		
Constructio	n	2019	HSIP (100%)	\$587,903	\$0	\$49,598	\$637,501		
	FY 18-21 Totals			\$640,561	\$0	\$54,040	\$694,601		
Estimated Project Cost (YOE			stimated Project Cost (YOE\$)	\$640,561	\$0	\$54,040	\$694,601		

LEAD AGENCY		ODO.	Т							
PROJEC	CT NAME	RURAL INTERSECTION AND CURVE WARNING (CLACKAMAS)								
Proje	ect IDs		Projec	t Description			Project Type			
ODOT KEY	20398		and or update advance warning		•		Roadway and			
MTIP ID	70964	-	nd safety treatments at various rves throughout Clackamas Cou		ons; roadway d	epartures	bridge			
RTP ID			-							
Pł	nase	Year	Fund Type	Federal	Minimum	Other	Total Amount			
				Amount	Local Match	Amount				
Preliminary	engineering	2018	HSIP (100%)	\$256,833	\$0	\$21,667	\$278,500			
Other		2018	HSIP (100%)	\$2,674	\$0	\$226	\$2,900			
Constructio	n	2019	HSIP (100%)	\$1,372,943	\$0	\$115,826	\$1,488,769			
			FY 18-21 Totals	\$1,632,450	\$0	\$137,719	\$1,770,169			
		E	stimated Project Cost (YOE\$)	\$1,632,450	\$0	\$137,719	\$1,770,169			



LEAD	AGENCY	ODOT	ODOT							
PROJEC	CT NAME	RURA	RURAL INTERSECTION AND CURVE WARNING (ODOT)							
Proje	ect IDs		Projec	t Description			Project Type			
ODOT KEY 20400 Install and or update advance war				g signs; intersec	tion signs; and	other street	Roadway and			
MTIP ID	70966	0	d safety treatments at various ves throughout Region 1.	rural intersection	rural intersections; roadway departures bridg					
RTP ID										
Pł	nase	Year	Fund Type	Federal	Minimum	Other	Total Amount			
				Amount	Local Match	Amount				
Preliminary	engineering	2018	HSIP (100%)	\$83,300	\$0	\$0	\$83,300			
Constructio	'n	2019	HSIP (100%)	\$551,585	\$0	\$0	\$551,585			
			FY 18-21 Totals	\$634,885	\$0	\$0	\$634,885			
		Es	stimated Project Cost (YOE\$)	\$634,885	\$0	\$0	\$634,885			

LEAD	AGENCY	ODOT	ODOT							
PROJEC	CT NAME	RURAI	RURAL INTERSECTION AND CURVE WARNING (WASHINGTON)							
Proje	ect IDs		Project	t Description			Project Type			
ODOT KEY							Roadway and			
MTIP ID	70965	-	d safety treatments at various ves throughout Washington Co	bridge						
RTP ID										
Pł	nase	Year	Fund Type	Federal Amount	Minimum Local Match	Other Amount	Total Amount			
Preliminary	engineering	2018	HSIP (100%)	\$31,355	\$0	\$2,645	\$34,000			
Constructio	n	2019	HSIP (100%)	\$113,105	\$0	\$9,542	\$122,647			
FY 18-21 Totals			\$144,460	\$0	\$12,187	\$156,647				
		Es	stimated Project Cost (YOE\$)	\$144,460	\$0	\$12,187	\$156,647			

LEAD	AGENCY	ODO	ODOT							
PROJEC	CT NAME	SE 242nd/Hogan: NE Burnside - E. Powell (Gresham)								
Proje	ect IDs		Projec	t Description			Project Type			
ODOT KEY	19120	Operat	ional improvements signal upg	rades bicycle ar	nd pedestrian ir	mprovements	Roadway and			
MTIP ID	70799						bridge			
RTP ID										
Pł	nase	Year	Fund Type	Federal	Minimum	Other	Total Amount			
				Amount	Local Match	Amount				
Purchase rig	ght of way	2018	State STP (L240)	\$325,000	\$37,198	\$287,802	\$650,000			
Constructio	n	2019	State STP (L240)	\$1,025,001	\$117,316	\$1,407,683	\$2,550,000			
FY 18-21			FY 18-21 Totals	\$1,350,001	\$154,514	\$1,695,485	\$3,200,000			
			Prior Years' Totals	\$150,000	\$17,168	\$132,832	\$300,000			
		E	stimated Project Cost (YOE\$)	\$1,500,001	\$171,682	\$1,828,317	\$3,500,000			

🛱 Metro

LEAD AGENCY		ODOT							
T NAME	SEVE	SEVENTIES NEIGHBORHOOD GREENWAY							
ect IDs		Projec	t Description			Project Type			
20333	Traffic	calming and way-finding eleme	ents on local stre	eets; some pav	ing; crossing	Active			
70948					address a gap	Transportation			
ase	Year	Fund Type	Federal	Minimum	Other	Total Amount			
			Amount	Local Match	Amount				
ght of way	2019	STBG - STATE	\$39,915	\$4,568	\$55,517	\$100,000			
engineering	2019	STBG - STATE	\$393,907	\$45,084	\$547,884	\$986,875			
n	2020	STBG - STATE	\$1,566,179	\$179,256	\$2,178,396	\$3,923,831			
FY 18-21 To			\$2,000,001	\$228,908	\$2,781,797	\$5,010,706			
	E	stimated Project Cost (YOE\$)	\$2,000,001	\$228,908	\$2,781,797	\$5,010,706			
	T NAME act IDs 20333 70948 ase ht of way engineering	T NAMESEVEndact IDsTraffic20333Traffic70948improvin northaseYearht of way2019engineering2019n2020	T NAMESEVENTIES NEIGHBORHOOD GREENact IDsProject20333Traffic calming and way-finding element70948improvements; and multi-use path thr in north-south bicycle and pedestrianaseYearFund Typeht of way2019STBG - STATEengineering2019STBG - STATE	T NAMESEVENTIES NEIGHBORHOOD GREENWAYact IDsProject Description20333Traffic calming and way-finding elements on local street70948improvements; and multi-use path through Rose Cityin north-south bicycle and pedestrian facilities near 82aseYearYearFund TypeFederal Amountht of way2019STBG - STATE\$39,915engineering2019STBG - STATE\$1,566,179FY 18-21 Totals\$2,000,001	T NAMESEVENTIES NEIGHBORHOOD GREENWAY Project Description20333Traffic calming and way-finding elements on local streets; some pave improvements; and multi-use path through Rose City Golf Course to in north-south bicycle and pedestrian facilities near 82nd avenue.70948Improvements; and multi-use path through Rose City Golf Course to in north-south bicycle and pedestrian facilities near 82nd avenue.aseYearFund TypeFederal AmountMinimum Local Matchht of way2019STBG - STATE\$39,915\$4,568engineering2019STBG - STATE\$393,907\$45,084n2020STBG - STATE\$1,566,179\$179,256FY 18-21 Totals\$2,000,001\$228,908	T NAMESEVENTIES NEIGHBORHOOD GREENWAY20333Traffic calming and way-finding elements on local streets; some paving; crossing improvements; and multi-use path through Rose City Golf Course to address a gap in north-south bicycle and pedestrian facilities near 82nd avenue.70948YearFund TypeFederal AmountMinimum Local MatchOther AmountaseYearFund TypeFederal AmountMinimum Local MatchOther Amountht of way2019STBG - STATE\$39,915\$4,568\$55,517engineering2019STBG - STATE\$393,907\$45,084\$547,884h2020STBG - STATE\$1,566,179\$179,256\$2,178,396FY 18-21 Totals\$2,000,001\$228,908\$2,781,797			

LEAD /	LEAD AGENCY		ODOT							
PROJEC	CT NAME	STAR	STARK STREET MULTIMODAL CONNECTIONS							
Proje	Project IDs Proje						Project Type			
ODOT KEY	20330		he existing east-west gap in bio	•	•	•	Active			
MTIP ID	70946		ks and bike lanes on the north between SW 257th Ave and S T	-	f the south side	of SE Stark	Transportation			
RTP ID										
Ph	nase	Year	Fund Type	Federal	Minimum	Other	Total Amount			
				Amount	Local Match	Amount				
Purchase rig	ght of way	2019	STBG - STATE	\$306,669	\$35,100	\$58,232	\$400,001			
Preliminary	engineering	2019	STBG - STATE	\$328,582	\$37,608	\$62,393	\$428,583			
Constructio	n	2020	STBG - STATE	\$2,519,127	\$288,325	\$478,343	\$3,285,795			
FY 18-21 Totals				\$3,154,378	\$361,033	\$598,968	\$4,114,379			
		E	stimated Project Cost (YOE\$)	\$3,154,378	\$361,033	\$598,968	\$4,114,379			

LEAD	AGENCY	ODO	Т						
PROJEC	CT NAME	SW F	SW FARMINGTON RD AT 170TH AVE						
Proje	ect IDs		Projec	t Description			Project Type		
ODOT KEY	20388	Full sig	nal rebuild with reflective back	plates and illum	nination. Other	work includes	Roadway and		
MTIP ID	70961		a zone protection for east-wes / corners; channelized right tur		approaches; raised corner islands in NE lanes: ADA upgrades: and restripe				
RTP ID		crosswa	alks.						
Pł	nase	Year	Fund Type	Federal	Minimum	Other	Total Amount		
				Amount	Local Match	Amount			
Purchase rig	ght of way	2019	HSIP (100%)	\$16,600	\$0	\$1,400	\$18,000		
Preliminary	engineering	2019	HSIP (100%)	\$353,387	\$0	\$29,813	\$383,200		
Constructio	Construction 2021 HSIP (100%)			\$1,038,674	\$0	\$87,626	\$1,126,300		
FY 18-21 Totals				\$1,408,661	\$0	\$118,839	\$1,527,500		
	Estimated Project Cost (YOE\$)				\$0	\$118,839	\$1,527,500		

🛱 Metro

LEAD	LEAD AGENCY		Г							
PROJE	CT NAME	SW M	SW Moody Ave and Bond Ave Corridor Improvements							
Proj	ect IDs		Projec	t Description			Project Type			
ODOT KEY	21092	Constru	uct approximately three tenths	of a mile of SW	Bond and inst	tall new traffic	Roadway and			
MTIP ID	71028	signals	on SW Curry Street				bridge			
RTP ID										
PI	nase	Year	Fund Type	Federal	Minimum	Other	Total Amount			
				Amount	Local Match	Amount				
Constructio	n	2018	OTHER	\$0	\$0	\$8,270,900	\$8,270,900			
Constructio	n	2018	IOF (S600)	\$0	\$0	\$1,000,000	\$1,000,000			
	FY 18-21			\$0	\$0	\$9,270,900	\$9,270,900			
			Prior Years' Totals	\$0	\$0	\$1,000,000	\$1,000,000			
		E	Estimated Project Cost (YOE\$) \$0 \$0 \$10,270,900				\$10,270,900			

LEAD A	AGENCY	ODO	Т							
PROJEC	CT NAME	SW N	SW MULTNOMAH BLVD OVER I-5							
Proje	ect IDs		Projec	t Description			Project Type			
ODOT KEY	20484		structural overlay on the deck		air leaking joint	s; and retrofit	Roadway and			
MTIP ID	70976	the brid	dge rails to meet safety standar	ds.			bridge			
RTP ID										
Ph	lase	Year	Fund Type	Federal Amount	Minimum Local Match	Other Amount	Total Amount			
Constructio	n	2019	NHPP (Z001)	\$1,218,533	\$139,467	\$0	\$1,358,000			
			FY 18-21 Totals	\$1,218,533	\$139,467	\$0	\$1,358,000			
			Prior Years' Totals	\$191,125	\$21,875	\$0	\$213,000			
		E	stimated Project Cost (YOE\$)	\$1,409,658	\$161,342	\$0	\$1,571,000			

LEAD A	AGENCY	ODO.	Т						
PROJEC	CT NAME	SYSTEMIC SIGNAL AND ILLUMINATION (PORTLAND)							
Proje	ect IDs		Projec	t Description			Project Type		
ODOT KEY	20334		ation; intersection work; bike a	•	•		Roadway and		
MTIP ID	70949		es; signal work; signs; warnings afety improvements.	; striping; media	ans; utility reloc	ation; and	bridge		
RTP ID									
Ph	nase	Year	Fund Type	Federal	Minimum	Other	Total Amount		
				Amount	Local Match	Amount			
Purchase rig	ght of way	2018	HSIP (100%)	\$129,569	\$0	\$10,931	\$140,500		
Preliminary	engineering	2018	HSIP (100%)	\$563,649	\$0	\$47,551	\$611,200		
Other		2018	HSIP (100%)	\$16,692	\$0	\$1,408	\$18,100		
Constructio	Construction 2019 HSIP (100%)		\$1,909,557	\$0	\$161,097	\$2,070,654			
			FY 18-21 Totals	\$2,619,467	\$0	\$220,987	\$2,840,454		
		E	stimated Project Cost (YOE\$)	\$2,619,467	\$0	\$220,987	\$2,840,454		



LEAD	AGENCY	OD0	Т	ODOT						
PROJEC	CT NAME	SYSTE	SYSTEMIC SIGNALS AND ILLUMINATION (BEAVERTON)							
Proje	ect IDs		Projec	t Description			Project Type			
ODOT KEY							Roadway and			
MTIP ID	70956	-	vike and pedestrian improveme gs; striping; medians; utility relo				bridge			
RTP ID										
Pł	nase	Year	Fund Type	Federal	Minimum	Other	Total Amount			
				Amount	Local Match	Amount				
Purchase rig	ght of way	2018	HSIP (100%)	\$32,277	\$0	\$2,723	\$35,000			
Preliminary	engineering	2018	HSIP (100%)	\$263,657	\$0	\$22,243	\$285,900			
Constructio	n	2020	HSIP (100%)	\$1,614,496	\$0	\$136,204	\$1,750,700			
			FY 18-21 Totals	\$1,910,430	\$0	\$161,170	\$2,071,600			
		E	stimated Project Cost (YOE\$)	\$1,910,430	\$0	\$161,170	\$2,071,600			

LEAD /	AGENCY	ODO.	Т					
PROJEC	CT NAME	SYSTEMIC SIGNALS AND ILLUMINATION (CLACKAMAS)						
Proje	ect IDs		Projec	t Description			Project Type	
ODOT KEY	20336	-	projects at various locations. W	•			Roadway and	
MTIP ID	70951	-	ike and pedestrian improveme gs; striping; medians; utility relo				bridge	
RTP ID								
Ph	nase	Year	Fund Type	Federal	Minimum	Other	Total Amount	
				Amount	Local Match	Amount		
Purchase rig	ght of way	2018	HSIP (100%)	\$17,983	\$0	\$1,517	\$19,500	
Preliminary	engineering	2018	HSIP (100%)	\$161,938	\$0	\$13,662	\$175,600	
Other		2018	HSIP (100%)	\$2,674	\$0	\$226	\$2,900	
Construction 2020 HSIP (100%)			HSIP (100%)	\$830,810	\$0	\$70,090	\$900,900	
FY 18-21 Totals				\$1,013,405	\$0	\$85,495	\$1,098,900	
	Estimated Project Cost (YOE\$)				\$0	\$85,495	\$1,098,900	



LEAD A	AGENCY	ODO	Т							
PROJEC	T NAME	US26	US26 (Powell Blvd): SE 122nd Ave - 136th Ave							
Proje	ect IDs		Projec	ct Description			Project Type			
ODOT KEY	19690	Constr	uct sidewalks storm water faci	lity buffered or s	separated bike	lane center	Active			
MTIP ID	70847		ne/median and 2x11-foot trave gimprovements are included.	l lanes. Mid-blo	ck pedestrian o	crossings and	Transportation			
RTP ID										
Ph	lase	Year	Fund Type	Federal Amount	Minimum Local Match	Other Amount	Total Amount			
Other		2018	Gen Bond Funds - State	\$0	\$0	\$338,000	\$338,000			
Construction	n	2019	ACP0 - Advance CN	\$3,768,660	\$431,340	\$0	\$4,200,000			
Construction	n	2019	STP-Urban	\$3,000,000	\$343,363	\$0	\$3,343,363			
Construction	n	2019	Gen Bond Funds - State	\$0	\$0	\$8,118,637	\$8,118,637			
			FY 18-21 Totals	\$6,768,660	\$774,703	\$8,456,637	\$16,000,000			
			Prior Years' Totals	\$3,717,840	\$82,160	\$5,200,000	\$9,000,000			
		E	stimated Project Cost (YOE\$)	\$10,486,500	\$856,863	\$13,656,637	\$25,000,000			

LEAD AGENCY		ODOT							
PROJEC	T NAME	US26 (Powell Blvd): SE 99th - East City Limits							
Proje	ect IDs		Projec	t Description			Project Type		
ODOT KEY	21178		26 (Powell Blvd) in SE Portland			•	Roadway and		
MTIP ID	71033		r turn lane) with sidewalks and Add enhanced pedestrian and		anes or other e	enhanced bike	bridge		
RTP ID			·	-					
Ph	ase	Year	Fund Type	Federal	Minimum	Other	Total Amount		
				Amount	Local Match	Amount			
Preliminary	engineering	2018	STATE-GEN	\$0	\$0	\$13,000,000	\$13,000,000		
Purchase rig	ght of way	2020	STATE-GEN	\$0	\$0	\$27,200,000	\$27,200,000		
Other		2021	STATE-GEN	\$0	\$0	\$3,000,000	\$3,000,000		
FY 18-21 Totals				\$0	\$0	\$43,200,000	\$43,200,000		
		E	stimated Project Cost (YOE\$)	\$0	\$0	\$43,200,000	\$43,200,000		

LEAD /	AGENCY	ODO	Т						
PROJEC	CT NAME	US26	US26 RAMP IMPROVEMENTS						
Proje	ect IDs		Projec	t Description			Project Type		
ODOT KEY	20301	-	t provides funds for ramp pavin	IS26	Roadway and				
MTIP ID	70942	paveme	ent preservation projects.				bridge		
RTP ID									
Ph	lase	Year	Fund Type	Federal	Minimum	Other	Total Amount		
				Amount	Local Match	Amount			
Other		2019	NHPP (Z001)	\$897,300	\$102,700	\$0	\$1,000,000		
			FY 18-21 Totals	\$897,300	\$102,700	\$0	\$1,000,000		
		E	stimated Project Cost (YOE\$)	\$897,300	\$102,700	\$0	\$1,000,000		



LEAD /	AGENCY	ODO	Т						
PROJEC	CT NAME	US26: OR217 - CORNELL RD							
Proje	ect IDs		Projec	t Description			Project Type		
ODOT KEY	20300		e mainline of roadway to impro	Roadway and					
MTIP ID	70941	life.					bridge		
RTP ID									
Ph	nase	Year	Fund Type	Federal	Minimum	Other	Total Amount		
				Amount	Local Match	Amount			
Preliminary	engineering	2019	ACP0 - Advance CN	\$493,202	\$56,449	\$0	\$549,651		
Preliminary	engineering	2019	NHPP (Z001)	\$216,641	\$24,796	\$0	\$241,437		
Constructio	n	2021	NHPP (Z001)	\$4,332,804	\$495,909	\$0	\$4,828,713		
Constructio	n	2021	ACP0 - Advance CN	\$399,490	\$45,723	\$0	\$445,213		
FY 18-21 Totals				\$5,442,137	\$622,877	\$0	\$6,065,014		
		E	stimated Project Cost (YOE\$)	\$5,442,137	\$622,877	\$0	\$6,065,014		

LEAD /	AGENCY	OD0	Г				
PROJEC	CT NAME	US26:	SE 282nd Ave (Boring Rd) Oxi	ng			
Proje	ect IDs		Projec	t Description			Project Type
ODOT KEY					•	-	Roadway and
MTIP ID	70817		e the clearance on US26 under no. 09381) and perform joint a				bridge
RTP ID							
Ph	nase	Year	Fund Type	Federal	Minimum	Other	Total Amount
				Amount	Local Match	Amount	
Other		2018	STBG - STATE	\$44,865	\$5,135	\$0	\$50,000
Constructio	n	2018	State STP (M240)	\$4,176,932	\$478,069	\$0	\$4,655,001
FY 18-21 Totals				\$4,221,797	\$483,204	\$0	\$4,705,001
Prior Years' Totals				\$1,528,102	\$174,899	\$0	\$1,703,001
Estimated Project Cost (YOE\$)				\$5,749,899	\$658,103	\$0	\$6,408,002

LEAD /	AGENCY	ODO	Т					
PROJEC	CT NAME	US26: SYLVAN - OR217						
Proje	ect IDs		Projec	t Description			Project Type	
ODOT KEY	20299	On US	26 near Beaverton from Sylvan	IC) west to	Roadway and			
MTIP ID	70940		rehab/repave mainline of road service life. (HB2017 awarded		•		bridge	
RTP ID				-	-	-		
Ph	nase	Year	Fund Type	Federal	Minimum	Other	Total Amount	
				Amount	Local Match	Amount		
Preliminary	engineering	2018	NHPP (Z001)	\$135,108	\$15,464	\$0	\$150,572	
Preliminary	engineering	2018	ACP0 - Advance CN	\$308,028	\$35,255	\$0	\$343,283	
Constructio	n	2020	NHPP (Z001)	\$2,702,165	\$309,275	\$0	\$3,011,440	
Constructio	n	2020	ACP0 - Advance CN	\$252,078	\$28,851	\$0	\$280,929	
FY 18-21 Totals				\$3,397,379	\$388,845	\$0	\$3,786,224	
		E	stimated Project Cost (YOE\$)	\$3,397,379	\$388,845	\$0	\$3,786,224	



LEAD AGENCY		OD01	Г							
PROJEC	CT NAME	US30	US30 AT BRIDGE AVE RAMPS							
Proje	ect IDs		Projec	t Description			Project Type			
ODOT KEY	20522	Design	for tree hazard removal and pi	nned mesh inst	allation.		Roadway and			
MTIP ID	70983				bridge					
RTP ID										
Ph	nase	Year	Fund Type	Federal Amount	Minimum Local Match	Other Amount	Total Amount			
Preliminary	engineering	2018	STBG - STATE	\$589,978	\$67,526	\$0	\$657,504			
FY 18-21 Totals				\$589,978	\$67,526	\$0	\$657,504			
<u> </u>				4		4.0				
		E	stimated Project Cost (YOE\$)	\$589,978	\$67,526	\$0	\$657,504			

LEAD	AGENCY	OD0	Т						
PROJEC	CT NAME	US-30 AT NW NICOLAI ST							
Proje	ect IDs		Projec	t Description			Project Type		
ODOT KEY				ue warning syst	em; dilemma zo	one	Roadway and		
MTIP ID	70963		ion; and additional through hea reflective back plates; and repla			•	bridge		
RTP ID		degree	right signs						
Pł	nase	Year	Fund Type	Federal	Minimum	Other	Total Amount		
				Amount	Local Match	Amount			
Preliminary	engineering	2019	HSIP (100%)	\$235,200	\$0	\$0	\$235,200		
Constructio	n	2021	HSIP (100%)	\$691,300	\$0	\$0	\$691,300		
FY 18-21 Totals			\$926,500	\$0	\$0	\$926,500			
	Estimated Project Cost (YOE\$)				\$0	\$0	\$926,500		

LEAD	AGENCY	OD0	Г							
PROJEC	CT NAME	US30:	US30: KITTRIDGE - ST JOHNS							
Proje	ect IDs		Projec	t Description			Project Type			
ODOT KEY	20208	-	e roadway; upgrade ADA ramps	Roadway and						
MTIP ID	70938	manage	ement; and address drainage as	s needed. Pave	Bridge Avenue.		bridge			
RTP ID										
Pł	nase	Year	Fund Type	Federal	Minimum	Other	Total Amount			
				Amount	Local Match	Amount				
Purchase rig	ght of way	2018	NHPP (Z001)	\$160,721	\$18,395	\$0	\$179,116			
Other		2018	STBG - STATE	\$62,811	\$7,189	\$0	\$70,000			
Constructio	n	2019	NHPP (Z001)	\$5,936,242	\$679,429	\$0	\$6,615,671			
			FY 18-21 Totals	\$6,159,774	\$705,013	\$0	\$6,864,787			
			Prior Years' Totals	\$1,484,060	\$169,857	\$0	\$1,653,917			
Estimated Project Cost (YOE				\$7,643,834	\$874,870	\$0	\$8,518,704			



LEAD A	AGENCY	ODO	Т						
PROJEC	CT NAME	US30BY (LOMBARD) AT FENWICK							
Proje	ect IDs		Projec	t Description			Project Type		
ODOT KEY	20415	Full sig	nal upgrade; ADA improvemen		Roadway and				
MTIP ID	70971						bridge		
RTP ID									
Ph	lase	Year	Fund Type	Federal	Minimum	Other	Total Amount		
				Amount	Local Match	Amount			
Preliminary	engineering	2018	STBG - STATE	\$264,804	\$30,308	\$0	\$295,112		
Purchase rig	ght of way	2019	STBG - STATE	\$66,966	\$7,665	\$0	\$74,631		
Other		2019	STBG - STATE	\$4,464	\$511	\$0	\$4,975		
Constructio	n	2020	STBG - STATE	\$756,584	\$86,594	\$0	\$843,178		
			FY 18-21 Totals	\$1,092,818	\$125,078	\$0	\$1,217,896		
		E	stimated Project Cost (YOE\$)	\$1,092,818	\$125,078	\$0	\$1,217,896		

LEAD A	AGENCY	OD0	Т						
PROJEC	CT NAME	US30	US30BY (LOMBARD) SAFETY EXTENSION						
Proje	ect IDs		Projec	t Description			Project Type		
ODOT KEY	20413		liet between MP 3.50 and N Wi			• ·	Roadway and		
MTIP ID	70969		uqua; Wabash; Peninsular; and RFB with pedestrian island nea	•	-		bridge		
RTP ID		access	management as needed.						
Ph	nase	Year	Fund Type	Federal	Minimum	Other	Total Amount		
				Amount	Local Match	Amount			
Purchase rig	ght of way	2018	STBG - STATE	\$111,612	\$12,774	\$0	\$124,386		
Purchase rig	ght of way	2018	HSIP (100%)	\$76,000	\$0	\$0	\$76,000		
Other		2019	HSIP (100%)	\$10,000	\$0	\$0	\$10,000		
Other		2019	NHPP (Z001)	\$8,928	\$1,022	\$0	\$9,950		
Constructio	n	2020	NHPP (Z001)	\$4,287,040	\$490,671	\$0	\$4,777,711		
			FY 18-21 Totals	\$4,493,580	\$504,467	\$0	\$4,998,047		
			Prior Years' Totals	\$1,465,305	\$117,191	\$0	\$1,582,496		
		E	stimated Project Cost (YOE\$)	\$5,958,885	\$621,658	\$0	\$6,580,543		



LEAD AGENCY		ODO	ODOT						
PROJEC		WEST	WEST SYSTEMIC SIGNALS AND ILLUMINATION (ODOT)						
Proje	ect IDs		Projec	t Description			Project Type		
ODOT KEY	20376		projects at various locations th				Roadway and		
MTIP ID	70958		ation; intersection work; bike/p vork; signs; warnings; striping; ı		-		bridge		
RTP ID		improv	ements						
Pł	nase	Year	Fund Type	Federal	Minimum	Other	Total Amount		
				Amount	Local Match	Amount			
Purchase rig	ght of way	2018	HSIP (100%)	\$198,400	\$0	\$0	\$198,400		
Preliminary	engineering	2018	HSIP (100%)	\$935,100	\$0	\$0	\$935,100		
Constructio	n	2020	HSIP (100%)	\$3,790,600	\$0	\$0	\$3,790,600		
			FY 18-21 Totals	\$4,924,100	\$0	\$0	\$4,924,100		
		E	stimated Project Cost (YOE\$)	\$4,924,100	\$0	\$0	\$4,924,100		

LEAD	AGENCY	ODOT	-							
PROJEC	CT NAME	WEST	WEST SYSTEMIC SIGNALS AND ILLUMINATION (WASHINGTON)							
Proje	ect IDs		Projec	t Description			Project Type			
ODOT KEY	20375		projects at various locations. W	•			Roadway and			
MTIP ID	70957		ke/pedestrian improvements; medians; utility relocation; ar			ns; warnings;	bridge			
RTP ID				-	-					
Pł	nase	Year	Fund Type	Federal	Minimum	Other	Total Amount			
				Amount	Local Match	Amount				
Purchase rig	ght of way	2018	HSIP (100%)	\$22,225	\$0	\$1,875	\$24,100			
Preliminary	engineering	2018	HSIP (100%)	\$98,675	\$0	\$8,325	\$107,000			
Constructio	n	2020	HSIP (100%)	\$646,554	\$0	\$54,546	\$701,100			
FY 18-21 Totals				\$767,454	\$0	\$64,746	\$832,200			
		Es	stimated Project Cost (YOE\$)	\$767,454	\$0	\$64,746	\$832,200			

🛱 Metro

LEAD AGENCY		Oreg	Oregon City							
PROJEC	T NAME	Mola	Molalla Ave. Beavercreek Rd - Hwy 213							
Proje	ect IDs		Projec	t Description			Project Type			
ODOT KEY	20810		nes along the entire Molalla Av		Roads and Bridges					
MTIP ID	70885		uous ADA compliant sidewalks r de of corridor; transit amenities	•						
RTP ID	10125	furnish	ings							
Ph	lase	Year	Fund Type	Federal Amount	Minimum Local Match	Other Amount	Total Amount			
Preliminary	engineering	2018	TriMet - General Funds	\$0	\$0	\$1,257,466	\$1,257,466			
Preliminary	engineering	2018	Local (Oregon City)	\$0	\$0	\$143,923	\$143,923			
Purchase rig	ght of way	2019	TriMet - General Funds	\$0	\$0	\$467,514	\$467,514			
Purchase rig	ght of way	2019	Local (Oregon City)	\$0	\$0	\$53,509	\$53,509			
Construction	n	2020	Local (Oregon City)	\$0	\$0	\$3,987,315	\$3,987,315			
Construction		2020	TriMet - General Funds	\$0	\$0	\$2,075,652	\$2,075,652			
	FY 18-21 Totals			\$0	\$0	\$7,985,379	\$7,985,379			
	Estimated Project Cost (YOE\$)				\$0	\$7,985,379	\$7,985,379			

LEAD	AGENCY	Oreg	Oregon City						
PROJEC		OR99	OR99W: McDonald - Fischer Rd						
Proje	ect IDs		Projec	t Description			Project Type		
ODOT KEY	21194		n OR99W in and south of Tigard between SW McDonald St and SW Fischer Rd						
MTIP ID	71036		roadway upgrade ADA ramps t ement and address drainage as				bridge		
RTP ID		\$81000	100000 original award)						
Phase		Year	Fund Type	Federal	Minimum	Other	Total Amount		
				Amount	Local Match	Amount			
Preliminary	engineering	2019	ACP0 - Advance CN	\$1,256,220	\$143,780	\$0	\$1,400,000		
Purchase rig	ght of way	2020	ACP0 - Advance CN	\$89,730	\$10,270	\$0	\$100,000		
Construction		2021	ACP0 - Advance CN	\$5,922,180	\$677 <i>,</i> 820	\$0	\$6,600,000		
FY 18-21 Totals			\$7,268,130	\$831,870	\$0	\$8,100,000			
		E	stimated Project Cost (YOE\$)	\$7,268,130	\$831,870	\$0	\$8,100,000		



LEAD AGENCY		Port	Port of Portland						
PROJEC		40 Mi	40 Mile Loop: Blue Lake Park - Sundial Rd						
Proje	ect IDs		Projec	t Description			Project Type		
ODOT KEY	17270		pject would construct a 1.7 mile		0		Trail		
MTIP ID	70007		dale westerly to Marine Drive '3 mile west of 223rd Avenue.	and Blue Lake P	Park. The trail cr	osses Marine			
RTP ID	10408								
Phase		Year	Fund Type	Federal	Minimum	Other	Total Amount		
				Amount	Local Match	Amount			
Purchase rig	ght of way	2018	STP-Urban	\$412,758	\$47,242	\$0	\$460,000		
Constructio	Construction 2019 STP-Urban		\$2,004,083	\$229,376	\$0	\$2,233,459			
			FY 18-21 Totals	\$2,416,841	\$276,618	\$0	\$2,693,459		
			Prior Years' Totals	\$655,580	\$75,034	\$0	\$730,614		
	Estimated Project Cost (YOE\$) \$3,072,421 \$351,652 \$0						\$3,424,073		

LEAD	LEAD AGENCY		Port of Portland						
PROJEC	CT NAME	NE Co	NE Columbia Blvd: Cully Blvd and Alderwood Rd						
Proje	ect IDs		Projec	t Description			Project Type		
ODOT KEY	18837	Interse	ction improvements				Roadway and		
MTIP ID	70778	-					bridge		
RTP ID									
Phase		Year	Fund Type	Federal	Minimum	Other	Total Amount		
				Amount	Local Match	Amount			
Purchase rig	ght of way	2018	State STP (M240)	\$288,204	\$32,986	\$0	\$321,190		
Construction 2018		State STP (M240)	\$2,848,203	\$325,990	\$0	\$3,174,193			
			FY 18-21 Totals	\$3,136,407	\$358,976	\$0	\$3,495,383		
Prior Years' Totals				\$1,402,449	\$160,517	\$0	\$1,562,966		
	Estimated Project Cost (YOE\$)				\$519,493	\$0	\$5,058,349		

LEAD AGENCY		Port	and	Portland						
PROJEC	CT NAME	Brent	twood Darlington Bike/Ped Im	provements						
Proje	Project IDs Project			t Description			Project Type			
ODOT KEY	20812	Conne	ct to parks community gardens	and shopping.	Sidewalks fill ga	ips in the ped	Active			
MTIP ID	70877	networ corrido	k. Greenway provides connecti r	ons between bi	keways in Sprir	ngwater	Transportation			
RTP ID										
Pł	nase	Year	Fund Type	Federal	Minimum	Other	Total Amount			
				Amount	Local Match	Amount				
Preliminary	engineering	2019	TA - URBAN	\$918,500	\$105,126	\$0	\$1,023,626			
Purchase rig	ght of way	2020	TA - URBAN	\$153,025	\$17,514	\$0	\$170,539			
Other		2021	TA - URBAN	\$40,000	\$4,578	\$0	\$44,578			
Constructio	n	2021	TA - URBAN	\$1,088,475	\$124,581	\$3,749,201	\$4,962,257			
			FY 18-21 Totals	\$2,200,000	\$251,799	\$3,749,201	\$6,201,000			
		E	Estimated Project Cost (YOE\$)	\$2,200,000	\$251,799	\$3,749,201	\$6,201,000			



LEAD /	AGENCY	Port	and						
PROJEC	PROJECT NAME		Central Eastside Intersection Improvements						
Proje	ect IDs		Project Description						
ODOT KEY	20809		ve freight access and circulation	Roadway and					
MTIP ID	70887		e Industrial District while levera ys through the district enhancir	bridge					
RTP ID	10302								
Ph	lase	Year	Fund Type	Federal Amount	Minimum Local Match	Other Amount	Total Amount		
Preliminary	engineering	2018	TriMet - General Funds	\$0	\$0	\$563,689	\$563,689		
Preliminary	engineering	2018	Local (COP)	\$0	\$0	\$64,517	\$64,517		
Constructio	n	2020	TriMet - General Funds	\$0	\$0	\$2,032,190	\$2,032,190		
Constructio	n	2020	Local (COP)	\$0	\$0	\$2,742,037	\$2,742,037		
			FY 18-21 Totals	\$0	\$0	\$5,402,433	\$5,402,433		
		E	stimated Project Cost (YOE\$)	\$0	\$0	\$5,402,433	\$5,402,433		

LEAD AGENCY		Portl	Portland						
PROJEC		Conn	Connected Cully						
Proje	ect IDs		Projec	t Description			Project Type		
ODOT KEY	18814	Constr	uct sidewalks and bike connect	ions in the Cully	Neighborhood		Pedestrian		
MTIP ID	70771								
RTP ID									
Pł	nase	Year	Fund Type	Federal	Minimum	Other	Total Amount		
				Amount	Local Match	Amount			
Purchase rig	ght of way	2018	State STP (M240)	\$807,332	\$92,403	\$0	\$899,735		
Constructio	n	2018	State STP (M240)	\$1,980,101	\$226,631	\$0	\$2,206,732		
FY 18-21 Totals				\$2,787,433	\$319,034	\$0	\$3,106,467		
Prior Years' Totals			\$207,191	\$23,714	\$0	\$230,905			
Estimated Project Cost (YOE\$) \$2,994,624 \$342,748					\$342,748	\$0	\$3,337,372		

LEAD	AGENCY	Portla	and						
PROJEC	CT NAME	Down	Downtown I-405 Ped Safety & Operational Improvmnts						
Proje	ect IDs		Projec	t Description			Project Type		
ODOT KEY	18818	Design	esign and construct various operational and roadside improvements				Pedestrian		
MTIP ID	70772								
RTP ID		-							
Pł	nase	Year	Fund Type	Federal	Minimum	Other	Total Amount		
				Amount	Local Match	Amount			
Purchase rig	ght of way	2018	OTHER	\$0	\$0	\$40,000	\$40,000		
Constructio	n	2018	State STP (M240)	\$1,422,221	\$162,780	\$0	\$1,585,001		
FY 18-21 Totals				\$1,422,221	\$162,780	\$40,000	\$1,625,001		
			Prior Years' Totals	\$587,732	\$67,269	\$0	\$655,001		
	Estimated Project Cost (YOE\$)				\$230,049	\$40,000	\$2,280,002		



LEAD	LEAD AGENCY Portland								
PROJEC		East Port	East Portland Access to Employment and Education						
Proje	ect IDs		Projec	t Description			Project Type		
ODOT KEY	19297		t various locations in east Portland build and improve sidewalks crossings bus						
MTIP ID	70675		ps bike facilities and other safety facilities to provide improved access to jobs sinesses and education opportunities						
RTP ID									
Phase		Year	Fund Type	Federal	Minimum	Other	Total Amount		
				Amount	Local Match	Amount			
Purchase rig	ght of way	2018	STP-Urban	\$58,706	\$6,719	\$0	\$65,425		
Construction 2019 STP-U		STP-Urban	\$3,678,715	\$421,045	\$0	\$4,099,760			
FY 18-21 Totals				\$3,737,421	\$427,764	\$0	\$4,165,185		
			Prior Years' Totals	\$1,529,579	\$175,067	\$0	\$1,704,646		
		Estir	nated Project Cost (YOE\$)	\$5,267,000	\$602,831	\$0	\$5,869,831		

LEAD A	AGENCY	Portl	and						
PROJEC	T NAME	East F	East Portland Active Transportation to Transit						
Proje	Project IDs Project D			t Description			Project Type		
ODOT KEY	18021		evate transit bicycling and walking rates in East Portland by developing a Bike						
MTIP ID	70481		keway network that connects to light rail and improving the pedestrian-transit nnection with sidewalk infill and street crossing improvements.						
RTP ID									
Phase		Year	Fund Type	Federal Amount	Minimum Local Match	Other Amount	Total Amount		
Constructio	n	2018	STP-Urban	\$2,612,025	\$298,958	\$0	\$2,910,983		
FY 18-21 Totals \$2,612,025 \$298						\$0	\$2,910,983		
Prior Years' Totals			\$1,400,975	\$160,348	\$163,465	\$1,724,788			
		E	stimated Project Cost (YOE\$)	\$4,013,000	\$459,306	\$163,465	\$4,635,771		

LEAD AGENCY		Portla	Portland						
PROJEC	CT NAME	Foste	Foster Road Streetscape: SE 50th - SE 84th						
Proje	ect IDs		Projec	t Description			Project Type		
ODOT KEY	18022		ortland on Foster Rd between !				Pedestrian		
MTIP ID	70482		o create 1 motor vehicle lane a ourn lane.	nd 1 bike lane li	n each directioi	n with a			
RTP ID	10187								
Ph	nase	Year	Fund Type	Federal	Minimum	Other	Total Amount		
				Amount	Local Match	Amount			
Constructio	n	2018	OTHER	\$0	\$0	\$4,848,421	\$4,848,421		
Constructio	n	2018	STP-Urban	\$2,109,225	\$241,410	\$0	\$2,350,635		
			FY 18-21 Totals	\$2,109,225	\$241,410	\$4,848,421	\$7,199,056		
	Prior Years' Totals				\$137,823	\$312,400	\$1,654,400		
	Estimated Project Cost (YOE\$)				\$379,233	\$5,160,821	\$8,853,456		

🛱 Metro

Current Approved Pro	pject list with Approve	d Amendments
----------------------	-------------------------	--------------

LEAD A	AGENCY	Portl	and							
PROJEC	CT NAME	HSIP	HSIP 2016 Bike/Ped Improvements Portland							
Proje	ect IDs		Projec	t Description			Project Type			
ODOT KEY	19723		land at various locations compl			-	Bike			
MTIP ID	70840	paveme flash be	ent markings and signs Pedestri eacon	an refuge island	d curb extensio	ns and rapid				
RTP ID										
Ph	iase	Year	Fund Type	Federal Amount	Minimum Local Match	Other Amount	Total Amount			
Constructio	n	2018	HSIP	\$917,357	\$77,391	\$0	\$994,748			
	FY 18-21 Totals \$917,357 \$77,391 \$0						\$994,748			
	Prior Years' Totals     \$432,689     \$36,503     \$0						\$469,192			
Estimated Project Cost (YOE\$)     \$1,350,046     \$113,894     \$0						\$1,463,940				

LEAD A	AGENCY	Portl	and							
PROJEC	T NAME	HSIP	HSIP 2016 Signalized Improvements (Portland)							
Proje	ect IDs		Projec	t Description			Project Type			
ODOT KEY	19722	Upgrad	de signal heads to a larger size.	Install reflector	ized backplates	and	Transportation			
MTIP ID	70843	countd	own pedestrian signals. Replace	e illumination w	ith LED fixtures		System Management			
RTP ID							Operations			
Ph	iase	Year	Fund Type	Federal Amount	Minimum Local Match	Other Amount	Total Amount			
Construction	n	2018	HSIP (100%)	\$1,793,739	\$0	\$0	\$1,793,739			
FY 18-21 Totals \$1,793,739 \$0					\$0	\$1,793,739				
			Prior Years' Totals	\$778,423	\$0	\$0	\$778,423			
		E	stimated Project Cost (YOE\$)	\$2,572,162	\$0	\$0	\$2,572,162			

LEAD A	AGENCY	Port	and							
PROJEC	CT NAME	I-205	I-205 at NE Killingsworth St. SB On-Ramp							
Project IDs			Projec	t Description			Project Type			
ODOT KEY	18413	Add a	third ramp meter lane		Roadway and					
MTIP ID	70632						bridge			
RTP ID										
Ph	lase	Year	Fund Type	Federal	Minimum	Other	Total Amount			
				Amount	Local Match	Amount				
Constructio	n	2018	IOF (S600)	\$0	\$0	\$250,000	\$250,000			
FY 18-21 Totals					\$0	\$250,000	\$250,000			
		E	stimated Project Cost (YOE\$)	\$0	\$0	\$250,000	\$250,000			



LEAD A	AGENCY	Portl	and						
PROJEC	CT NAME	Jade and Montavilla Multi-modal Improvements							
Proje	ect IDs		Projec	t Description			Project Type		
ODOT KEY	20814	Constr	uct multi-modal improvements	on key pedestr	ian and bicycle	routes within	Active		
MTIP ID	70884	and co	nnecting to the Jade District and	d Montavilla Ne	ighborhood Ce	nters.	Transportation		
RTP ID									
Ph	lase	Year	Fund Type	Federal Amount	Minimum Local Match	Other Amount	Total Amount		
Preliminary	engineering	2019	STBG-URBAN	\$1,158,450	\$132,590	\$1,025,859	\$2,316,899		
Purchase rig	ght of way	2020	TA - URBAN	\$193,075	\$22,098	\$170,977	\$386,150		
Other		2021	STBG-URBAN	\$80,000	\$9,156	\$70,845	\$160,001		
Constructio	n	2021	STBG-URBAN	\$1,768,475	\$202,410	\$3,049,065	\$5,019,950		
FY 18-21 Totals				\$3,200,000	\$366,254	\$4,316,746	\$7,883,000		
	Estimated Project Cost (YOE\$) \$3,200,000 \$366,254 \$4,316,746								

LEAD A	LEAD AGENCY		and				
PROJEC	T NAME	Marir	e Dr. Path: NE 112th Ave-NE 1	85th Ave			
Proje	ect IDs		Projec	t Description			Project Type
ODOT KEY	14409		segments of off-street path and	n with signal	Trail		
MTIP ID	70063	crossin	gs				
RTP ID		-					
Ph	lase	Year	Fund Type	Federal Amount	Minimum Local Match	Other Amount	Total Amount
Constructio	n	2018	CMAQ	\$715,653	\$81,910	\$0	\$797,563
			FY 18-21 Totals	\$715,653	\$81,910	\$0	\$797,563
			Prior Years' Totals	\$250,347	\$28,653	\$0	\$279,000
		E	stimated Project Cost (YOE\$)	\$966,000	\$110,563	\$0	\$1,076,563

LEAD A	AGENCY	Portl	and							
PROJEC		N. Go	N. Going to the Island Freight Project							
Proje	ect IDs		Projec	t Description			Project Type			
ODOT KEY	19303	The pr	oject will improve the safety an	d efficiency of t	he N Going Stre	eet corridor	Transportation			
MTIP ID RTP ID	70694	by impl	ementing several intelligent tra	insportation sys	stem (ITS) treati	ments.	System Management Operations			
	ase	Year	Fund Type	Federal	Minimum	Other	Total Amount			
		rear	i unu rype	Amount	Local Match	Amount	Total / intodalit			
Construction	n	2018	STP-Urban	\$400,000	\$45,782	\$0	\$445,782			
FY 18-21 Totals \$400,000 \$45,782 \$0						\$0	\$445,782			
			Prior Years' Totals	\$100,000	\$11,446	\$0	\$111,446			
		E	stimated Project Cost (YOE\$)	\$500,000	\$57,228	\$0	\$557,228			

🛱 Metro

LEAD	AGENCY	Portl	Portland							
PROJEC	CT NAME	N/NE	Columbia Blvd Traffic/Transit	Signal Upgrade						
Proje	ect IDs		Projec	t Description			Project Type			
ODOT KEY	18308	Constr	uct upgrade to traffic signal har	dware commu	nications and sig	gnal timing	Transportation			
MTIP ID	70646	+					System			
	70040	-					Management			
RTP ID							Operations			
Pł	nase	Year	Fund Type	Federal	Minimum	Other	Total Amount			
				Amount	Local Match	Amount				
Preliminary	engineering	2018	STP-Urban	\$188,433	\$21,567	\$0	\$210,000			
Constructio	n	2018	STP-Urban	\$844,269	\$96,630	\$0	\$940,899			
FY 18-21 Totals \$1,032,702 \$118,197					\$0	\$1,150,899				
Prior Years' Totals				\$67,298	\$7,703	\$0	\$75,001			
Estimated Project Cost (YOE\$)     \$1,100,000     \$125,900     \$0						\$0	\$1,225,900			

LEAD /	AGENCY	Portl	and				
PROJEC	CT NAME	NE 72	nd Ave: NE Killingsworth - NE S	andy Blvd			
Proje	ect IDs		Project	Description			Project Type
ODOT KEY	20817	Develo	p a combined pedestrian and b	e and provide	Active		
MTIP ID	70879	safe rou commu	ute for neighborhoods and area Inities.	schools with co	oncentrations o	of equity	Transportation
RTP ID							
Ph	nase	Year	Fund Type	Federal Amount	Minimum Local Match	Other Amount	Total Amount
Preliminary	engineering	2019	Local (COP)	\$0	\$0	\$884,446	\$884,446
Preliminary	engineering	2019	TriMet - General Funds	\$0	\$0	\$884,446	\$884,446
Purchase rig	ght of way	2020	TriMet - General Funds	\$0	\$0	\$294,815	\$294,815
Purchase rig	ght of way	2020	Local (COP)	\$0	\$0	\$294,815	\$294,815
Other		2021	TriMet - General Funds	\$0	\$0	\$50,000	\$50,000
Other		2021	Local (COP)	\$0	\$0	\$50,000	\$50,000
Constructio	n	2021	TriMet - General Funds	\$0	\$0	\$970,739	\$970,739
Construction 2021			Local (COP)	\$0	\$0	\$2,567,045	\$2,567,045
FY 18-21 Totals				\$0	\$0	\$5,996,306	\$5,996,306
		E	stimated Project Cost (YOE\$)	\$0	\$0	\$5,996,306	\$5,996,306



LEAD	AGENCY	Portla	nd							
PROJEC	CT NAME	NE Col	NE Columbia Blvd at MLK Jr. Blvd							
Proje	ect IDs		Projec	t Description			Project Type			
ODOT KEY	13502		n Portland at the NE Columbia	-	• • •		Roadway and			
MTIP ID	70110		tion construct right turn lane s aincluding additional sidewalk		• •	• •	bridge			
RTP ID		mobility								
Pł	nase	Year	Fund Type	Federal	Minimum	Other	Total Amount			
				Amount	Local Match	Amount				
Constructio	n	2018	OTHER - LOCAL	\$0	\$0	\$300,000	\$300,000			
Constructio	n	2018	STP-Urban	\$821,344	\$94,006	\$0	\$915,350			
Constructio	n	2018	State STP (M240)	\$179,460	\$20,540	\$0	\$200,000			
			FY 18-21 Totals	\$1,000,804	\$114,546	\$300,000	\$1,415,350			
			Prior Years' Totals	\$1,937,874	\$221,799	\$0	\$2,159,673			
		Es	timated Project Cost (YOE\$)	\$2,938,678	\$336,345	\$300,000	\$3,575,023			

LEAD	AGENCY	Portl	and						
PROJEC	CT NAME	NE Halsey Street Bike/Ped/Transit Improvements							
Proje	ect IDs		Projec	t Description			Project Type		
ODOT KEY	20813	-	improvements intersection red	• ·	•	-	Roads and Bridges		
MTIP ID	70880		r crossings on NE Halsey betwee ath from the 82nd Ave. MAX st		id bikeway fror	n 65th to			
RTP ID									
Pł	nase	Year	Fund Type	Federal	Minimum	Other	Total Amount		
				Amount	Local Match	Amount			
Preliminary	engineering	2019	STBG-URBAN	\$883,920	\$101,169	\$0	\$985,089		
Purchase rig	ght of way	2020	TA - URBAN	\$147,320	\$16,861	\$0	\$164,181		
Other		2021	STBG-URBAN	\$46,400	\$5,311	\$0	\$51,711		
Constructio	n	2021	STBG-URBAN	\$1,071,762	\$122,668	\$2,485,309	\$3,679,739		
Constructio	n	2021	TA - URBAN	\$250,598	\$28,682	\$0	\$279,280		
			FY 18-21 Totals	\$2,400,000	\$274,691	\$2,485,309	\$5,160,000		
		E	stimated Project Cost (YOE\$)	\$2,400,000	\$274,691	\$2,485,309	\$5,160,000		



LEAD A	AGENCY	Portl	and							
PROJEC		North	North Rivergate Freight Project							
Proje	ect IDs		Projec	ct Description			Project Type			
ODOT KEY	19300	In Nort	h Portland on North Rivergate	Blvd between N	North Time Oil F	Rd and North	Roadway and			
MTIP ID	70678		d St construct a 2-lane grade s /reconstruct Rivergate/Lomba	•			bridge			
RTP ID	10214	and saf	ety							
Ph	iase	Year	Year Fund Type Federal Minimum Other Amount Local Match Amount							
Purchase rig	ght of way	2018	STP-Urban	\$300,000	\$34,336	\$0	\$334,336			
Other		2018	STP-Urban	\$1,000,000	\$114,454	\$0	\$1,114,454			
Constructio	n	2019	STP-Urban	\$1,922,000	\$219,982	\$0	\$2,141,982			
Constructio	n	2019	TIGER VIII (BTDG)	\$7,329,000	\$1,832,250	\$0	\$9,161,250			
Constructio	n	2019	State STP (M240)	\$987,030	\$112,970	\$0	\$1,100,000			
Construction 2019 LOCAL				\$0	\$0	\$5,413,997	\$5,413,997			
			FY 18-21 Totals	\$11,538,030	\$2,313,992	\$5,413,997	\$19,266,019			
			Prior Years' Totals	\$0	\$0	\$3,000,000	\$3,000,000			
		E	stimated Project Cost (YOE\$)	\$11,538,030	\$2,313,992	\$8,413,997	\$22,266,019			

LEAD /	AGENCY	Portla	and					
PROJEC	CT NAME	OR 99W: SW 26th Ave-SW 19th (Portland)						
Proje	ect IDs		Projec	t Description			Project Type	
ODOT KEY	19298	This pro	oject will build missing gaps in	the sidewalks a	nd bike lanes ar	nd make	Transportation	
MTIP ID	70676	enhance	ements to existing intersection	s along SW Barl	our Boulevard.		System Management	
RTP ID							Operations	
Ph	nase	Year	Fund Type	Federal	Minimum	Other	Total Amount	
				Amount	Local Match	Amount		
Preliminary	engineering	2018	STP-Urban	\$400,000	\$45,782	\$0	\$445,782	
Purchase rig	ght of way	2020	STP-Urban	\$100,000	\$11,445	\$0	\$111,445	
Constructio	n	2021	STP-Urban	\$1,294,000	\$148,104	\$0	\$1,442,104	
FY 18-21 Totals				\$1,794,000	\$205,331	\$0	\$1,999,331	
		E	stimated Project Cost (YOE\$)	\$1,794,000	\$205,331	\$0	\$1,999,331	



LEAD /	AGENCY	Portl	and						
PROJEC		Portla	Portland Central City Safety Project - Phase 2						
Proje	ect IDs		Projec	t Description			Project Type		
ODOT KEY 19299			oject will develop a strategy that		ltimodal safety	projects and	Bike		
MTIP ID	70677	prioriti	zes investments in the Portland	Central City.					
RTP ID	10232	1							
Ph	nase	Year	Fund Type	Federal	Minimum	Other	Total Amount		
				Amount	Local Match	Amount			
Preliminary	engineering	2018	CMAQ	\$648,000	\$74,166	\$0	\$722,166		
Purchase rig	ght of way	2020	CMAQ	\$100,000	\$11,445	\$0	\$111,445		
Constructio	n	2021	CMAQ - URBAN	\$3,900,000	\$446,372	\$0	\$4,346,372		
			FY 18-21 Totals	\$4,648,000	\$531,983	\$0	\$5,179,983		
			Prior Years' Totals	\$852,000	\$97,515	\$0	\$949,515		
		E	stimated Project Cost (YOE\$)	\$5,500,000	\$629,498	\$0	\$6,129,498		

LEAD /	AGENCY	Portl	and							
PROJEC		Red E	Red Electric Trail: SW Bertha - SW Vermont Sec							
Proje	ect IDs		Projec	t Description			Project Type			
ODOT KEY	17268		e east-west route for pedestria	•			Trail			
MTIP ID	70005		railan on-street bike boulevard et sidewalk around SW Bertha		and potentially	a widened				
RTP ID	10354									
Ph	nase	Year	Fund Type	Federal	Minimum	Other	Total Amount			
				Amount	Local Match	Amount				
Constructio	n	2018	CMAQ	\$1,359,410	\$155,591	\$0	\$1,515,001			
Constructio	n	2018	OTHER	\$0	\$0	\$1,361,766	\$1,361,766			
Constructio	n	2018	STP-Urban	\$196,160	\$22 <i>,</i> 451	\$0	\$218,611			
			FY 18-21 Totals	\$1,555,570	\$178,042	\$1,361,766	\$3,095,378			
			Prior Years' Totals	\$576,644	\$65,999	\$268,271	\$910,914			
		E	stimated Project Cost (YOE\$)	\$2,132,214	\$244,041	\$1,630,037	\$4,006,292			

LEAD A	AGENCY	Portl	and				
PROJEC	CT NAME	SE 12	2nd Ave: Johnson Creek Bridge	e Replacement			
Proje	ect IDs		Projec	t Description			Project Type
ODOT KEY19794In SE Portland On SE 122nd Ave at Johnson Creek south of Foster					ith of Foster Rd	emergency	Roadway and
MTIP ID	70851	replace	ment of bridge #51C20				bridge
RTP ID							
Ph	lase	Year	Fund Type	Federal	Minimum	Other	Total Amount
				Amount	Local Match	Amount	
Construction	n	2018	ACP0 - Advance CN	\$2,748,772	\$314,609	\$0	\$3,063,381
FY 18-21 Totals				\$2,748,772	\$314,609	\$0	\$3,063,381
			Prior Years' Totals	\$671,225	\$76,825	\$0	\$748,050
		E	stimated Project Cost (YOE\$)	\$3,419,997	\$391,434	\$0	\$3,811,431



LEAD	AGENCY	Portla	and							
PROJECT NAME		Spring	Springwater Trail Gap: SE Umatilla - SE 13th Ave							
Project IDs			Projec	t Description			Project Type			
ODOT KEY 18416 Construct a 12ft trail following the r						close the	Trail			
MTIP ID	ITIP ID 70639 approximately one half mile gap in the				ise trail					
RTP ID										
Pł	nase	Year	Fund Type	Federal	Minimum	Other	Total Amount			
				Amount	Local Match	Amount				
Constructio	n	2018	OTHER	\$0	\$0	\$164,296	\$164,296			
Constructio	n	2018	НРР	\$256,364	\$29,342	\$0	\$285,706			
Constructio	n	2018	CMAQ	\$847,571	\$97,008	\$0	\$944,579			
			FY 18-21 Totals	\$1,103,935	\$126,350	\$164,296	\$1,394,581			
			Prior Years' Totals	\$387,699	\$56,302	\$0	\$444,001			
		E	stimated Project Cost (YOE\$)	\$1,491,634	\$182,652	\$164,296	\$1,838,582			

LEAD A	AGENCY	Portl	and				
PROJEC	CT NAME	St Joł	Ins Truck Strategy Phase II				
Project IDs			Projec	t Description			Project Type
ODOT KEY	ODOT KEY 18819 Freight mobility - bicycle and pedestrian safety improvements					Roadway and	
MTIP ID	70773						bridge
RTP ID							
Ph	lase	Year	Fund Type	Federal Amount	Minimum Local Match	Other Amount	Total Amount
Constructio	n	2018	State STP (M240)	\$2,190,258	\$250,685	\$0	\$2,440,943
			FY 18-21 Totals	\$2,190,258	\$250,685	\$0	\$2,440,943
			Prior Years' Totals	\$812,098	\$92,949	\$0	\$905,047
		E	stimated Project Cost (YOE\$)	\$3,002,356	\$343,634	\$0	\$3,345,990

LEAD /	AGENCY	PSU							
PROJEC		Porta	Portal Regional Archived Data User Service 2018						
Proje	ect IDs		Projec	t Description			Project Type		
ODOT KEY 21040 Maintain and enhance the Portal arc							Transportation		
MTIP ID	71011	Portal t analysi	o gather data from new sensor s.	s and networks	clean data and	provide	System Management		
RTP ID		,					Operations		
Ph	nase	Year	Fund Type	Federal	Minimum	Other	Total Amount		
				Amount	Local Match	Amount			
Other		2018	STP-Urban	\$200,000	\$22,891	\$0	\$222,891		
FY 18-21 Totals				\$200,000	\$22,891	\$0	\$222,891		
Estimated Project Cost (YOE\$)				\$200,000	\$22,891	\$0	\$222,891		



LEAD AGENCY		Ride (	Ride Connection						
PROJECT NAME		Ride C	Ride Connection-5310 E&D Transit Capital (17-19)						
Proje	ect IDs		Projec	t Description			Project Type		
ODOT KEY 21105 Vehicle purchase contracted service				nobility manage	ment and prev	entative	Transit		
MTIP ID	71026								
RTP ID		-							
Ph	ase	Year	Fund Type	Federal	Minimum	Other	Total Amount		
				Amount	Local Match	Amount			
Other		2018	STBG - STATE	\$3,244,611	\$371,360	\$0	\$3,615,971		
FY 18-21 Totals			\$3,244,611	\$371,360	\$0	\$3,615,971			
		Es	stimated Project Cost (YOE\$)	\$3,244,611	\$371,360	\$0	\$3,615,971		

LEAD	AGENCY	Sherv	vood							
PROJEC		Cedar	Cedar Creek/Tonquin Trail: OR99W - Murdock Rd.							
Proje	ect IDs		Projec	t Description			Project Type			
ODOT KEY	18026		il will provide a major multi-mo				Trail			
MTIP ID 70480 connecting sections of the City currently separated and without adequate pedestrian connections.						luate				
RTP ID										
Pł	nase	Year	Fund Type	Federal	Minimum	Other	Total Amount			
				Amount	Local Match	Amount				
Purchase rig	ght of way	2019	CMAQ	\$500,000	\$57,227	\$0	\$557,227			
Constructio	n	2020	CMAQ	\$3,243,478	\$371,231	\$0	\$3,614,709			
			FY 18-21 Totals	\$3,743,478	\$428,458	\$0	\$4,171,936			
			Prior Years' Totals	\$949,483	\$108,673	\$0	\$1,058,156			
		Es	stimated Project Cost (YOE\$)	\$4,692,961	\$537,131	\$0	\$5,230,092			

LEAD A	AGENCY	SMA	RT							
PROJEC	T NAME	2012	2012 Wilsonville/SMART Employer Program							
Proje	ect IDs		Projec	t Description			Project Type			
ODOT KEY	18117		employers in development of p	rograms that re	duce number o	of vehicle	Transportation			
MTIP ID	71031	miles tr	aveled				System Management			
RTP ID							Operations			
Ph	lase	Year	Fund Type	Federal Amount	Minimum Local Match	Other Amount	Total Amount			
Other		2018	STP-Urban	\$68,093	\$7,794	\$0	\$75,887			
FY 18-21 Totals				\$68,093	\$7,794	\$0	\$75,887			
Estimated Project Cost (YOE\$)				\$68,093	\$7,794	\$0	\$75,887			



LEAD AGENCY		SMA	RT						
PROJEC	PROJECT NAME		5310 FY18 - Senior and Disabled						
Proje	ect IDs		Projec	t Description			Project Type		
ODOT KEY 19316 Services and Facility Improvements f				r Elderly and Di	sabled Custome	ers FY18	Transit		
MTIP ID	70726								
RTP ID									
Ph	lase	Year	Fund Type	Federal Amount	Minimum Local Match	Other Amount	Total Amount		
Transit		2018	5310 (80/20)	\$41,000	\$10,250	\$0	\$51,250		
FY 18-21 Totals			FY 18-21 Totals	\$41,000	\$10,250	\$0	\$51,250		
		E	stimated Project Cost (YOE\$)	\$41,000	\$10,250	\$0	\$51,250		

LEAD	AGENCY	SMA	RT							
PROJEC		5339	5339 FY15 - Bus and Bus Facilities (Capital)							
Proje	Project IDs		Projec	t Description			Project Type			
ODOT KEY	19318	Bus an	d Bus Facility Upgrades (FY15)				Transit			
MTIP ID	70728									
RTP ID										
Pł	nase	Year	Fund Type	Federal Amount	Minimum Local Match	Other Amount	Total Amount			
Transit		2018	5339 FTA Alt Analysis	\$45,636	\$11,409	\$0	\$57,045			
FY 18-21 Totals			\$45,636	\$11,409	\$0	\$57,045				
		E	stimated Project Cost (YOE\$)	\$45,636	\$11,409	\$0	\$57,045			

LEAD A	LEAD AGENCY		RT				
PROJEC	CT NAME	5339	FY16 - Bus and Bus Facilities (C	apital)			
Project IDs			Projec	t Description			Project Type
ODOT KEY 19319 Bus and Bus Facility Upgrades (FY16)							Transit
MTIP ID	70729						
RTP ID							
Ph	lase	Year	Fund Type	Federal	Minimum	Other	Total Amount
				Amount	Local Match	Amount	
Transit		2018	5339 FTA Alt Analysis	\$43,534	\$10,884	\$0	\$54,418
FY 18-21 Totals			\$43,534	\$10,884	\$0	\$54,418	
		E	stimated Project Cost (YOE\$)	\$43,534	\$10,884	\$0	\$54,418



LEAD AGENCY		SMA	RT					
PROJECT NAME		5339 FY17 - Bus and Bus Facilities (Capital)						
Project IDs			Project Description					
ODOT KEY	19320	Bus an	Bus and Bus Facility Upgrades (FY17)					
MTIP ID	70730							
RTP ID		-						
Phase		Year	Fund Type	Federal Amount	Minimum Local Match	Other Amount	Total Amount	
Transit		2018	5339 FTA Alt Analysis	\$65,000	\$16,250	\$0	\$81,250	
FY 18-21 Totals				\$65,000	\$16,250	\$0	\$81,250	
		E	stimated Project Cost (YOE\$)	\$65,000	\$16,250	\$0	\$81,250	

LEAD AGENCY		SMA	RT						
PROJECT NAME		5339 FY18 - Bus and Bus Facilities (Capital)							
Project IDs			Project Description						
ODOT KEY	19321	Bus an	Bus and Bus Facility Upgrades (FY18)						
MTIP ID	70731								
RTP ID									
Phase		Year	Fund Type	Federal Amount	Minimum Local Match	Other Amount	Total Amount		
Transit		2018	5339 FTA Alt Analysis	\$70,000	\$17,500	\$0	\$87,500		
			FY 18-21 Totals	\$70,000	\$17,500	\$0	\$87,500		
		E	stimated Project Cost (YOE\$)	\$70,000	\$17,500	\$0	\$87,500		

LEAD AGENCY		SMA	RT						
PROJECT NAME		SMART ADA Stop Enhancements (2019)							
Project IDs			Project Type						
ODOT KEY	20865	Bus sto	Bus stop enhancements						
MTIP ID	70895								
RTP ID		-							
Ph	lase	Year	Fund Type	Federal	Minimum	Other	Total Amount		
				Amount	Local Match	Amount			
Transit		2019	5310 (80/20)	\$45,636	\$11,409	\$0	\$57,045		
			FY 18-21 Totals	\$45,636	\$11,409	\$0	\$57,045		
		E	Estimated Project Cost (YOE\$)	\$45,636	\$11,409	\$0	\$57,045		



LEAD AGENCY		SMART							
PROJECT NAME		SMART ASSOCIATED IMPROVEMENTS & PREVENTATIVE MAINT 2016							
Project IDs			Project Type						
ODOT KEY	19305	5307 F	5307 Funds for Preventative Maintenance Associated Improvements and Bus Transi Fleet Replacement FY16						
MTIP ID	70716	Fleet Re							
RTP ID		-							
Phase		Year	Fund Type	Federal Amount	Minimum Local Match	Other Amount	Total Amount		
Transit		2018	5307	\$440,000	\$110,000	\$0	\$550,000		
FY 18-21 Totals				\$440,000	\$110,000	\$0	\$550,000		
		E	stimated Project Cost (YOE\$)	\$440,000	\$110,000	\$0	\$550,000		

LEAD AGENCY		SMART							
PROJECT NAME		SMART ASSOCIATED IMPROVEMENTS & PREVENTATIVE MAINT 2017							
Project IDs			Project Description						
ODOT KEY	19306	5307 F	5307 Funds for Preventative Maintenance Associated Improvements and Bus						
MTIP ID	70717	Fleet Re	Fleet Replacement FY17						
RTP ID									
Phase		Year	Fund Type	Federal Amount	Minimum Local Match	Other Amount	Total Amount		
Transit		2018	5307	\$480,000	\$120,000	\$0	\$600,000		
			FY 18-21 Totals	\$480,000	\$120,000	\$0	\$600,000		
		E	stimated Project Cost (YOE\$)	\$480,000	\$120,000	\$0	\$600,000		

LEAD AGENCY		SMA	RT						
PROJECT NAME		SMART ASSOCIATED IMPROVEMENTS & PREVENTATIVE MAINT 2018							
Project IDs			Project Type						
ODOT KEY	19307	5307 F	5307 Funds for Preventative Maintenance Associated Improvements and Bus Transit						
MTIP ID	70718	Fleet Re	Fleet Replacement FY18						
RTP ID		-							
Ph	nase	Year	Fund Type	Federal	Minimum	Other	Total Amount		
				Amount	Local Match	Amount			
Transit		2018	5307	\$500,000	\$125,000	\$0	\$625,000		
FY 18-21 Totals				\$500,000	\$125,000	\$0	\$625,000		
		E	stimated Project Cost (YOE\$)	\$500,000	\$125,000	\$0	\$625,000		



LEAD /	AGENCY	SMA	RT							
PROJEC	CT NAME	SMART Bus and Bus Facilities (Capital) 2019								
Proje	ect IDs		Project Description							
ODOT KEY 20869 Bus and Bus Facility Upgrades							Transit			
MTIP ID	70899	-								
RTP ID										
Ph	nase	Year	Fund Type	Federal Amount	Minimum Local Match	Other Amount	Total Amount			
Transit		2019	5339 FTA Alt Analysis	\$70,000	\$17,500	\$0	\$87,500			
FY 18-21 Totals				\$70,000	\$17,500	\$0	\$87,500			
		E	stimated Project Cost (YOE\$)	\$70,000	\$17,500	\$0	\$87,500			

LEAD	AGENCY	SMA	RT							
PROJEC	CT NAME	SMAF	SMART Bus and Bus Facilities (Capital) 2020							
Proje	Project IDs		Projec	t Description			Project Type			
ODOT KEY	20870	Bus an	d Bus Facility Upgrades				Transit			
MTIP ID	70900	-								
RTP ID										
Pł	nase	Year	Fund Type	Federal Amount	Minimum Local Match	Other Amount	Total Amount			
Transit		2020	5339 FTA Alt Analysis	\$75,000	\$18,750	\$0	\$93,750			
FY 18-21 Totals				\$75,000	\$18,750	\$0	\$93,750			
		E	stimated Project Cost (YOE\$)	\$75,000	\$18,750	\$0	\$93,750			

LEAD AGENCY		SMA	RT								
PROJEC	CT NAME	SMA	SMART Bus and Bus Facilities (Capital) 2021								
Project IDs			Project Description								
ODOT KEY	20871	Bus an	d Bus Facility Upgrades				Transit				
MTIP ID	70901	1									
RTP ID											
Ph	lase	Year	Fund Type	Federal	Minimum	Other	Total Amount				
				Amount	Local Match	Amount					
Transit		2021	5339 FTA Alt Analysis	\$80,000	\$20,000	\$0	\$100,000				
			FY 18-21 Totals	\$80,000	\$20,000	\$0	\$100,000				
		E	stimated Project Cost (YOE\$)	\$80,000	\$20,000	\$0	\$100,000				



LEAD A	AGENCY	SMA	RT							
PROJEC	CT NAME	SMAF	SMART Bus Purchase/PM/Amenities and Technology 2019							
Proje	ect IDs		Projec	t Description			Project Type			
ODOT KEY	20872	Mainte	enance and Bus Fleet Replacement	ent and Softwa	re		Transit			
MTIP ID	70902									
RTP ID										
Ph	lase	Year	Fund Type	Federal Amount	Minimum Local Match	Other Amount	Total Amount			
Transit		2019	5307	\$298,758	\$74,690	\$0	\$373,448			
FY 18-21 Totals				\$298,758	\$74,690	\$0	\$373,448			
		E	stimated Project Cost (YOE\$)	\$298,758	\$74,690	\$0	\$373,448			

LEAD	AGENCY	SMA	RT							
PROJEC	CT NAME	SMA	SMART Bus Purchase/PM/Amenities and Technology 2020							
Proje	ect IDs		Project Description							
ODOT KEY	20873	Mainte	enance and Bus Fleet Replacement	ent and Softwa	re		Transit			
MTIP ID	70903	1								
RTP ID		1								
Pł	nase	Year	Fund Type	Federal	Minimum	Other	Total Amount			
				Amount	Local Match	Amount				
Transit		2020	5307	\$298,758	\$74,690	\$0	\$373,448			
FY 18-21 Totals				\$298,758	\$74,690	\$0	\$373,448			
		E	stimated Project Cost (YOE\$)	\$298,758	\$74,690	\$0	\$373,448			

LEAD /	AGENCY	SMA	RT								
PROJEC	CT NAME	SMA	SMART Bus Purchase/PM/Amenities and Technology 2021								
Proje	ect IDs		Project Description								
ODOT KEY	20874	Mainte	enance and Bus Fleet Replacement	ent and Softwa	re		Transit				
MTIP ID	70904										
RTP ID		1									
Pł	nase	Year	Fund Type	Federal	Minimum	Other	Total Amount				
				Amount	Local Match	Amount					
Transit		2021	5307	\$298,758	\$74,690	\$0	\$373,448				
FY 18-21 Totals				\$298,758	\$74,690	\$0	\$373,448				
		E	stimated Project Cost (YOE\$)	\$298,758	\$74,690	\$0	\$373,448				



LEAD A	AGENCY	SMAF	SMART							
PROJEC	T NAME	SMAR	SMART EMPLOYER OUTREACH PROGRAM 2013							
Proje	ect IDs		Projec	t Description			Project Type			
ODOT KEY	18119	TRAVEL	OPTIONS INCLUDING VANPOO	DLING RIDING T	RANSIT BICYCLI	NG WALKING	Transportation			
MTIP ID	70222	& TELEC	COMMUTING				System			
	10222	_					Management			
RTP ID							Operations			
Ph	ase	Year	Fund Type	Federal	Minimum	Other	Total Amount			
				Amount	Local Match	Amount				
Transit		2018	STP-Urban	\$70,887	\$8,113	\$0	\$79,000			
			FY 18-21 Totals	\$70,887	\$8,113	\$0	\$79,000			
		E	stimated Project Cost (YOE\$)	\$70,887	\$8,113	\$0	\$79,000			

LEAD	AGENCY	SMA	RT							
PROJEC	CT NAME	SMA	SMART Mobility Management (2019)							
Proje	ect IDs		Projec	t Description			Project Type			
ODOT KEY	20863	RideW	ise Travel Trainer				Transit			
MTIP ID	70893									
RTP ID										
Pł	nase	Year	Fund Type	Federal Amount	Minimum Local Match	Other Amount	Total Amount			
Transit		2019	5310 (80/20)	\$31,686	\$7,922	\$0	\$39,608			
FY 18-21 Totals					\$7,922	\$0	\$39,608			
		E	stimated Project Cost (YOE\$)	\$31,686	\$7,922	\$0	\$39,608			

LEAD AGENCY PROJECT NAME		SMA	RT							
		SMA	SMART Mobility Management (2020)							
Project IDs			Projec	t Description			Project Type			
ODOT KEY	20864	RideW	RideWise Travel Trainer							
MTIP ID	70894	-								
RTP ID										
Ph	nase	Year	Fund Type	Federal	Minimum	Other	Total Amount			
				Amount	Local Match	Amount				
Transit		2020	5310 (80/20)	\$31,686	\$7,922	\$0	\$39,608			
FY 18-21 Totals				\$31,686	\$7,922	\$0	\$39,608			
		E	stimated Project Cost (YOE\$)	\$31,686	\$7,922	\$0	\$39,608			



LEAD AGENCY		SMART	SMART							
PROJEC	CT NAME	SMART	SMART Regional Travel Options Program (2017)							
Proje	ect IDs		Project Description							
ODOT KEY	21123	The Regi	onal Travel Options (RTO) pro	gram impleme	nts		Regional travel			
MTIP ID	71022			options						
RTP ID										
Ph	lase	Year	Fund Type	Federal Amount	Minimum Local Match	Other Amount	Total Amount			
Other		2018	STP-Urban	\$78,938	\$9,035	\$0	\$87,973			
FY 18-21 Totals				\$78,938	\$9,035	\$0	\$87,973			
		Est	imated Project Cost (YOE\$)	\$78,938	\$9,035	\$0	\$87,973			

LEAD	AGENCY	SMA	RT							
PROJEC	CT NAME	SMA	SMART Senior and Disabled Program (2019)							
Proje	ect IDs		Projec	t Description			Project Type			
ODOT KEY	20866	Service	es and Facility Improvements fo	r Elderly and Di	sabled Custome	ers	Transit			
MTIP ID	70896									
RTP ID										
Pł	nase	Year	Fund Type	Federal Amount	Minimum Local Match	Other Amount	Total Amount			
Transit		2019	5310 (80/20)	\$41,000	\$10,250	\$0	\$51,250			
			FY 18-21 Totals	\$41,000	\$10,250	\$0	\$51,250			
		E	stimated Project Cost (YOE\$)	\$41,000	\$10,250	\$0	\$51,250			

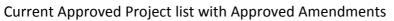
LEAD /	AGENCY	SMA	RT						
PROJEC	CT NAME	SMART Senior and Disabled Program (2020)							
Proje	ect IDs		Projec	t Description			Project Type		
ODOT KEY	20867	Service	es and Facility Improvements fo	r Elderly and Di	sabled Custome	ers	Transit		
MTIP ID	70897								
RTP ID									
Ph	nase	Year	Fund Type	Federal	Minimum	Other	Total Amount		
				Amount	Local Match	Amount			
Transit		2020	5310 (80/20)	\$41,000	\$10,250	\$0	\$51,250		
			FY 18-21 Totals	\$41,000	\$10,250	\$0	\$51,250		
		E	stimated Project Cost (YOE\$)	\$41,000	\$10,250	\$0	\$51,250		



LEAD A	LEAD AGENCY		RT								
PROJEC	CT NAME	SMAR	SMART Senior and Disabled Program (2021)								
Proje	ect IDs		Project	t Description			Project Type				
ODOT KEY	20868	Service	s and Facility Improvements for	r Elderly and Di	sabled Custome	ers	Transit				
MTIP ID	70898	1									
RTP ID		1									
Ph	lase	Year	Fund Type	Federal Amount	Minimum Local Match	Other Amount	Total Amount				
Transit		2021	5310 (80/20)	\$41,000	\$10,250	\$0	\$51,250				
FY 18-21 Totals				\$41,000	\$10,250	\$0	\$51,250				
		E	stimated Project Cost (YOE\$)	\$41,000	\$10,250	\$0	\$51,250				

LEAD	AGENCY	Tigar	Tigard							
PROJEC	CT NAME	Durha	Durham Rd/Upper Boones Ferry Rd. OR99W - I-5							
Proje	ect IDs		Projec	t Description			Project Type			
ODOT KEY	<b>DDOT KEY</b> 18311 Design upgrades to signal hardware a				ion. Add adapti	ve signal	Transportation			
MTIP ID	70647	timing	and detection				System Management			
RTP ID							Operations			
Pł	nase	Year	Fund Type	Federal	Minimum	Other	Total Amount			
				Amount	Local Match	Amount				
Constructio	n	2018	OTHER	\$0	\$0	\$123,641	\$123,641			
Constructio	n	2018	STP-Urban	\$445,790	\$51,023	\$0	\$496,813			
FY 18-21 Totals				\$445,790	\$51,023	\$123,641	\$620,454			
			Prior Years' Totals	\$554,209	\$63,432	\$0	\$617,641			
	Estimated Project Cost (YOE\$)				\$114,455	\$123,641	\$1,238,095			

LEAD AGENCY		Tigar	Tigard							
PROJEC	CT NAME	Fanne	Fanno Crk Trail: Woodard Pk to Bonita Rd/85th Ave - Tualatin BR							
Proje	ect IDs		Projec	t Description			Project Type			
ODOT KEY	19327	This project will construct four sections of the Fanno Creek Trail from Woodward Park to Bonita Road and 85th Avenue to Tualatin River Bridge in Tigard.					Roadway and			
MTIP ID	70690	Park to	Bonita Road and 85th Avenue	to Tualatin Rive	er Bridge in Tiga	ra.	bridge			
RTP ID	10766									
Ph	nase	Year	Fund Type	Federal	Minimum	Other	Total Amount			
				Amount	Local Match	Amount				
Purchase rig	ght of way	2018	CMAQ - URBAN	\$250,000	\$28,614	\$0	\$278,614			
Constructio	n	2018	CMAQ	\$3,000,000	\$343,363	\$0	\$3,343,363			
FY 18-21 Totals				\$3,250,000	\$371,977	\$0	\$3,621,977			
			Prior Years' Totals	\$1,151,424	\$131,786	\$0	\$1,283,210			
	Estimated Project Cost (YOE\$)				\$503,763	\$0	\$4,905,187			





LEAD AGENCY		Tigar	Tigard							
PROJEC	CT NAME	Main	Main St Ph2: Rail Corridor-Scoffins							
Proje	ect IDs		Project Description							
ODOT KEY	17757	Green	Pedestrian							
MTIP ID	70594	Ī								
RTP ID		1								
Ph	nase	Year	Fund Type	Federal	Minimum	Other	Total Amount			
				Amount	Local Match	Amount				
Purchase rig	ght of way	2018	Local (Tigard)	\$0	\$0	\$167,168	\$167,168			
Preliminary	engineering	2018	Local (Tigard)	\$0	\$0	\$445,782	\$445,782			
Constructio	n	2018	Local (Tigard)	\$0	\$0	\$1,612,050	\$1,612,050			
FY 18-21 Totals				\$0	\$0	\$2,225,000	\$2,225,000			
		E	stimated Project Cost (YOE\$)	\$0	\$0	\$2,225,000	\$2,225,000			

LEAD AGENCY		Tigar	Tigard							
PROJEC	CT NAME	SW Wall St Extension to SW Tech Center Dr (Hunziker)								
Proje	ect IDs		Projec	t Description			Project Type			
ODOT KEY	20811		oject will connect Tigards Tech	Center Drive to	SW Wall Stree	t with more	Roads and Bridges			
MTIP ID	70888	than 35	500 feet of new public road.							
RTP ID										
Pł	nase	Year	Fund Type	Federal	Minimum	Other	Total Amount			
				Amount	Local Match	Amount				
Preliminary	engineering	2019	Local (Tigard)	\$0	\$0	\$27,985	\$27,985			
Preliminary	engineering	2019	TriMet - General Funds	\$0	\$0	\$244,506	\$244,506			
Constructio	n	2021	Local (Tigard)	\$0	\$0	\$421,424	\$421,424			
Constructio	n	2021	TriMet - General Funds	\$0	\$0	\$1,486,010	\$1,486,010			
			FY 18-21 Totals	\$0	\$0	\$2,179,925	\$2,179,925			
			Prior Years' Totals	\$0	\$0	\$144,984	\$144,984			
		E	stimated Project Cost (YOE\$)	\$0	\$0	\$2,324,909	\$2,324,909			

LEAD	AGENCY	TriMe	TriMet							
PROJEC	CT NAME	2018	2018 Regional High Capacity Transit Bond Payment							
Proje	ect IDs		Projec	ct Description			Project Type			
ODOT KEY	19353	Fundin	g for the regions long term cor	nmitment to pa	y for developm	ent of the	Transit			
MTIP ID	70797	high ca	pacity transit (HCT) system.							
RTP ID										
Pł	nase	Year	Fund Type	Federal	Minimum	Other	Total Amount			
				Amount	Local Match	Amount				
Other		2018	CMAQ - URBAN	\$11,000,000	\$1,258,999	\$0	\$12,258,999			
Other		2018	STP-Urban	\$5,000,000	\$572,272	\$0	\$5,572,272			
			FY 18-21 Totals	\$16,000,000	\$1,831,271	\$0	\$17,831,271			
	Estimated Project Cost (YOE\$)				\$1,831,271	\$0	\$17,831,271			



LEAD /	LEAD AGENCY									
PROJEC	CT NAME	2019 Re	2019 Regional High Capacity Transit Bond Payment							
Proje	Project IDs		Projec	ct Description			Project Type			
ODOT KEY	20830		d payment for 2019. Amount		Transit					
MTIP ID	70917		n 08-3942 and 10-4185 17-4 0000 for 2019.	800 17-4848 wh	lich provide the	federal total				
RTP ID										
Ph	lase	Year	Fund Type	Federal Amount	Minimum Local Match	Other Amount	Total Amount			
Transit		2019	STBG-URBAN	\$9,380,000	\$1,073,583	\$0	\$10,453,583			
Transit		2019	CMAQ - URBAN	\$11,000,000	\$1,258,999	\$0	\$12,258,999			
FY 18-21 Totals				\$20,380,000	\$2,332,582	\$0	\$22,712,582			
		Est	imated Project Cost (YOE\$)	\$20,380,000	\$2,332,582	\$0	\$22,712,582			

LEAD	LEAD AGENCY		et							
PROJEC	CT NAME	2020 F	2020 Regional High Capacity Transit Bond Payment							
Proje	Project IDs		Projec	ct Description			Project Type			
ODOT KEY	20832	-	g to meet the existing commit				Transit			
MTIP ID	70919		regional contribution to the P d-Lake Oswego Transit Project		0 1					
RTP ID										
Pł	nase	Year	Fund Type	Federal Amount	Minimum Local Match	Other Amount	Total Amount			
Transit		2020	STBG-URBAN	\$5,000,000	\$572,272	\$0	\$5,572,272			
Transit		2020	CMAQ - URBAN	\$11,000,000	\$1,258,999	\$0	\$12,258,999			
FY 18-21 Totals				\$16,000,000	\$1,831,271	\$0	\$17,831,271			
		Es	stimated Project Cost (YOE\$)	\$16,000,000	\$1,831,271	\$0	\$17,831,271			

LEAD	AGENCY	TriMet	t							
PROJEC		2021 R	2021 Regional High Capacity Transit Bond Payment							
Proje	ect IDs		Projec	ct Description			Project Type			
ODOT KEY	20834	-	to meet the existing commit	• •			Transit			
MTIP ID	70921		nade a regional contribution to the Portland-Milwaukie Light Rail project the ortland-Lake Oswego Transit Project and costs of acquiring transit buses.							
RTP ID										
Pł	nase	Year	Fund Type	Federal	Minimum	Other	Total Amount			
				Amount	Local Match	Amount				
Transit		2021	STBG-URBAN	\$5,000,000	\$572,272	\$0	\$5,572,272			
Transit		2021	CMAQ - URBAN	\$11,000,000	\$1,258,999	\$0	\$12,258,999			
FY 18-21 Totals				\$16,000,000	\$1,831,271	\$0	\$17,831,271			
		Est	timated Project Cost (YOE\$)	\$16,000,000	\$1,831,271	\$0	\$17,831,271			



LEAD AGENCY		TriMe	TriMet							
PROJEC	T NAME	Bus ar	Bus and Rail Preventive Maintenance (RFFA-2018)							
Proje	ect IDs		Projec	t Description			Project Type			
ODOT KEY	20839		Maintenance For Bus and Rail	(Regional Flexit	ole Fund Allocat	ion Fund	Transit			
MTIP ID	70937	Exchang	ge)							
RTP ID										
Ph	lase	Year	Fund Type	Federal Amount	Minimum Local Match	Other Amount	Total Amount			
Transit		2018	STBG-URBAN	\$2,354,155	\$269,444	\$0	\$2,623,599			
FY 18-21 Totals				\$2,354,155	\$269,444	\$0	\$2,623,599			
	Estimated Project Cost (YOE\$)				\$269,444	\$0	\$2,623,599			

LEAD /	LEAD AGENCY		TriMet							
PROJEC	CT NAME	Bus a	Bus and Rail Preventive Maintenance (RFFA-2019)							
Proje	ect IDs		Projec	t Description			Project Type			
ODOT KEY	20840		Maintenance For Bus and Rail	(Regional Flexit	ole Fund Allocat	ion Fund	Transit			
MTIP ID	70926	Exchan	ge)							
RTP ID										
Ph	nase	Year	Fund Type	Federal Amount	Minimum Local Match	Other Amount	Total Amount			
Transit		2019	STBG-URBAN	\$1,596,466	\$182,723	\$0	\$1,779,189			
FY 18-21 Totals				\$1,596,466	\$182,723	\$0	\$1,779,189			
		E	stimated Project Cost (YOE\$)	\$1,596,466	\$182,723	\$0	\$1,779,189			

LEAD AGENCY		TriM	TriMet								
PROJEC	CT NAME	Bus a	Bus and Rail Preventive Maintenance (RFFA-2020)								
Proje	ect IDs		Projec	t Description			Project Type				
ODOT KEY	20841		Maintenance For Bus and Rail	Transit							
MTIP ID	70927	Exchan	ge)								
RTP ID											
Ph	nase	Year	Fund Type	Federal	Minimum	Other	Total Amount				
				Amount	Local Match	Amount					
Transit		2020	STBG-URBAN	\$4,402,657	\$503,904	\$0	\$4,906,561				
			FY 18-21 Totals	\$4,402,657	\$503,904	\$0	\$4,906,561				
		E	stimated Project Cost (YOE\$)	\$4,402,657	\$503,904	\$0	\$4,906,561				



LEAD A	AGENCY	TriM	et						
PROJEC	T NAME	Bus a	Bus and Rail Preventive Maintenance (RFFA-2021)						
Proje	ect IDs		Projec	t Description			Project Type		
ODOT KEY	20842		ital Maintenance For Bus and Rail (Regional Flexible Fund Allocation Fund						
MTIP ID	70928	Exchan	xchange)						
RTP ID									
Ph	lase	Year	Fund Type	Federal Amount	Minimum Local Match	Other Amount	Total Amount		
Transit		2021	STBG-URBAN	\$2,506,749	\$286,909	\$0	\$2,793,658		
			FY 18-21 Totals	\$2,506,749	\$286,909	\$0	\$2,793,658		
		E	stimated Project Cost (YOE\$)	\$2,506,749	\$286,909	\$0	\$2,793,658		

LEAD /	AGENCY	TriM	et						
PROJEC	T NAME	Bus P	urchase (5339 Funds)						
Proje	ect IDs		Project Description						
ODOT KEY	21241		7 bus purchases - carryover from	the 2015	Transit				
MTIP ID	70733	MTIP ir	MTIP into the 2018 MTIP in FY 2018						
RTP ID									
Ph	lase	Year	Fund Type	Federal	Minimum	Other	Total Amount		
				Amount	Local Match	Amount			
Transit		2018	5309c Bus	\$2,767,887	\$691,972	\$0	\$3,459,859		
			FY 18-21 Totals	\$2,767,887	\$691,972	\$0	\$3,459,859		
		E	stimated Project Cost (YOE\$)	\$2,767,887	\$691,972	\$0	\$3,459,859		

LEAD AGENCY		TriMe	et							
PROJEC	CT NAME	Comn	nunity Job Connector Shuttle 2	018						
Proje	ect IDs		Projec	t Description			Project Type			
ODOT KEY	19712		ent a new job connector shutt							
MTIP ID	70857	District	v and middle wage workers transit needs within the North Hillsboro Industrial							
RTP ID										
Ph	nase	Year	Fund Type	Federal	Minimum	Other	Total Amount			
				Amount	Local Match	Amount				
Transit		2018	5307 (50/50)	\$620,000	\$620,000	\$0	\$1,240,000			
			FY 18-21 Totals	\$620,000	\$620,000	\$0	\$1,240,000			
		E	stimated Project Cost (YOE\$)	\$620,000	\$620,000	\$0	\$1,240,000			

🛱 Metro

Current Approved Project list with Approved Amendment	<b>Current Approve</b>
---	------------------------

GENCY	TriMe	TriMet							
T NAME	Comm	nunity Job Connectors (2019)							
ct IDs		Project	t Description			Project Type			
20824	To imp	rove access to jobs and job-rela	ne workforce	Transit					
70911		•							
ase	Year	Fund Type	Federal Amount	Minimum Local Match	Other Amount	Total Amount			
	2019	5307 (50/50)	\$887,400	\$887,400	\$0	\$1,774,800			
		FY 18-21 Totals	\$887,400	\$887,400	\$0	\$1,774,800			
	E	stimated Project Cost (YOE\$)	\$887,400	\$887,400	\$0	\$1,774,800			
	T NAME ct IDs 20824 70911	T NAMECommct IDsTo impland to t20824To impland to t70911and to tand to temployaseYear2019	T NAMECommunity Job Connectors (2019)ct IDsProject20824To improve access to jobs and job-rela70911and to transport residents in urbanized employment opportunities.aseYearFund Type20195307 (50/50)	T NAME   Community Job Connectors (2019)     ct IDs   Project Description     20824   To improve access to jobs and job-related activities for and to transport residents in urbanized and non-urba employment opportunities.     70911   Project Description     ase   Year   Fund Type     2019   5307 (50/50)   \$887,400     FY 18-21 Totals	T NAME   Community Job Connectors (2019)     ct IDs   Project Description     20824   To improve access to jobs and job-related activities for the low-incor and to transport residents in urbanized and non-urbanized areas to semployment opportunities.     70911   Project Description     ase   Year   Fund Type     Year   Fund Type   Federal Amount     Local Match   2019   5307 (50/50)     FY 18-21 Totals   \$887,400	T NAME   Community Job Connectors (2019)     ct IDs   Project Description     20824   To improve access to jobs and job-related activities for the low-income workforce and to transport residents in urbanized and non-urbanized areas to suburban employment opportunities.     70911   Year   Fund Type   Federal Amount   Minimum Local Match   Other Amount     2019   5307 (50/50)   \$887,400   \$887,400   \$0     FY 18-21 Totals			

LEAD A	AGENCY	TriMe	et							
PROJEC	T NAME	Comn	Community Job Connectors (2020)							
Proje	ect IDs		Projec	t Description			Project Type			
ODOT KEY	20825		rove access to jobs and job-rela		Transit					
MTIP ID	70912		d to transport residents in urbanized and non-urbanized areas to suburban ployment opportunities.							
RTP ID										
Ph	lase	Year	Fund Type	Federal Amount	Minimum Local Match	Other Amount	Total Amount			
Transit		2020	5307 (50/50)	\$1,160,148	\$1,160,148	\$0	\$2,320,296			
		<u> </u>	FY 18-21 Totals	\$1,160,148	\$1,160,148	\$0	\$2,320,296			
		E	stimated Project Cost (YOE\$)	\$1,160,148	\$1,160,148	\$0	\$2,320,296			

LEAD A	AGENCY	TriMe	et							
PROJEC	T NAME	Comn	nunity Job Connectors (2021)							
Proje	ect IDs		Project Description							
ODOT KEY	20826	To imp	rove access to jobs and job-rela	ne workforce	Transit					
MTIP ID	70913		I to transport residents in urbanized and non-urbanized areas to suburban ployment opportunities.							
RTP ID		/								
Ph	ase	Year	Fund Type	Federal	Minimum	Other	Total Amount			
				Amount	Local Match	Amount				
Transit		2021	5307 (50/50)	\$1,438,351	\$1,438,351	\$0	\$2,876,702			
		<u> </u>	FY 18-21 Totals	\$1,438,351	\$1,438,351	\$0	\$2,876,702			
		E	stimated Project Cost (YOE\$)	\$1,438,351	\$1,438,351	\$0	\$2,876,702			

🛱 Metro

LEAD AGENCY		TriMet							
T NAME	Divisio	Division Transit Project (2019)							
ect IDs		Projec	t Description			Project Type			
20844	Hight c	apacity transit on Division from	Transit						
70930	Greshar	Gresham Town Center.							
ase	Year	Fund Type	Federal Amount	Minimum Local Match	Other Amount	Total Amount			
	2019	5309 Small Starts	\$7,718,985	\$5,145,990	\$0	\$12,864,975			
		FY 18-21 Totals	\$7,718,985	\$5,145,990	\$0	\$12,864,975			
	E	stimated Project Cost (YOE\$)	\$7,718,985	\$5,145,990	\$0	\$12,864,975			
	T NAME ct IDs 20844 70930	T NAME Division   ct IDs Hight c   20844 Hight c   70930 Greshar   ase Year   2019	T NAMEDivision Transit Project (2019)ct IDsProject20844Hight capacity transit on Division from Gresham Town Center.70930YearaseYear20195309 Small Starts	T NAME   Division Transit Project (2019)     ct IDs   Project Description     20844   Hight capacity transit on Division from Portland Center.     70930   Gresham Town Center.     ase   Year   Fund Type     2019   5309 Small Starts   \$7,718,985     FY 18-21 Totals	T NAME   Division Transit Project (2019)     ct IDs   Project Description     20844   Hight capacity transit on Division from Portland Central Business Distores     70930   Gresham Town Center.     ase   Year   Fund Type     2019   5309 Small Starts   \$7,718,985   \$5,145,990     FY 18-21 Totals	T NAME   Division Transit Project (2019)     ct IDs   Project Description     20844   Hight capacity transit on Division from Portland Central Business District to Gresham Town Center.     70930   Federal Amount     Asse   Year     Year   Fund Type     Federal Amount   Local Match     Amount   2019     5309 Small Starts   \$7,718,985     FY 18-21 Totals   \$7,718,985     \$5,145,990   \$0			

LEAD /	AGENCY	TriM	et							
PROJEC	CT NAME	Divisi	Division Transit Project (2020)							
Proje	ect IDs		Projec	ct Description			Project Type			
ODOT KEY	20845	0	apacity transit on Division from	trict to	Transit					
MTIP ID	70931	Gresha	esham Town Center.							
RTP ID										
Ph	lase	Year	Fund Type	Federal Amount	Minimum Local Match	Other Amount	Total Amount			
Transit		2020	5309 Small Starts	\$56,005,914	\$37,337,276	\$0	\$93,343,190			
FY 18-21 Totals \$56,005,914 \$37,337,276							\$93,343,190			
		E	stimated Project Cost (YOE\$)	\$56,005,914	\$37,337,276	\$0	\$93,343,190			

LEAD A	AGENCY	TriM	et							
PROJEC	T NAME	Divisi	Division Transit Project (2021)							
Proje	ect IDs		Projec	ct Description			Project Type			
ODOT KEY	20846	•	capacity transit on Division fror	trict to	Transit					
MTIP ID	70932	Gresha	Gresham Town Center.							
RTP ID										
Ph	lase	Year	Fund Type	Federal	Minimum	Other	Total Amount			
				Amount	Local Match	Amount				
Transit		2021	5309 Small Starts	\$34,688,806	\$23,125,871	\$0	\$57,814,677			
			FY 18-21 Totals	\$34,688,806	\$23,125,871	\$0	\$57,814,677			
		E	stimated Project Cost (YOE\$)	\$34,688,806	\$23,125,871	\$0	\$57,814,677			



LEAD /	LEAD AGENCY		TriMet							
PROJEC	CT NAME	FY 20	17 Bus and Rail Preventive Ma	aintenance (530	7)					
Proje	ect IDs		Projec	ct Description			Project Type			
ODOT KEY	21244	-	Maintenance For Bus And Rai	Key 19333	Transit					
MTIP ID	71039	from FY	om FY 2017 and the 2015 MTIP into the 2018 MTIP in FY 2018â€᠌							
RTP ID										
Ph	lase	Year	Fund Type	Federal Amount	Minimum Local Match	Other Amount	Total Amount			
Transit		2018	5307	\$16,732,279	\$4,183,070	\$0	\$20,915,349			
			FY 18-21 Totals	\$16,732,279	\$4,183,070	\$0	\$20,915,349			
		E	stimated Project Cost (YOE\$)	\$16,732,279	\$4,183,070	\$0	\$20,915,349			

LEAD	AGENCY	TriMe	et							
PROJEC	CT NAME	FY16	FY16 Bus & Rail Preventive Maintenance							
Proje	ect IDs		Project Description							
ODOT KEY	21250	5337 fu	unds for capital Maintenance fo	or Bus and Rail (	from Key 19339	9)	Transit			
MTIP ID	70741	1								
RTP ID										
Pł	nase	Year	Fund Type	Federal Amount	Minimum Local Match	Other Amount	Total Amount			
Transit		2018	5337	\$653	\$163	\$0	\$816			
			FY 18-21 Totals	\$653	\$163	\$0	\$816			
		E	stimated Project Cost (YOE\$)	\$653	\$163	\$0	\$816			

LEAD AGENCY		TriMe	et							
PROJEC	CT NAME	FY16	FY16 Bus & Rail Preventive Maintenance (5307)							
Proje	ect IDs		Projec	t Description			Project Type			
ODOT KEY	21249	Carry-c	over of Capital Maintenance for	Bus and Rail fr	om Key 19932		Transit			
MTIP ID	70735	1								
RTP ID										
Ph	nase	Year	Fund Type	Federal	Minimum	Other	Total Amount			
				Amount	Local Match	Amount				
Transit		2018	5307	\$32,189	\$8,047	\$0	\$40,236			
FY 18-21 Totals				\$32,189	\$8,047	\$0	\$40,236			
		E	stimated Project Cost (YOE\$)	\$32,189	\$8,047	\$0	\$40,236			



LEAD A	AGENCY	TriMe	TriMet							
PROJEC	CT NAME	FY17	FY17 Bus and Rail Preventive Maintenance							
Proje	ect IDs		Projec	ct Description			Project Type			
ODOT KEY	21245	Capital	Maintenance For Bus And Rai	l (un-obligated o	arryover from H	Key 19340	Transit			
MTIP ID	71040	from FY	om FY 2017 and the 2015 MTIP into the 2018 MTIP in FY 2018â€₪							
RTP ID		1								
Ph	lase	Year	Fund Type	Federal Amount	Minimum Local Match	Other Amount	Total Amount			
Transit		2018	5337	\$10,115,923	\$2,528,981	\$0	\$12,644,904			
FY 18-21 Totals				\$10,115,923	\$2,528,981	\$0	\$12,644,904			
		E	stimated Project Cost (YOE\$)	\$10,115,923	\$2,528,981	\$0	\$12,644,904			

LEAD /	AGENCY	TriM	et					
PROJEC	CT NAME	FY18	Bus & Rail Preventive Maint (!	5307)				
Project IDs			Projec	ct Description			Project Type	
ODOT KEY 19334 Capital Maintenance For Bus And Rail							Transit	
MTIP ID	70737							
RTP ID								
Ph	nase	Year	Fund Type	Federal Amount	Minimum Local Match	Other Amount	Total Amount	
Transit		2018	5307 (FF91 - 80/20)	\$38,757,589	\$9,689,397	\$0	\$48,446,986	
			FY 18-21 Totals	\$38,757,589	\$9,689,397	\$0	\$48,446,986	
		E	stimated Project Cost (YOE\$)	\$38,757,589	\$9,689,397	\$0	\$48,446,986	

LEAD AGENCY		TriMe	TriMet							
PROJEC	CT NAME	FY18	FY18 TriMet Prevent Maint (Tod Fund Exchange)							
Proje	ect IDs		Projec	t Description			Project Type			
ODOT KEY	21126	Enables	s the annual Transit Oriented D	Transit						
MTIP ID	71020	+								
RTP ID										
Ph	lase	Year	Fund Type	Federal	Minimum	Other	Total Amount			
				Amount	Local Match	Amount				
Other		2018	STP-Urban	\$3,105,713	\$355,463	\$0	\$3,461,176			
FY 18-21 Totals				\$3,105,713	\$355,463	\$0	\$3,461,176			
		E	stimated Project Cost (YOE\$)	\$3,105,713	\$355,463	\$0	\$3,461,176			



LEAD A	AGENCY	TriM	et							
PROJEC	T NAME	Low -	Low - No Zero Emission Bus Project (2019)							
Proje	ect IDs		Projec	t Description			Project Type			
ODOT KEY	20847		rocurement and deployment o		Transit					
MTIP ID	70933	-	arging infrastructure to be deployed from Merlo garage on a Westside route to determined.							
RTP ID										
Ph	lase	Year	Fund Type	Federal Amount	Minimum Local Match	Other Amount	Total Amount			
Transit		2019	5339 (Low No 53.12%)	\$2,117,750	\$2,399,635	\$0	\$4,517,385			
FY 18-21 Totals				\$2,117,750	\$2,399,635	\$0	\$4,517,385			
		E	stimated Project Cost (YOE\$)	\$2,117,750	\$2,399,635	\$0	\$4,517,385			
		E		şz,117,750	ş2,559,055	Ş0	34,517,505			

LEAD /	AGENCY	TriM	TriMet							
PROJEC	CT NAME	Low -	Low - No Zero Emission Bus Project (2020)							
Proje	ect IDs		Projec	t Description			Project Type			
ODOT KEY	20848	Fund p	rocurement and deployment o	f 5 battery elect	tric buses and a	sociated	Transit			
MTIP ID	70934	-	g infrastructure to be deployed ermined.	l from Merlo ga	rage on a West	side route to				
RTP ID										
Ph	nase	Year	Fund Type	Federal Amount	Minimum Local Match	Other Amount	Total Amount			
Transit		2020	5339 (Low No 53.12%)	\$50,000	\$56,655	\$0	\$106,655			
		<u></u>	FY 18-21 Totals	\$50,000	\$56,655	\$0	\$106,655			
		E	stimated Project Cost (YOE\$)	\$50,000	\$56,655	\$0	\$106,655			

LEAD /	AGENCY	TriMe	TriMet							
PROJEC	CT NAME	MAX	MAX Redline Extension to Gateway Double Track Project							
Proje	ect IDs		Projec	t Description			Project Type			
ODOT KEY	20849	Constru	ucting pocket track at Fair Com	tion	Transit					
MTIP ID	70935		nbined with new track work and a new station at Gateway and new track work Portland Airport MAX station to improve system operations. Programmed							
RTP ID		funds fo	or project development.	, ,	0					
Ph	nase	Year	Fund Type	Federal	Minimum	Other	Total Amount			
				Amount	Local Match	Amount				
Transit		2021	5309 (50/50)	\$5,000,000	\$5,000,000	\$0	\$10,000,000			
		· · ·	FY 18-21 Totals	\$5,000,000	\$5,000,000	\$0	\$10,000,000			
		E	stimated Project Cost (YOE\$)	\$5,000,000	\$5,000,000	\$0	\$10,000,000			



LEAD /	AGENCY	TriMet	TriMet							
PROJEC	CT NAME	Open T	Open Trip Planner							
Proje	ect IDs		Project Description							
ODOT KEY	20850		current Open Trip Planner (OT	•			Transit			
MTIP ID	70936		ate first/last mile connections connections to transit by bike		and bike share.	Already OTP				
RTP ID			,							
Ph	iase	Year	Fund Type	Federal Amount	Minimum Local Match	Other Amount	Total Amount			
Transit		2019	5312 (80%)	\$10,000	\$2,500	\$2,279	\$14,779			
FY 18-21 Totals				\$10,000	\$2,500	\$2,279	\$14,779			
		Est	imated Project Cost (YOE\$)	\$10,000	\$2,500	\$2,279	\$14,779			

LEAD /	AGENCY	TriMe	et							
PROJEC	CT NAME	Portla	Portland to Milwaukie Light Rail (2018)							
Proje	ect IDs		Proje	ct Description			Project Type			
ODOT KEY	19350		This project extends light rail from PSU in downtown Portland to Milwaukie and							
MTIP ID	70752		orth Clackamas County. It includes a multi-modal bridge carrying light rail reetcar buses bicycles and pedestrians.							
RTP ID										
Ph	nase	Year	Fund Type	Federal Amount	Minimum Local Match	Other Amount	Total Amount			
Transit		2018	5309 (50/50)	\$100,000,000	100,000,000	\$0	\$200,000,000			
FY 18-21 Totals				\$100,000,000	100,000,000	\$0	\$200,000,000			
		E	stimated Project Cost (YOE\$)	\$100,000,000	100,000,000	\$0	\$200,000,000			

LEAD A	AGENCY	TriM	et	TriMet						
PROJEC	CT NAME	Portla	Portland to Milwaukie Light Rail (2019)							
Proje	ect IDs		Projec	ct Description			Project Type			
ODOT KEY	20843	This pr	oject extends light rail from PS	Transit						
MTIP ID	70929		rth Clackamas County. It includes a multi-modal bridge carrying light I/streetcar/buses/bicycles and pedestrians.							
RTP ID										
Ph	lase	Year	Fund Type	Federal	Minimum	Other	Total Amount			
				Amount	Local Match	Amount				
Transit		2019	5309 New Starts	\$38,000,000	\$25,333,333	\$4,673,375	\$68,006,708			
FY 18-21 Totals				\$38,000,000	\$25,333,333	\$4,673,375	\$68,006,708			
		E	stimated Project Cost (YOE\$)	\$38,000,000	\$25,333,333	\$4,673,375	\$68,006,708			



LEAD AGENCY		TriMe	TriMet							
PROJEC	T NAME	TriMe	TriMet Bus and Rail Preventive Maintenance (2018)							
Proje	ect IDs		Projec	ct Description			Project Type			
ODOT KEY	19341	Capital	Maintenance For Bus and Rail				Transit			
MTIP ID	70743	1								
RTP ID										
Ph	ase	Year	Fund Type	Federal Amount	Minimum Local Match	Other Amount	Total Amount			
Transit		2018	5337	\$25,887,564	\$6,471,891	\$29,200,000	\$61,559,455			
FY 18-21 Totals			\$25,887,564	\$6,471,891	\$29,200,000	\$61,559,455				
	Estimated F			\$25,887,564	\$6,471,891	\$29,200,000	\$61,559,455			

LEAD AGENCY		TriM	TriMet							
PROJEC	CT NAME	TriMe	TriMet Bus and Rail Preventive Maintenance (2019)							
Proje	ect IDs		Projec	ct Description			Project Type			
ODOT KEY	20821 Capital Maintenance For Bus And Rail						Transit			
MTIP ID	70908									
RTP ID										
Ph	lase	Year	Fund Type	Federal Amount	Minimum Local Match	Other Amount	Total Amount			
Transit		2019	5307 (FF91 - 80/20)	\$38,701,566	\$9,675,392	\$0	\$48,376,958			
FY 18-21 Totals				\$38,701,566	\$9,675,392	\$0	\$48,376,958			
		E	stimated Project Cost (YOE\$)	\$38,701,566	\$9,675,392	\$0	\$48,376,958			

LEAD AGENCY		TriM	et							
PROJEC	CT NAME	TriMe	TriMet Bus and Rail Preventive Maintenance (2019)							
Proje	ect IDs		Projec	ct Description			Project Type			
ODOT KEY	20827	Capital	Maintenance For Bus And Rai	Transit						
MTIP ID	70914	-								
RTP ID										
Pł	nase	Year	Fund Type	Federal	Minimum	Other	Total Amount			
				Amount	Local Match	Amount				
Transit		2019	5337	\$24,982,326	\$6,245,582	\$0	\$31,227,908			
FY 18-21 Totals				\$24,982,326	\$6,245,582	\$0	\$31,227,908			
		E	stimated Project Cost (YOE\$)	\$24,982,326	\$6,245,582	\$0	\$31,227,908			



LEAD AGENCY		TriMe	et							
PROJEC	CT NAME	TriMe	TriMet Bus and Rail Preventive Maintenance (2020)							
Proje	ect IDs		Projec	ct Description			Project Type			
ODOT KEY	20822	Capital	Transit							
MTIP ID	70909									
RTP ID										
Pł	nase	Year	Fund Type	Federal Amount	Minimum Local Match	Other Amount	Total Amount			
Transit		2020	5307 (FF91 - 80/20)	\$39,220,597	\$9,805,149	\$0	\$49,025,746			
FY 18-21 Totals				\$39,220,597	\$9,805,149	\$0	\$49,025,746			
		E	stimated Project Cost (YOE\$)	\$39,220,597	\$9,805,149	\$0	\$49,025,746			

LEAD	AGENCY	TriM	et							
PROJEC	CT NAME	TriMet Bus and Rail Preventive Maintenance (2020)								
Project IDs			Projec	t Description			Project Type			
ODOT KEY	20828	Capita	Maintenance For Bus And Rail	Transit						
MTIP ID	70915	1								
RTP ID										
Pł	nase	Year	Fund Type	Federal Amount	Minimum Local Match	Other Amount	Total Amount			
Transit		2020	5337	\$25,481,972	\$6,370,493	\$0	\$31,852,465			
			FY 18-21 Totals	\$25,481,972	\$6,370,493	\$0	\$31,852,465			
		E	stimated Project Cost (YOE\$)	\$25,481,972	\$6,370,493	\$0	\$31,852,465			



LEAD AGENCY		TriMe	TriMet							
PROJEC	CT NAME	TriMe	TriMet Bus and Rail Preventive Maintenance (2021)							
Proje	ect IDs		Projec	ct Description			Project Type			
ODOT KEY	20823	20823 Capital Maintenance For Bus And Rail					Transit			
MTIP ID	70910	-								
RTP ID		-								
Ph	lase	Year	Fund Type	Federal Amount	Minimum Local Match	Other Amount	Total Amount			
Transit		2021	5307 (FF91 - 80/20)	\$39,750,009	\$9,937,502	\$0	\$49,687,511			
	FY 18-21 Tota		FY 18-21 Totals	\$39,750,009	\$9,937,502	\$0	\$49,687,511			
		E	stimated Project Cost (YOE\$)	\$39,750,009	\$9,937,502	\$0	\$49,687,511			

LEAD AGENCY		TriM	et							
PROJEC	CT NAME	TriMe	TriMet Bus and Rail Preventive Maintenance (2021)							
Proje	ect IDs		Projec	ct Description			Project Type			
ODOT KEY	20829	Capital	Maintenance For Bus And Rai	Transit						
MTIP ID	70916									
RTP ID		-								
Ph	nase	Year	Fund Type	Federal Amount	Minimum Local Match	Other Amount	Total Amount			
Transit		2021	5337	\$25,991,611	\$6,497,903	\$0	\$32,489,514			
			FY 18-21 Totals	\$25,991,611	\$6,497,903	\$0	\$32,489,514			
		E	stimated Project Cost (YOE\$)	\$25,991,611	\$6,497,903	\$0	\$32,489,514			

LEAD A	AGENCY	TriM	et							
PROJEC	T NAME	TriM	TriMet Bus Purchase (2018)							
Proje	Project IDs		Projec	t Description			Project Type			
ODOT KEY	19331	Bus Pu	rchase	Transit						
MTIP ID	70734									
RTP ID		1								
Ph	lase	Year	Fund Type	Federal	Minimum	Other	Total Amount			
				Amount	Local Match	Amount				
Transit		2018	5339 FTA Alt Analysis	\$3,361,895	\$840,474	\$25,000,000	\$29,202,369			
			FY 18-21 Totals	\$3,361,895	\$840,474	\$25,000,000	\$29,202,369			
		E	stimated Project Cost (YOE\$)	\$3,361,895	\$840,474	\$25,000,000	\$29,202,369			



LEAD	AGENCY	TriM	et						
PROJEC	CT NAME	TriMe	TriMet Bus Purchase (2019)						
Proje	ect IDs		Projec	t Description			Project Type		
ODOT KEY	20818	Bus Pu	rchase				Transit		
MTIP ID	70905								
RTP ID									
Pł	nase	Year	Fund Type	Federal Amount	Minimum Local Match	Other Amount	Total Amount		
Transit		2019	5339 FTA Alt Analysis	\$3,429,133	\$857,283	\$0	\$4,286,416		
FY 18-21 Totals				\$3,429,133	\$857,283	\$0	\$4,286,416		
		E	stimated Project Cost (YOE\$)	\$3,429,133	\$857,283	\$0	\$4,286,416		

LEAD	AGENCY	TriM	et							
PROJEC	CT NAME	TriMe	TriMet Bus Purchase (2020)							
Proje	Project IDs		Project Description							
ODOT KEY	20819	Bus Pu	rchase	Transit						
MTIP ID	70906									
RTP ID		1								
Ph	nase	Year	Fund Type	Federal	Minimum	Other	Total Amount			
				Amount	Local Match	Amount				
Transit		2020	5339 FTA Alt Analysis	\$3,497,716	\$874,429	\$0	\$4,372,145			
			FY 18-21 Totals	\$3,497,716	\$874,429	\$0	\$4,372,145			
		E	stimated Project Cost (YOE\$)	\$3,497,716	\$874,429	\$0	\$4,372,145			

LEAD AGENCY		TriM	et							
PROJECT NAME		TriMe	TriMet Bus Purchase (2021)							
Proje	ect IDs		Projec	t Description			Project Type			
ODOT KEY	20820	Bus Pu	rchase	Transit						
MTIP ID	70907									
RTP ID										
Ph	lase	Year	Fund Type	Federal	Minimum	Other	Total Amount			
				Amount	Local Match	Amount				
Transit		2021	5339 FTA Alt Analysis	\$3,567,670	\$891,918	\$0	\$4,459,588			
			FY 18-21 Totals	\$3,567,670	\$891,918	\$0	\$4,459,588			
		E	Stimated Project Cost (YOE\$)	\$3,567,670	\$891,918	\$0	\$4,459,588			



LEAD A	AGENCY	TriM	et						
PROJEC	T NAME	TriMe	TriMet Bus/Rail Transit Enhancements (FY14)						
Proje	ect IDs		Projec	t Description			Project Type		
ODOT KEY	18050		Sec 5307 Appropriations For Tra	Transit					
MTIP ID	70516	Time Si	gnage						
RTP ID									
Ph	lase	Year	Fund Type	Federal Amount	Minimum Local Match	Other Amount	Total Amount		
Other		2018	5307 (FF91 - 80/20)	\$368,320	\$92,080	\$0	\$460,400		
FY 18-21 Totals				\$368,320	\$92,080	\$0	\$460,400		
		E	stimated Project Cost (YOE\$)	\$368,320	\$92,080	\$0	\$460,400		

LEAD /	AGENCY	TriM	et							
PROJEC	CT NAME	TriMe	TriMet Elderly and Disabled Program (2018)							
Proje	ect IDs		Projec	t Description			Project Type			
ODOT KEY	19347	Service	es and Facility Improvements In	Excess Of ADA	Require		Transit			
MTIP ID	70749	-								
RTP ID										
Ph	nase	Year	Fund Type	Federal Amount	Minimum Local Match	Other Amount	Total Amount			
Transit		2018	5310 (80/20)	\$1,881,494	\$470,374	\$0	\$2,351,868			
FY 18-21 Totals				\$1,881,494	\$470,374	\$0	\$2,351,868			
		E	stimated Project Cost (YOE\$)	\$1,881,494	\$470,374	\$0	\$2,351,868			

LEAD AGENCY		TriM	et							
PROJEC	CT NAME	TriMe	TriMet Elderly and Disabled Program (2019)							
Proje	ect IDs		Projec	t Description			Project Type			
ODOT KEY	20836	Service	es And Facility Improvements In		Transit					
MTIP ID	70923									
RTP ID										
Ph	nase	Year	Fund Type	Federal	Minimum	Other	Total Amount			
				Amount	Local Match	Amount				
Transit		2019	5310 (80/20)	\$1,919,124	\$479,781	\$0	\$2,398,905			
FY 18-21 Totals				\$1,919,124	\$479,781	\$0	\$2,398,905			
		E	stimated Project Cost (YOE\$)	\$1,919,124	\$479,781	\$0	\$2,398,905			



LEAD /	AGENCY	TriMe	et						
PROJEC	CT NAME	TriMe	TriMet Elderly and Disabled Program (2020)						
Proje	ect IDs		Project Description						
ODOT KEY	20837	Service	es And Facility Improvements Ir	Excess Of ADA	Requirements		Transit		
MTIP ID	70924	-							
RTP ID		-							
Ph	nase	Year	Fund Type	Federal	Minimum	Other	Total Amount		
				Amount	Local Match	Amount			
Transit		2020	5310 (80/20)	\$1,957,506	\$489,377	\$0	\$2,446,883		
			FY 18-21 Totals	\$1,957,506	\$489,377	\$0	\$2,446,883		
		E	stimated Project Cost (YOE\$)	\$1,957,506	\$489,377	\$0	\$2,446,883		

LEAD /	AGENCY	TriM	et						
PROJEC	CT NAME	TriMe	TriMet Elderly and Disabled Program (2021)						
Proje	ect IDs		Project Type						
ODOT KEY	20838	Service	es And Facility Improvements Ir	Excess Of ADA	Requirements		Transit		
MTIP ID	70925								
RTP ID									
Phase		Year	Fund Type	Federal Amount	Minimum Local Match	Other Amount	Total Amount		
Transit		2021	5310 (80/20)	\$1,996,656	\$499,164	\$0	\$2,495,820		
			FY 18-21 Totals	\$1,996,656	\$499,164	\$0	\$2,495,820		
		E	stimated Project Cost (YOE\$)	\$1,996,656	\$499,164	\$0	\$2,495,820		

LEAD /	AGENCY	TriM	et							
PROJEC	CT NAME	TriMe	TriMet Preventive Maintenance (TOD) 2018							
Proje	ect IDs		Project Description							
ODOT KEY	21262	The fee	deral fund portion to the annua	l Metro-TriMet	Transit Oriente	d	Other			
MTIP ID	71044		elopment (TOD) STP and Local funds exchange. The Metro STP supports let's Preventive Maint 2018 program. (2016-18 RFFA TOD Allocation)							
RTP ID										
Ph	Phase		Fund Type	Federal	Minimum	Other	Total Amount			
				Amount	Local Match	Amount				
Other		2018	STP-Urban	\$3,105,713	\$355,463	\$0	\$3,461,176			
			FY 18-21 Totals	\$3,105,713	\$355,463	\$0	\$3,461,176			
		E	stimated Project Cost (YOE\$)	\$3,105,713	\$355,463	\$0	\$3,461,176			



GENCY	TriMet								
T NAME	TriMet	TriMet Preventive Maintenance (TOD) 2019							
ct IDs		Projec	t Description			Project Type			
21263	The fede	ral fund portion to the annua	d						
71045									
Phase		Fund Type	Federal Amount	Minimum Local Match	Other Amount	Total Amount			
	2019	STBG-URBAN	\$3,190,169	\$365,129	\$0	\$3,555,298			
		FY 18-21 Totals	\$3,190,169	\$365,129	\$0	\$3,555,298			
	Est	imated Project Cost (YOE\$)	\$3,190,169	\$365,129	\$0	\$3,555,298			
	<b>T NAME</b> ct IDs <b>21263</b> 71045	T NAME TriMet   ct IDs The fede   21263 The fede   71045 TriMet's   ase Year   2019	T NAMETriMet Preventive Maintenance (TO Projec21263The federal fund portion to the annua Development (TOD) STP and Local fund TriMet's Preventive Maint 2019 progra- ase38eYearYearFund Type2019STBG-URBAN	T NAME   TriMet Preventive Maintenance (TOD) 2019     ct IDs   Project Description     21263   The federal fund portion to the annual Metro-TriMet     71045   Development (TOD) STP and Local funds exchange. Th     TriMet's Preventive Maint 2019 program. (2019-21 Rf     ase   Year     Fund Type   Federal     Amount   2019     STBG-URBAN   \$3,190,169     FY 18-21 Totals   \$3,190,169	TriMet Preventive Maintenance (TOD) 2019     Ct IDs   Project Description     21263   The federal fund portion to the annual Metro-TriMet Transit Oriente     Development (TOD) STP and Local funds exchange. The Metro STP su     TriMet's Preventive Maint 2019 program. (2019-21 RFFA TOD Allocation     ase   Year     Fund Type   Federal Minimum Local Match     2019   STBG-URBAN   \$3,190,169   \$365,129     FY 18-21 Totals   \$3,190,169   \$365,129	T NAME   TriMet Preventive Maintenance (TOD) 2019     Ct IDs   Project Description     21263   The federal fund portion to the annual Metro-TriMet Transit Oriented     Development (TOD) STP and Local funds exchange. The Metro STP supports     TriMet's Preventive Maint 2019 program. (2019-21 RFFA TOD Allocation     ase   Year     Fund Type   Federal Amount     Local Match   Amount     2019   STBG-URBAN     \$3,190,169   \$365,129     \$0   FY 18-21 Totals			

LEAD /	AGENCY	TriM	TriMet						
PROJEC		TriMe	TriMet Preventive Maintenance (TOD) 2020						
Proje	ect IDs		Projec	t Description			Project Type		
ODOT KEY	21266	The fee	deral fund portion to the annua	ed	Transit				
MTIP ID	71046		pment (TOD) STP and Local fun s Preventive Maint 2020 progra						
RTP ID									
Phase		Year	Fund Type	Federal Amount	Minimum Local Match	Other Amount	Total Amount		
Other		2020	STBG-URBAN	\$3,286,135	\$376,113	\$0	\$3,662,248		
			FY 18-21 Totals	\$3,286,135	\$376,113	\$0	\$3,662,248		
		E	stimated Project Cost (YOE\$)	\$3,286,135	\$376,113	\$0	\$3,662,248		

LEAD /	AGENCY	TriMe	t							
PROJEC		TriMet	TriMet Preventive Maintenance (TOD) 2021							
Proje	ect IDs		Projec	t Description			Project Type			
ODOT KEY	21267	The fede	eral fund portion to the annua	l Metro-TriMet	Transit Oriente	d	Transit			
MTIP ID	71047		ment (TOD) STP and Local fun Preventive Maint 2021 progra							
RTP ID			······································							
Phase		Year	Fund Type	Federal	Minimum	Other	Total Amount			
				Amount	Local Match	Amount				
Other		2021	STBG-URBAN	\$3,393,696	\$388,424	\$0	\$3,782,120			
			FY 18-21 Totals	\$3,393,696	\$388,424	\$0	\$3,782,120			
		Es	timated Project Cost (YOE\$)	\$3,393,696	\$388,424	\$0	\$3,782,120			



LEAD A	LEAD AGENCY		et						
PROJEC	T NAME	TriMe	TriMet-5310 E&D Transit Capital (17-19)						
Proje	ect IDs	Project Description					Project Type		
ODOT KEY	21106	Vehicle	e Purchase and contracted serv		Transit				
MTIP ID	71027	-							
RTP ID		-							
Phase		Year	Fund Type	Federal Amount	Minimum Local Match	Other Amount	Total Amount		
Other		2018	STBG - STATE	\$3,201,779	\$366,458	\$0	\$3,568,237		
			FY 18-21 Totals	\$3,201,779	\$366,458	\$0	\$3,568,237		
		E	stimated Project Cost (YOE\$)	\$3,201,779	\$366,458	\$0	\$3,568,237		

LEAD A	AGENCY	Tuala	tin						
PROJEC	CT NAME	SW H	SW Herman Rd: SW 124th Ave - SW Cheyenne Way						
Proje	ect IDs		Projec	t Description			Project Type		
ODOT KEY	20815	In the o	city of Tualatin on SW Herman	SW	Roads and Bridges				
MTIP ID	70881		eyenne Way complete project development activities to support constructing e lanes and sidewalks along a half-mile stretch of Herman Road (2019-21 RFFA						
RTP ID		Awarde	warded Project).						
Phase		Year	Fund Type	Federal Amount	Minimum Local Match	Other Amount	Total Amount		
Planning		2019	STBG-URBAN	\$625,000	\$71,534	\$28,466	\$725,000		
		·····	FY 18-21 Totals	\$625,000	\$71,534	\$28,466	\$725,000		
		E	stimated Project Cost (YOE\$)	\$625,000	\$71,534	\$28,466	\$725,000		

LEAD A	AGENCY	Tuala	Tualatin Hills PRD						
PROJEC	CT NAME	Beave	Beaverton Creek Trail: Westside Trail - SW Hocken Ave						
Proje	ect IDs		Projec	t Description			Project Type		
ODOT KEY	19357		oject will design and construct	-	Trail				
MTIP ID	70689		iMet light rail corridor between the Westside Regional Trail and SW Hocken renue in Beaverton.						
RTP ID	10811								
Ph	nase	Year	Fund Type	Federal	Minimum	Other	Total Amount		
				Amount	Local Match	Amount			
Preliminary	engineering	2019	STBG-URBAN	\$589,309	\$67,449	\$0	\$656,758		
Constructio	n	2021	STBG-URBAN	\$3,103,903	\$355,256	\$827,115	\$4,286,274		
			FY 18-21 Totals	\$3,693,212	\$422,705	\$827,115	\$4,943,032		
	Prior Years' Totals \$800,000 \$91,564 \$0								
	Estimated Project Cost (YOE\$) \$4,493,212 \$514,269 \$827,115								

🛱 Metro

Current Approved Project list with Approved Amendments
--

LEAD	AGENCY	Wash	Washington County							
PROJEC		Basalt	Basalt Creek Ext: Grahams Ferry Rd - Boones Ferry Rd.							
Proje	ect IDs		Projec	t Description			Project Type			
ODOT KEY	19358	Extend	the new east-west arterial from	m Grahams Ferr	y Road to Boo	nes Ferry	Roadway and			
MTIP ID	70789	Road an	nd provide access between I-5 a	bridge						
RTP ID										
Pł	Phase		Fund Type	Federal	Minimum	Other	Total Amount			
				Amount	Local Match	Amount				
Purchase rig	ght of way	2020	STBG-URBAN	\$2,803,605	\$320,885	\$875,510	\$4,000,000			
Constructio	n	2021	Local (Wash Co)	\$0	\$0	\$28,798,000	\$28,798,000			
			FY 18-21 Totals	\$2,803,605	\$320,885	\$29,673,510	\$32,798,000			
			Prior Years' Totals	\$2,132,000	\$244,017	\$0	\$2,376,017			
		E	stimated Project Cost (YOE\$)	\$4,935,605	\$564,902	\$29,673,510	\$35,174,017			

LEAD	AGENCY	Wash	Washington County						
PROJECT NAME		Beef I	Beef Bend Culvert Replacement						
Proje	ect IDs		Projec	t Description			Project Type		
ODOT KEY	19749	In Was	hington County on Beef Bend F	Other					
MTIP ID	70848								
RTP ID				-					
Pł	Phase		Fund Type	Federal	Minimum	Other	Total Amount		
				Amount	Local Match	Amount			
Purchase rig	ght of way	2018	Emergency Relief	\$62,811	\$7,189	\$0	\$70,000		
Constructio	n	2018	Emergency Relief	\$1,228,404	\$140,596	\$0	\$1,369,000		
			FY 18-21 Totals	\$1,291,215	\$147,785	\$0	\$1,439,000		
			Prior Years' Totals	\$542,867	\$62,133	\$0	\$605,000		
	Estimated Project Cost (YOE\$) \$1,834,082 \$209,918 \$0								

LEAD AGENCY		West Linn							
PROJECT NAME		OR43 Multi-modal Transportation Project							
Project IDs			Project Type						
ODOT KEY	20329	This pr	<b>Roads and Bridges</b>						
MTIP ID	70882		State Highway 43 (OR 43) from the southern city limits of the City of Lake Oswego Through the City of West Linn south to Mary S. Young State Park.						
RTP ID			, , , , , , , , , , , , , , , , , , ,						
Phase		Year	Fund Type	Federal	Minimum	Other	Total Amount		
				Amount	Local Match	Amount			
Preliminary engineering		2018	STBG - STATE	\$722,362	\$82,678	\$36,208	\$841,248		
Purchase right of way		2019	STBG - STATE	\$377,638	\$43,222	\$18,918	\$439,778		
Construction		2020	STBG-URBAN	\$3,000,000	\$343,363	\$1,493,813	\$4,837,176		
FY 18-21 Totals				\$4,100,000	\$469,263	\$1,548,939	\$6,118,202		
Estimated Project Cost (YOE\$)				\$4,100,000	\$469,263	\$1,548,939	\$6,118,202		



LEAD AGENCY		Wilsonville							
PROJECT NAME		I-5 Bike/Ped O-xing: SW Barber - SW Town Center Loop							
Project IDs			Project Type						
ODOT KEY	20816		14-foot wide pedestrian and bicycle bridge spanning 290 feet over SW Boones Active						
MTIP ID	70883	-	Ferry Road and Interstate 5 connecting SW Barber Street with SW Town Center Transportation						
RTP ID									
Phase		Year	Fund Type	Federal Amount	Minimum Local Match	Other Amount	Total Amount		
Preliminary engineering		2019	TA - URBAN	\$395,000	\$45,210	\$0	\$440,210		
Preliminary engineering		2019	STBG-URBAN	\$1,155,000	\$132,195	\$0	\$1,287,195		
FY 18-21 Totals				\$1,550,000	\$177,405	\$0	\$1,727,405		
Estimated Project Cost (YOE\$)				\$1,550,000	\$177,405	\$0	\$1,727,405		

LEAD AGENCY		Wilsonville						
PROJECT NAME		Wilsonville Mass Transit Program (15-17)						
Project IDs			Project Type					
ODOT KEY	19911	CATEG	CATEGORY A VEHICLE REPLACEMENT - 1 VEHICLE					
MTIP ID	70865							
RTP ID								
Phase		Year	Fund Type	Federal Amount	Minimum Local Match	Other Amount	Total Amount	
Other		2018	State STP (M240)	\$381,353	\$43,648	\$0	\$425,001	
FY 18-21 Totals				\$381,353	\$43,648	\$0	\$425,001	
Estimated Project Cost (YOE\$)				\$381,353	\$43,648	\$0	\$425,001	