

Amended as of February 28, 2019

oregonmetro.gov

Metro 600 NE Grand Ave. Portland, OR 97232-2736 503-797-1700 As the metropolitan planning organization for the Portland region, Metro is required to prepare the MTIP, documenting funded projects scheduled for the next four years.

The MTIP is incorporated without change into the <u>State Transportation Improvement Program</u>, Oregon's statewide four-year transportation capital improvement program. Like the MTIP, Oregon's STIP covers a four-year construction period, and is updated every two to three years.

The MTIP (and STIP) are "living" documents, subject to updates through an amendment process. The project programming tables in this report have been updated to include the MTIP amendments approved and processed prior to the date of this report. The adopted version of the 2018-21 MTIP can be found in its entirety here: 2018-21 MTIP

MTIP Content and Timeline

The 2018-21 MTIP represents an overall capital expenditure program for the regional transportation system in a four-year timeframe. The transportation investments identified in the MTIP serves as a snapshot of the transportation expenditures for the Portland urbanized area during the four-year period beginning October 1, 2017 and ending September 30, 2021 (federal fiscal years 2018 through 2021). Context within the MTIP includes: the amount and type of federal funding being allocated to a specific transportation project, the amount of local dollars provided as match, and how much is estimated to be spent in each year. All transportation investments (i.e. projects) in the MTIP must address federally funded highway, public transit, and state or locally funded projects which have measurable affects to the region's air quality. The most detailed information is required for federally funded projects. For federal projects, the MTIP must:

- describe the projects sufficiently to determine their air quality effects;
- identify the type of federal funding that will be used, and the amount of local matching funds;
- schedule the anticipated year in which money will be committed to a particular project; and specify the phases of work to be supported by identified funds (e.g., construction, right-ofway acquisition or design);
- include total project cost; and
- show prior allocations.

MTIP Programming

Programming of funds refers to the assignment of transportation investments by phase (planning, project development, preliminary engineering, final design, right-of-way and construction) to the types of federal funds and expected years of expenditure. Metro works in cooperation with all of the region's local agencies, the regional transportation agencies, and ODOT to incorporate all the federally funded and regionally significant projects into the MTIP. Metro staff coordinates with sponsoring agencies to determine the expected timing of project phases and seeks to schedule expected revenue to planned work phases in each year of the program. The goal is to assure that all regionally funded projects are able to advance in a timely, logical fashion. Typically, this involves transportation funding being split into different fiscal years with preliminary engineering in year one, right-of-way acquisition in year two and construction in year three. It is very rare that a project can execute more than one phase of work in a single year.

MTIP Amendments

Background: The Need for MTIP Amendments

23 CFR 450.324 identifies MTIP requirements when the MTIP updated. In between MTIP Updates, US DOT authorizes modifications to the MTIP that do not result or contribute to increases mobile emissions and negatively regional air conformity, or negatively impact the fiscal constraint to the degree that the MTIP fiscal constraint finding would be invalidated. From initial federal award/allocation through programming and fund obligation to implementation and final project delivery, the federal transportation process could be described as living and ever changing. 23 CFR 450.326 acknowledges that periodic project modifications in scope, funding, work elements, etc.

will need to occur and modifications to projects programmed in the MTIP via amendments will have to be completed.

Projects programmed in the MTIP are to be maintained as accurately as currently approved. Therefore, if a required change to a project emerges during project development, or other implementation phases, the project in the MTIP also needs to be amended to reflect the change. However, USDOT has placed limits on the degree and types of changes allowed through an MTIP amendment process. Generally, the MTIP amendment process is governed under the following basic rules for project changes:

- Any and all changes must result in the project still being consistent with the original approved project in the RTP.
- The changes result in a project that still supports the goals and strategies of the RTP.
- The impact of the changes does not negatively result in higher emissions or negatively impact air conformity.
- The changes do not negatively impact the fiscal constraint finding for the RTP and/or MTIP.
- The changes will be made in a transparent and open process allowing necessary public review/and comment for major and significant project changes that are allowed through an MTIP amendment.
- The changes are necessary to ensure the MTIP and the draft environmental document match.

Objectives of the MTIP Amendment Process

Developing, implementing, and managing MTIP amendments must adhere to the above basic rules and meet seven key objectives. The objectives are:

- 1. Ensure that federal requirements are properly met for use of available federal funds, including the requirement that projects using federal funds, and all projects of regional significance are included in the TIP and that the projects are consistent with the financially constrained element of the RTP.
- 2. Ensure regional consideration of proposed amendments having an impact on the priority for use of limited available resources or having an effect on other parts of the transportation system, other modes of transportation or other jurisdictions.
- 3. Ensure that the responsibilities for project management and cost control remain with the agency sponsoring the project.
- 4. Authorize routine amendments to the MTIP to proceed expeditiously to avoid unnecessary delays and committee activity.
- 5. Provide for dealing with emergency situations.
- 6. Ensure projects are progressing to fully obligate annual funding in order to avoid a lapse of funds.
- 7. The changes required through the amendment do not violate any of the six core amendment rules stated on the previous page.

Frequently Used Terms in the MTIP Programming Table

r	,
ODOT Key	This is a unique identification number assigned to a program or a project
	by the ODOT to organize all transportation projects within the State
NAMES AND	Transportation Improvement Program (STIP).
MTIP ID	This is a unique identification number assigned to a program or project by
	the MPO (Metro) to organize all transportation projects within the
DTD ID	Metropolitan Transportation Improvement Program (MTIP).
RTP ID	This is a unique identification number assigned to a program or project by
	the MPO (Metro) to organize all transportation projects within the long range Regional Transportation Plan.
Project Type	This is the primary mode for the project.
Lead Agency	The agency that is contractually responsible for managing and delivering
Phase	the project. The type of work being completed on the project with funds programmed
Phase	for the fiscal year identified. Includes:
	Planning: activities associated with preparing for projects for
	implementation, from broad systems planning to project development
	activities.
	Preliminary engineering: work to create construction and
	environmental documents.
	Right of way: activities associated with investigating needs for use of land
	for the construction or operation of a project.
	Construction: activities associated with the physical construction of a
	project.
	Other: Activities for programs or projects not defined by one of the other
**	phase activities defined above.
Year	The programming year is the federal fiscal year funds are expected to be
	available for the project. The federal fiscal year begins October 1st of the year prior to the identified year (FFY 2018 is October 1, 2017 through
	September 30, 2018).
Fund Type	Description of the federal, state or local funds assigned to a project phase
Federal	Federal funding authority made available to a project to reimburse eligible
Amount	project related expenses.
Minimum	Funding required to be provided by the lead agency to qualify for the
Local Match	federal funding authority programmed to the project.
Other	Additional funding from non-federal sources identified as available to the
Amount	project.
Total Amount	The amount of funding programmed as available to the project within the
	timeframe of the 2015-2018 Metropolitan Transportation Improvement
	Program.
Estimated	This includes cost of the project spent prior to 2015 and costs that may be
Total Project	necessary to complete the project after 2018.
Cost	
YOE\$	All funds programmed in the FY15-18 MTIP are represented in year of
	expenditure (YOE) dollars.

List of Acronyms

AC Advance Construct (State Fund Type)

ADA Americans with Disabilities Act

AQMA Air Quality Maintenance Area

ARTS All Roads Transportation Safety

ATMS Advanced Traffic Management System

CAAA Clean Air Act Amendments of 1990 (Federal)

CMAQ Congestion Mitigation and Air Quality (Federal Program/Fund Type)

CONS Construction (Project Phase)

DEIS Draft Environmental Impact Statement

DEQ Department of Environmental Quality (State)

DOA Design Option Alternatives (Project Phase)

EPA Environmental Protection Agency

FAST Fixing America's Surface Transportation (Federal Authorization Bill)

FDE Final Design and Engineering (Project Phase)

FEIS Final Environmental Impact Statement

FFO Full Federal Oversight

FHWA Federal Highway Administration

FTA Federal Transit Administration

HCT High-Capacity Transit

HOV High-Occupancy Vehicle

HSIP Highway Safety Improvement Program (Federal Program/Fund Type)

IOF Immediate Opportunity Fund (State Fund Type)

ISTEA Intermodal Surface Transportation Efficiency Act of 1991 (Federal Authorization Bill)

ITS Intelligent Transportation System

JPACT Joint Policy Advisory Committee on Transportation

JTA Jobs and Transportation Act (State Program and Fund Type)

LCDC Land Conservation and Development Commission (State)

LOS Level of Service

LRT Light Rail Transit (MAX)

MAP-21 Moving Ahead Towards Progress in the 21st Century (Federal Authorization Bill)

MAX Metropolitan Area Express (TriMet's Light Rail System)

MIS Major Investment Study

MPO Metropolitan Planning Organization (Metro)

MSTIP Major Streets Improvement Program

MTIP Metropolitan Transportation

Improvement Program

NAAQS National Ambient Air Quality Standards (Federal)

NEPA National Environmental Protection Act (Federal)

NHFP National Highway Freight Program (Federal Program/Fund Type)

NHPP National Highway Performance Program (Federal Program/Fund Type)

NHS National Highway System

OAR Oregon Administrative Rules

ODOT Oregon Department of Transportation (State)

ORS Oregon Revised Statutes (State)

OTC Oregon Transportation Commission (State)

PD Project Development (Project Phase)

PE Preliminary Engineering (Project Phase)

PERC Public Engagement Review Committee

RFP Regional Framework Plan (Metro)

ROW Right-of-Way (Project Phase)

RTC Regional Transportation Council (MPO for Southwest Washington)

RTO Regional Travel Options (Metro Program)

RTP Regional Transportation Plan (Metro)

RUGGO Regional Urban Growth Goals and Objectives (Metro)

SIP Oregon State (Air Quality) Implementation Plan

SMART South Metro Area Regional Transit (Wilsonville)

SOV Single-Occupancy Vehicle

SPR State Planning and Research (Federal Program/Fund Type)

STBG Surface Transportation Block Grant (Federal Program/Fund Type)

STIP Statewide Transportation Improvement Program

STP Surface Transportation Program (Federal Fund Type)

TA Transportation Alternatives (Federal Program/Fund Type)

TAZ Transportation Analysis Zones

TCM Transportation Control Measures

TDM Transportation Demand Management

TMA Transportation Management Area (Federal)

TMA Transportation Management Association (Local)

TOD Transit-Oriented Development **TPAC** Transportation Policy Alternatives Committee (Regional)

TPR Transportation Planning Rule (State)

TRILOC TriMet Local Funds

TriMet Tri-County Metropolitan Transportation District

TSM Transportation System Management

TSMO Transportation System Management and

Operations (Metro Program)

USDOT United States Department of

Transportation

VMT Vehicle Miles Traveled

 $\textbf{WSDOT} \ \textbf{Washington} \ \textbf{State} \ \textbf{Department} \ \textbf{of}$

Transportation

YOE Year of Expenditure (dollars)

Current Approved Project list with Approved Amendments



LEAD AGENCY		Beav	erton						
PROJEC	CT NAME	OR21	OR210: SW Scholls Ferry Rd to SW Hall ITS						
Proje	ect IDs		Projec	t Description			Project Type		
ODOT KEY	21121	Throug	Through this project the city of Beaverton will implement Adaptive Signal Control						
MTIP ID	71018	1					System		
WITTE ID	71016	1					Management		
RTP ID							Operations		
Ph	nase	Year	Fund Type	Federal	Minimum	Other	Total Amount		
				Amount	Local Match	Amount			
Preliminary	engineering	2020	STP-Urban	\$134,595	\$15,405	\$0	\$150,000		
Other		2020	STP-Urban	\$310,466	\$35,534	\$0	\$346,000		
Constructio	n	2021	STP-Urban	\$304,939	\$34,902	\$0	\$339,841		
	FY 18-21 Totals				\$85,841	\$0	\$835,841		
							-		
		Е	Estimated Project Cost (YOE\$)	\$750,000	\$85,841	\$0	\$835,841		

LEAD A	LEAD AGENCY		erton				
PROJEC	CT NAME	SYSTI	EMIC SIGNALS AND ILLUMINAT	ION (BEAVERTO	ON)		
Proje	ect IDs		Projec	t Description			Project Type
ODOT KEY	20374		projects at various locations. W	•	·		Roadway and
MTIP ID	70956		oike and pedestrian improveme gs; striping; medians; utility relo		_	_	bridge
RTP ID					, ,		
Ph	nase	Year	Fund Type	Federal	Minimum	Other	Total Amount
				Amount	Local Match	Amount	
Preliminary	engineering	2019	HSIP (100%)	\$263,657	\$0	\$22,243	\$285,900
Purchase rig	ght of way	2020	ACP0 (100%)	\$32,277	\$0	\$2,723	\$35,000
Constructio	n	2021	HSIP (100%)	\$1,614,496	\$0	\$136,204	\$1,750,700
FY 18-21 Totals			\$1,910,430	\$0	\$161,170	\$2,071,600	
					-		
		E	stimated Project Cost (YOE\$)	\$1,910,430	\$0	\$161,170	\$2,071,600

LEAD AGENCY		Clack	amas County					
PROJEC	CT NAME	232n	232nd Drive at MP 0.3					
Proje	ect IDs		Projec	t Description			Project Type	
ODOT KEY	21221		232nd Dr in Clackamas County	Roadway and				
MTIP ID	71038		SE232nd Dr intersection Emerg ruct and reinforce roadway	gency Relief Res	ponse to stabili	ze	bridge	
RTP ID			·					
Ph	nase	Year	Fund Type	Federal	Minimum	Other	Total Amount	
				Amount	Local Match	Amount		
Preliminary	engineering	2018	Emergency Relief	\$224,325	\$25,675	\$0	\$250,000	
Purchase rig	ght of way	2019	Emergency Relief	\$26,919	\$3,081	\$0	\$30,000	
Constructio	n	2020	Emergency Relief	\$264,704	\$30,297	\$0	\$295,001	
	FY 18-21 Totals				\$59,053	\$0	\$575,001	
		Е	stimated Project Cost (YOE\$)	\$515,948	\$59,053	\$0	\$575,001	

Friday, March 01, 2019 Page 1 of 94

Current Approved Project list with Approved Amendments



LEAD AGENCY		Clack	amas County					
PROJEC	CT NAME	Clack	Clackamas County Regional Freight ITS Project					
Proje	ect IDs		Projec	t Description			Project Type	
ODOT KEY	18001		es the reliability of the regiona	• ,		•	Roadway and	
MTIP ID	70478	delay ir	n known congested areas thoug	th a variety of IT	'S system enhar	ncements.	bridge	
RTP ID								
Ph	nase	Year	Fund Type	Federal	Minimum	Other	Total Amount	
				Amount	Local Match	Amount		
Preliminary	engineering	2018	STP-Urban	\$311,542	\$35,657	\$0	\$347,199	
Constructio	n	2020	STP-Urban	\$1,524,620	\$174,500	\$0	\$1,699,120	
			FY 18-21 Totals	\$1,836,162	\$210,157	\$0	\$2,046,319	
	Prior Years' Totals				\$21,041	\$0	\$204,879	
		E	stimated Project Cost (YOE\$)	\$2,020,000	\$231,198	\$0	\$2,251,198	

LEAD /	AGENCY	Clack	amas County					
PROJEC	CT NAME	Jennii	Jennings Ave: OR 99E to Oatfield Rd					
Proje	ect IDs		Projec	t Description			Project Type	
ODOT KEY	19276	The project will construct curb tight sidewalks and bike lanes along Jennings Ave					Pedestrian	
MTIP ID	70674	betwee	etween OR 99E (McLoughlin Blvd) and Oatfield Rd.					
RTP ID		1						
Ph	nase	Year	Fund Type	Federal	Minimum	Other	Total Amount	
				Amount	Local Match	Amount		
Purchase rig	ght of way	2020	STP-Urban	\$403,785	\$46,215	\$0	\$450,000	
Constructio	n	2021	STP-Urban	\$2,638,253	\$301,960	\$0	\$2,940,213	
			FY 18-21 Totals	\$3,042,038	\$348,175	\$0	\$3,390,213	
Prior Years' Totals				\$583,245	\$66,755	\$0	\$650,000	
		E	stimated Project Cost (YOE\$)	\$3,625,283	\$414,930	\$0	\$4,040,213	

LEAD A	AGENCY	Clack	camas County					
PROJEC	CT NAME	SE Jer	SE Jennings Ave at Addie St (Clackamas)					
Proje	ect IDs		Projec	t Description			Project Type	
ODOT KEY	20476	Install	traffic separators in various loc	ations in Portla	nd with associat	ted striping;	Roadway and	
MTIP ID	71004	illumina	ation; and signal coordination v	bridge				
RTP ID								
Ph	nase	Year	Fund Type	Federal	Minimum	Other	Total Amount	
				Amount	Local Match	Amount		
Preliminary	engineering	2018	HSIP (100%)	\$14,300	\$0	\$0	\$14,300	
Constructio	n	2020	HSIP (100%)	\$23,100	\$0	\$0	\$23,100	
			FY 18-21 Totals	\$37,400	\$0	\$0	\$37,400	
				·				
		E	stimated Project Cost (YOE\$)	\$37,400	\$0	\$0	\$37,400	

Friday, March 01, 2019 Page 2 of 94

Current Approved Project list with Approved Amendments



LEAD AGENCY		Clack	kamas County						
PROJEC	T NAME	Sunri	Sunrise System: Industrial Area Freight Access						
Proje	ect IDs		Projec	t Description			Project Type		
ODOT KEY	19354	-	oject will construct a new two-	_	Roadway and				
MTIP ID	70681		the Clackamas Industrial Area and a multiuse path connecting to the I-205 bridge ultiuse path.						
RTP ID									
Ph	nase	Year	Fund Type	Federal	Minimum	Other	Total Amount		
				Amount	Local Match	Amount			
Construction	n	2019	STP-Urban	\$8,267,000	\$946,195	\$0	\$9,213,195		
			FY 18-21 Totals	\$8,267,000	\$946,195	\$0	\$9,213,195		
		Е	Stimated Project Cost (YOE\$)	\$8,267,000	\$946,195	\$0	\$9,213,195		

LEAD /	AGENCY	Clack	amas County				
PROJEC	CT NAME	SYSTE	SYSTEMIC SIGNALS AND ILLUMINATION (CLACKAMAS)				
Proje	ect IDs		Projec	t Description			Project Type
ODOT KEY	20336	Safety	projects at various locations. W	Roadway and			
MTIP ID	70951	1	ike and pedestrian improveme gs; striping; medians; utility relo		. •	. • .	bridge
RTP ID							
Ph	nase	Year	Fund Type	Federal	Minimum	Other	Total Amount
				Amount	Local Match	Amount	
Preliminary	engineering	2019	HSIP (100%)	\$161,938	\$0	\$13,662	\$175,600
Purchase rig	ght of way	2020	ACP0 (100%)	\$17,983	\$0	\$1,517	\$19,500
Other		2020	HSIP (100%)	\$2,674	\$0	\$226	\$2,900
Constructio	n	2021	HSIP (100%)	\$830,810	\$0	\$70,090	\$900,900
FY 18-21 Totals			\$1,013,405	\$0	\$85,495	\$1,098,900	
	Estimated Project Cost (YOE\$)				\$0	\$85,495	\$1,098,900

LEAD A	AGENCY	Gres	ham						
PROJEC	CT NAME	Divisi	Division Street Corridor Improvements (Gresham)						
Proje	ect IDs		Projec	t Description			Project Type		
ODOT KEY	16986	Constr	uct sidewalks and bicycle lanes	between	Trail				
MTIP ID	70542	Gresha	sham/Fairview Trail and NW Wallula Ave.						
RTP ID									
Ph	nase	Year	Fund Type	Federal	Minimum	Other	Total Amount		
				Amount	Local Match	Amount			
Preliminary	engineering	2018	LOCAL	\$0	\$0	\$100,000	\$100,000		
			FY 18-21 Totals	\$0	\$0	\$100,000	\$100,000		
			Prior Years' Totals	\$161,514	\$18,486	\$0	\$180,000		
		E	stimated Project Cost (YOE\$)	\$161,514	\$18,486	\$100,000	\$280,000		

Friday, March 01, 2019 Page 3 of 94

Current Approved Project list with Approved Amendments



LEAD /	LEAD AGENCY Gresham								
PROJEC	T NAME	East I	East Metro Connections ITS						
Proje	ect IDs		Projec	t Description			Project Type		
ODOT KEY	18306		e traffic signal hardware and co	mmunications:	intsall changea	ble message	Transportation		
MTIP ID	70609	sign.					System Management		
RTP ID							Operations		
Ph	nase	Year	Fund Type	Federal	Minimum	Other	Total Amount		
				Amount	Local Match	Amount			
Other		2018	OTHER - LOCAL	\$0	\$0	\$95,150	\$95,150		
Other		2018	CMAQ - State	\$67,298	\$7,703	\$0	\$75,001		
Constructio	n	2018	ACP0 - Advance CN	\$464,161	\$53,125	\$0	\$517,286		
Constructio	n	2018	OTHER	\$0	\$0	\$642,564	\$642,564		
			FY 18-21 Totals	\$531,459	\$60,828	\$737,714	\$1,330,001		
			Prior Years' Totals	\$318,542	\$36,459	\$0	\$355,001		
		E	stimated Project Cost (YOE\$)	\$850,001	\$97,287	\$737,714	\$1,685,002		

LEAD AGENCY		Gres	ham					
PROJEC	CT NAME	East I	East Multnomah County Road Connection ITS					
Proje	ect IDs		Projec	t Description			Project Type	
ODOT KEY	21195		a VMS sign along NB US126 nea			rs of the	Transportation	
MTIP ID	71015	travel t	imes along four major north/so	outh routes thro	ugh Gresham.		System Management	
RTP ID							Operations	
Ph	nase	Year	Fund Type	Federal	Minimum	Other	Total Amount	
				Amount	Local Match	Amount		
Other		2018	STP-Urban	\$98,703	\$11,297	\$0	\$110,000	
Preliminary	engineering	2019	STP-Urban	\$134,595	\$15,405	\$0	\$150,000	
Constructio	n	2020	STP-Urban	\$384,044	\$43,956	\$0	\$428,000	
	FY 18-21 Totals				\$70,658	\$0	\$688,000	
		Е	stimated Project Cost (YOE\$)	\$617,342	\$70,658	\$0	\$688,000	

LEAD A	LEAD AGENCY		nam						
PROJEC	CT NAME	NE Cleveland Ave.: SE Stark St - NE Burnside							
Proje	ect IDs		Projec	t Description			Project Type		
ODOT KEY	20808	Providi	ing bike lanes sidewalks curbs a	ind gutters.			Roads and Bridges		
MTIP ID	70878								
RTP ID		1							
Pł	nase	Year	Fund Type	Federal	Minimum	Other	Total Amount		
				Amount	Local Match	Amount			
Preliminary	engineering	2019	STBG-URBAN	\$451,491	\$51,675	\$0	\$503,166		
Purchase rig	ght of way	2021	CMAQ - State	\$376,569	\$43,100	\$0	\$419,669		
Constructio	n	2021	CMAQ - State	\$2,313,096	\$264,744	\$687,528	\$3,265,368		
			FY 18-21 Totals	\$3,141,156	\$359,519	\$687,528	\$4,188,203		
	Estimated Project Cost (YOE\$)				\$359,519	\$687,528	\$4,188,203		

Friday, March 01, 2019 Page 4 of 94

Current Approved Project list with Approved Amendments



LEAD AGENCY		Gres	Gresham						
PROJEC	T NAME	NE Ka	NE Kane Drive at Kelly Creek Culvert						
Proje	ect IDs		Projec	t Description			Project Type		
ODOT KEY	19787		Kane Dr at Kelly Creek Culvert		•	•	Roadway and		
MTIP ID	70850	_	g temporary culvert. Install new ny. Work includes upstream resi		•		bridge		
RTP ID		(Emerg	ency Rel)		•	•			
Ph	iase	Year	Fund Type	Federal	Minimum	Other	Total Amount		
				Amount	Local Match	Amount			
Other		2018	Emergency Relief	\$448,650	\$51,350	\$0	\$500,000		
Constructio	n	2018	Emergency Relief	\$3,416,021	\$390,979	\$0	\$3,807,000		
			FY 18-21 Totals	\$3,864,671	\$442,329	\$0	\$4,307,000		
Prior Years' Totals				\$1,317,237	\$150,764	\$0	\$1,468,001		
		E	stimated Project Cost (YOE\$)	\$5,181,908	\$593,093	\$0	\$5,775,001		

LEAD AGENCY		Gres	Gresham						
PROJEC	CT NAME	Sandy Blvd: NE 181st Ave to E Gresham City Limit							
Proje	ect IDs		Projec	t Description			Project Type		
ODOT KEY	19279	-	oject will construct multimodal	_		•	Roadway and		
MTIP ID	70684	along S	andy Boulevard between 181st	Avenue and ea	ist Gresham city	/ limits.	bridge		
RTP ID	10443								
Pł	nase	Year	Fund Type	Federal	Minimum	Other	Total Amount		
				Amount	Local Match	Amount			
Purchase rig	ght of way	2018	STP-Urban	\$462,806	\$52,970	\$0	\$515,776		
Other		2019	ACP0 - Advance CN	\$134,595	\$15,405	\$0	\$150,000		
Constructio	n	2019	ACP0 - Advance CN	\$298,350	\$34,147	\$0	\$332,497		
Constructio	n	2019	STP-Urban	\$2,091,000	\$239,324	\$0	\$2,330,324		
FY 18-21 To			FY 18-21 Totals	\$2,986,751	\$341,846	\$0	\$3,328,597		
	Prior Years' Totals			\$596,350	\$68,255	\$0	\$664,605		
	-	E	stimated Project Cost (YOE\$)	\$3,583,101	\$410,101	\$0	\$3,993,202		

LEAD AGENCY		Нарр	y Valley						
PROJEC	T NAME	SE 129th Avenue - Bike Lane and Sidewalk Project							
Proje	ect IDs		Project Description						
ODOT KEY	19280	The pr	oject will build a sidewalk and a	Roadway and					
MTIP ID	70683						bridge		
RTP ID	10081								
Ph	nase	Year	Fund Type	Federal	Minimum	Other	Total Amount		
				Amount	Local Match	Amount			
Purchase rig	ght of way	2019	TAP Metro	\$89,730	\$10,270	\$0	\$100,000		
Constructio	n	2020	OTHER	\$0	\$0	\$339,901	\$339,901		
Constructio	n	2020	STP-Urban	\$1,738,727	\$199,005	\$0	\$1,937,732		
Constructio	n	2020	TAP Metro	\$474,104	\$54,263	\$0	\$528,367		
FY 18-21 Totals				\$2,302,561	\$263,538	\$339,901	\$2,906,000		
Prior Years' Tot			Prior Years' Totals	\$803,084	\$91,917	\$0	\$895,001		
		Е	stimated Project Cost (YOE\$)	\$3,105,645	\$355,455	\$339,901	\$3,801,001		

Friday, March 01, 2019 Page 5 of 94

Current Approved Project list with Approved Amendments



LEAD A	AGENCY	Hills	ooro							
PROJEC	T NAME	Oak a	Oak and Baseline: SW Adams - SE 10th at Maple to Main St							
Proje	ect IDs		Projec	t Description			Project Type			
ODOT KEY	18004		ak/Baseline road diet will enhar	Pedestrian						
MTIP ID	70497		es reducing vehicle speeds possi to 2 lanes (on each street) and							
RTP ID			on 5 to 2 lanes (on each street) and improving peacestrain and bicycle access.							
Ph	ase	Year	Fund Type	Federal Amount	Minimum Local Match	Other Amount	Total Amount			
Planning		2019	STP-Urban	\$500,000	\$57,227	\$0	\$557,227			
			FY 18-21 Totals	\$500,000	\$57,227	\$0	\$557,227			
		E	Estimated Project Cost (YOE\$)	\$500,000	\$57,227	\$0	\$557,227			

LEAD /	AGENCY	King C	King City						
PROJEC	T NAME	OR99W	OR99W: SW Royalty Parkway - SW Durham Rd (King City)						
Proje	ect IDs		Projec	t Description			Project Type		
ODOT KEY	18807		OR99W near King City fill sidewalk gaps to connect the City to OR99W corridor						
MTIP ID	70769		se access to transportation im center and enhance overall li		otions promote	vitality within			
RTP ID				•					
Ph	nase	Year	Fund Type	Federal Amount	Minimum Local Match	Other Amount	Total Amount		
Constructio	n	2018	BIKEWAYS	\$0	\$0	\$65,096	\$65,096		
Constructio	n	2018	TAP Metro	\$571,708	\$65,435	\$0	\$637,143		
Constructio	n	2018	OTHER - LOCAL	\$0	\$0	\$20,407	\$20,407		
			FY 18-21 Totals	\$571,708	\$65,435	\$85,503	\$722,646		
			Prior Years' Totals	\$342,130	\$39,158	\$15,313	\$396,601		
	<u> </u>	Est	timated Project Cost (YOE\$)	\$913,838	\$104,593	\$100,816	\$1,119,247		

LEAD A	AGENCY	Metr	0						
PROJEC	TNAME	2020	2020 TSMO Strategy Planning Update						
Proje	ect IDs		Projec	t Description			Project Type		
ODOT KEY	21411	The TS	MO Strategy Update will position	on the region fo	or increasing lev	els of	Transportation		
MTIP ID	71064		nation to manage the transport of operations environment and s	•	- .	• .	System Management		
RTP ID		year 20	-		·		Operations		
Ph	ase	Year	Fund Type	Federal	Minimum	Other	Total Amount		
				Amount	Local Match	Amount			
Planning		2019	STP-Urban	\$271,728	\$31,100	\$0	\$302,828		
			FY 18-21 Totals	\$271,728	\$31,100	\$0	\$302,828		
	Estimated Project Cost (YOE\$)				\$31,100	\$0	\$302,828		

Friday, March 01, 2019 Page 6 of 94

Current Approved Project list with Approved Amendments



LEAD A	AGENCY	Metr	·o						
PROJEC	T NAME	Corri	Corridor and Systems Planning (2018)						
Proje	ect IDs		Projec	t Description			Project Type		
ODOT KEY	19295		ors and Systems Planning Progr	•	_		System/corridor		
MTIP ID	70673		rs. Emphasizes the integration of a system needs functions desire		•		planning		
RTP ID		investn	nent strategies.	•					
Ph	iase	Year	Fund Type	Federal	Minimum	Other	Total Amount		
				Amount	Local Match	Amount			
Planning		2018	STP-Urban	\$522,610	\$59,815	\$0	\$582,425		
FY 18-21 Totals				\$522,610	\$59,815	\$0	\$582,425		
		Е	Estimated Project Cost (YOE\$)	\$522,610	\$59,815	\$0	\$582,425		

LEAD A	AGENCY	Metr	0					
PROJEC	T NAME	Corridor and Systems Planning (2019)						
Proje	ect IDs		Projec	t Description			Project Type	
ODOT KEY	20887	Corrido	ors and Systems Planning Progr	am conducts pl	anning level wo	rk in	System/corridor	
MTIP ID	70871		rs. Emphasizes the integration of system needs functions desire		•		planning	
RTP ID		7 -	nent strategies.					
Ph	ase	Year	Fund Type	Federal	Minimum	Other	Total Amount	
				Amount	Local Match	Amount		
Planning		2019	STBG-URBAN	\$536,391	\$61,392	\$0	\$597,783	
FY 18-21 Totals				\$536,391	\$61,392	\$0	\$597,783	
		E	stimated Project Cost (YOE\$)	\$536,391	\$61,392	\$0	\$597,783	

LEAD AGENCY		Metr	·o						
PROJEC	T NAME	Corri	Corridor and Systems Planning (2020)						
Proje	ect IDs		Projec	t Description			Project Type		
ODOT KEY	ODOT KEY 20888 Corridors and Systems Planning Progra				anning level wo	rk in	System/corridor		
MTIP ID	70871		rs. Emphasizes the integration of system needs functions desire		-		planning		
RTP ID		investn	nent strategies.	•					
Ph	iase	Year	Fund Type	Federal	Minimum	Other	Total Amount		
				Amount	Local Match	Amount			
Planning		2020	STBG-URBAN	\$552,539	\$63,241	\$0	\$615,780		
			FY 18-21 Totals	\$552,539	\$63,241	\$0	\$615,780		
		Estimated Project Cost (YOE\$) \$552,539 \$63,241			\$63,241	\$0	\$615,780		

Friday, March 01, 2019 Page 7 of 94

Current Approved Project list with Approved Amendments



LEAD A	AGENCY	Metr	0						
PROJEC	T NAME	Corri	Corridor and Systems Planning (2021)						
Proje	ect IDs		Projec	t Description			Project Type		
ODOT KEY	20889		ors and Systems Planning Progr	•	_		System/corridor		
MTIP ID	70871		rs. Emphasizes the integration of all system needs functions desire		•		planning		
RTP ID		investn	nent strategies.	•					
Ph	ase	Year	Fund Type	Federal Amount	Minimum Local Match	Other Amount	Total Amount		
Planning		2021	STBG-URBAN	\$571,070	\$65,362	\$0	\$636,432		
FY 18-21 Totals				\$571,070	\$65,362	\$0	\$636,432		
			stimated Project Cost (YOE\$)	\$571,070	\$65,362	\$0	\$636,432		

LEAD A	AGENCY	Metr	0						
PROJEC	T NAME	Metr	Metro Transportation Options (FFY 18-20)						
Proje	ect IDs		Projec	t Description			Project Type		
ODOT KEY	21312		mental funding from ODOT sup		292 - FY 2018 N	1etro RTO	Regional travel		
MTIP ID	71055	prograi	m (from ODOT Keys 20582 2058	33 & 20584)			options		
RTP ID									
Ph	ase	Year	Fund Type	Federal	Minimum	Other	Total Amount		
				Amount	Local Match	Amount			
Other		2018	STBG - STATE	\$590,720	\$67,611	\$0	\$658,331		
FY 18-21 Totals				\$590,720	\$67,611	\$0	\$658,331		
Estimated Project Cost (\$590,720	\$67,611	\$0	\$658,331		

LEAD /	AGENCY	Metr	Metro						
PROJEC	CT NAME	Portland Metro Planning SFY19							
Project IDs			Projec	t Description			Project Type		
ODOT KEY	21271	For Me	tro annual MPO planning fund	s for federal fisc	cal year 2019 in	support of	Other		
MTIP ID	71053	UPWP a	and other planning activities th	e MPO is requir	ed to complete				
RTP ID									
Ph	nase	Year	Fund Type	Federal	Minimum	Other	Total Amount		
				Amount	Local Match	Amount			
Planning		2018	STP-Urban	\$2,429,343	\$278,049	\$0	\$2,707,392		
Planning		2018	Metro Planning (Z450)	\$2,192,877	\$250,985	\$0	\$2,443,862		
Planning		2018	5303	\$575,307	\$65,846	\$0	\$641,153		
FY 18-21 Totals			FY 18-21 Totals	\$5,197,527	\$594,880	\$0	\$5,792,407		
		E	stimated Project Cost (YOE\$)	\$5,197,527	\$594,880	\$0	\$5,792,407		

Friday, March 01, 2019 Page 8 of 94

Current Approved Project list with Approved Amendments



LEAD AGENCY		Metr	0						
PROJEC	CT NAME	PORT	PORTLAND METRO PLANNING SFY20						
Proje	ect IDs		Projec	t Description			Project Type		
ODOT KEY	20595	Portlar	nd Metro MPO planning funds f	or Federal fisca	l year 2019. Pr	ojects will be	Other		
MTIP ID	70984	selected	d in the future through the MP	O process.					
RTP ID		1							
Ph	nase	Year	Fund Type	Federal	Minimum	Other	Total Amount		
				Amount	Local Match	Amount			
Planning		2019	Metro Planning (Z450)	\$1,907,827	\$218,359	\$0	\$2,126,186		
Planning		2019	Metro PL (5303)	\$618,917	\$70,838	\$0	\$689,755		
FY 18-21 To				\$2,526,744	\$289,197	\$0	\$2,815,941		
		E	stimated Project Cost (YOE\$)	\$2,526,744	\$289,197	\$0	\$2,815,941		

LEAD /	AGENCY	Metr	0						
PROJEC	CT NAME	PORT	PORTLAND METRO PLANNING SFY21						
Proje	ect IDs		Projec	t Description			Project Type		
ODOT KEY 20596 Portland Metro MPO planning fu			nd Metro MPO planning funds f	or Federal fisca	l year 2020. Pro	ojects will be	Other		
MTIP ID	70985	selecte	d in the future through the MP	O process.					
RTP ID									
Ph	nase	Year	Fund Type	Federal Amount	Minimum Local Match	Other Amount	Total Amount		
Planning		2020	Metro Planning (Z450)	\$1,907,827	\$218,359	\$0	\$2,126,186		
Planning		2020	Metro PL (5303)	\$618,917	\$70,838	\$0	\$689,755		
			FY 18-21 Totals	\$2,526,744	\$289,197	\$0	\$2,815,941		
		E	stimated Project Cost (YOE\$)	\$2,526,744	\$289,197	\$0	\$2,815,941		

LEAD	AGENCY	Motr	20						
			Metro						
PROJEC	CT NAME	PORT	PORTLAND METRO PLANNING SFY22						
Proje	ect IDs		Projec	t Description			Project Type		
ODOT KEY 20597 Portland Metro MPO planning funds for					l year 2021. Pro	ojects will be	Other		
MTIP ID	70986	selecte	d in the future through the MP	O process.					
RTP ID									
Ph	nase	Year	Fund Type	Federal	Minimum	Other	Total Amount		
				Amount	Local Match	Amount			
Planning		2021	Metro PL (5303)	\$618,917	\$70,838	\$0	\$689,755		
Planning		2021	Metro Planning (Z450)	\$1,907,827	\$218,359	\$0	\$2,126,186		
FY 18			FY 18-21 Totals	\$2,526,744	\$289,197	\$0	\$2,815,941		
		<u> </u>							
		E	stimated Project Cost (YOE\$)	\$2,526,744	\$289,197	\$0	\$2,815,941		

Friday, March 01, 2019 Page 9 of 94

Current Approved Project list with Approved Amendments



LEAD AGENCY		Metr	0						
PROJEC	T NAME	Regio	Regional Freight Studies						
Proje	ect IDs		Projec	t Description			Project Type		
ODOT KEY	20897	Region	al freight and economic develo	pment planning	g projects and s	tudies.	Roadway and		
MTIP ID	70889						bridge		
RTP ID	11103								
Ph	ase	Year	Fund Type	Federal Amount	Minimum Local Match	Other Amount	Total Amount		
Planning		2020	STBG-URBAN	\$210,000	\$24,035	\$0	\$234,035		
FY 18-21 Totals			FY 18-21 Totals	\$210,000	\$24,035	\$0	\$234,035		
		E	stimated Project Cost (YOE\$)	\$210,000	\$24,035	\$0	\$234,035		

LEAD A	AGENCY	Metr	·0						
PROJEC	PROJECT NAME		Regional MPO Planning (2019)						
Proje	ect IDs		Projec	t Description			Project Type		
ODOT KEY	20875	Fundin	ng for Metro to meet Metropoli	tan Planning Or	ganization man	idates	Other		
MTIP ID	70872	establis	shed through the federal regula	tions.					
RTP ID									
Ph	ase	Year	Fund Type	Federal	Minimum	Other	Total Amount		
				Amount	Local Match	Amount			
Planning		2019	STBG-URBAN	\$1,280,834	\$146,597	\$0	\$1,427,431		
FY 18-21 Totals			\$1,280,834	\$146,597	\$0	\$1,427,431			
		_							
		E	Estimated Project Cost (YOE\$)	\$1,280,834	\$146,597	\$0	\$1,427,431		

LEAD A	AGENCY	Metr	0						
PROJEC	CT NAME	Regio	Regional MPO Planning (2020)						
Proje	Project IDs		Projec	t Description			Project Type		
ODOT KEY	20876	Fundin	g for Metro to meet Metropoli	tan Planning Or	ganization man	dates	Other		
MTIP ID	70872	establis	shed through the federal regula	tions.					
RTP ID									
Ph	nase	Year	Fund Type	Federal	Minimum	Other	Total Amount		
				Amount	Local Match	Amount			
Planning		2020	STBG-URBAN	\$1,319,289	\$150,999	\$0	\$1,470,288		
FY 18-21 To			FY 18-21 Totals	\$1,319,289	\$150,999	\$0	\$1,470,288		
	·	E	stimated Project Cost (YOE\$)	\$1,319,289	\$150,999	\$0	\$1,470,288		

Friday, March 01, 2019 Page 10 of 94

Current Approved Project list with Approved Amendments



LEAD A	AGENCY	Metr	·o							
PROJEC	T NAME	Regio	Regional MPO Planning (2021)							
Proje	ect IDs		Projec	t Description			Project Type			
ODOT KEY	20877		ng for Metro to meet Metropoli	•	ganization man	dates	Other			
MTIP ID	70872	establis	shed through the federal regula	itions.						
RTP ID										
Ph	ase	Year	Fund Type	Federal	Minimum	Other	Total Amount			
				Amount	Local Match	Amount				
Planning		2021	STBG-URBAN	\$1,359,877	\$155,644	\$0	\$1,515,521			
FY 18-21 Totals			\$1,359,877	\$155,644	\$0	\$1,515,521				
		E	Estimated Project Cost (YOE\$)	\$1,359,877	\$155,644	\$0	\$1,515,521			

LEAD A	AGENCY	Metr	·O							
PROJEC	T NAME	Regio	Regional Safe Routes to Schools Program (RTO)							
Proje	ect IDs		Projec	t Description			Project Type			
ODOT KEY	20896	Grant	funding program to support ed	ucation and end	ouragement ef	forts aimed	Regional travel			
MTIP ID	70892	at help	ing children walk and bicycle to	school.			options			
RTP ID										
Ph	ase	Year	Fund Type	Federal	Minimum	Other	Total Amount			
				Amount	Local Match	Amount				
Other		2019	STBG-URBAN	\$1,500,000	\$171,682	\$0	\$1,671,682			
FY 18-21 Totals				\$1,500,000	\$171,682	\$0	\$1,671,682			
	-	E	stimated Project Cost (YOE\$)	\$1,500,000	\$171,682	\$0	\$1,671,682			

LEAD A	AGENCY	Metr	·o							
PROJEC	T NAME	Regio	Regional Travel Options (2018)							
Proje	ect IDs		Projec	t Description			Project Type			
ODOT KEY	19292		gional Travel Options (RTO) pro	-	_	help	Regional travel			
MTIP ID	70672	diversit	y trip choices reduce pollution	and improve m	obility.		options			
RTP ID	11054									
Ph	iase	Year	Fund Type	Federal	Minimum	Other	Total Amount			
				Amount	Local Match	Amount				
Other		2019	STP-Urban	\$1,786,808	\$204,508	\$0	\$1,991,316			
FY 18-21 Totals			FY 18-21 Totals	\$1,786,808	\$204,508	\$0	\$1,991,316			
		E	stimated Project Cost (YOE\$)	\$1,786,808	\$204,508	\$0	\$1,991,316			

Friday, March 01, 2019 Page 11 of 94

Current Approved Project list with Approved Amendments



LEAD A	AGENCY	Metr	·o							
PROJEC	T NAME	Regio	Regional Travel Options (2019)							
Proje	ect IDs		Projec	t Description			Project Type			
ODOT KEY	20878		egional Travel Options (RTO) pro	•	•	help	Regional travel			
MTIP ID	70873	diversit	y trip choices reduce pollution	and improve m	obility.		options			
RTP ID										
Ph	ase	Year	Fund Type	Federal	Minimum	Other	Total Amount			
				Amount	Local Match	Amount				
Other		2019	STBG-URBAN	\$2,522,896	\$288,757	\$0	\$2,811,653			
FY 18-21 Totals				\$2,522,896	\$288,757	\$0	\$2,811,653			
Estimated Project Cost				\$2,522,896	\$288,757	\$0	\$2,811,653			

LEAD A	AGENCY	Metr	·O							
PROJEC	T NAME	Regio	Regional Travel Options (2020)							
Proje	ect IDs		Projec	t Description			Project Type			
ODOT KEY	20879	The Re	gional Travel Options (RTO) pro	ogram impleme	nts strategies to	help	Regional travel			
MTIP ID	70873	diversif	y trip choices reduce pollution	and improve m	obility.		options			
RTP ID										
Ph	nase	Year	Fund Type	Federal	Minimum	Other	Total Amount			
				Amount	Local Match	Amount				
Other		2020	STBG-URBAN	\$2,598,451	\$297,404	\$0	\$2,895,855			
FY 18-21 Totals			\$2,598,451	\$297,404	\$0	\$2,895,855				
_										
		Е	stimated Project Cost (YOE\$)	\$2,598,451	\$297,404	\$0	\$2,895,855			

LEAD A	AGENCY	Metr	·o							
PROJEC	T NAME	Regio	Regional Travel Options (2021)							
Proje	ect IDs		Projec	t Description			Project Type			
ODOT KEY	20880		gional Travel Options (RTO) pro	-	_	help	Regional travel			
MTIP ID	70873	diversit	y trip choices reduce pollution	and improve m	obility.		options			
RTP ID										
Ph	iase	Year	Fund Type	Federal	Minimum	Other	Total Amount			
				Amount	Local Match	Amount				
Other		2021	STBG-URBAN	\$2,676,405	\$306,327	\$0	\$2,982,732			
FY 18-21 Totals				\$2,676,405	\$306,327	\$0	\$2,982,732			
		Е	stimated Project Cost (YOE\$)	\$2,676,405	\$306,327	\$0	\$2,982,732			

Friday, March 01, 2019 Page 12 of 94

Current Approved Project list with Approved Amendments



LEAD A	AGENCY	Metr	0						
PROJEC	T NAME	Regio	Regional Travel Options Program (2016)						
Proje	ect IDs		Projec	t Description			Project Type		
ODOT KEY	19290		gional Travel Options (RTO) pro	•	•	help	Regional travel		
MTIP ID	70672	aiversii	y trip choices reduce pollution	and improve m	obility.		options		
RTP ID	11054								
Ph	ase	Year	Fund Type	Federal Amount	Minimum Local Match	Other Amount	Total Amount		
Other		2018	STP-Urban	\$1,752,348	\$200,564	\$0	\$1,952,912		
FY 18-21 Totals			FY 18-21 Totals	\$1,752,348	\$200,564	\$0	\$1,952,912		
		E	stimated Project Cost (YOE\$)	\$1,752,348	\$200,564	\$0	\$1,952,912		

LEAD A	AGENCY	Metr	0					
PROJEC	T NAME	Regional Travel Options Program (2017)						
Proje	ect IDs		Projec	t Description			Project Type	
ODOT KEY	19291	The Re	gional Travel Options (RTO) pro	ogram impleme	nts strategies to	help	Regional travel	
MTIP ID	70672	diversif	y trip choices reduce pollution	and improve m	obility.		options	
RTP ID	11054							
Ph	iase	Year	Fund Type	Federal	Minimum	Other	Total Amount	
				Amount	Local Match	Amount		
Other		2018	STP-Urban	\$1,769,576	\$202,536	\$0	\$1,972,112	
FY 18-21 To			FY 18-21 Totals	\$1,769,576	\$202,536	\$0	\$1,972,112	
						<u> </u>		
		Е	stimated Project Cost (YOE\$)	\$1,769,576	\$202,536	\$0	\$1,972,112	

LEAD A	AGENCY	Metr	0						
PROJEC	T NAME	Regio	Regional TSMO Program (2016)						
Proje	ect IDs		Projec	t Description			Project Type		
ODOT KEY	21039		te implementation of Regional			n and	Transportation		
MTIP ID	71008	manage	ement; performance data devel	opment and tra	acking		System Management		
RTP ID							Operations		
Ph	iase	Year	Fund Type	Federal	Minimum	Other	Total Amount		
				Amount	Local Match	Amount			
Other		2018	STP-Urban	\$60,000	\$6,867	\$0	\$66,867		
			FY 18-21 Totals	\$60,000	\$6,867	\$0	\$66,867		
		Е	stimated Project Cost (YOE\$)	\$60,000	\$6,867	\$0	\$66,867		

Friday, March 01, 2019 Page 13 of 94

Current Approved Project list with Approved Amendments



LEAD A	AGENCY	Metr	·o						
PROJEC	T NAME	Regio	Regional TSMO Program (2017)						
Proje	ect IDs		Projec	t Description			Project Type		
ODOT KEY	21038		ate implementation of Regional			n and	Transportation		
MTIP ID	71010	manag	ement; performance data devel	opment and tra	acking		System Management		
RTP ID							Operations		
Ph	nase	Year	Fund Type	Federal	Minimum	Other	Total Amount		
				Amount	Local Match	Amount			
Other		2019	STP-Urban	\$65,454	\$7,492	\$0	\$72,946		
FY 18-21 Totals				\$65,454	\$7,492	\$0	\$72,946		
		Е	Estimated Project Cost (YOE\$)	\$65,454	\$7,492	\$0	\$72,946		

LEAD /	AGENCY	Metr	·0						
PROJEC	T NAME	Regio	Regional TSMO Program 2018						
Proje	ect IDs		Projec	t Description			Project Type		
ODOT KEY	21041	Facilita	ate implementation of Regional	TSMO Plan; gra	ınt coordinatior	n and	Transportation		
MTIP ID	71012	manag	ement; performance data deve	lopment and tra	acking		System		
WITH 1D	71012	_					Management		
RTP ID							Operations		
Ph	nase	Year	Fund Type	Federal	Minimum	Other	Total Amount		
				Amount	Local Match	Amount			
Other		2019	STP-Urban	\$65,564	\$7,504	\$0	\$73,068		
			FY 18-21 Totals	\$65,564	\$7,504	\$0	\$73,068		
						•	_		
		E	Estimated Project Cost (YOE\$) \$65,564 \$7,504 \$0				\$73,068		

LEAD	ACENICV	Mote	•								
	AGENCY		Metro								
PROJEC	CT NAME	Transit Oriented Development Program (2018)									
Proje	ect IDs		Projec	t Description			Project Type				
ODOT KEY	19286	Local f	und portion Metro receives to t	he annual Meti	ro-TriMet TOD	STP and Local	Transit oriented				
MTIP ID	70670		xchange. The TOD program wo tions to create vibrant downtow	•	-		development				
RTP ID		helping	to change land use			•					
Ph	nase	Year	Fund Type	Federal	Minimum	Other	Total Amount				
				Amount	Local Match	Amount					
Other		2018	LOCAL	\$0	\$0	\$3,105,713	\$3,105,713				
			FY 18-21 Totals	\$0	\$0	\$3,105,713	\$3,105,713				
		E	stimated Project Cost (YOE\$)	\$0	\$0	\$3,105,713	\$3,105,713				

Friday, March 01, 2019 Page 14 of 94

Current Approved Project list with Approved Amendments



LEAD A	AGENCY	Metr	0							
PROJEC	TNAME	Trans	Transit Oriented Development Program (2019)							
Proje	ect IDs		Projec	t Description			Project Type			
ODOT KEY	20881		DD program works directly with	-	-		Transit oriented			
MTIP ID	70874		downtowns main streets and sas near transit.	tation areas by	helping to cha	nge land use	development			
RTP ID		•								
Ph	iase	Year	Fund Type	Federal Amount	Minimum Local Match	Other Amount	Total Amount			
Other		2019	LOCAL	\$0	\$0	\$3,190,169	\$3,190,169			
			FY 18-21 Totals	\$0	\$0	\$3,190,169	\$3,190,169			
	<u> </u>	_								
	·	Е	stimated Project Cost (YOE\$)	\$0	\$0	\$3,190,169	\$3,190,169			

LEAD A	AGENCY	Metr	0						
PROJEC	TNAME	Trans	Transit Oriented Development Program (2020)						
Proje	ect IDs		Projec	t Description			Project Type		
ODOT KEY	20882	Local f	und portion Metro receives to t	the annual Meti	ro-TriMet TOD	STP and Local	Transit oriented		
MTIP ID	70874		xchange. The TOD program wo tions to create vibrant downtow	•	•		development		
RTP ID		helping	to change land use			•			
Ph	ase	Year	Fund Type	Federal	Minimum	Other	Total Amount		
				Amount	Local Match	Amount			
Other		2020	LOCAL	\$0	\$0	\$3,286,135	\$3,286,135		
FY 18-21 Totals				\$0	\$0	\$3,286,135	\$3,286,135		
		<u>-</u>							
	-	E	stimated Project Cost (YOE\$)	\$0	\$0	\$3,286,135	\$3,286,135		

LEAD AGENCY		Metr	0								
PROJEC	T NAME	Trans	Transit Oriented Development Program (2021)								
Proje	ect IDs		Projec	t Description			Project Type				
ODOT KEY	20883	The TC	D program works directly with	developers and	l local jurisdicti	ons to create	Transit oriented				
MTIP ID	70874		downtowns main streets and sas near transit.	tation areas by	helping to cha	nge land use	development				
RTP ID]									
Ph	iase	Year	Fund Type	Federal	Minimum	Other	Total Amount				
				Amount	Local Match	Amount					
Other		2021	LOCAL	\$0	\$0	\$3,393,696	\$3,393,696				
			FY 18-21 Totals	\$0	\$0	\$3,393,696	\$3,393,696				
		_									
		E	stimated Project Cost (YOE\$)	\$0	\$0	\$3,393,696	\$3,393,696				

Friday, March 01, 2019 Page 15 of 94

Current Approved Project list with Approved Amendments

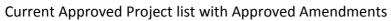


LEAD A	AGENCY	Metr	0						
PROJEC	T NAME	Trans	Transportation System Management & Operations (TSMO) Program 2018						
Proje	ect IDs		Projec	t Description			Project Type		
ODOT KEY	19289		ansportation System Managem	•	. ,		Transportation		
MTIP ID	70671		nates both the planning and impement and operations strategie		• .		System Management		
RTP ID	11104		and goods.			,	Operations		
Ph	nase	Year	Fund Type	Federal	Minimum	Other	Total Amount		
				Amount	Local Match	Amount			
Other		2020	STP-Urban	\$532,658	\$60,965	\$0	\$593,623		
			FY 18-21 Totals	\$532,658	\$60,965	\$0	\$593,623		
		Е	stimated Project Cost (YOE\$)	\$532,658	\$60,965	\$0	\$593,623		

LEAD A	AGENCY	Metr	·0				
PROJEC	T NAME	Transportation System Mgmt Operations/ITS (2019)					
Proje	ect IDs		Projec	t Description			Project Type
ODOT KEY	20884	Provid	e strategic and collaborative pr	ogram manager	ment including	coordination	Transportation
MTIP ID	70875	of activ	rities for TransPort TSMO comm	nittee;			System
WITH ID	70873						Management
RTP ID	11104						Operations
Ph	nase	Year	Fund Type	Federal	Minimum	Other	Total Amount
				Amount	Local Match	Amount	
Other		2020	STBG-URBAN	\$1,693,574	\$193,837	\$0	\$1,887,411
FY 18-21 Totals			\$1,693,574	\$193,837	\$0	\$1,887,411	
						•	
		E	Estimated Project Cost (YOE\$) \$1,693,574 \$193,837			\$0	\$1,887,411

LEAD AGENCY		Metr	0						
PROJEC	T NAME	Trans	Transportation System Mgmt Operations/ITS (2020)						
Proje	ect IDs		Projec	t Description			Project Type		
ODOT KEY	20885	Provid	e strategic and collaborative pr	ogram managei	ment including	coordination	Transportation		
MTIP ID	70875	of activ	ities for TransPort TSMO comm	nittee;			System Management		
RTP ID	11104						Operations		
Ph	iase	Year	Fund Type	Federal	Minimum	Other	Total Amount		
				Amount	Local Match	Amount			
Other		2020	STBG-URBAN	\$1,744,598	\$199,677	\$0	\$1,944,275		
FY 18-21 Totals				\$1,744,598	\$199,677	\$0	\$1,944,275		
	<u> </u>	E	stimated Project Cost (YOE\$)	\$1,744,598	\$199,677	\$0	\$1,944,275		

Friday, March 01, 2019 Page 16 of 94





LEAD A	AGENCY	Metr	·o					
PROJEC	T NAME	Transportation System Mgmt Operations/ITS (2021)						
Proje	ect IDs		Projec	t Description			Project Type	
ODOT KEY	20886		e strategic and collaborative pr		ment including	coordination	Transportation	
MTIP ID	70875	of activ	rities for TransPort TSMO comm	nittee;			System Management	
RTP ID	11104						Operations	
Ph	iase	Year	Fund Type	Federal	Minimum	Other	Total Amount	
				Amount	Local Match	Amount		
Other		2021	STBG-URBAN	\$1,801,828	\$206,227	\$0	\$2,008,055	
FY 18-21 Totals				\$1,801,828	\$206,227	\$0	\$2,008,055	
		Е	Stimated Project Cost (YOE\$)	\$1,801,828	\$206,227	\$0	\$2,008,055	

LEAD A	AGENCY	Metr	0					
PROJEC	CT NAME	Willamette Greenway Trail: Columbia Blvd Bridge						
Proje	ect IDs		Projec	t Description			Project Type	
ODOT KEY	18832	Constr	uct a bicycle and pedestrian bri	idge			Trail	
MTIP ID	70774							
RTP ID								
Ph	nase	Year	Fund Type	Federal Amount	Minimum Local Match	Other Amount	Total Amount	
Purchase rig	ght of way	2020	OTHER	\$0	\$0	\$20,000	\$20,000	
Constructio	n	2021	State STP (M240)	\$1,131,861	\$129,547	\$830,973	\$2,092,381	
			FY 18-21 Totals	\$1,131,861	\$129,547	\$850,973	\$2,112,381	
			Prior Years' Totals	\$448,650	\$51,350	\$0	\$500,000	
	<u> </u>	E	stimated Project Cost (YOE\$)	\$1,580,511	\$180,897	\$850,973	\$2,612,381	

LEAD /	AGENCY	Mult	nomah County						
PROJEC	T NAME	NE 23	NE 238th Dr: NE Halsey St - NE Glisan St						
Proje	ect IDs		Projec	t Description			Project Type		
ODOT KEY	18833		14-foot SB lane and a SB 12-foo				Roadway and		
MTIP ID	70775		ke/pedestrian paths on both sic ruck navigation (2016-18 RFFA	•	_	vegetation to	bridge		
RTP ID									
Ph	nase	Year	Fund Type	Federal	Minimum	Other	Total Amount		
				Amount	Local Match	Amount			
Purchase rig	ght of way	2019	ACP0 - Advance CN	\$669,449	\$76,621	\$0	\$746,070		
Purchase rig	ght of way	2019	OTHER - LOCAL	\$0	\$0	\$891	\$891		
Constructio	n	2019	State STP (M240)	\$5,879,738	\$672,962	\$0	\$6,552,700		
Constructio	n	2019	OTHER - LOCAL	\$0	\$0	\$7,829	\$7,829		
FY 18-21 Totals				\$6,549,187	\$749,583	\$8,720	\$7,307,490		
Prior Years' Totals				\$1,000,000	\$114,454	\$0	\$1,114,454		
		Е	Stimated Project Cost (YOE\$)	\$7,549,187	\$864,037	\$8,720	\$8,421,944		

Friday, March 01, 2019 Page 17 of 94

Current Approved Project list with Approved Amendments



LEAD /	AGENCY	ODO	Т					
PROJEC	CT NAME	CENTRAL SYSTEMIC SIGNALS AND ILLUMINATION (ODOT)						
Proje	ect IDs		Projec	t Description			Project Type	
ODOT KEY					•		Roadway and	
MTIP ID	70950		es; signal work; signs; warnings afety improvements at various			cation; and	bridge	
RTP ID			, .	,	,			
Ph	nase	Year	Fund Type	Federal	Minimum	Other	Total Amount	
				Amount	Local Match	Amount		
Preliminary	engineering	2018	HSIP (100%)	\$898,100	\$0	\$0	\$898,100	
Purchase rig	ght of way	2020	ACP0 (92.22%)	\$286,066	\$24,134	\$0	\$310,200	
Constructio	n	2021	HSIP (92.22)	\$2,915,996	\$246,004	\$0	\$3,162,000	
		FY 18-21 Totals	\$4,100,162	\$270,138	\$0	\$4,370,300		
		E	stimated Project Cost (YOE\$)	\$4,100,162	\$270,138	\$0	\$4,370,300	

LEAD /	AGENCY	ODO	Т							
PROJEC	CT NAME	CITY	CITY OF GRESHAM SAFETY PROJECT							
Proje	ect IDs		Projec	t Description			Project Type			
ODOT KEY	20303		ection improvements; upgrade t			•	Roadway and			
MTIP ID	70943		s; traffic separators; striping; si ements.	gning; warnings	s; and other saf	ety	bridge			
RTP ID										
Ph	nase	Year	Fund Type	Federal	Minimum	Other	Total Amount			
				Amount	Local Match	Amount				
Preliminary	engineering	2019	HSIP (100%)	\$365,929	\$0	\$30,871	\$396,800			
Purchase rig	ght of way	2020	HSIP (100%)	\$99,598	\$0	\$8,402	\$108,000			
Other		2020	HSIP (100%)	\$9,222	\$0	\$778	\$10,000			
Constructio	n	2021	HSIP (100%)	\$997,083	\$0	\$84,117	\$1,081,200			
FY 18-21 Totals			\$1,471,832	\$0	\$124,168	\$1,596,000				
Estimated Pr			stimated Project Cost (YOE\$)	\$1,471,832	\$0	\$124,168	\$1,596,000			

LEAD /	AGENCY	ODOT	Γ						
PROJEC	CT NAME	Curve	Curve Warning and Conflict Markings (Washington Co.)						
Proje	ect IDs		Projec	t Description			Project Type		
ODOT KEY	20399	Install a	and or update advance warning	g signs; intersec	tion signs; and	other street	Roadway and		
MTIP ID	70965	-	nd safety treatments at various ves throughout Washington Co		•	epartures	bridge		
RTP ID			5	, ,	,				
Ph	nase	Year	Fund Type	Federal	Minimum	Other	Total Amount		
				Amount	Local Match	Amount			
Constructio	n	2019	OTHER - LOCAL	\$0	\$0	\$31,210	\$31,210		
Constructio	n	2019	STATE-GEN	\$0	\$0	\$369,937	\$369,937		
FY 18-21 Totals				\$0	\$0	\$401,147	\$401,147		
		<u> </u>							
		E:	stimated Project Cost (YOE\$)	\$0	\$0	\$401,147	\$401,147		

Friday, March 01, 2019 Page 18 of 94

Current Approved Project list with Approved Amendments



LEAD /	AGENCY	ODO	Т				
PROJEC	CT NAME	EAST	SYSTEMIC SIGNALS AND ILLUM	INATION (ODC	OT)		
Proje	ect IDs		Projec	t Description			Project Type
ODOT KEY	20339	_	ts at locations in east jurisdiction				Roadway and
MTIP ID	70953		ation; intersection work; bike/p vork; signs; warnings; striping; ı	•	•		bridge
RTP ID		improv	ements (ART				
Ph	nase	Year	Fund Type	Federal	Minimum	Other	Total Amount
				Amount	Local Match	Amount	
Preliminary	engineering	2018	HSIP (100%)	\$552,100	\$0	\$0	\$552,100
Purchase rig	ght of way	2020	ACP0 (92.22%)	\$61,695	\$5,205	\$0	\$66,900
Constructio	n	2021	HSIP (92.22)	\$2,388,567	\$201,508	\$0	\$2,590,075
FY 18-21 Totals			\$3,002,362	\$206,713	\$0	\$3,209,075	
		Е	stimated Project Cost (YOE\$)	\$3,002,362	\$206,713	\$0	\$3,209,075

LEAD A	AGENCY	ODO	Т						
PROJEC	CT NAME	GERMANTOWN ROAD: MP 2.5 - MP 3.5 (MULTNOMAH)							
Proje	ect IDs		Projec	t Description			Project Type		
ODOT KEY	20338	Install	enhanced curve warning signs;	includes 4 curv	es between mil	e points 2.5	Roadway and		
MTIP ID	70952	and 3.5	on Germantown Road				bridge		
RTP ID									
Ph	nase	Year	Fund Type	Federal	Minimum	Other	Total Amount		
				Amount	Local Match	Amount			
Preliminary	engineering	2019	HSIP (100%)	\$39,813	\$0	\$3,359	\$43,172		
Constructio	n	2020	HSIP (100%)	\$270,599	\$0	\$22,829	\$293,428		
			FY 18-21 Totals	\$310,412	\$0	\$26,188	\$336,600		
		Е	stimated Project Cost (YOE\$)	\$310,412	\$0	\$26,188	\$336,600		

LEAD A	AGENCY	ODOT	Γ						
PROJEC	CT NAME	I-205	I-205 EXIT RAMPS AT SE DIVISION ST						
Proje	ect IDs		Projec	t Description			Project Type		
ODOT KEY	20480		improvements on NB and SB I-	•			Roadway and		
MTIP ID	71006		s lane adjustments; ramp wide ation; signing; and ADA improve	•	. •	ς;	bridge		
RTP ID									
Ph	nase	Year	Fund Type	Federal	Minimum	Other	Total Amount		
				Amount	Local Match	Amount			
Purchase rig	ght of way	2019	HSIP (100%)	\$35,000	\$0	\$0	\$35,000		
Constructio	n	2021	ACP0 (100%)	\$351,000	\$0	\$0	\$351,000		
Constructio	n	2021	HSIP (100%)	\$2,377,117	\$0	\$0	\$2,377,117		
FY 18-21			FY 18-21 Totals	\$2,763,117	\$0	\$0	\$2,763,117		
	Prior Ye			\$954,847	\$0	\$0	\$954,847		
		E:	stimated Project Cost (YOE\$)	\$3,717,964	\$0	\$0	\$3,717,964		

Friday, March 01, 2019 Page 19 of 94

Current Approved Project list with Approved Amendments



LEAD /	AGENCY	ODO	ODOT						
PROJEC	CT NAME	I-205	I-205 Johnson Creek-Glen Jackson Phase 2						
Proje	ect IDs		Projec	ct Description			Project Type		
ODOT KEY	21157	Constr	uct NB Aux lane segments from	n US26 (Powell E	Blvd) to EB I-84	and rehab	Roadway and		
MTIP ID	71030		ements to impacted interchang ement System (ATMS).	ges plus implem	ent Advance Tr	affic	bridge		
RTP ID									
Ph	nase	Year	Fund Type	Federal	Minimum	Other	Total Amount		
				Amount	Local Match	Amount			
Preliminary	engineering	2018	NHPP (92.22%)	\$6,732,060	\$567,940	\$0	\$7,300,000		
Other		2018	ACP0 (92.22%)	\$2,766,600	\$233,400	\$0	\$3,000,000		
Purchase rig	ght of way	2019	ACP0 (92.22%)	\$4,611	\$389	\$0	\$5,000		
Constructio	n	2019	ACP0 (92.22%)	\$25,035,899	\$2,112,116	\$0	\$27,148,015		
FY 18-21 Totals			\$34,539,170	\$2,913,845	\$0	\$37,453,015			
Es			Stimated Project Cost (YOE\$)	\$34,539,170	\$2,913,845	\$0	\$37,453,015		

LEAD A	AGENCY	ODO	Т						
PROJEC	T NAME	I-205	I-205 Shared Use Path at Maywood Park						
Proje	ect IDs		Projec	t Description			Project Type		
ODOT KEY	19265		e ADA drainage and address tre		•	transition to	Bike		
MTIP ID	70804	existing	structure near I-84WB to I-205	to correct sett	lement.				
RTP ID									
Ph	nase	Year	Fund Type	Federal	Minimum	Other	Total Amount		
				Amount	Local Match	Amount			
Constructio	n	2018	NHPP (Z001)	\$533,893	\$61,106	\$0	\$594,999		
FY 18-2			FY 18-21 Totals	\$533,893	\$61,106	\$0	\$594,999		
			Prior Years' Totals	\$134,595	\$15,405	\$0	\$150,000		
		Е	stimated Project Cost (YOE\$)	\$668,488	\$76,511	\$0	\$744,999		

LEAD A	AGENCY	ODO	Т					
PROJEC	CT NAME	I-205: ABERNETHY BRIDGE - SE 82ND DR						
Proje	ect IDs		Projec	t Description			Project Type	
ODOT KEY	20508		e and replace asphalt surface t	•	•	•	Roadway and	
MTIP ID	70982		neters detection loops replace of mainline plus 2 feet of outsion		•	connections	bridge	
RTP ID			·	•	_			
Ph	nase	Year	Fund Type	Federal	Minimum	Other	Total Amount	
				Amount	Local Match	Amount		
Preliminary	engineering	2018	NHPP (92.22%)	\$746,982	\$63,018	\$0	\$810,000	
Purchase rig	ght of way	2019	NHFP (Z460) 92.22%	\$917	\$77	\$0	\$994	
Constructio	n	2020	NHPP (92.22%)	\$4,736,690	\$399,604	\$0	\$5,136,294	
FY 18-21 Totals			\$5,484,589	\$462,699	\$0	\$5,947,288		
		E	stimated Project Cost (YOE\$)	\$5,484,589	\$462,699	\$0	\$5,947,288	

Friday, March 01, 2019 Page 20 of 94

Current Approved Project list with Approved Amendments



LEAD /	AGENCY	ODO ⁻	Γ						
PROJEC	CT NAME	I-205:	I-205: I-5 - OR213 Phase 3						
Proje	ect IDs		Projec	t Description			Project Type		
ODOT KEY	21400		active traffic management (ATN	•	_		Roadway and		
MTIP ID	71065		help travelers get where they play traffic flow information roa			_	bridge		
RTP ID		Ī.	,	•	,				
Ph	nase	Year	Fund Type	Federal	Minimum	Other	Total Amount		
				Amount	Local Match	Amount			
Other		2019	ACP0 (92.22%)	\$1,475,520	\$124,480	\$0	\$1,600,000		
Constructio	n	2019	ACP0 (92.22%)	\$4,242,120	\$357,880	\$0	\$4,600,000		
FY 18-21 Tot			FY 18-21 Totals	\$5,717,640	\$482,360	\$0	\$6,200,000		
						<u> </u>			
		E	stimated Project Cost (YOE\$)	\$5,717,640	\$482,360	\$0	\$6,200,000		

LEAD A	AGENCY	ODO	Т						
PROJEC	T NAME	I-205	I-205: I-5 TO OR213 Phase 1						
Proje	ect IDs		Projec	t Description			Project Type		
ODOT KEY	19786	Compl	ete the preliminary engineering	g and right of wa	ay activities to	add a third	Roads and Bridges		
MTIP ID	70859		each direction between Staffor n OR99E and OR213 and instal			•			
RTP ID		improv	ements throughout the						
Ph	iase	Year	Fund Type	Federal	Minimum	Other	Total Amount		
				Amount	Local Match	Amount			
Preliminary	engineering	2018	HB2001 (B4A0)	\$0	\$0	\$12,900,000	\$12,900,000		
Preliminary	engineering	2018	ACP0 (92.22%)	\$15,769,620	\$1,330,380	\$0	\$17,100,000		
Purchase rig	ght of way	2019	HB2001 (B4A0)	\$0	\$0	\$2,500,000	\$2,500,000		
			FY 18-21 Totals	\$15,769,620	\$1,330,380	\$15,400,000	\$32,500,000		
	<u> </u>	-	Prior Years' Totals	\$11,527,500	\$972,500	\$2,500,000	\$15,000,000		
	·	E	stimated Project Cost (YOE\$)	\$27,297,120	\$2,302,880	\$17,900,000	\$47,500,000		

LEAD A	AGENCY	ODO	Т						
PROJEC	T NAME	I-205	I-205: OR224 (Sunrise Expressway) - Sunnybrook Blvd						
Proje	ect IDs		Projec	t Description			Project Type		
ODOT KEY	19721	Constr	uct a northbound auxiliary lane	from westbou	nd Sunrise Expr	essway	Roadway and		
MTIP ID	70844	entrand	ce ramp to Sunnybrook Blvd exi	it ramp			bridge		
RTP ID									
Ph	iase	Year	Fund Type	Federal	Minimum	Other	Total Amount		
				Amount	Local Match	Amount			
Construction	n	2018	ACP0 - Advance CN	\$5,383,800	\$616,200	\$0	\$6,000,000		
			FY 18-21 Totals	\$5,383,800	\$616,200	\$0	\$6,000,000		
			Prior Years' Totals	\$0	\$0	\$1,500,000	\$1,500,000		
	<u> </u>	E	stimated Project Cost (YOE\$)	\$5,383,800	\$616,200	\$1,500,000	\$7,500,000		

Friday, March 01, 2019 Page 21 of 94

Current Approved Project list with Approved Amendments



LEAD AGENCY		ODO.	ODOT							
PROJEC	CT NAME	I-405:	I-405: FREMONT (Willamette River) BRIDGE							
Proje	ect IDs		Projec	ct Description			Project Type			
ODOT KEY	20481	Paint b	ridge approaches; other sectio	n as funding all	ows.		Roadway and			
MTIP ID	70973	1					bridge			
RTP ID										
Ph	nase	Year	Fund Type	Federal	Minimum	Other	Total Amount			
				Amount	Local Match	Amount				
Preliminary	engineering	2019	NHPP (Z001)	\$843,783	\$96,575	\$0	\$940,358			
Constructio	n	2021	NHPP (Z001)	\$24,096,326	\$2,757,932	\$0	\$26,854,258			
FY 18-21 Totals			\$24,940,109	\$2,854,507	\$0	\$27,794,616				
						_				
	Estimated Project Cost (YOE\$)				\$2,854,507	\$0	\$27,794,616			

LEAD /	AGENCY	ODO ⁻	Γ							
PROJEC	CT NAME	I-405:	I-405: Fremont Bridge to US26 WB Connection Bridge (Portland)							
Proje	ect IDs		Projec	ct Description			Project Type			
ODOT KEY	19533	Replace	e modular joints and repair de	cks. The US26 w	estbound conn	ection bridge	Roadway and			
MTIP ID	70836		eive a deck overlay to seal the tement; a rail retrofit and leaki	· ·		over for the	bridge			
RTP ID			,	0,7						
Ph	nase	Year	Fund Type	Federal Amount	Minimum Local Match	Other Amount	Total Amount			
Constructio	n	2018	NHFP (Z460) 92.22%	\$5,203,261	\$438,965	\$0	\$5,642,226			
Constructio	n	2018	Redistribution 92.22%	\$13,740,780	\$1,159,220	\$0	\$14,900,000			
			FY 18-21 Totals	\$18,944,041	\$1,598,185	\$0	\$20,542,226			
			Prior Years' Totals	\$2,164,571	\$247,745	\$0	\$2,412,316			
		E	stimated Project Cost (YOE\$)	\$21,108,612	\$1,845,930	\$0	\$22,954,542			

LEAD A	AGENCY	ODO	Т						
PROJEC	T NAME	I-5 an	I-5 and I-205: Portland Metropolitan Value Pricing Program						
Proje	ect IDs		Projec	t Description			Project Type		
ODOT KEY	23171		ng study to analyze traffic diver		•	•	System/corridor		
MTIP ID	71062	concep 205.	t refinement and stakeholder e	ngagement for	value pricing or	n I-5 and I-	planning		
RTP ID									
Ph	ase	Year	Fund Type	Federal	Minimum	Other	Total Amount		
				Amount	Local Match	Amount			
Planning		2019	ACP0 (92.22%)	\$2,766,600	\$233,400	\$0	\$3,000,000		
FY 18-21 Totals			\$2,766,600	\$233,400	\$0	\$3,000,000			
	<u> </u>	<u> </u>							
	<u> </u>	Е	stimated Project Cost (YOE\$)	\$2,766,600	\$233,400	\$0	\$3,000,000		

Friday, March 01, 2019 Page 22 of 94

Current Approved Project list with Approved Amendments



LEAD /	AGENCY	ODO	Т					
PROJEC	CT NAME	I-5 Columbia River (Interstate) Bridges						
Proje	ect IDs		Projec	t Description			Project Type	
ODOT KEY	21158	On I-5	at the Columbia River Bridges in	n north Portlan	d (MP 308.04 to	308.72)	Roads and Bridges	
MTIP ID	71037		the clearances and alignment of to raise and lower lift spans	of gears and bea	arings that are _l	part of the		
RTP ID			·					
Ph	nase	Year	Fund Type	Federal	Minimum	Other	Total Amount	
				Amount	Local Match	Amount		
Preliminary	engineering	2018	OTHER - LOCAL	\$0	\$0	\$112,500	\$112,500	
Preliminary	engineering	2018	NHPP (92.22%)	\$103,748	\$8,753	\$0	\$112,501	
Constructio	n	2019	OTHER - LOCAL	\$0	\$0	\$619,250	\$619,250	
Constructio	n	2019	NHFP (Z460) 92.22%	\$571,072	\$48,178	\$0	\$619,250	
FY 18-21 T			FY 18-21 Totals	\$674,820	\$56,931	\$731,750	\$1,463,501	
		Е	Stimated Project Cost (YOE\$)	\$674,820	\$56,931	\$731,750	\$1,463,501	

LEAD A	AGENCY	ODO	Т							
PROJEC	CT NAME	I-5 O	I-5 OVER 26TH AVENUE BRIDGE							
Proje	ect IDs		Projec	ct Description			Project Type			
ODOT KEY	20486	Replac	e bridge.	Roadway and						
MTIP ID	70977						bridge			
RTP ID										
Ph	nase	Year	Fund Type	Federal	Minimum	Other	Total Amount			
				Amount	Local Match	Amount				
Preliminary	engineering	2018	NHPP (92.22%)	\$4,654,684	\$392,685	\$0	\$5,047,369			
Purchase rig	ght of way	2020	ACP0 (92.22%)	\$230,550	\$19,450	\$0	\$250,000			
Constructio	n	2020	NHPP (Z001)	\$26,069,823	\$2,983,808	\$0	\$29,053,631			
FY 18-21 Totals			\$30,955,057	\$3,395,943	\$0	\$34,351,000				
Estimated Project Cost (YOE\$)				\$30,955,057	\$3,395,943	\$0	\$34,351,000			

LEAD /	AGENCY	ODO	Т						
PROJEC	CT NAME	I-5 Over NE Hassalo St and NE Holiday St (BR#08583)							
Proje	ect IDs		Projec	t Description			Project Type		
ODOT KEY	21219		over NE Hassalo St and SE Holla	•			Roadway and		
MTIP ID	71043	structu	ral overlay (HB2017 Awarded P	roject \$5,000,0	00 Original Awa	ard)	bridge		
RTP ID		1							
Ph	nase	Year	Fund Type	Federal	Minimum	Other	Total Amount		
				Amount	Local Match	Amount			
Preliminary	engineering	2019	ACP0 (92.22%)	\$922,200	\$77,800	\$0	\$1,000,000		
Constructio	n	2021	ACP0 (92.22%)	\$3,688,800	\$311,200	\$0	\$4,000,000		
			FY 18-21 Totals	\$4,611,000	\$389,000	\$0	\$5,000,000		
							<u>-</u>		
			Estimated Project Cost (YOE\$)	\$4,611,000	\$389,000	\$0	\$5,000,000		

Friday, March 01, 2019 Page 23 of 94

Current Approved Project list with Approved Amendments



LEAD AGENCY		ODO	Т							
PROJEC	CT NAME	I-5 Ro	I-5 Rose Quarter Improvement Project							
Proje	ect IDs		Projec	ct Description			Project Type			
ODOT KEY	19071	On I-5	between I-84 and I-405 continu	ue prior plannin	g and project d	evelopment	Roadway and			
MTIP ID	70784	efforts	of the Broadway-Weidler Facili	ty Plan and the	N/NE Quadran	t Plan	bridge			
RTP ID										
Ph	nase	Year	Fund Type	Federal	Minimum	Other	Total Amount			
				Amount	Local Match	Amount				
Preliminary	engineering	2018	OTHER - LOCAL	\$0	\$0	\$5,000,000	\$5,000,000			
Preliminary	engineering	2018	ACP0 (92.22%)	\$16,844,400	\$1,421,052	\$0	\$18,265,452			
			FY 18-21 Totals	\$16,844,400	\$1,421,052	\$5,000,000	\$23,265,452			
			Prior Years' Totals	\$3,805,500	\$321,045	\$0	\$4,126,545			
		Е	stimated Project Cost (YOE\$)	\$20,649,900	\$1,742,097	\$5,000,000	\$27,391,997			

LEAD /	AGENCY	ODO.	Т							
PROJEC	CT NAME	I-5: B	I-5: BARBUR BLVD NB CONNECTION BRIDGE							
Proje	ect IDs		Projec	t Description			Project Type			
ODOT KEY 20465 Paint structure; remove pack rust. Re				place rivets and	bolts.		Roadway and			
MTIP ID	70998						bridge			
RTP ID										
Ph	nase	Year	Fund Type	Federal Amount	Minimum Local Match	Other Amount	Total Amount			
Preliminary	engineering	2019	NHPP (Z001)	\$122,033	\$13,967	\$0	\$136,000			
Constructio	n	2020	NHPP (Z001)	\$1,376,436	\$157,539	\$0	\$1,533,975			
			FY 18-21 Totals	\$1,498,469	\$171,506	\$0	\$1,669,975			
	<u> </u>	E	stimated Project Cost (YOE\$)	\$1,498,469	\$171,506	\$0	\$1,669,975			

LEAD A	AGENCY	ODO	Т					
PROJEC	T NAME	I-5: Boone (Willamette River) Bridge						
Proje	ect IDs		Projec	t Description			Project Type	
ODOT KEY	21218		at the Boone Bridge over the W		•	eady plans	Roads and Bridges	
MTIP ID	71049	for futu	ure deck overlay joint repairs an	d seismic retro	fit			
RTP ID								
Ph	iase	Year	Fund Type	Federal	Minimum	Other	Total Amount	
				Amount	Local Match	Amount		
Preliminary	engineering	2018	NHPP (92.22%)	\$230,550	\$19,450	\$0	\$250,000	
FY 18-21			FY 18-21 Totals	\$230,550	\$19,450	\$0	\$250,000	
	<u> </u>					<u> </u>		
		E	Estimated Project Cost (YOE\$)	\$230,550	\$19,450	\$0	\$250,000	

Friday, March 01, 2019 Page 24 of 94

Current Approved Project list with Approved Amendments



LEAD A	AGENCY	ODO	Т						
PROJEC	CT NAME	I-5: I-	I-5: I-205 INTERCHANGE - WILLAMETTE RIVER						
Proje	ect IDs		Projec	t Description			Project Type		
ODOT KEY 20411 Remove and replace asphalt surface to repair rutt				o repair rutted	pavement.		Roadway and		
MTIP ID	70968	1					bridge		
RTP ID									
Ph	nase	Year	Fund Type	Federal	Minimum	Other	Total Amount		
				Amount	Local Match	Amount			
Preliminary	engineering	2019	NHPP (Z001)	\$583,763	\$66,814	\$0	\$650,577		
Constructio	n	2021	NHPP (Z001)	\$5,837,631	\$668,143	\$0	\$6,505,774		
FY 18-21 Totals				\$6,421,394	\$734,957	\$0	\$7,156,351		
	Estimated Project Cost (YOE\$)				\$734,957	\$0	\$7,156,351		

LEAD A	AGENCY	ODO	Т						
PROJEC	T NAME	I-5: Ir	I-5: Interstate Bridge - Hassalo St						
Proje	ect IDs		Projec	ct Description			Project Type		
ODOT KEY	17516	Pavem	ent rehab to include grind/inla	y guardrail & sig	gn installation/	replacement	Roadway and		
MTIP ID	70445		te pavement repair asphaltic pl le adjustments plus traffic loop		ement ADA ram	ps inlet and	bridge		
RTP ID			, , ,						
Ph	nase	Year	Fund Type	Federal	Minimum	Other	Total Amount		
				Amount	Local Match	Amount			
Constructio	n	2018	NHPP (92.22%)	\$15,223,252	\$1,284,286	\$0	\$16,507,538		
FY 18-21 Totals \$15,223,252 \$1,284,286				\$0	\$16,507,538				
	<u> </u>	_	Prior Years' Totals	\$997,517	\$84,154	\$0	\$1,081,671		
		Е	stimated Project Cost (YOE\$)	\$16,220,769	\$1,368,440	\$0	\$17,589,209		

LEAD /	AGENCY	ODO.	Γ						
PROJEC	CT NAME	I-5: M	I-5: MARQUAM BR ELECTRIC AND LIGHTING SYSTEM REPLACE						
Proje	ect IDs		Projec	t Description			Project Type		
ODOT KEY 19652 Replace electrical and lighting system; bridge #08328					Roadway and				
MTIP ID	70833						bridge		
RTP ID									
Ph	nase	Year	Fund Type	Federal	Minimum	Other	Total Amount		
				Amount	Local Match	Amount			
Constructio	n	2019	NHPP (92.22%)	\$1,479,694	\$124,832	\$0	\$1,604,526		
Constructio	n	2019	ACP0 (92.22%)	\$837,674	\$70,669	\$0	\$908,343		
FY 18-21 Totals				\$2,317,368	\$195,501	\$0	\$2,512,869		
	Prior Years' Totals				\$33,084	\$0	\$425,251		
Estimated Project Cost (YOE\$)				\$2,709,535	\$228,585	\$0	\$2,938,120		

Friday, March 01, 2019 Page 25 of 94

Current Approved Project list with Approved Amendments



LEAD A	AGENCY	ODO	Т						
PROJEC	TNAME	I-5: N	I-5: MP 303.27 - MP 308.63						
Proje	ect IDs		Projec	t Description			Project Type		
ODOT KEY 20430 Install variable speed advisory signs on I-5 northbound and southbound from the							Roadway and		
MTIP ID	70972	Fremor	nt Bridge to Marine Drive				bridge		
RTP ID									
Ph	ase	Year	Fund Type	Federal Amount	Minimum Local Match	Other Amount	Total Amount		
Construction	n	2020	HSIP (100%)	\$6,413,000	\$0	\$0	\$6,413,000		
551.541.4541.51	•		FY 18-21 Totals	\$6,413,000	\$0	\$0	\$6,413,000		
			Prior Years' Totals	\$1,386,500	\$0	\$0	\$1,386,500		
	·	E	stimated Project Cost (YOE\$)	\$7,799,500	\$0	\$0	\$7,799,500		

LEAD A	AGENCY	ODO:	Т							
PROJEC	T NAME	I-84/I	I-84/I-5: BANFIELD INTERCHANGE DECK OVERLAY & BRIDGE RAIL RETROFIT							
Proje	ect IDs		Projec	t Description			Project Type			
ODOT KEY	ODOT KEY 19531 Concrete deck overlay & bridge rail retrofit; br #08588A & 08588C					Roadway and				
MTIP ID	70835						bridge			
RTP ID										
Ph	nase	Year	Fund Type	Federal Amount	Minimum Local Match	Other Amount	Total Amount			
Constructio	n	2018	ACP0 - Advance CN	\$616,275	\$70,535	\$0	\$686,810			
Constructio	n	2018	NHPP (92.22%)	\$7,883,457	\$665,076	\$0	\$8,548,533			
			FY 18-21 Totals	\$8,499,732	\$735,611	\$0	\$9,235,343			
	<u> </u>	_	Prior Years' Totals \$1,018,109 \$85,891 \$0		\$1,104,000					
	<u> </u>	E	stimated Project Cost (YOE\$)	\$9,517,841	\$821,502	\$0	\$10,339,343			

LEAD /	AGENCY	ODO	Т						
PROJEC	CT NAME	I-84:	I-84: FAIRVIEW - MARINE DRIVE AND TOOTH ROCK TUNNEL						
Proje	ect IDs		Projec	t Description			Project Type		
ODOT KEY					•		Roadway and		
MTIP ID	70939		and installs a full signal upgrado and repair joints on the McCoo		•	ve. Deck	bridge		
RTP ID									
Ph	nase	Year	Fund Type	Federal	Minimum	Other	Total Amount		
				Amount	Local Match	Amount			
Preliminary	engineering	2019	ACP0 (92.22%)	\$322,770	\$27,230	\$0	\$350,000		
Preliminary	engineering	2019	NHPP (92.22%)	\$370,660	\$31,270	\$0	\$401,930		
Purchase rig	ght of way	2020	NHPP (92.22%)	\$2,294	\$194	\$0	\$2,488		
Constructio	n	2021	NHPP (Z001)	\$3,937,110	\$450,620	\$0	\$4,387,730		
Constructio	Construction 2021 ACP0 (92.22%)			\$599,430	\$50,570	\$0	\$650,000		
FY 18-21 Totals			\$5,232,264	\$559,884	\$0	\$5,792,148			
		E	Estimated Project Cost (YOE\$)	\$5,232,264	\$559,884	\$0	\$5,792,148		

Friday, March 01, 2019 Page 26 of 94

Current Approved Project list with Approved Amendments



LEAD A	AGENCY	ODO	Т						
PROJEC	CT NAME	I-84:	I-84: Graham Road Bridges						
Proje	ect IDs		Projec	ct Description			Project Type		
ODOT KEY	19763		e bridges and widen the sectio		ad to 3 lanes be	etween the	Roadway and		
MTIP ID	70858	frontag	e roads (HB2017 \$3 million aw	ard)			bridge		
RTP ID									
Ph	nase	Year	Fund Type	Federal	Minimum	Other	Total Amount		
				Amount	Local Match	Amount			
Constructio	n	2018	JTA	\$0	\$0	\$4,594,714	\$4,594,714		
Constructio	n	2018	ACP0 (92.22%)	\$2,766,600	\$233,400	\$383,600	\$3,383,600		
Constructio	n	2018	NHFP (Z460) 92.22%	\$6,824,280	\$575,720	\$0	\$7,400,000		
			FY 18-21 Totals	\$9,590,880	\$809,120	\$4,978,314	\$15,378,314		
	Prior Years' Totals			\$2,766,600	\$233,400	\$400,000	\$3,400,000		
		E	stimated Project Cost (YOE\$)	\$12,357,480	\$1,042,520	\$5,378,314	\$18,778,314		

LEAD /	AGENCY	ODO	Т					
PROJEC	CT NAME	I-84: I-205 - NE 181st Avenue						
Proje	ect IDs		Projec	t Description			Project Type	
ODOT KEY	20410		4 from I-205 to NE 181st remov	•	•	•	Roadway and	
MTIP ID	70967	rutted	pavement. (HB2017 Awarded P	roject \$3,100,0	00 awarded fur	nding)	bridge	
RTP ID								
Ph	nase	Year	Fund Type	Federal Amount	Minimum Local Match	Other Amount	Total Amount	
Preliminary	engineering	2019	NHPP (Z001)	\$448,650	\$51,350	\$0	\$500,000	
Constructio	n	2020	ACP0 (92.22%)	\$2,858,820	\$241,180	\$0	\$3,100,000	
FY 18-21 Totals			FY 18-21 Totals	\$3,307,470	\$292,530	\$0	\$3,600,000	
		Е	Stimated Project Cost (YOE\$)	\$3,307,470	\$292,530	\$0	\$3,600,000	

LEAD /	AGENCY	ODO.	Т							
PROJEC	CT NAME	MOR	MORRISON STREET: WILLAMETTE RIVER (MORRISON) BR							
Proje	ect IDs		Projec	ct Description			Project Type			
ODOT KEY	ODOT KEY 20382 Remove existing lead-based paint a				tective paint. R	emove	Roadway and			
MTIP ID	70959		debris from bridge bearings; ped river spans.	aint. Add a mai	ntenance acces	s catwalk for	bridge			
RTP ID			·							
Ph	nase	Year	Fund Type	Federal	Minimum	Other	Total Amount			
				Amount	Local Match	Amount				
Preliminary	engineering	2018	NHPP (Z001)	\$1,783,840	\$204,168	\$0	\$1,988,008			
Constructio	n	2020	NHPP (Z001)	\$17,369,424	\$1,988,008	\$0	\$19,357,432			
FY 18-21 Totals			\$19,153,264	\$2,192,176	\$0	\$21,345,440				
						_				
	Estimated Project Cost (YOE\$)				\$2,192,176	\$0	\$21,345,440			

Friday, March 01, 2019 Page 27 of 94

Current Approved Project list with Approved Amendments



LEAD A	AGENCY	ODO	Т							
PROJEC	CT NAME	OR21	OR210 OVER OR217							
Proje	ect IDs		Projec	t Description			Project Type			
ODOT KEY 20473 Deck overlay; replace joints; patch column				umn spalls.			Roadway and			
MTIP ID	71001						bridge			
RTP ID										
Ph	nase	Year	Fund Type	Federal	Minimum	Other	Total Amount			
				Amount	Local Match	Amount				
Preliminary	engineering	2020	NHPP (Z001)	\$215,352	\$24,648	\$0	\$240,000			
Constructio	n	2021	NHPP (Z001)	\$1,456,644	\$166,719	\$0	\$1,623,363			
FY 18-21 Totals			\$1,671,996	\$191,367	\$0	\$1,863,363				
	<u> </u>	-				_				
	Estimated Project Cost (YOE\$)				\$191,367	\$0	\$1,863,363			

LEAD /	AGENCY	ODO	Т						
PROJEC	CT NAME	OR21	OR212: Rock Creek at Richey Rd						
Proje	ect IDs		Projec	t Description			Project Type		
ODOT KEY	19355	On OR	212 west of Damascus to almos	t 152nd Ave the	en east to Riche	ey Rd at	Roads and Bridges		
MTIP ID	70807	_	pavement preservation repave ds (HB2017 Awarded Project \$	•		current			
RTP ID				, , ,	,				
Ph	nase	Year	Fund Type	Federal	Minimum	Other	Total Amount		
				Amount	Local Match	Amount			
Purchase rig	ght of way	2018	NHPP (Z001)	\$146,182	\$16,731	\$0	\$162,913		
FY 18-21 Totals \$146,182 \$16,731				\$0	\$162,913				
			Prior Years' Totals	\$1,224,631	\$140,164	\$0	\$1,364,795		
		E	stimated Project Cost (YOE\$)	\$1,370,813	\$156,895	\$0	\$1,527,708		

LEAD AGENCY		ODOT						
PROJECT NAME		OR212: SE Richey Rd - US26						
Project IDs			Project Type					
ODOT KEY	18772	_	Highway rehab & paving construct/rehab missing or non-compliant ADA sidewalk ramps drainage and storm water improvements and replace Deep Creek culvert bridge					
MTIP ID	70761	ramps						
RTP ID								
Phase		Year	Fund Type	Federal	Minimum	Other	Total Amount	
				Amount	Local Match	Amount		
Purchase right of way		2018	ACP0 - Advance CN	\$68,643	\$7,856	\$0	\$76,499	
Purchase right of way		2018	NHPP (Z001)	\$206,379	\$23,621	\$0	\$230,000	
Other		2018	NHPP (Z001)	\$134,595	\$15,405	\$0	\$150,000	
Construction		2019	NHPP (Z001)	\$7,818,220	\$894,830	\$0	\$8,713,050	
Construction		2019	ACP0 - Advance CN	\$3,516,984	\$402,535	\$0	\$3,919,519	
FY 18-21 Totals				\$11,744,821	\$1,344,247	\$0	\$13,089,068	
Prior Years' Totals				\$1,328,535	\$152,056	\$0	\$1,480,591	
Estimated Project Cost (YOE\$)				\$13,073,356	\$1,496,303	\$0	\$14,569,659	

Friday, March 01, 2019 Page 28 of 94

Current Approved Project list with Approved Amendments



LEAD AGENCY		ODOT						
PROJECT NAME		OR212: UPRR Structure - Rock Creek						
Project IDs			Project Type					
ODOT KEY	19356	On OR	On OR212 east of I-205 from the UPRR structure to Rock Creek near OR224					
MTIP ID	70808	1-	bridge bravement repair including three inch inlay between fog lines upgrade to ADA bridge standards and other improvements as needed (HB2017 Awarded Project \$657,473					
RTP ID		Origina	Original Award)					
Phase		Year	Fund Type	Federal	Minimum	Other	Total Amount	
				Amount	Local Match	Amount		
Purchase right of way		2018	NHPP (Z001)	\$87,176	\$9,978	\$0	\$97,154	
Preliminary engineering		2018	NHS	\$672,975	\$77,025	\$0	\$750,000	
Preliminary engineering		2018	State STP (M240)	\$389,078	\$44,532	\$0	\$433,610	
Preliminary engineering		2018	STP-Urban	\$131,006	\$14,994	\$0	\$146,000	
FY 18-21 Totals				\$1,280,235	\$146,529	\$0	\$1,426,764	
Estimated Project Cost (YOE\$)				\$1,280,235	\$146,529	\$0	\$1,426,764	

LEAD AGENCY		ODOT							
PROJECT NAME		OR213 (82ND AVE) AT MADISON HIGH SCHOOL							
Project IDs			Project Type						
ODOT KEY	20507		Replace signal; rebuild and restripe existing crosswalk; add crosswalks and close a driveway.						
MTIP ID	70981	drivew							
RTP ID									
Phase		Year	Fund Type	Federal	Minimum	Other	Total Amount		
				Amount	Local Match	Amount			
Preliminary engineering		2019	STBG - STATE	\$192,920	\$22,081	\$0	\$215,001		
Purchase right of way		2020	STBG - STATE	\$134,146	\$15,354	\$0	\$149,500		
Other		2020	STBG - STATE	\$9,870	\$1,130	\$0	\$11,000		
Construction		2021	STBG - STATE	\$668,489	\$76,512	\$0	\$745,001		
FY 18-21 Totals			\$1,005,425	\$115,077	\$0	\$1,120,502			
	Estimated Project Cost (YOE\$)				\$115,077	\$0	\$1,120,502		

Friday, March 01, 2019 Page 29 of 94

Current Approved Project list with Approved Amendments



LEAD /	AGENCY	ODO	Т					
PROJEC	CT NAME	OR213 (82nd Ave): SE Foster Rd - SE Lindy St						
Proje	ect IDs		Projec	t Description			Project Type	
ODOT KEY	21177		213 (82nd Ave) from SE Foster		, , ,		Roadway and	
MTIP ID	71035		ay upgrade ADA ramps and add \$9,200,000 Original Award)	ress drainage as	s needed (HB20	17 Awarded	bridge	
RTP ID								
Ph	nase	Year	Fund Type	Federal	Minimum	Other	Total Amount	
				Amount	Local Match	Amount		
Preliminary	engineering	2018	ACP0 - Advance CN	\$1,076,760	\$123,240	\$0	\$1,200,000	
Purchase rig	ght of way	2020	ACP0 - Advance CN	\$1,983,033	\$226,967	\$0	\$2,210,000	
Other		2020	ACP0 - Advance CN	\$80,757	\$9,243	\$0	\$90,000	
Constructio	n	2021	ACP0 - Advance CN	\$5,114,610	\$585,390	\$0	\$5,700,000	
FY 18-21 Totals				\$8,255,160	\$944,840	\$0	\$9,200,000	
		Е	Stimated Project Cost (YOE\$)	\$8,255,160	\$944,840	\$0	\$9,200,000	

LEAD A	AGENCY	ODO	Т						
PROJEC	T NAME	OR21	OR213 Operational Improvements						
Proje	ect IDs		Projec	t Description			Project Type		
ODOT KEY	18757		amps signal replacement audib	•	•	lrainage at	Roadway and		
MTIP ID	70756	the inte	ersections of Foster Rd. Woods	ock Blvd and Fl	avel St.		bridge		
RTP ID									
Ph	ase	Year	Fund Type	Federal	Minimum	Other	Total Amount		
				Amount	Local Match	Amount			
Construction	n	2019	ACP0 - Advance CN	\$2,714,333	\$310,668	\$0	\$3,025,001		
FY 18-21 Totals				\$2,714,333	\$310,668	\$0	\$3,025,001		
			Prior Years' Totals \$1,502,080 \$171,920			\$0	\$1,674,000		
		E	Stimated Project Cost (YOE\$)	\$4,216,413	\$482,588	\$0	\$4,699,001		

LEAD /	AGENCY	ODO.	Т						
PROJEC	T NAME	OR21	OR217 Southbound: OR10 to OR99W						
Proje	ect IDs		Projec	ct Description			Project Type		
ODOT KEY	18841	OR217	from OR10 to OR99W constru	ict lane segmen	ts between exis	ting aux lanes			
MTIP ID	70782	to prov	ide a 3rd SB through lane						
RTP ID									
Ph	iase	Year	Fund Type	Federal	Minimum	Other	Total Amount		
				Amount	Local Match	Amount			
Purchase rig	ght of way	2019	ACP0 - Advance CN	\$179,460	\$20,540	\$0	\$200,000		
Constructio	n	2020	ACP0 - Advance CN	\$39,481,200	\$4,518,800	\$0	\$44,000,000		
FY			FY 18-21 Totals	\$39,660,660	\$4,539,340	\$0	\$44,200,000		
			Prior Years' Totals	\$2,692,705	\$63,969	\$546,158	\$3,302,832		
			stimated Project Cost (YOE\$)	\$42,353,365	\$4,603,309	\$546,158	\$47,502,832		

Friday, March 01, 2019 Page 30 of 94

Current Approved Project list with Approved Amendments



LEAD /	AGENCY	ODO	Т						
PROJEC	CT NAME	OR21	OR217: OR210 SW Scholl's Ferry Rd - SW 72nd Ave						
Proje	ect IDs		Projec	ct Description			Project Type		
ODOT KEY	21179		217 from about 72nd Ave to SN	•	, ,		Roadway and		
MTIP ID	71034	NB aux	iliary lane segments (HB2017 a	warded Project	\$54,000,000 01	riginai award)	bridge		
RTP ID									
Ph	nase	Year	Fund Type	Federal	Minimum	Other	Total Amount		
				Amount	Local Match	Amount			
Preliminary	engineering	2018	OTHER - LOCAL	\$0	\$0	\$2,500,000	\$2,500,000		
Preliminary	engineering	2018	ACP0 - Advance CN	\$8,434,620	\$965,380	\$0	\$9,400,000		
Purchase rig	ght of way	2020	ACP0 - Advance CN	\$1,794,600	\$205,400	\$0	\$2,000,000		
			FY 18-21 Totals	\$10,229,220	\$1,170,780	\$2,500,000	\$13,900,000		
I			Estimated Project Cost (YOE\$)	\$10,229,220	\$1,170,780	\$2,500,000	\$13,900,000		

LEAD A	AGENCY	ODO	Т						
PROJEC	T NAME	OR219 at Laurel Midway and I-84 at Fairview Ramp							
Proje	ect IDs		Projec	t Description			Project Type		
ODOT KEY	20719	_	riction Surface Treatment (HFST	Γ) application pi	lot project to re	educe the	Roadway and		
MTIP ID	71025	severity	У				bridge		
RTP ID									
Ph	iase	Year	Fund Type	Federal	Minimum	Other	Total Amount		
				Amount	Local Match	Amount			
Preliminary	engineering	2018	SEC 164 (100%)	\$5,000	\$0	\$0	\$5,000		
Construction	n	2019	SEC 164 (100%)	\$167,000	\$0	\$0	\$167,000		
			FY 18-21 Totals	\$172,000	\$0	\$0	\$172,000		
			<u> </u>						
		E	Estimated Project Cost (YOE\$)	\$172,000	\$0	\$0	\$172,000		

LEAD A	AGENCY	ODO.	Т							
PROJEC	CT NAME	OR22	OR224 AT LAKE/HARMONY							
Proje	ect IDs		Projec	t Description			Project Type			
ODOT KEY	20454	Replac	e overhead flasher with ground	mounted adva	nce flashers.		Roadway and			
MTIP ID	70997	1					bridge			
RTP ID										
Ph	nase	Year	Fund Type	Federal	Minimum	Other	Total Amount			
				Amount	Local Match	Amount				
Preliminary	engineering	2020	STBG - STATE	\$49,466	\$5,662	\$0	\$55,128			
Constructio	n	2021	STBG - STATE	\$48,409	\$5,541	\$0	\$53,950			
			FY 18-21 Totals	\$97,875	\$11,203	\$0	\$109,078			
				•						
Estimated Pro			stimated Project Cost (YOE\$)	\$97,875	\$11,203	\$0	\$109,078			

Friday, March 01, 2019 Page 31 of 94

Current Approved Project list with Approved Amendments



LEAD /	AGENCY	ODO	Т					
PROJEC	T NAME	OR8 at OR219 and SE 44th - SE 45th Ave (Hillsboro)						
Proje	ect IDs		Projec	t Description			Project Type	
ODOT KEY	18791		8 at OR219 and at SE 44th and		•	J	Roadway and	
MTIP ID	70764		n add a striped island and cand ped flashing beacon with RRFE		_		bridge	
RTP ID								
Ph	nase	Year	Fund Type	Federal	Minimum	Other	Total Amount	
				Amount	Local Match	Amount		
Purchase rig	ght of way	2018	HSIP (100%)	\$165,000	\$0	\$0	\$165,000	
Constructio	n	2019	ACP0 - Advance CN	\$41,276	\$4,724	\$0	\$46,000	
Constructio	n	2019	HSIP (100%)	\$1,736,400	\$0	\$0	\$1,736,400	
			FY 18-21 Totals	\$1,942,676	\$4,724	\$0	\$1,947,400	
Prior Years' Tot			Prior Years' Totals	\$803,589	\$411	\$0	\$804,000	
		Е	stimated Project Cost (YOE\$)	\$2,746,265	\$5,135	\$0	\$2,751,400	

LEAD /	AGENCY	ODO	Т						
PROJEC	CT NAME	OR8	OR8 AT RIVER ROAD						
Proje	ect IDs		Projec	t Description			Project Type		
ODOT KEY	20451	Full sig	nal upgrade with illumination a	ind ADA improv	ements.		Roadway and		
MTIP ID	70996	-					bridge		
RTP ID									
Ph	nase	Year	Fund Type	Federal	Minimum	Other	Total Amount		
				Amount	Local Match	Amount			
Preliminary	engineering	2019	STBG - STATE	\$253,826	\$29,052	\$0	\$282,878		
Purchase rig	ght of way	2020	STBG - STATE	\$82,146	\$9,402	\$0	\$91,548		
Constructio	n	2021	STBG - STATE	\$725,213	\$83,004	\$0	\$808,217		
FY 18-21 Tota		FY 18-21 Totals	\$1,061,185	\$121,458	\$0	\$1,182,643			
	Estimated F			\$1,061,185	\$121,458	\$0	\$1,182,643		

LEAD A	AGENCY	ODO.	Τ					
PROJEC	CT NAME	OR8 CORRIDOR SAFETY AND ACCESS TO TRANSIT II						
Proje	ect IDs		Projec	t Description			Project Type	
ODOT KEY	20328	-	e safety and access to transit f	•	-	_	Active	
MTIP ID	70945		s: bike lane from SW 182nd Av ed walkway and bike lane acro		•	rossings and	Transportation	
RTP ID		-	·		_			
Ph	nase	Year	Fund Type	Federal	Minimum	Other	Total Amount	
				Amount	Local Match	Amount		
Preliminary	engineering	2019	STBG - STATE	\$555,264	\$63,552	\$0	\$618,816	
Purchase rig	ght of way	2020	STBG - STATE	\$26,919	\$3,081	\$0	\$30,000	
Constructio	n	2021	STBG - STATE	\$2,776,322	\$317,762	\$0	\$3,094,084	
FY 18-21 Totals			\$3,358,505	\$384,395	\$0	\$3,742,900		
Estimated Project Cost (YOE\$)				\$3,358,505	\$384,395	\$0	\$3,742,900	

Friday, March 01, 2019 Page 32 of 94

Current Approved Project list with Approved Amendments



LEAD A	AGENCY	ODO	Т						
PROJEC	T NAME	OR8:	OR8: SE Minter Bridge Rd - SE 73rd Ave						
Proje	ect IDs		Projec	t Description			Project Type		
ODOT KEY	21247		hern Hillsboro on OR8 repave r		•				
MTIP ID	71042		rds and address drainage as nee I Award)	eded (HB2017 A	warded Project	t \$1,500,000			
RTP ID			,						
Ph	iase	Year	Fund Type	Federal Amount	Minimum Local Match	Other Amount	Total Amount		
Preliminary	engineering	2019	ACP0 - Advance CN	\$1,345,950	\$154,050	\$0	\$1,500,000		
FY 18-21 Totals				\$1,345,950	\$154,050	\$0	\$1,500,000		
		E	stimated Project Cost (YOE\$)	\$1,345,950	\$154,050	\$0	\$1,500,000		

LEAD /	AGENCY	ODO:	Т						
PROJEC	CT NAME	OR8: SW 192nd Ave (Aloha) - SW 160th Ave (Beaverton)							
Proje	ect IDs		Projec	t Description			Project Type		
ODOT KEY	18839	Sidewa	ılk infill and improvements Sign	al priority bus s	top relocations	bus pads	Active		
MTIP ID	70780	mobilit	y improvements and enhanced	pedestrian cros	ssing		Transportation		
RTP ID									
Ph	nase	Year	Fund Type	Federal	Minimum	Other	Total Amount		
				Amount	Local Match	Amount			
Purchase rig	ght of way	2019	ACPO - Advance CN	\$145,363	\$16,637	\$0	\$162,000		
Other		2019	ACPO - Advance CN	\$31,406	\$3,595	\$0	\$35,001		
Constructio	n	2020	ACP0 - Advance CN	\$425,320	\$48,680	\$0	\$474,000		
Constructio	n	2020	OTHER	\$0	\$0	\$230,000	\$230,000		
FY 18-21 Totals				\$602,089	\$68,912	\$230,000	\$901,001		
	Prior Years' Totals			\$715,148	\$81,852	\$0	\$797,000		
			stimated Project Cost (YOE\$)	\$1,317,237	\$150,764	\$230,000	\$1,698,001		

LEAD /	AGENCY	ODO	Т						
PROJEC	T NAME	OR8:	OR8: SW Hocken Ave - SW Short St						
Proje	ect IDs		Projec	t Description			Project Type		
ODOT KEY	18758	Design	and construct streetscape safe	ty and operation	nal improveme	ents	Roadway and		
MTIP ID	70757						bridge		
RTP ID									
Ph	iase	Year	Fund Type	Federal	Minimum	Other	Total Amount		
				Amount	Local Match	Amount			
Purchase rig	ght of way	2019	State STP (M240)	\$121,136	\$13,865	\$0	\$135,001		
Purchase rig	ght of way	2019	STP-Urban	\$448,650	\$51,350	\$0	\$500,000		
Constructio	n	2020	STP-Urban	\$1,974,955	\$226,042	\$0	\$2,200,997		
Constructio	n	2020	State STP (M240)	\$595,807	\$68,193	\$0	\$664,000		
Constructio	n	2020	OTHER - LOCAL	\$0	\$0	\$650,000	\$650,000		
FY 18-21 Totals				\$3,140,548	\$359,450	\$650,000	\$4,149,998		
			Prior Years' Totals	\$1,345,950	\$154,049	\$0	\$1,499,999		
		Е	Estimated Project Cost (YOE\$)	\$4,486,498	\$513,499	\$650,000	\$5,649,997		

Friday, March 01, 2019 Page 33 of 94

Current Approved Project list with Approved Amendments



LEAD /	AGENCY	ODO.	Т							
PROJEC	CT NAME	OR8:	OR8: SW Murray Blvd - SW 110th Ave (Beaverton)							
Proje	ect IDs		Projec	t Description			Project Type			
ODOT KEY	18794	Safety	upgrades to install larger signa	Roadway and						
MTIP ID	70766	countd	own signals and left turn phasir	ng where feasib	le		bridge			
RTP ID		1								
Ph	nase	Year	Fund Type	Federal	Minimum	Other	Total Amount			
				Amount	Local Match	Amount				
Purchase rig	ght of way	2019	ACP0 (100%)	\$304,000	\$0	\$0	\$304,000			
Constructio	n	2020	ACP0 (100%)	\$1,364,339	\$0	\$38,204	\$1,402,543			
			FY 18-21 Totals	\$1,668,339	\$0	\$38,204	\$1,706,543			
			Prior Years' Totals	\$437,500	\$0	\$0	\$437,500			
		E	Estimated Project Cost (YOE\$) \$2,105,839 \$0 \$38,204 \$2,144							

LEAD /	AGENCY	ODO	Т				
PROJEC	CT NAME	OR99	E OVER UPRR AT BALDWIN ST	REET BRIDGE			
Proje	ect IDs		Projec	t Description			Project Type
ODOT KEY	20487		ss the structural and safety issu	•	•		Roadway and
MTIP ID	70978	and sea	al spalls and cracks; and other n	neasures for sei	smic retrofitting	g.	bridge
RTP ID							
Ph	nase	Year	Fund Type	Federal	Minimum	Other	Total Amount
				Amount	Local Match	Amount	
Preliminary	engineering	2018	NHPP (Z001)	\$501,435	\$57,391	\$0	\$558,826
Purchase rig	ght of way	2019	NHPP (Z001)	\$137,513	\$15,739	\$0	\$153,252
Constructio	n	2020	NHPP (Z001)	\$2,396,894	\$274,335	\$0	\$2,671,229
FY 18-21 Totals			\$3,035,842	\$347,465	\$0	\$3,383,307	
	Estimated Project Cost (YOE\$)				\$347,465	\$0	\$3,383,307

LEAD A	AGENCY	ODO	Т						
PROJEC	T NAME	OR99	OR99E Railroad Tunnel Illumination and ITS						
Proje	ect IDs		Projec	t Description			Project Type		
ODOT KEY	18759	Ilumina	ation upgrades and queue warr	ning ITS.			Roadway and		
MTIP ID	70758						bridge		
RTP ID									
Ph	nase	Year	Fund Type	Federal	Minimum	Other	Total Amount		
				Amount	Local Match	Amount			
Construction	n	2018	State STP (M240)	\$1,334,285	\$152,715	\$0	\$1,487,000		
			FY 18-21 Totals	\$1,334,285	\$152,715	\$0	\$1,487,000		
	<u> </u>	_	Prior Years' Totals	\$406,477	\$46,523	\$0	\$453,000		
	<u> </u>	Е	stimated Project Cost (YOE\$)	\$1,740,762	\$199,238	\$0	\$1,940,000		

Friday, March 01, 2019 Page 34 of 94

Current Approved Project list with Approved Amendments



LEAD A	AGENCY	ODO	Т					
PROJEC	T NAME	OR99E: CLACKAMAS RIVER (MCLOUGHLIN) BRIDGE						
Proje	ect IDs		Projec	t Description			Project Type	
ODOT KEY	20472	Design	shelf ready plans to paint struc	cture.			Roadway and	
MTIP ID	71000						bridge	
RTP ID								
Ph	nase	Year	Fund Type	Federal Amount	Minimum Local Match	Other Amount	Total Amount	
Preliminary	engineering	2021	NHPP (Z001)	\$224,325	\$25,675	\$0	\$250,000	
FY 18-21 Totals				\$224,325	\$25,675	\$0	\$250,000	
		E	Estimated Project Cost (YOE\$)	\$224,325	\$25,675	\$0	\$250,000	

LEAD A	AGENCY	ODO.	Γ							
PROJEC	CT NAME	OR99E:Rockfall - Oregon City Tunnel to Old Canemah Park								
Proje	ect IDs		Projec	t Description			Project Type			
ODOT KEY	18769	On OR	99E near Oregon City inspect a	nd repair mesh.	Scale slope bel	nind mesh	Roadway and			
MTIP ID	70801		ng loose rock and vegetation. R oadside ditch	ock bolting as r	needed and clea	ar catchment	bridge			
RTP ID			rea / routside diteir							
Ph	nase	Year	Fund Type	Federal Amount	Minimum Local Match	Other Amount	Total Amount			
Other		2018	STATE-GEN	\$0	\$0	\$200,000	\$200,000			
Constructio	n	2018	STBG - STATE	\$1,590,912	\$182,087	\$0	\$1,772,999			
			FY 18-21 Totals	\$1,590,912	\$182,087	\$200,000	\$1,972,999			
			Prior Years' Totals	\$283,547	\$32,453	\$0	\$316,000			
		E	stimated Project Cost (YOE\$)	\$1,874,459	\$214,540	\$200,000	\$2,288,999			

LEAD /	AGENCY	ODOT	•						
PROJEC	CT NAME	OR99\	OR99W (BARBUR BLVD) AT SW CAPITOL HWY						
Proje	ect IDs		Projec	t Description			Project Type		
ODOT KEY	20438		t NB left turns from OR99W on	•		_	Roadway and		
MTIP ID	70991		dle; Install EB right turn lane ar gaps and striping; Add/improv	_	•		bridge		
RTP ID						-			
Ph	nase	Year	Fund Type	Federal	Minimum	Other	Total Amount		
				Amount	Local Match	Amount			
Preliminary	engineering	2018	HSIP (100%)	\$720,100	\$0	\$0	\$720,100		
Purchase rig	ght of way	2019	HSIP (100%)	\$139,000	\$0	\$0	\$139,000		
Constructio	n	2021	HSIP (100%)	\$2,116,600	\$0	\$0	\$2,116,600		
			FY 18-21 Totals	\$2,975,700	\$0	\$0	\$2,975,700		
				·			-		
Estimated Project Cost (stimated Project Cost (YOE\$)	\$2,975,700	\$0	\$0	\$2,975,700		

Friday, March 01, 2019 Page 35 of 94

Current Approved Project list with Approved Amendments



LEAD /	AGENCY	ODO	Т					
PROJEC	CT NAME	OR99W (BARBUR BLVD): MP 8.01 TO MP 11.50						
Proje	ect IDs		Project Description					
ODOT KEY	20439		Illumination at 72nd Ave; Main	•	•	ol; Walnut;	Roadway and	
MTIP ID	70992	Frewing	g; Garrett; Park; Royalty Parkwa	ay; and Durnam	Ka.		bridge	
RTP ID								
Ph	nase	Year	Fund Type	Federal	Minimum	Other	Total Amount	
				Amount	Local Match	Amount		
Purchase rig	ght of way	2019	HSIP (100%)	\$126,803	\$0	\$10,698	\$137,501	
Preliminary	engineering	2019	HSIP (100%)	\$208,694	\$0	\$17,606	\$226,300	
Other		2020	HSIP (100%)	\$3,504	\$0	\$296	\$3,800	
Constructio	n	2021	HSIP (100%)	\$746,429	\$0	\$62,971	\$809,400	
FY 18-21 Totals			\$1,085,430	\$0	\$91,571	\$1,177,001		
		E	Estimated Project Cost (YOE\$)	\$1,085,430	\$0	\$91,571	\$1,177,001	

LEAD /	AGENCY	ODO	Т						
PROJEC	CT NAME	OR99W (PACIFIC HWY WEST) AT SW 72ND							
Proje	Project IDs		Projec	t Description			Project Type		
ODOT KEY	20432	Design	partial signal rebuild; channelia	ze 72nd right tu	ırn lane; illumin	ation; ADA;	Roadway and		
MTIP ID	70987	and ne	w crosswalk on SW leg of inters	ection			bridge		
RTP ID									
Ph	nase	Year	Fund Type	Federal	Minimum	Other	Total Amount		
				Amount	Local Match	Amount			
Preliminary	engineering	2019	HSIP (100%)	\$136,500	\$0	\$0	\$136,500		
FY 18-21 Totals			\$136,500	\$0	\$0	\$136,500			
	·	Е	stimated Project Cost (YOE\$)	\$136,500	\$0	\$0	\$136,500		

LEAD A	AGENCY	ODO ⁻	Γ							
PROJEC	CT NAME	OR99	OR99W AT DURHAM RD							
Proje	ect IDs		Projec	t Description			Project Type			
ODOT KEY	20436	Signal l	Upgrade with ADA improvemer	Roadway and						
MTIP ID	70989						bridge			
RTP ID		1								
Ph	nase	Year	Fund Type	Federal	Minimum	Other	Total Amount			
				Amount	Local Match	Amount				
Preliminary	engineering	2018	STBG - STATE	\$217,261	\$24,866	\$0	\$242,127			
Purchase rig	ght of way	2020	NHPP (Z001)	\$31,251	\$3,577	\$0	\$34,828			
Constructio	n	2021	STBG - STATE	\$620,747	\$71,047	\$0	\$691,794			
FY 18-21 Totals			\$869,259	\$99,490	\$0	\$968,749				
				\$869,259						
	Estimated Project Cost (YOE\$)				\$99,490	\$0	\$968,749			

Friday, March 01, 2019 Page 36 of 94

Current Approved Project list with Approved Amendments



LEAD A	AGENCY	ODO	Т					
PROJEC	CT NAME	OR99W SB Ramp to I-5 SB (Capital Hwy Intchg)						
Proje	ect IDs		Projec	t Description			Project Type	
ODOT KEY	20702		Portland on OR99W at SW Capi	tal Highway IC	on SB Ramp to	-5 preserve	Roadway and	
MTIP ID	71016	deck w	ith structural overlay				bridge	
RTP ID		Ī						
Ph	nase	Year	Fund Type	Federal	Minimum	Other	Total Amount	
				Amount	Local Match	Amount		
Preliminary	engineering	2019	ACP0 - Advance CN	\$35,892	\$4,108	\$0	\$40,000	
Constructio	n	2020	ACP0 - Advance CN	\$330,206	\$37,794	\$0	\$368,000	
FY 18-21 Totals				\$366,098	\$41,902	\$0	\$408,000	
		<u>'</u>		·	-			
		Е	stimated Project Cost (YOE\$)	\$366,098	\$41,902	\$0	\$408,000	

LEAD A	AGENCY	ODO	Т						
PROJEC	CT NAME	OR99	OR99W: I-5 - MCDONALD ST						
Proje	Project IDs						Project Type		
ODOT KEY	20435		e roadway; upgrade ADA ramp				Roadway and		
MTIP ID	70988	_	ement; and address drainage a n/Main.	s needed. Includ	des full signal up	ograde at	bridge		
RTP ID									
Ph	nase	Year	Fund Type	Federal	Minimum	Other	Total Amount		
				Amount	Local Match	Amount			
Preliminary	engineering	2018	NHPP (Z001)	\$1,725,435	\$197,484	\$0	\$1,922,919		
Purchase rig	ght of way	2020	NHPP (Z001)	\$986,649	\$112,926	\$0	\$1,099,575		
Constructio	n	2021	NHPP (Z001)	\$7,502,151	\$858,655	\$0	\$8,360,806		
Constructio	n	2021	ACP0 - Advance CN	\$897,300	\$102,700	\$0	\$1,000,000		
FY 18-21 Totals			\$11,111,535	\$1,271,765	\$0	\$12,383,300			
		E	stimated Project Cost (YOE\$)	\$11,111,535	\$1,271,765	\$0	\$12,383,300		

LEAD /	AGENCY	ODO	Γ					
PROJEC	CT NAME	OR99W: SW NAITO PKWY - SW HUBER ST PHASE 2						
Proje	ect IDs		Projec	t Description			Project Type	
ODOT KEY	21071	Erect to	rect two overhead signs to increase sign visibility and improve way finding					
MTIP ID	71029						bridge	
RTP ID								
Ph	nase	Year	Fund Type	Federal	Minimum	Other	Total Amount	
				Amount	Local Match	Amount		
Purchase rig	ght of way	2019	HSIP (100%)	\$50,000	\$0	\$0	\$50,000	
Other		2019	HSIP (100%)	\$20,000	\$0	\$0	\$20,000	
Constructio	n	2019	ACP0 (100%)	\$543,000	\$0	\$0	\$543,000	
FY 18-21 Totals				\$613,000	\$0	\$0	\$613,000	
	Prior Years' Totals				\$0	\$0	\$162,000	
		Е	stimated Project Cost (YOE\$)	\$775,000	\$0	\$0	\$775,000	

Friday, March 01, 2019 Page 37 of 94

Current Approved Project list with Approved Amendments



LEAD A	AGENCY	ODO.	Т	ODOT							
PROJEC	CT NAME	OR99W: Tualatin River Northbound Bridge									
Proje	ect IDs		Projec	t Description			Project Type				
ODOT KEY	20471	On OR	99W near King City replace the	current structu	ral overlay (HB2	2017	Roadway and				
MTIP ID	70999	Awarde	ed Project \$1,202,900 Original A	Award).			bridge				
RTP ID											
Ph	nase	Year	Fund Type	Federal	Minimum	Other	Total Amount				
				Amount	Local Match	Amount					
Preliminary	engineering	2018	NHPP (Z001)	\$169,141	\$19,359	\$0	\$188,500				
Constructio	n	2020	ACP0 - Advance CN	\$1,079,362	\$123,538	\$0	\$1,202,900				
FY 18-21 Totals				\$1,248,503	\$142,897	\$0	\$1,391,400				
		Е	stimated Project Cost (YOE\$)	\$1,248,503	\$142,897	\$0	\$1,391,400				

LEAD A	AGENCY	ODOT	Γ							
PROJEC	CT NAME	REGIO	REGION 1 BIKE PED CROSSINGS							
Proje	ect IDs		Projec	t Description			Project Type			
ODOT KEY	20479	Bike an	d pedestrian improvements at	select locations	on 82nd Ave (OR-213);	Active			
MTIP ID	71005	_	hlin (OR-99E) and on Powell (Lition; crosswalks; tree trimming	•	•		Transportation			
RTP ID		improve			, ,	•				
Ph	nase	Year	Fund Type	Federal Amount	Minimum Local Match	Other Amount	Total Amount			
Purchase rig	ght of way	2019	HSIP (100%)	\$74,000	\$0	\$0	\$74,000			
Constructio	n	2020	HSIP (100%)	\$1,643,400	\$0	\$0	\$1,643,400			
			FY 18-21 Totals	\$1,717,400	\$0	\$0	\$1,717,400			
			Prior Years' Totals	\$581,600	\$0	\$0	\$581,600			
		Es	stimated Project Cost (YOE\$)	\$2,299,000	\$0	\$0	\$2,299,000			

LEAD /	AGENCY	ODO.	Т							
PROJEC	T NAME	Regio	Region 1 Rural Intersections and Curve Warning Signs							
Proje	ect IDs		Projec	t Description			Project Type			
ODOT KEY	19812	Install	and/or update advance warnin	g signs intersec	tion signs and o	ther street	Transportation			
MTIP ID	70863	_	nd safety treatments at various throughout Region 1 (PGB)	rural intersection	ons roadway de	partures and	System Management			
RTP ID							Operations			
Ph	nase	Year	Fund Type	Federal	Minimum	Other	Total Amount			
				Amount	Local Match	Amount				
Constructio	n	2020	ACP0 (100%)	\$795,178	\$0	\$0	\$795,178			
Constructio	n	2020	HSIP (100%)	\$521,210	\$0	\$0	\$521,210			
			FY 18-21 Totals	\$1,316,388	\$0	\$0	\$1,316,388			
			Prior Years' Totals	\$199,877	\$0	\$0	\$199,877			
		E	stimated Project Cost (YOE\$)	\$1,516,265	\$0	\$0	\$1,516,265			

Friday, March 01, 2019 Page 38 of 94

Current Approved Project list with Approved Amendments



LEAD A	AGENCY	ODO	Т							
PROJEC	T NAME	Regio	Region 1: Bridge Screening and Rail Retrofit							
Proje	ect IDs		Projec	t Description			Project Type			
ODOT KEY	19918	_	rail retrofit bridge #08996 0900				Roadway and			
MTIP ID	70867		ng on bridge #05054 06767A 08 02163A 09000 13514L and 0972		007 13523 0956	9 09623	bridge			
RTP ID										
Ph	nase	Year	Fund Type	Federal	Minimum	Other	Total Amount			
				Amount	Local Match	Amount				
Construction	n	2020	ACP0 - Advance CN	\$3,904,865	\$446,929	\$0	\$4,351,794			
FY 18-21 Totals \$3,904					\$446,929	\$0	\$4,351,794			
			Prior Years' Totals	\$457,630	\$33,377	\$0	\$491,007			
		Е	Stimated Project Cost (YOE\$)	\$4,362,495	\$480,306	\$0	\$4,842,801			

LEAD A	AGENCY	ODO	Т						
PROJEC	T NAME	Regio	Regional Active Traffic Management (ATM) Project						
Proje	ect IDs		Projec	ct Description			Project Type		
ODOT KEY	19100	Design	ITS System				Transportation		
MTIP ID	70786	+					System		
WITH ID	70780						Management		
RTP ID							Operations		
Ph	iase	Year	Fund Type	Federal	Minimum	Other	Total Amount		
				Amount	Local Match	Amount			
Other		2018	NHPP (92.22%)	\$59,943	\$5,057	\$0	\$65,000		
FY 18-21 Totals \$59,943 \$5,057						\$0	\$65,000		
			Prior Years' Totals \$13,607,782 \$189,443			\$1,680,000	\$15,477,225		
		E	Estimated Project Cost (YOE\$)	\$13,667,725	\$194,500	\$1,680,000	\$15,542,225		

LEAD A	AGENCY	ODO:	Т							
PROJEC	CT NAME	REGIO	REGIONWIDE ITS IMPROVEMENTS AND UPGRADES							
Proje	ect IDs		Projec	t Description			Project Type			
ODOT KEY	ODOT KEY 20474 Install new or upgraded variable mes); travel-time si	gns;	Transportation			
MTIP ID	71002	networ	k/communication technology;	and other intell	igent transport	ation system	System			
IVIIII ID	71002	(ITS) fu	nctionality at various locations	in Region 1			Management			
RTP ID							Operations			
Pł	nase	Year	Fund Type	Federal	Minimum	Other	Total Amount			
				Amount	Local Match	Amount				
Preliminary	engineering	2020	ACP0 - Advance CN	\$156,669	\$17,931	\$0	\$174,600			
Constructio	n	2021	ACP0 - Advance CN	\$1,410,017	\$161,383	\$0	\$1,571,400			
FY 18-21 Totals			\$1,566,686	\$179,314	\$0	\$1,746,000				
		E	stimated Project Cost (YOE\$)	\$1,566,686	\$179,314	\$0	\$1,746,000			

Friday, March 01, 2019 Page 39 of 94

Current Approved Project list with Approved Amendments



LEAD A	AGENCY	ODO	Т							
PROJEC	T NAME	ROAD	ROAD SAFETY AUDIT IMPLEMENTATION							
Proje	ect IDs		Projec	t Description			Project Type			
ODOT KEY	20414	Addres	ss unanticipated safety improve	ements as identi	ified		Roadway and			
MTIP ID	70970						bridge			
RTP ID										
Ph	nase	Year	Fund Type	Federal	Minimum	Other	Total Amount			
				Amount	Local Match	Amount				
Other		2019	HSIP (100%)	\$1,719,244	\$0	\$0	\$1,719,244			
FY 18-21 Totals				\$1,719,244	\$0	\$0	\$1,719,244			
			stimated Project Cost (YOE\$)	\$1,719,244	\$0	\$0	\$1,719,244			

LEAD /	AGENCY	ODO	Т						
PROJEC	CT NAME	RUM	RUMBLE STRIPS (ODOT)						
Proje	ect IDs		Projec	t Description			Project Type		
ODOT KEY	20341	Install	centerline rumble strips and in	stall shoulder ru	ımble strips on	I-5; I-84; OR-	Roadway and		
MTIP ID	70955		26; OR-8; I-205; I-405; OR-99E; .; HWY-173 (Timberline); OR-21	•	,	13; OR-211;	bridge		
RTP ID			, , , , , , , , , , , , , , , , , , , ,						
Ph	nase	Year	Fund Type	Federal Amount	Minimum Local Match	Other Amount	Total Amount		
Preliminary	engineering	2018	HSIP (100%)	\$150,600	\$0	\$0	\$150,600		
Constructio	n	2019	HSIP (100%)	\$950,854	\$0	\$0	\$950,854		
FY 18-21 Totals			\$1,101,454	\$0	\$0	\$1,101,454			
		E	stimated Project Cost (YOE\$)	\$1,101,454	\$0	\$0	\$1,101,454		

LEAD .	AGENCY	ODO"	Γ								
PROJEC	CT NAME	RURA	RURAL INTERSECTION AND CURVE WARNING (CLACKAMAS)								
Proj	ect IDs		Projec	t Description			Project Type				
ODOT KEY	20398		and or update advance warning		•		Roadway and				
MTIP ID	70964	-	nd safety treatments at various ves throughout Clackamas Cou		ons; roadway d	lepartures	bridge				
RTP ID		1	J	,							
Pł	nase	Year	Fund Type	Federal	Minimum	Other	Total Amount				
				Amount	Local Match	Amount					
Constructio	n	2020	OTHER - LOCAL	\$0	\$0	\$137,719	\$137,719				
Constructio	n	2020	OTHER	\$0	\$0	\$1,632,450	\$1,632,450				
			FY 18-21 Totals	\$0	\$0	\$1,770,169	\$1,770,169				
	<u> </u>										
		Е	stimated Project Cost (YOE\$)	\$0	\$0	\$1,770,169	\$1,770,169				

Friday, March 01, 2019 Page 40 of 94






LEAD /	AGENCY	ODO.	ODOT							
PROJEC	CT NAME	SE 24	SE 242nd/Hogan: NE Burnside - E. Powell (Gresham)							
Proje	ect IDs		Projec	t Description			Project Type			
ODOT KEY	19120	Operat	ional improvements signal upg	rades bicycle ar	nd pedestrian ir	mprovements	Roadway and			
MTIP ID	70799						bridge			
RTP ID										
Ph	nase	Year	Fund Type	Federal	Minimum	Other	Total Amount			
				Amount	Local Match	Amount				
Purchase rig	ght of way	2018	State STP (L240)	\$325,000	\$37,198	\$968,190	\$1,330,388			
Constructio	n	2020	ACP0 - Advance CN	\$1,025,001	\$117,316	\$1,407,683	\$2,550,000			
			FY 18-21 Totals	\$1,350,001	\$154,514	\$2,375,873	\$3,880,388			
			Prior Years' Totals	\$150,000	\$17,168	\$132,832	\$300,000			
		Е	stimated Project Cost (YOE\$)	\$1,500,001	\$171,682	\$2,508,705	\$4,180,388			

LEAD	AGENCY	ODO	T						
PROJEC	CT NAME	SEVE	SEVENTIES NEIGHBORHOOD GREENWAY						
Proje	ect IDs		Projec	t Description			Project Type		
ODOT KEY	20333	Traffic	calming and way-finding eleme	ents on local str	eets; some pav	ing; crossing	Active		
MTIP ID	70948		ements; and multi-use path thr n-south bicycle and pedestrian			address a gap	Transportation		
RTP ID			, ,						
Pł	nase	Year	Fund Type	Federal Amount	Minimum Local Match	Other Amount	Total Amount		
Preliminary	engineering	2019	OTHER - LOCAL	\$0	\$0	\$520,126	\$520,126		
Preliminary	engineering	2019	STBG - STATE	\$373,949	\$42,800	\$0	\$416,749		
Purchase rig	ght of way	2020	STBG - STATE	\$39,915	\$4,568	\$55,517	\$100,000		
Other		2020	STBG - STATE	\$19,957	\$2,284	\$0	\$22,241		
Other		2020	OTHER - LOCAL	\$0	\$0	\$27,759	\$27,759		
Construction 2021			STBG - STATE	\$1,566,179	\$179,256	\$2,178,396	\$3,923,831		
FY 18-21 To		FY 18-21 Totals	\$2,000,000	\$228,908	\$2,781,798	\$5,010,706			
Estin			stimated Project Cost (YOE\$)	\$2,000,000	\$228,908	\$2,781,798	\$5,010,706		

Friday, March 01, 2019 Page 41 of 94





LEAD A	AGENCY	ODO	Т						
PROJEC	CT NAME	STAR	STARK STREET MULTIMODAL CONNECTIONS						
Proje	ect IDs		Projec	t Description			Project Type		
ODOT KEY	20330	Close t	he existing east-west gap in bio	ycle and pedest	trian travel by c	onstructing	Active		
MTIP ID	70946		lks and bike lanes on the north between SW 257th Ave and S T	•	f the south side	of SE Stark	Transportation		
RTP ID									
Pł	nase	Year	Fund Type	Federal	Minimum	Other	Total Amount		
				Amount	Local Match	Amount			
Preliminary	engineering	2019	STBG - STATE	\$328,582	\$37,608	\$62,393	\$428,583		
Purchase rig	ght of way	2020	STBG - STATE	\$306,669	\$35,100	\$58,232	\$400,001		
Constructio	n	2021	STBG - STATE	\$2,519,127	\$288,325	\$478,343	\$3,285,795		
FY 18-21 Totals			\$3,154,378	\$361,033	\$598,968	\$4,114,379			
	Estimated Project Cost (YOE\$)			\$3,154,378	\$361,033	\$598,968	\$4,114,379		

LEAD A	AGENCY	ODO	Т						
PROJEC	CT NAME	SW F	SW FARMINGTON RD AT 170TH AVE						
Proje	ect IDs		Projec	t Description			Project Type		
ODOT KEY	20388	_	nal rebuild with reflective back	•			Roadway and		
MTIP ID	70961		a zone protection for east-wes corners; channelized right turi	• •			bridge		
RTP ID		crosswa	alks.			•			
Ph	nase	Year	Fund Type	Federal	Minimum	Other	Total Amount		
				Amount	Local Match	Amount			
Purchase rig	ght of way	2019	HSIP (100%)	\$16,600	\$0	\$1,400	\$18,000		
Preliminary	engineering	2019	HSIP (100%)	\$353,387	\$0	\$29,813	\$383,200		
Construction	n	2021	HSIP (100%)	\$1,038,674	\$0	\$87,626	\$1,126,300		
FY 18-21 Totals			\$1,408,661	\$0	\$118,839	\$1,527,500			
		E	stimated Project Cost (YOE\$)	\$1,408,661	\$0	\$118,839	\$1,527,500		

LEAD A	AGENCY	ODO.	Т							
PROJEC	T NAME	SW Moody Ave and Bond Ave Corridor Improvements								
Proje	ect IDs		Projec	t Description			Project Type			
ODOT KEY	21092		uct approximately three tenths	of a mile of SW	Bond and inst	tall new traffic	Roadway and			
MTIP ID	71028	signals	on SW Curry Street				bridge			
RTP ID										
Ph	iase	Year	Fund Type	Federal	Minimum	Other	Total Amount			
				Amount	Local Match	Amount				
Constructio	n	2018	OTHER	\$0	\$0	\$8,270,900	\$8,270,900			
Constructio	n	2018	IOF (S600)	\$0	\$0	\$1,000,000	\$1,000,000			
			FY 18-21 Totals	\$0	\$0	\$9,270,900	\$9,270,900			
			Prior Years' Totals	\$0	\$0	\$1,000,000	\$1,000,000			
		Е	stimated Project Cost (YOE\$)	\$0	\$0	\$10,270,900	\$10,270,900			

Friday, March 01, 2019 Page 42 of 94

Current Approved Project list with Approved Amendments



LEAD A	AGENCY	ODO	Т						
PROJEC	T NAME	SW N	SW MULTNOMAH BLVD OVER I-5						
Proje	ect IDs		Projec	t Description			Project Type		
ODOT KEY	20484		structural overlay on the deck		air leaking joint	s; and retrofit	Roadway and		
MTIP ID	70976	tne brid	dge rails to meet safety standar	as.			bridge		
RTP ID									
Ph	iase	Year	Fund Type	Federal	Minimum	Other	Total Amount		
				Amount	Local Match	Amount			
Construction	n	2020	NHPP (Z001)	\$1,218,533	\$139,467	\$0	\$1,358,000		
			FY 18-21 Totals	\$1,218,533	\$139,467	\$0	\$1,358,000		
			Prior Years' Totals	\$191,125	\$21,875	\$0	\$213,000		
		Е	stimated Project Cost (YOE\$)	\$1,409,658	\$161,342	\$0	\$1,571,000		

LEAD A	AGENCY	ODO	Т							
PROJEC	TNAME	US26	US26 (Powell Blvd): SE 122nd Ave - 136th Ave							
Proje	ect IDs		Projec	t Description			Project Type			
ODOT KEY	19690		uct sidewalks storm water facil	,	•		Active			
MTIP ID	70847		ne/median and 2x11-foot travel improvements are included. (N		•	crossings and	Transportation			
RTP ID										
Ph	ase	Year	Fund Type	Federal	Minimum	Other	Total Amount			
				Amount	Local Match	Amount				
Other		2018	Gen Bond Funds - State	\$0	\$0	\$338,000	\$338,000			
Construction	n	2019	ACP0 (92.22%)	\$4,196,010	\$353,990	\$0	\$4,550,000			
Construction	n	2019	OTHER - LOCAL	\$0	\$0	\$924,043	\$924,043			
Construction	n	2019	HSIP (92.22)	\$3,000,000	\$253,090	\$0	\$3,253,090			
Construction	n	2019	NHPP (92.22%)	\$136,275	\$11,497	\$0	\$147,772			
Construction	n	2019	Gen Bond Funds - State	\$0	\$0	\$8,118,637	\$8,118,637			
			FY 18-21 Totals	\$7,332,285	\$618,577	\$9,380,680	\$17,331,542			
			Prior Years' Totals	\$403,785	\$46,215	\$8,200,000	\$8,650,000			
		Е	stimated Project Cost (YOE\$)	\$7,736,070	\$664,792	\$17,580,680	\$25,981,542			

LEAD A	AGENCY	ODO	Т					
PROJEC	T NAME	US26 (Powell Blvd): SE 99th - East City Limits						
Proje	ect IDs		Projec	t Description			Project Type	
ODOT KEY	21178		26 (Powell Blvd) in SE Portland			•	Roadway and	
MTIP ID	71033		er turn lane) with sidewalks and . Add enhanced pedestrian and		anes or other e	enhanced bike	bridge	
RTP ID			·	J				
Ph	iase	Year	Fund Type	Federal	Minimum	Other	Total Amount	
				Amount	Local Match	Amount		
Preliminary	engineering	2018	STATE-GEN	\$0	\$0	\$13,000,000	\$13,000,000	
Purchase rig	ght of way	2020	STATE-GEN	\$0	\$0	\$27,200,000	\$27,200,000	
Other		2021	STATE-GEN	\$0	\$0	\$3,000,000	\$3,000,000	
			FY 18-21 Totals	\$0	\$0	\$43,200,000	\$43,200,000	
				·			<u>-</u>	
	Estimated Project Cost (YOE\$)				\$0	\$43,200,000	\$43,200,000	

Friday, March 01, 2019 Page 43 of 94

Current Approved Project list with Approved Amendments



LEAD A	AGENCY	ODO	Т						
PROJEC	CT NAME	US26	US26/OR213/OR8						
Proje	Project IDs		Projec	t Description			Project Type		
ODOT KEY	21255	_	and construct curb ramps and		•		Pedestrian		
MTIP ID	71051	Americ	ans with Disabilities Act (ADA) s	standards at mu	iltiple locations				
RTP ID									
Pł	nase	Year	Fund Type	Federal	Minimum	Other	Total Amount		
				Amount	Local Match	Amount			
Preliminary	engineering	2018	NHPP (Z001)	\$336,488	\$38,513	\$0	\$375,001		
Purchase rig	ght of way	2020	ACP0 - Advance CN	\$94,217	\$10,784	\$0	\$105,001		
Constructio	n	2020	STBG - STATE	\$1,009,462	\$115,537	\$0	\$1,124,999		
FY 18-21 Totals			\$1,440,167	\$164,834	\$0	\$1,605,001			
		E	stimated Project Cost (YOE\$)	\$1,440,167	\$164,834	\$0	\$1,605,001		

LEAD AGENCY		ODO	Т						
PROJEC	CT NAME	US26: OR217 - CORNELL RD							
Proje	ect IDs		Projec	t Description			Project Type		
ODOT KEY	20300		e mainline of roadway to impro	ve pavement co	ondition and ex	tend service	Roadway and		
MTIP ID	70941	life.					bridge		
RTP ID									
Ph	nase	Year	Fund Type	Federal	Minimum	Other	Total Amount		
				Amount	Local Match	Amount			
Preliminary	engineering	2019	ACP0 - Advance CN	\$493,202	\$56,449	\$0	\$549,651		
Preliminary	engineering	2019	NHPP (Z001)	\$404,097	\$46,251	\$0	\$450,348		
Purchase rig	ght of way	2020	ACP0 - Advance CN	\$179,460	\$20,540	\$0	\$200,000		
Constructio	n	2021	ACP0 - Advance CN	\$929,872	\$106,428	\$0	\$1,036,300		
Construction 202			NHPP (Z001)	\$4,332,804	\$495,909	\$0	\$4,828,713		
FY 18-21 Totals			\$6,339,435	\$725,577	\$0	\$7,065,012			
			<u> </u>	_			<u>-</u>		
		Е	Estimated Project Cost (YOE\$)	\$6,339,435	\$725,577	\$0	\$7,065,012		

LEAD A	AGENCY	ODO	Γ							
PROJEC	CT NAME	US26:	US26: SE 282nd Ave (Boring Rd) Oxing							
Proje	ect IDs		Projec	t Description			Project Type			
ODOT KEY	18583	On US2	26 at SE282 Ave (Boring Rd) co	mplete safety ir	nprovements ir	ncluding	Roadway and			
MTIP ID	70817		e the clearance on US26 under no. 09381) and perform joint a				bridge			
RTP ID		1, 0	, , ,							
Pł	nase	Year	Fund Type	Federal	Minimum	Other	Total Amount			
				Amount	Local Match	Amount				
Other		2018	STBG - STATE	\$44,865	\$5,135	\$0	\$50,000			
Constructio	n	2018	State STP (M240)	\$4,176,932	\$478,069	\$0	\$4,655,001			
			FY 18-21 Totals	\$4,221,797	\$483,204	\$0	\$4,705,001			
	<u> </u>	·	Prior Years' Totals	\$1,528,102	\$174,899	\$0	\$1,703,001			
	<u> </u>	E	stimated Project Cost (YOE\$)	\$5,749,899	\$658,103	\$0	\$6,408,002			

Friday, March 01, 2019 Page 44 of 94

Current Approved Project list with Approved Amendments



LEAD /	AGENCY	ODO	Т					
PROJEC	CT NAME	US26: SYLVAN - OR217						
Proje	ect IDs		Projec	t Description			Project Type	
ODOT KEY	20299	On US	26 near Beaverton from Sylvan	(e/o US26/OR8	/SW Canyon Rd	IC) west to	Roadway and	
MTIP ID	70940		rehab/repave mainline of road service life. (HB2017 awarded)		•		bridge	
RTP ID			·		J	•		
Ph	nase	Year	Fund Type	Federal	Minimum	Other	Total Amount	
				Amount	Local Match	Amount		
Preliminary	engineering	2018	ACP0 - Advance CN	\$308,028	\$35,255	\$0	\$343,283	
Preliminary	engineering	2018	NHPP (Z001)	\$135,108	\$15,464	\$0	\$150,572	
Constructio	n	2020	NHPP (Z001)	\$2,702,165	\$309,275	\$0	\$3,011,440	
Constructio	n	2020	ACP0 - Advance CN	\$252,078	\$28,851	\$0	\$280,929	
FY 18-21 Totals			\$3,397,379	\$388,845	\$0	\$3,786,224		
		E	Stimated Project Cost (YOE\$)	\$3,397,379	\$388,845	\$0	\$3,786,224	

LEAD /	AGENCY	ODO	Т					
PROJEC	CT NAME	US30 AT BRIDGE AVE RAMPS						
Proje	ect IDs		Projec	t Description			Project Type	
ODOT KEY	20522	Design	for tree hazard removal and pi	nned mesh inst	allation.		Roadway and	
MTIP ID	70983	1					bridge	
RTP ID		1						
Ph	nase	Year	Fund Type	Federal	Minimum	Other	Total Amount	
				Amount	Local Match	Amount		
Preliminary	engineering	2018	STBG - STATE	\$589,978	\$67,526	\$0	\$657,504	
FY 18-21 Totals				\$589,978	\$67,526	\$0	\$657,504	
		E	stimated Project Cost (YOE\$)	\$589,978	\$67,526	\$0	\$657,504	

LEAD A	AGENCY	ODO	Т							
PROJEC	T NAME	US-30	US-30 AT NW NICOLAI ST							
Proje	ect IDs		Projec	t Description			Project Type			
ODOT KEY	20390	_	nal rebuild. Work includes que				Roadway and			
MTIP ID	70963	•	ion; and additional through hea reflective back plates; and repla			_	bridge			
RTP ID		degree	right signs	_	_					
Ph	iase	Year	Fund Type	Federal	Minimum	Other	Total Amount			
				Amount	Local Match	Amount				
Preliminary	engineering	2019	HSIP (100%)	\$235,200	\$0	\$0	\$235,200			
Constructio	n	2021	HSIP (100%)	\$691,300	\$0	\$0	\$691,300			
FY 18-21 T			FY 18-21 Totals	\$926,500	\$0	\$0	\$926,500			
	Estimated Project Cost (YOE\$)				\$0	\$0	\$926,500			

Friday, March 01, 2019 Page 45 of 94

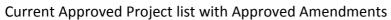
Current Approved Project list with Approved Amendments



LEAD /	AGENCY	ODO	ODOT						
PROJEC	T NAME	US30:	US30: KITTRIDGE - ST JOHNS						
Proje	ect IDs		Projec	t Description			Project Type		
ODOT KEY	20208	-	e roadway; upgrade ADA ramps		-	access	Roadway and		
MTIP ID	70938	manage	ement; and address drainage as	s needed. Pave	Bridge Avenue.		bridge		
RTP ID									
Ph	nase	Year	Fund Type	Federal	Minimum	Other	Total Amount		
				Amount	Local Match	Amount			
Purchase rig	ght of way	2019	NHPP (Z001)	\$160,721	\$18,395	\$0	\$179,116		
Other		2019	STBG - STATE	\$62,811	\$7,189	\$0	\$70,000		
Constructio	n	2020	NHPP (Z001)	\$5,936,242	\$679,429	\$0	\$6,615,671		
FY 18-21 Total:			FY 18-21 Totals	\$6,159,774	\$705,013	\$0	\$6,864,787		
Prior Years' Totals				\$1,484,060	\$169,857	\$0	\$1,653,917		
Estimated Project Cost (YOE\$)				\$7,643,834	\$874,870	\$0	\$8,518,704		

LEAD A	AGENCY	ODO	Т						
PROJEC	T NAME	US30	US30: SANDY RIVER (TROUTDALE) BRIDGE						
Proje	ect IDs		Projec	t Description			Project Type		
ODOT KEY	20703	Replac	e sidewalk and repair foundation	on					
MTIP ID	71007								
RTP ID									
Ph	nase	Year	Fund Type	Federal	Minimum	Other	Total Amount		
				Amount	Local Match	Amount			
Purchase rig	ght of way	2019	ACP0 - Advance CN	\$53,838	\$6,162	\$0	\$60,000		
Constructio	n	2019	ACP0 - Advance CN	\$1,314,545	\$150,456	\$0	\$1,465,001		
			FY 18-21 Totals	\$1,368,383	\$156,618	\$0	\$1,525,001		
			Prior Years' Totals	\$242,271	\$27,729	\$0	\$270,000		
		E	stimated Project Cost (YOE\$)	\$1,610,654	\$184,347	\$0	\$1,795,001		

Friday, March 01, 2019 Page 46 of 94





LEAD A	AGENCY	ODO.	Γ							
PROJEC	T NAME	US30I	US30BY (LOMBARD): N Fiske Ave - N Wilbur Ave							
Proje	ect IDs		Project Description							
ODOT KEY	20413		econfiguration MP 3.50 and N \	-	Roadway and					
MTIP ID	70969		uqua; Wabash; Peninsular; and RRFB with pedestrian island nea	-	_		bridge			
RTP ID		access r	management as needed							
Ph	iase	Year	Fund Type	Federal Amount	Minimum Local Match	Other Amount	Total Amount			
Purchase rig	ght of way	2019	HSIP (100%)	\$76,000	\$0	\$0	\$76,000			
Purchase rig	ght of way	2019	ACPO - Advance CN	\$829,105	\$94,895	\$0	\$924,000			
Other		2020	NHPP (Z001)	\$13,392	\$1,533	\$0	\$14,925			
Other		2020	HSIP (100%)	\$10,000	\$0	\$0	\$10,000			
Other		2020	ACP0 - Advance CN	\$87,599	\$10,026	\$0	\$97,625			
Constructio	n	2020	OTHER - LOCAL	\$0	\$0	\$100,000	\$100,000			
Constructio	n	2020	HSIP (100%)	\$1,297,500	\$0	\$0	\$1,297,500			
Constructio	n	2020	NHPP (Z001)	\$3,746,123	\$428,761	\$0	\$4,174,884			
Construction		2020	ACP0 - Advance CN	\$834,489	\$95,511	\$0	\$930,000			
FY 18-21 Totals				\$6,894,208	\$630,726	\$100,000	\$7,624,934			
	<u> </u>		Prior Years' Totals	\$2,854,422	\$145,578	\$75,000	\$3,075,000			
	-	E	stimated Project Cost (YOE\$)	\$9,748,630	\$776,304	\$175,000	\$10,699,934			

LEAD /	AGENCY	ODO	Т					
PROJEC	CT NAME	WEST SYSTEMIC SIGNALS AND ILLUMINATION (ODOT)						
Proje	ect IDs		Projec	t Description			Project Type	
ODOT KEY	20376		ation intersection work bike ar	-	-		Roadway and	
MTIP ID	70958	_	vork signs warnings striping me ements at various locations (PG	•	ocation and oth	er satety	bridge	
RTP ID			· ·	•				
Ph	nase	Year	Fund Type	Federal	Minimum	Other	Total Amount	
				Amount	Local Match	Amount		
Purchase rig	ght of way	2018	HSIP (100%)	\$271,800	\$0	\$0	\$271,800	
Preliminary	engineering	2018	HSIP (100%)	\$1,233,300	\$0	\$0	\$1,233,300	
Construction 2018 HSIP (10			HSIP (100%)	\$5,298,400	\$0	\$0	\$5,298,400	
FY 18-21 To		FY 18-21 Totals	\$6,803,500	\$0	\$0	\$6,803,500		
Estimated Projection			stimated Project Cost (YOE\$)	\$6,803,500	\$0	\$0	\$6,803,500	

Friday, March 01, 2019 Page 47 of 94

Current Approved Project list with Approved Amendments



LEAD AGENCY		ODO.	Т						
PROJEC	CT NAME	WEST SYSTEMIC SIGNALS AND ILLUMINATION (WASHINGTON)							
Proje	ect IDs		Projec	t Description			Project Type		
ODOT KEY	20375	Safety	projects at various locations. W	ork may includ	e illumination;	intersection	Roadway and		
MTIP ID	70957		ike/pedestrian improvements; ;; medians; utility relocation; an		gns; warnings;	bridge			
RTP ID									
Pł	nase	Year	Fund Type	Federal	Minimum	Other	Total Amount		
				Amount	Local Match	Amount			
Purchase rig	ght of way	2018	HSIP (100%)	\$22,225	\$0	\$1,875	\$24,100		
Preliminary	engineering	2018	HSIP (100%)	\$98,675	\$0	\$8,325	\$107,000		
Constructio	n	2020	HSIP (100%)	\$646,554	\$0	\$54,546	\$701,100		
			FY 18-21 Totals	\$767,454	\$0	\$64,746	\$832,200		
		_							
Estimated Project Cost (YOE\$)				\$767,454	\$0	\$64,746	\$832,200		

LEAD A	AGENCY	Oreg	on City								
PROJEC	CT NAME	Mola	Molalla Ave. Beavercreek Rd - Hwy 213								
Proje	ect IDs		Projec	t Description			Project Type				
ODOT KEY	20810		nes along the entire Molalla Av				Roads and Bridges				
MTIP ID	70885		uous ADA compliant sidewalks r de of corridor; transit amenities		•						
RTP ID	10125	furnish	ings								
Pł	nase	Year	Fund Type	Federal Amount	Minimum Local Match	Other Amount	Total Amount				
Purchase rig	ght of way	2019	TriMet - General Funds	\$0	\$0	\$467,514	\$467,514				
Purchase rig	ght of way	2019	Local (Oregon City)	\$0	\$0	\$53,509	\$53,509				
Preliminary	engineering	2019	TriMet - General Funds	\$0	\$0	\$1,257,466	\$1,257,466				
Preliminary	engineering	2019	Local (Oregon City)	\$0	\$0	\$143,923	\$143,923				
Constructio	n	2020	Local (Oregon City)	\$0	\$0	\$3,987,315	\$3,987,315				
Construction 2020 TriMet - General Funds				\$0	\$0	\$2,075,652	\$2,075,652				
FY 18-21 Totals			\$0	\$0	\$7,985,379	\$7,985,379					
		E	stimated Project Cost (YOE\$)	\$0	\$0	\$7,985,379	\$7,985,379				

Friday, March 01, 2019 Page 48 of 94

Current Approved Project list with Approved Amendments




LEAD AGENCY		Oreg	on City					
PROJEC	T NAME	OR99W: McDonald - Fischer Rd						
Proje	ect IDs		Projec	t Description			Project Type	
ODOT KEY	21194	On OR	99W in and south of Tigard bet	ween SW McDo	nald St and SW	/ Fischer Rd	Roadway and	
MTIP ID	71036		roadway upgrade ADA ramps t ement and address drainage as			bridge		
RTP ID		\$8,100	,000 original award)					
Ph	iase	Year	Fund Type	Federal	Minimum	Other	Total Amount	
				Amount	Local Match	Amount		
Preliminary	engineering	2019	ACP0 - Advance CN	\$1,256,220	\$143,780	\$0	\$1,400,000	
Purchase rig	ght of way	2020	ACP0 - Advance CN	\$89,730	\$10,270	\$0	\$100,000	
Constructio	n	2021	ACP0 - Advance CN	\$5,922,180	\$677,820	\$0	\$6,600,000	
FY 18-21 Totals			\$7,268,130	\$831,870	\$0	\$8,100,000		
		E	Estimated Project Cost (YOE\$)	\$7,268,130	\$831,870	\$0	\$8,100,000	

LEAD /	AGENCY	Oreg	on Parks & Rec						
PROJEC	T NAME	Linda	Linda's Line at Gateway Green (Oregon Parks & Rec)						
Proje	ect IDs		Projec	t Description			Project Type		
ODOT KEY	21209	Create	approximately 1755 feet of new	w single-track t	rail in the reclai	med open	Bike		
MTIP ID	71050		of Gateway Green. This will cor two miles of existing urban sing		g trail and comp	olement			
RTP ID									
Ph	nase	Year	Fund Type	Federal Amount	Minimum Local Match	Other Amount	Total Amount		
Other		2018	OTHER - LOCAL	\$0	\$0	\$44,660	\$44,660		
Other		2018	Recreation Trails (80/20)	\$40,250	\$10,063	\$0	\$50,313		
			FY 18-21 Totals	\$40,250	\$10,063	\$44,660	\$94,973		
			Estimated Project Cost (YOE\$) \$40,250 \$10,063 \$44,660 \$9				\$94,973		

LEAD /	AGENCY	Port	of Portland						
PROJEC	CT NAME	40 Mi	40 Mile Loop: Blue Lake Park - Sundial Rd						
Proje	ect IDs		Projec	t Description			Project Type		
ODOT KEY	17270		oject would construct a 1.7 mile		•		Trail		
MTIP ID	70007		tdale westerly to Marine Drive /3 mile west of 223rd Avenue.	and Blue Lake P	ark. The trail cr	osses Marine			
RTP ID	10408								
Ph	nase	Year	Fund Type	Federal	Minimum	Other	Total Amount		
				Amount	Local Match	Amount			
Purchase rig	ght of way	2019	STP-Urban	\$412,758	\$47,242	\$0	\$460,000		
Constructio	n	2020	STP-Urban	\$2,004,083	\$229,376	\$0	\$2,233,459		
			FY 18-21 Totals	\$2,416,841	\$276,618	\$0	\$2,693,459		
			Prior Years' Totals	\$655,580	\$75,034	\$15,462	\$746,076		
		E	stimated Project Cost (YOE\$)	\$3,072,421	\$351,652	\$15,462	\$3,439,535		

Friday, March 01, 2019 Page 49 of 94





LEAD AGENCY		Port	of Portland						
PROJEC	T NAME	NE Columbia Blvd: Cully Blvd and Alderwood Rd							
Proje	ect IDs		Projec	t Description			Project Type		
ODOT KEY	18837		or replace a signal and construc				Roadway and		
MTIP ID	70778		ood for future side-by-side left- ict sidewalks at the Columbia/ <i>F</i>		•		bridge		
RTP ID						-			
Ph	nase	Year	Fund Type	Federal	Minimum	Other	Total Amount		
				Amount	Local Match	Amount			
Other		2018	ACP0 - Advance CN	\$44,865	\$5,135	\$0	\$50,000		
Purchase rig	ght of way	2019	ACP0 - Advance CN	\$288,204	\$32,986	\$0	\$321,190		
Constructio	n	2021	ACP0 - Advance CN	\$2,803,338	\$320,855	\$0	\$3,124,193		
FY 18-21 To				\$3,136,407	\$358,976	\$0	\$3,495,383		
Prior Years' Totals				\$1,402,449	\$160,517	\$0	\$1,562,966		
Estimated Project Cost (YOE\$)				\$4,538,856	\$519,493	\$0	\$5,058,349		

LEAD A	AGENCY	Portl	and				
PROJEC	CT NAME	Brent	wood Darlington Bike/Ped Im	provements			
Proje	ect IDs		Projec	t Description			Project Type
ODOT KEY	20812		ct to parks community gardens	•	_	•	Transit
MTIP ID	70877	networ corrido	k. Greenway provides connecti r	ons between bi	keways in Sprir	ngwater	
RTP ID							
Ph	nase	Year	Fund Type	Federal	Minimum	Other	Total Amount
				Amount	Local Match	Amount	
Preliminary	engineering	2019	TA - URBAN	\$918,500	\$105,126	\$0	\$1,023,626
Purchase rig	ght of way	2020	TA - URBAN	\$153,025	\$17,514	\$0	\$170,539
Other		2021	TA - URBAN	\$40,000	\$4,578	\$0	\$44,578
Constructio	n	2021	TA - URBAN	\$1,088,475	\$124,581	\$3,749,201	\$4,962,257
FY 18-21 Totals			\$2,200,000	\$251,799	\$3,749,201	\$6,201,000	
					_	-	-
Estimated Project Cost (YOE\$)			\$2,200,000	\$251,799	\$3,749,201	\$6,201,000	

Friday, March 01, 2019 Page 50 of 94

Current Approved Project list with Approved Amendments



LEAD /	AGENCY	Portl	and							
PROJEC	CT NAME	Central Eastside Intersection Improvements								
Proje	ect IDs		Project Type							
ODOT KEY	20809		ve freight access and circulation				Roadway and			
MTIP ID	70887		e Industrial District while levera ys through the district enhancir			to improve	bridge			
RTP ID	10302									
Ph	nase	Year	Fund Type	Federal	Minimum	Other	Total Amount			
				Amount	Local Match	Amount				
Preliminary	engineering	2019	TriMet - General Funds	\$0	\$0	\$563,689	\$563,689			
Preliminary	engineering	2019	Local (COP)	\$0	\$0	\$64,517	\$64,517			
Constructio	n	2020	Local (COP)	\$0	\$0	\$2,742,037	\$2,742,037			
Constructio	n	2020	TriMet - General Funds	\$0	\$0	\$2,032,190	\$2,032,190			
FY 18-21 Totals				\$0	\$0	\$5,402,433	\$5,402,433			
		<u>'</u>		·						
		E	Estimated Project Cost (YOE\$)	\$0	\$0	\$5,402,433	\$5,402,433			

LEAD	AGENCY	Portl	Portland						
PROJEC	CT NAME	CITY OF PORTLAND SAFETY PROJECT							
Proj	ect IDs		Projec	t Description			Project Type		
ODOT KEY	20304		may include intersection impro			•	Roadway and		
MTIP ID	70944		vork; medians; traffic seperator mprovements. (ARTS PGB)	's; striping; sign	ing; warnings a	na otner	bridge		
RTP ID									
Pł	nase	Year	Fund Type	Federal Amount	Minimum Local Match	Other Amount	Total Amount		
Preliminary	engineering	2019	NHFP (Z460) 92.22%	\$1,239,806	\$104,594	\$0	\$1,344,400		
Purchase rig	ght of way	2020	HSIP	\$77,465	\$6,535	\$0	\$84,000		
Purchase rig	ght of way	2020	ACP0 (92.22%)	\$34,121	\$2,879	\$0	\$37,000		
Other		2020	HSIP	\$46,109	\$3,890	\$0	\$49,999		
Other		2020	ACP0 (92.22%)	\$11,066	\$934	\$0	\$12,000		
Constructio	n	2021	HSIP	\$5,311,273	\$448,077	\$0	\$5,759,350		
FY 18-21 Totals			\$6,719,840	\$566,909	\$0	\$7,286,749			
		E	Stimated Project Cost (YOE\$)	\$6,719,840	\$566,909	\$0	\$7,286,749		

Friday, March 01, 2019 Page 51 of 94

Current Approved Project list with Approved Amendments



LEAD /	AGENCY	Portl	and						
PROJEC	CT NAME	Conn	Connected Cully						
Proje	ect IDs		Projec	t Description			Project Type		
ODOT KEY 18814 Construct sidewalks and bike connections in the Cully Neighborhood						Pedestrian			
MTIP ID	70771								
RTP ID									
Ph	nase	Year	Fund Type	Federal	Minimum	Other	Total Amount		
				Amount	Local Match	Amount			
Purchase rig	ght of way	2019	OTHER - LOCAL	\$0	\$0	\$350,000	\$350,000		
Constructio	n	2019	ACP0 - Advance CN	\$2,099,568	\$240,305	\$220,127	\$2,560,000		
			FY 18-21 Totals	\$2,099,568	\$240,305	\$570,127	\$2,910,000		
			Prior Years' Totals	\$895,056	\$102,443	\$0	\$997,499		
		E	stimated Project Cost (YOE\$)	\$2,994,624	\$342,748	\$570,127	\$3,907,499		

LEAD /	AGENCY	Portl	Portland						
PROJEC	CT NAME	Cully Neighborhood Bike & Pedestrian Connections (Portland)							
Proje	ect IDs		Projec	t Description			Project Type		
ODOT KEY	21340		uct walking and biking improve		ılly neighborho	od on three	Roads and Bridges		
MTIP ID	71057	alignme	ents: 54th/56th NE 60th and N	E 66th/67th					
RTP ID									
Ph	nase	Year	Fund Type	Federal	Minimum	Other	Total Amount		
				Amount	Local Match	Amount			
Preliminary	engineering	2018	OTHER - LOCAL	\$0	\$0	\$479,557	\$479,557		
Purchase rig	ght of way	2019	OTHER - LOCAL	\$0	\$0	\$42,500	\$42,500		
Other		2019	OTHER - LOCAL	\$0	\$0	\$50,000	\$50,000		
Constructio	n	2020	OTHER - LOCAL	\$0	\$0	\$1,315,704	\$1,315,704		
FY 18-21 Total			FY 18-21 Totals	\$0	\$0	\$1,887,761	\$1,887,761		
Prior Years' Totals			Prior Years' Totals	\$0	\$0	\$85,000	\$85,000		
	-	E	stimated Project Cost (YOE\$)	\$0	\$0	\$1,972,761	\$1,972,761		

LEAD /	AGENCY	Portla	and					
PROJEC	CT NAME	Downtown I-405 Ped Safety & Operational Improvmnts						
Proje	ect IDs		Projec	t Description			Project Type	
ODOT KEY	18818	Design	and construct various operation	onal and roadsic	de improvemen	ts	Pedestrian	
MTIP ID	70772	_						
RTP ID		_						
Ph	nase	Year	Fund Type	Federal	Minimum	Other	Total Amount	
				Amount	Local Match	Amount		
Purchase rig	ght of way	2018	OTHER	\$0	\$0	\$40,000	\$40,000	
Constructio	n	2019	State STP (M240)	\$1,422,220	\$162,779	\$0	\$1,584,999	
			FY 18-21 Totals	\$1,422,220	\$162,779	\$40,000	\$1,624,999	
		_	Prior Years' Totals	\$587,732	\$67,269	\$0	\$655,001	
		E	stimated Project Cost (YOE\$)	\$2,009,952	\$230,048	\$40,000	\$2,280,000	

Friday, March 01, 2019 Page 52 of 94

Current Approved Project list with Approved Amendments



LEAD /	AGENCY	Portl	and						
PROJEC	T NAME	East F	East Portland Access to Employment and Education						
Proje	ect IDs		Projec	t Description			Project Type		
ODOT KEY	19297		ous locations in east Portland b	•		_	Pedestrian		
MTIP ID	70675		ike facilities and other safety fa ses and education opportunition	•	de improved ac	cess to jobs			
RTP ID									
Ph	nase	Year	Fund Type	Federal	Minimum	Other	Total Amount		
				Amount	Local Match	Amount			
Purchase rig	ght of way	2019	OTHER - LOCAL	\$0	\$0	\$630,000	\$630,000		
Constructio	n	2019	ACP0 - Advance CN	\$3,737,420	\$427,764	\$0	\$4,165,184		
			FY 18-21 Totals	\$3,737,420	\$427,764	\$630,000	\$4,795,184		
			Prior Years' Totals	\$1,529,579	\$175,067	\$0	\$1,704,646		
	-	E	Estimated Project Cost (YOE\$) \$5,266,999 \$602,831 \$630,000 \$6,499,83						

LEAD /	AGENCY	Portla	and						
PROJEC	CT NAME	East P	East Portland Active Transportation to Transit						
Proje	ect IDs		Projec	t Description			Project Type		
ODOT KEY	18021	Elevate	transit bicycling and walking r	ates in East Por	tland by develo	pping a	Bike		
MTIP ID	70481		y network that connects to ligh tion with sidewalk infill and stro	•	• .	trian-transit			
RTP ID				5 1					
Ph	nase	Year	Fund Type	Federal Amount	Minimum Local Match	Other Amount	Total Amount		
Constructio	n	2018	STP-Urban	\$2,612,025	\$298,958	\$0	\$2,910,983		
Constructio	n	2018	OTHER - LOCAL	\$0	\$0	\$1,122,622	\$1,122,622		
			FY 18-21 Totals	\$2,612,025	\$298,958	\$1,122,622	\$4,033,605		
	<u> </u>		Prior Years' Totals	\$1,274,677	\$145,893	\$322,219	\$1,742,789		
		E	stimated Project Cost (YOE\$)	\$3,886,702	\$444,851	\$1,444,841	\$5,776,394		

LEAD /	AGENCY	Portl	and						
PROJEC	T NAME	Foste	Foster Road Streetscape: SE 50th - SE 84th						
Proje	ect IDs		Projec	t Description			Project Type		
ODOT KEY	18022		ortland on Foster Rd between 5			•	Pedestrian		
MTIP ID	70482	•	o create 1 motor vehicle lane a turn lane.	nd 1 bike lane i	n each directio	n with a			
RTP ID	10187								
Ph	nase	Year	Fund Type	Federal	Minimum	Other	Total Amount		
				Amount	Local Match	Amount			
Constructio	n	2018	STP-Urban	\$2,109,225	\$241,410	\$0	\$2,350,635		
Constructio	n	2018	OTHER	\$0	\$0	\$4,848,421	\$4,848,421		
			FY 18-21 Totals	\$2,109,225	\$241,410	\$4,848,421	\$7,199,056		
			Prior Years' Totals	\$1,204,177	\$137,823	\$312,400	\$1,654,400		
		E	stimated Project Cost (YOE\$)	\$3,313,402	\$379,233	\$5,160,821	\$8,853,456		

Friday, March 01, 2019 Page 53 of 94

Current Approved Project list with Approved Amendments



LEAD /	AGENCY	Portl	and						
PROJEC	CT NAME	HSIP 2016 Signalized Improvements (Portland)							
Proje	ect IDs		Projec	t Description			Project Type		
ODOT KEY	19722	Upgrad	de signal heads to a larger size.	Install reflector	ized backplates	and	Transportation		
MTIP ID	70843	countd	own pedestrian signals. Replace	e illumination w	ith LED fixtures	i.	System Management		
RTP ID							Operations		
Ph	nase	Year	Fund Type	Federal	Minimum	Other	Total Amount		
				Amount	Local Match	Amount			
Preliminary	engineering	2018	HSIP (100%)	\$778,423	\$0	\$0	\$778,423		
Preliminary	engineering	2018	OTHER - LOCAL	\$0	\$0	\$99,222	\$99,222		
Constructio	n	2018	ACP0 (100%)	\$1,064,188	\$0	\$0	\$1,064,188		
Constructio	n	2018	OTHER - LOCAL	\$0	\$0	\$87,029	\$87,029		
FY 18-21 Totals				\$1,842,611	\$0	\$186,251	\$2,028,862		
		Е	Stimated Project Cost (YOE\$)	\$1,842,611	\$0	\$186,251	\$2,028,862		

LEAD /	AGENCY	Portla	and						
PROJEC	T NAME	HSIP (HSIP City of Portland Bikeped						
Proje	ect IDs		Projec	t Description			Project Type		
ODOT KEY	19723	In Port	land at various locations compl	ete bike/ped sa	ifety improvem	ents including	Bike		
MTIP ID	70840	paveme flash be	ent markings and signs Pedestri eacon	an refuge island	d curb extensio	ns and rapid			
RTP ID									
Ph	iase	Year	Fund Type	Federal Amount	Minimum Local Match	Other Amount	Total Amount		
Constructio	n	2018	OTHER - LOCAL	\$0	\$0	\$715,678	\$715,678		
Constructio	n	2018	HSIP	\$852,411	\$71,912	\$0	\$924,323		
FY 18			FY 18-21 Totals	\$852,411	\$71,912	\$715,678	\$1,640,001		
			Prior Years' Totals	\$432,689	\$36,503	\$97,153	\$566,345		
	-	Е	stimated Project Cost (YOE\$)	\$1,285,100	\$108,415	\$812,831	\$2,206,346		

LEAD A	AGENCY	Portl	and						
PROJEC	TNAME	I-205	I-205 at NE Killingsworth St. SB On-Ramp						
Proje	ect IDs		Projec	t Description			Project Type		
ODOT KEY 18413 Add a third ramp meter lane					Roadway and				
MTIP ID	70632						bridge		
RTP ID		1							
Ph	ase	Year	Fund Type	Federal	Minimum	Other	Total Amount		
				Amount	Local Match	Amount			
Construction	n	2019	IOF (S600)	\$0	\$0	\$250,000	\$250,000		
FY 18-21 Totals				\$0	\$0	\$250,000	\$250,000		
	<u> </u>	_				<u> </u>			
	-	E	stimated Project Cost (YOE\$)	\$0	\$0	\$250,000	\$250,000		

Friday, March 01, 2019 Page 54 of 94

Current Approved Project list with Approved Amendments



LEAD /	AGENCY	Portl	and				
PROJEC	CT NAME	I-205	UNDERCROSSING (SULLIVANS	GULCH)			
Proje	ect IDs		Projec	t Description			Project Type
ODOT KEY	20332		e safe access across I-205 for bi	•		-	Active
MTIP ID	70947		corridors on the west side of I-2 destrian undercrossing.	05 and constru	cting an east-w	est bicycle	Transportation
RTP ID			_				
Ph	nase	Year	Fund Type	Federal	Minimum	Other	Total Amount
				Amount	Local Match	Amount	
Purchase rig	ght of way	2020	OTHER - LOCAL	\$0	\$0	\$107,900	\$107,900
Preliminary	engineering	2020	OTHER - LOCAL	\$0	\$0	\$962,209	\$962,209
Constructio	n	2021	STBG - STATE	\$1,682,468	\$192,566	\$645,047	\$2,520,081
FY 18-21 Totals			\$1,682,468	\$192,566	\$1,715,156	\$3,590,190	
Estimated Project Cost (YOES			stimated Project Cost (YOE\$)	\$1,682,468	\$192,566	\$1,715,156	\$3,590,190

LEAD /	AGENCY	Portl	and					
PROJEC	CT NAME	Jade	Jade and Montavilla Multi-modal Improvements					
Proje	ect IDs		Projec	t Description			Project Type	
ODOT KEY	20814		uct multi-modal improvements	• •	•		Active	
MTIP ID	70884	and co	nnecting to the Jade District and	d Montavilla Ne	ighborhood Ce	nters.	Transportation	
RTP ID								
Ph	nase	Year	Fund Type	Federal	Minimum	Other	Total Amount	
				Amount	Local Match	Amount		
Preliminary	engineering	2019	STBG-URBAN	\$1,158,450	\$132,590	\$1,025,859	\$2,316,899	
Purchase rig	ght of way	2020	TA - URBAN	\$193,075	\$22,098	\$170,977	\$386,150	
Other		2021	STBG-URBAN	\$80,000	\$9,156	\$70,845	\$160,001	
Constructio	Construction 2021 STBG-URBAN			\$1,768,475	\$202,410	\$3,049,065	\$5,019,950	
FY 18-21 Totals			\$3,200,000	\$366,254	\$4,316,746	\$7,883,000		
					_			
		Е	stimated Project Cost (YOE\$)	\$3,200,000	\$366,254	\$4,316,746	\$7,883,000	

LEAD A	AGENCY	Portl	and						
PROJEC	CT NAME	Marir	Marine Dr. Path: NE 112th Ave-NE 185th Ave						
Proje	ect IDs		Projec	t Description			Project Type		
ODOT KEY	14409	Three	segments of off-street path and	one segment o	of on-street pat	h with signal	Trail		
MTIP ID	70063	crossing	gs						
RTP ID									
Ph	nase	Year	Fund Type	Federal	Minimum	Other	Total Amount		
				Amount	Local Match	Amount			
Constructio	n	2018	OTHER - LOCAL	\$0	\$0	\$363,616	\$363,616		
Constructio	n	2018	CMAQ-Urban	\$715,653	\$81,910	\$0	\$797,563		
			FY 18-21 Totals	\$715,653	\$81,910	\$363,616	\$1,161,179		
		_	Prior Years' Totals	\$250,347	\$28,653	\$10,000	\$289,000		
		E	stimated Project Cost (YOE\$)	\$966,000	\$110,563	\$373,616	\$1,450,179		

Friday, March 01, 2019 Page 55 of 94

Current Approved Project list with Approved Amendments



LEAD A	AGENCY	Portl	and						
PROJEC	TNAME	N. Go	N. Going to the Island Freight Project						
Proje	ect IDs		Projec	t Description			Project Type		
ODOT KEY	19303		oject will improve the safety an		Transportation				
MTIP ID	70694	by imp	lementing several intelligent tra	insportation sys	stem (ITS) treat	ments.	System Management		
RTP ID							Operations		
Ph	iase	Year	Fund Type	Federal	Minimum	Other	Total Amount		
				Amount	Local Match	Amount			
Construction	n	2019	STP-Urban	\$400,000	\$45,782	\$0	\$445,782		
			FY 18-21 Totals	\$400,000	\$45,782	\$0	\$445,782		
			Prior Years' Totals	\$100,000	\$11,446	\$0	\$111,446		
	·	Е	stimated Project Cost (YOE\$)	\$500,000	\$57,228	\$0	\$557,228		

LEAD A	AGENCY	Portl	and						
PROJEC	CT NAME	N/NE Columbia Blvd Traffic/Transit Signal Upgrade							
Proje	ect IDs		Projec	t Description			Project Type		
ODOT KEY	18308	Constr	uct upgrade to traffic signal har	dware commu	nications and si	gnal timing	Transportation		
MTIP ID	70646	†					System		
IVITIF ID	70040	1					Management		
RTP ID							Operations		
Ph	nase	Year	Fund Type	Federal	Minimum	Other	Total Amount		
				Amount	Local Match	Amount			
Preliminary	engineering	2019	STP-Urban	\$188,433	\$21,567	\$0	\$210,000		
Constructio	n	2020	STP-Urban	\$844,269	\$96,630	\$0	\$940,899		
			FY 18-21 Totals	\$1,032,702	\$118,197	\$0	\$1,150,899		
			Prior Years' Totals	\$67,298	\$7,703	\$0	\$75,001		
		E	stimated Project Cost (YOE\$)	\$1,100,000	\$125,900	\$0	\$1,225,900		

LEAD A	AGENCY	Portla	and					
PROJEC	CT NAME	NE 12th Ave Over I-84 & Union Pacific RR Bridge (Portland)						
Proje	ect IDs		Projec	t Description			Project Type	
ODOT KEY	21283	On NE	12th Ave over I-84 construct pr	otective fencing	g for the 12th A	ve bridge to	Roadway and	
MTIP ID	71054	provide	e safety to the traveling motoris	t			bridge	
RTP ID		1						
Ph	nase	Year	Fund Type	Federal	Minimum	Other	Total Amount	
				Amount	Local Match	Amount		
Preliminary	engineering	2020	ACP0 - Advance CN	\$40,378	\$4,621	\$0	\$44,999	
Constructio	n	2020	ACP0 - Advance CN	\$183,946	\$21,053	\$0	\$204,999	
FY 18-21 To				\$224,324	\$25,674	\$0	\$249,998	
		Е	stimated Project Cost (YOE\$)	\$224,324	\$25,674	\$0	\$249,998	

Friday, March 01, 2019 Page 56 of 94

Current Approved Project list with Approved Amendments



LEAD /	AGENCY	Portl	and				
PROJEC	CT NAME	NE 72	and Ave: NE Killingsworth - NE S	Sandy Blvd			
Proje	ect IDs			Project Type			
ODOT KEY	20817		p a combined pedestrian and b		Active		
MTIP ID	70879	safe rou	ute for neighborhoods and area mities.	schools with co	oncentrations o	of equity	Transportation
RTP ID							
Ph	nase	Year	Fund Type	Federal	Minimum	Other	Total Amount
				Amount	Local Match	Amount	
Preliminary	engineering	2019	TriMet - General Funds	\$0	\$0	\$884,446	\$884,446
Preliminary	engineering	2019	Local (COP)	\$0	\$0	\$884,446	\$884,446
Purchase rig	ght of way	2020	Local (COP)	\$0	\$0	\$294,815	\$294,815
Purchase rig	ght of way	2020	TriMet - General Funds	\$0	\$0	\$294,815	\$294,815
Other		2021	Local (COP)	\$0	\$0	\$50,000	\$50,000
Other		2021	TriMet - General Funds	\$0	\$0	\$50,000	\$50,000
Constructio	n	2021	TriMet - General Funds	\$0	\$0	\$970,739	\$970,739
Constructio	n	2021	Local (COP)	\$0	\$0	\$2,567,045	\$2,567,045
FY 18-21 Totals			\$0	\$0	\$5,996,306	\$5,996,306	
		Е	stimated Project Cost (YOE\$)	\$0	\$0	\$5,996,306	\$5,996,306

LEAD A	AGENCY	Portla	and						
PROJEC	T NAME	NE Co	NE Columbia Blvd at MLK Jr. Blvd						
Proje	ect IDs		Projec	t Description			Project Type		
ODOT KEY 13502 In North Portland at the NE Columbia				•	• •		Roadway and		
MTIP ID	70110		ction construct right turn lane s iaincluding additional sidewalk		•		bridge		
RTP ID		mobility	/						
Ph	ase	Year	Fund Type	Federal	Minimum	Other	Total Amount		
				Amount	Local Match	Amount			
Construction	n	2018	OTHER - LOCAL	\$0	\$0	\$300,000	\$300,000		
Construction	n	2018	State STP (M240)	\$179,460	\$20,540	\$0	\$200,000		
Construction	n	2018	STP-Urban	\$821,344	\$94,006	\$0	\$915,350		
FY 18-21 Totals			\$1,000,804	\$114,546	\$300,000	\$1,415,350			
Prior Years' Totals			Prior Years' Totals	\$1,937,874	\$221,799	\$0	\$2,159,673		
		Е	stimated Project Cost (YOE\$)	\$2,938,678	\$336,345	\$300,000	\$3,575,023		

Friday, March 01, 2019 Page 57 of 94

Current Approved Project list with Approved Amendments



LEAD /	AGENCY	Portl	and						
PROJEC	CT NAME	NE Ha	NE Halsey Street Bike/Ped/Transit Improvements						
Proje	ect IDs		Projec	t Description			Project Type		
ODOT KEY	20813	_	improvements intersection red		•	_	Roads and Bridges		
MTIP ID	70880		rcrossings on NE Halsey between the control of the		id bikeway fror	n 65th to			
RTP ID									
Ph	nase	Year	Fund Type	Federal	Minimum	Other	Total Amount		
				Amount	Local Match	Amount			
Preliminary	engineering	2019	STBG-URBAN	\$839,055	\$96,034	\$0	\$935,089		
Purchase rig	ght of way	2020	TA - URBAN	\$147,320	\$16,861	\$0	\$164,181		
Other		2020	STBG-URBAN	\$91,265	\$10,446	\$0	\$101,711		
Constructio	n	2021	STBG-URBAN	\$1,071,762	\$122,668	\$2,485,309	\$3,679,739		
Construction 2021 TA - URBAN			TA - URBAN	\$250,598	\$28,682	\$0	\$279,280		
FY 18-21 Totals			\$2,400,000	\$274,691	\$2,485,309	\$5,160,000			
		Е	Estimated Project Cost (YOE\$)	\$2,400,000	\$274,691	\$2,485,309	\$5,160,000		

LEAD /	AGENCY	Portl	and				
	T NAME		Rivergate Freight Project				
	ect IDs			ct Description			Project Type
ODOT KEY	19300	In Nort	th Portland on North Rivergate	Roadway and			
MTIP ID	70678		rd St construct a 2-lane grade s /reconstruct Rivergate/Lombar				bridge
RTP ID	10214	and saf	ety				
Ph	iase	Year	Fund Type	Federal Amount	Minimum Local Match	Other Amount	Total Amount
Purchase rig	ght of way	2019	STP-Urban	\$300,000	\$34,336	\$0	\$334,336
Other		2019	STP-Urban	\$987,030	\$112,970	\$0	\$1,100,000
Constructio	n	2019	STP-Urban	\$1,934,375	\$221,398	\$0	\$2,155,773
Constructio	n	2019	LOCAL	\$0	\$0	\$2,527,536	\$2,527,536
Constructio	n	2019	IOF (S600)	\$0	\$0	\$1,000,000	\$1,000,000
Constructio	n	2019	TIGER VIII (BTDG)	\$7,329,000	\$1,832,250	\$0	\$9,161,250
Constructio	n	2019	State STP (M240)	\$987,030	\$112,970	\$0	\$1,100,000
Construction		2019	НРР	\$5,185,063	\$593,454	\$0	\$5,778,517
FY 18-21 Totals			\$16,722,498	\$2,907,378	\$3,527,536	\$23,157,412	
Prior Years' Totals				\$0	\$0	\$3,000,000	\$3,000,000
		E	stimated Project Cost (YOE\$)	\$16,722,498	\$2,907,378	\$6,527,536	\$26,157,412

Friday, March 01, 2019 Page 58 of 94

Current Approved Project list with Approved Amendments



LEAD A	AGENCY	Portl	and						
PROJEC	T NAME	NW T	NW THURMAN ST OVER MACLEAY PARK						
Proje	ect IDs		Projec	t Description			Project Type		
ODOT KEY 20384 Design shelf ready plans to paint the				oridge trusses a	nd bents.		Roadway and		
MTIP ID	70960						bridge		
RTP ID									
Ph	nase	Year	Fund Type	Federal	Minimum	Other	Total Amount		
				Amount	Local Match	Amount			
Preliminary	engineering	2020	ACP0 - Advance CN	\$476,421	\$54,529	\$0	\$530,950		
FY 18-21 Tota			FY 18-21 Totals	\$476,421	\$54,529	\$0	\$530,950		
							-		
		E	Estimated Project Cost (YOE\$)	\$476,421	\$54,529	\$0	\$530,950		

LEAD A	AGENCY	Portl	and					
PROJEC	CT NAME	OR99W/Barbur Blvd Area: Sidewalk Infill Projects						
Proje	ect IDs		Projec	t Description			Project Type	
ODOT KEY	21407	In Port	land at multiple locations near	and around OR	99W (SW Barbu	ır Blvd)	Pedestrian	
MTIP ID	71060	comple	ete sidewalk infill projects (Repla	acement PGB fo	or Key 19298)			
RTP ID								
Ph	nase	Year	Fund Type	Federal Amount	Minimum Local Match	Other Amount	Total Amount	
Preliminary	engineering	2019	STP-Urban	\$377,763	\$43,237	\$0	\$421,000	
Constructio	n	2021	STP-Urban	\$1,361,641	\$155,846	\$0	\$1,517,487	
			FY 18-21 Totals	\$1,739,404	\$199,083	\$0	\$1,938,487	
		E	Estimated Project Cost (YOE\$)	\$1,739,404	\$199,083	\$0	\$1,938,487	

LEAD A	AGENCY	Portl	and						
PROJEC	CT NAME	Portla	Portland Central City Safety Project - Phase 2						
Proje	ect IDs		Projec	t Description			Project Type		
ODOT KEY 19299 The project will develop a strategy that ide									
MTIP ID	70677	prioriti	zes investments in the Portland	Central City.					
RTP ID	10232								
Ph	nase	Year	Fund Type	Federal	Minimum	Other	Total Amount		
				Amount	Local Match	Amount			
Preliminary	engineering	2020	CMAQ-Urban	\$648,000	\$74,166	\$0	\$722,166		
Purchase rig	ght of way	2021	CMAQ-Urban	\$100,000	\$11,445	\$0	\$111,445		
Constructio	n	2021	CMAQ - URBAN	\$3,900,000	\$446,372	\$0	\$4,346,372		
			FY 18-21 Totals	\$4,648,000	\$531,983	\$0	\$5,179,983		
Prior Year			Prior Years' Totals	\$852,000	\$97,515	\$0	\$949,515		
		Е	stimated Project Cost (YOE\$)	\$5,500,000	\$629,498	\$0	\$6,129,498		

Friday, March 01, 2019 Page 59 of 94

Current Approved Project list with Approved Amendments



LEAD A	AGENCY	Portl	and					
PROJEC	CT NAME	Red Electric Trail: SW Bertha - SW Capitol Hwy						
Proje	ect IDs		Project Description					
ODOT KEY	17268	Provid	e east-west route for pedestria	ns and cyclists i	n SW		Trail	
MTIP ID	70005							
RTP ID	10354							
Ph	nase	Year	Fund Type	Federal	Minimum	Other	Total Amount	
				Amount	Local Match	Amount		
Other		2018	OTHER - LOCAL	\$0	\$0	\$130,000	\$130,000	
Constructio	n	2018	STP-Urban	\$196,160	\$22,451	\$0	\$218,611	
Constructio	n	2018	CMAQ-Urban	\$1,359,410	\$155,591	\$0	\$1,515,001	
Constructio	n	2018	OTHER	\$0	\$0	\$1,227,616	\$1,227,616	
FY 18-21 Totals			\$1,555,570	\$178,042	\$1,357,616	\$3,091,228		
			Prior Years' Totals	\$576,644	\$65,999	\$268,271	\$910,914	
		E	Estimated Project Cost (YOE\$)	\$2,132,214	\$244,041	\$1,625,887	\$4,002,142	

LEAD A	AGENCY	Portl	and					
PROJEC	T NAME	Rumble Strips and Bike/Ped Conflict Markings (Portland)						
Proje	ect IDs		Projec	t Description			Project Type	
ODOT KEY	20340		centerline rumble strips; green		•	le edge line	Roadway and	
MTIP ID	70954	paveme	ent markings at various locatior	is in Portland. (PGB-ARTS)		bridge	
RTP ID								
Ph	nase	Year	Fund Type	Federal Amount	Minimum Local Match	Other Amount	Total Amount	
Preliminary	engineering	2018	HSIP (100%)	\$34,121	\$0	\$2,879	\$37,000	
Construction	n	2019	HSIP (100%)	\$380,961	\$0	\$32,139	\$413,100	
F			FY 18-21 Totals	\$415,082	\$0	\$35,018	\$450,100	
				·				
Estimated Project Cost (YO				\$415,082	\$0	\$35,018	\$450,100	

LEAD	AGENCY	Portla	and						
	T NAME		SE 122nd Ave: Johnson Creek Bridge Replacement						
	ect IDs			t Description			Project Type		
ODOT KEY	19794	In SE P	ortland On SE 122nd Ave at Joh	າnson Creek soເ	ıth of Foster Rd	emergency	Roadway and		
MTIP ID	70851	replace	ment of bridge #51C20				bridge		
RTP ID									
Ph	iase	Year	Fund Type	Federal	Minimum	Other	Total Amount		
			•	Amount	Local Match	Amount			
Constructio	n	2018	ACP0 - Advance CN	\$2,748,772	\$314,609	\$0	\$3,063,381		
FY 18-21 Totals				\$2,748,772	\$314,609	\$0	\$3,063,381		
			Prior Years' Totals	\$671,225	\$76,825	\$0	\$748,050		
		Е	stimated Project Cost (YOE\$)	\$3,419,997	\$391,434	\$0	\$3,811,431		

Friday, March 01, 2019 Page 60 of 94

Current Approved Project list with Approved Amendments



LEAD /	AGENCY	Portla	and						
PROJEC	CT NAME	Spring	Springwater Trail Gap: SE Umatilla - SE 13th Ave						
Proje	Project IDs		Projec	t Description			Project Type		
ODOT KEY	18416		uct a 12ft trail following the ma			close the	Trail		
MTIP ID	70639	approxi	mately one half mile gap in the	existing multiu	ise trail				
RTP ID									
Ph	nase	Year	Fund Type	Federal	Minimum	Other	Total Amount		
				Amount	Local Match	Amount			
Constructio	n	2018	CMAQ-Urban	\$847,571	\$97,008	\$0	\$944,579		
Constructio	n	2018	OTHER	\$0	\$0	\$164,296	\$164,296		
Constructio	n	2018	HPP	\$256,364	\$29,342	\$0	\$285,706		
			FY 18-21 Totals	\$1,103,935	\$126,350	\$164,296	\$1,394,581		
	Prior Years' Totals			\$387,699	\$56,302	\$0	\$444,001		
		E:	stimated Project Cost (YOE\$)	\$1,491,634	\$182,652	\$164,296	\$1,838,582		

LEAD A	AGENCY	Portl	and							
PROJEC	T NAME	St Joh	St Johns Truck Strategy Phase II							
Proje	ect IDs		Projec	t Description			Project Type			
ODOT KEY	18819		uct roadway safety improveme	nts to N Lomba	rd N Fessender	n/St Louis and	Roadway and			
MTIP ID	70773	N Colur	nbia Way corridors				bridge			
RTP ID										
Ph	iase	Year	Fund Type	Federal	Minimum	Other	Total Amount			
				Amount	Local Match	Amount				
Construction	n	2018	OTHER - LOCAL	\$0	\$0	\$1,035,057	\$1,035,057			
Construction	n	2018	State STP (M240)	\$2,268,592	\$259,651	\$0	\$2,528,243			
			FY 18-21 Totals	\$2,268,592	\$259,651	\$1,035,057	\$3,563,300			
			Prior Years' Totals	\$733,764	\$83,983	\$138,045	\$955,792			
		E	stimated Project Cost (YOE\$)	\$3,002,356	\$343,634	\$1,173,102	\$4,519,092			

LEAD A	AGENCY	Portl	and						
PROJEC	T NAME	SW Barbur Blvd: SW Caruthers St - SW Capitol Hwy							
Proje	ect IDs		Projec	t Description			Project Type		
ODOT KEY	18316	Provide	e preliminary advanced and fina	al PS&E for the	Installation of t	wo (2) CCTV	Transportation		
MTIP ID	70653		s moving one (1) CCTV camera iber Optic cable along Barbur B			•	System Management		
RTP ID		just sou	uth of				Operations		
Ph	iase	Year	Fund Type	Federal	Minimum	Other	Total Amount		
				Amount	Local Match	Amount			
Preliminary	engineering	2019	STP-Urban	\$80,757	\$9,243	\$0	\$90,000		
Constructio	n	2020	STP-Urban	\$449,242	\$51,418	\$0	\$500,660		
			FY 18-21 Totals	\$529,999	\$60,661	\$0	\$590,660		
				•					
		Е	Estimated Project Cost (YOE\$) \$529,999 \$60,661				\$590,660		

Friday, March 01, 2019 Page 61 of 94

Current Approved Project list with Approved Amendments



LEAD	AGENCY	Portl	and						
PROJEC	CT NAME	SYSTEMIC SIGNAL AND ILLUMINATION (PORTLAND)							
Proje	ect IDs		Project Type						
ODOT KEY	20334		ation; intersection work; bike a		Roadway and				
MTIP ID	70949		es; signal work; signs; warnings afety improvements.	; striping; medi	ans; utility reloc	cation; and	bridge		
RTP ID			, .						
Pł	nase	Year	Fund Type	Federal	Minimum	Other	Total Amount		
				Amount	Local Match	Amount			
Preliminary	engineering	2019	ACP0 (100%)	\$448,004	\$0	\$37,796	\$485,800		
Purchase rig	ght of way	2020	ACP0 (100%)	\$58,560	\$0	\$4,940	\$63,500		
Other		2020	ACP0 (100%)	\$16,692	\$0	\$1,408	\$18,100		
Constructio	n	2021	ACP0 (100%)	\$203,068	\$0	\$0	\$203,068		
Constructio	n	2021	HSIP (100%)	\$988,555	\$0	\$100,531	\$1,089,086		
FY 18-21 Totals				\$1,714,879	\$0	\$144,675	\$1,859,554		
		E	stimated Project Cost (YOE\$)	\$1,714,879	\$0	\$144,675	\$1,859,554		

LEAD /	AGENCY	Portl	and						
PROJEC	CT NAME	US30BY (LOMBARD) AT FENWICK							
Proje	ect IDs		Projec	t Description			Project Type		
ODOT KEY	20415	Full sig	nal upgrade; ADA improvemen	ts; and access n	nanagement.		Roadway and		
MTIP ID	70971						bridge		
RTP ID									
Ph	nase	Year	Fund Type	Federal	Minimum	Other	Total Amount		
				Amount	Local Match	Amount			
Preliminary	engineering	2018	OTHER - LOCAL	\$0	\$0	\$295,112	\$295,112		
Purchase rig	ght of way	2019	OTHER - LOCAL	\$0	\$0	\$74,631	\$74,631		
Other		2019	OTHER - LOCAL	\$0	\$0	\$4,975	\$4,975		
Constructio	n	2020	OTHER - LOCAL	\$0	\$0	\$843,178	\$843,178		
FY 18-21 Totals				\$0	\$0	\$1,217,896	\$1,217,896		
		E	stimated Project Cost (YOE\$)	\$0	\$0	\$1,217,896	\$1,217,896		

LEAD A	AGENCY	PSU								
PROJEC	T NAME	Porta	Portal Regional Archived Data User Service 2018							
Proje	ect IDs		Projec	t Description			Project Type			
ODOT KEY	21040		ain and enhance the Portal arch		• •		Transportation			
MTIP ID	71011	Portal t analysi	ortal to gather data from new sensors and networks clean data and provide System Management Operations							
RTP ID										
Ph	iase	Year	Fund Type	Federal Amount	Minimum Local Match	Other Amount	Total Amount			
Other		2019	STP-Urban	\$200,000	\$22,891	\$0	\$222,891			
			FY 18-21 Totals	\$200,000	\$22,891	\$0	\$222,891			
		_				<u> </u>				
	_	Е	stimated Project Cost (YOE\$)	\$200,000	\$22,891	\$0	\$222,891			

Friday, March 01, 2019 Page 62 of 94

Current Approved Project list with Approved Amendments



LEAD A	AGENCY	Ride	Connection							
PROJEC	T NAME	Ride	Ride Connection-5310 E&D Transit Capital (17-19)							
Proje	ect IDs		Projec	t Description			Project Type			
ODOT KEY	21105	Vehicle	e purchase contracted service n	nobility manage	ement and prev	entative	Transit			
MTIP ID	71026									
RTP ID		1								
Ph	iase	Year	Fund Type	Federal	Minimum	Other	Total Amount			
				Amount	Local Match	Amount				
Other		2018	STBG - STATE	\$3,244,611	\$371,360	\$0	\$3,615,971			
FY 18-21 Totals			\$3,244,611	\$371,360	\$0	\$3,615,971				
		E	stimated Project Cost (YOE\$)	\$3,244,611	\$371,360	\$0	\$3,615,971			

LEAD /	AGENCY	Sherv	wood							
PROJEC	CT NAME	Ceda	Cedar Creek/Tonquin Trail: OR99W - Murdock Rd.							
Proje	ect IDs		Projec	t Description			Project Type			
ODOT KEY	18026	The tra	il will provide a major multi-m	odal travel corri	dor within She	wood	Trail			
MTIP ID	70480		ting sections of the City current ian connections.	tly separated ar	nd without adeo	quate				
RTP ID			edestrial confections.							
Pł	nase	Year	Fund Type	Federal Amount	Minimum Local Match	Other Amount	Total Amount			
Purchase rig	ght of way	2019	CMAQ-Urban	\$500,000	\$57,227	\$0	\$557,227			
Constructio	n	2020	CMAQ-Urban	\$3,243,478	\$371,231	\$0	\$3,614,709			
			FY 18-21 Totals	\$3,743,478	\$428,458	\$0	\$4,171,936			
			Prior Years' Totals	\$949,483	\$108,673	\$0	\$1,058,156			
		E	stimated Project Cost (YOE\$)	\$4,692,961	\$537,131	\$0	\$5,230,092			

LEAD /	AGENCY	SMA	RT					
PROJEC	T NAME	2012 Wilsonville/SMART Employer Program						
Proje	ect IDs		Projec	t Description			Project Type	
ODOT KEY	18117	Assist	employers in development of p	rograms that re	duce number o	f vehicle	Transportation	
MTIP ID	71031	miles tı	raveled				System	
WITH ID	71031						Management	
RTP ID							Operations	
Ph	nase	Year	Fund Type	Federal	Minimum	Other	Total Amount	
				Amount	Local Match	Amount		
Other		2018	STP-Urban	\$68,093	\$7,794	\$0	\$75,887	
FY 18-21 Totals				\$68,093	\$7,794	\$0	\$75,887	
		E	stimated Project Cost (YOE\$)	\$68,093	\$7,794	\$0	\$75,887	

Friday, March 01, 2019 Page 63 of 94

Current Approved Project list with Approved Amendments



LEAD A	AGENCY	SMA	RT						
PROJEC	T NAME	5310	5310 FY16 - Senior & Disabled						
Proje	ect IDs		Projec	t Description			Project Type		
ODOT KEY	19314	Service	es & Facility Improvements for E	Elderly & Disable	ed Customers F	Y16	Transit		
MTIP ID	70724								
RTP ID									
Ph	nase	Year	Fund Type	Federal Amount	Minimum Local Match	Other Amount	Total Amount		
Transit		2018	5310 (80/20)	\$16,006	\$4,002	\$0	\$20,008		
FY 18-21 Totals			FY 18-21 Totals	\$16,006	\$4,002	\$0	\$20,008		
		E	Estimated Project Cost (YOE\$)	\$16,006	\$4,002	\$0	\$20,008		

LEAD A	AGENCY	SMA	RT							
PROJEC	T NAME	5310	5310 FY17 - Senior & Disabled							
Proje	ect IDs		Projec	t Description			Project Type			
ODOT KEY	19315	Service	es & Facility Improvements for E	Elderly & Disable	ed Customers F	Y17	Transit			
MTIP ID	70725									
RTP ID										
Ph	nase	Year	Fund Type	Federal	Minimum	Other	Total Amount			
				Amount	Local Match	Amount				
Transit		2018	5310 (80/20)	\$16,509	\$4,127	\$0	\$20,636			
FY 18-21 Totals			\$16,509	\$4,127	\$0	\$20,636				
		Е	stimated Project Cost (YOE\$)	\$16,509	\$4,127	\$0	\$20,636			

LEAD AGENCY		SMART						
PROJECT NAME		5310 FY18 - Senior and Disabled						
Project IDs		Project Description					Project Type	
ODOT KEY	19316	Service	Services and Facility Improvements for Elderly and Disabled Customers FY18					
MTIP ID	70726							
RTP ID								
Ph	Phase		Fund Type	Federal	Minimum	Other	Total Amount	
				Amount	Local Match	Amount		
Transit		2019	5310 (80/20)	\$41,000	\$10,250	\$0	\$51,250	
			FY 18-21 Totals	\$41,000	\$10,250	\$0	\$51,250	
Estimated Project Cost (YOE\$)				\$41,000	\$10,250	\$0	\$51,250	

Friday, March 01, 2019 Page 64 of 94

Current Approved Project list with Approved Amendments



LEAD AGENCY		SMA	RT					
PROJECT NAME		5339 FY15 - Bus and Bus Facilities (Capital)						
Project IDs			Project Type					
ODOT KEY	19318	Bus an	Bus and Bus Facility Upgrades (FY15)					
MTIP ID	70728							
RTP ID								
Ph	Phase		Fund Type	Federal	Minimum	Other	Total Amount	
				Amount	Local Match	Amount		
Transit		2018	5339 FTA Alt Analysis	\$45,636	\$11,409	\$0	\$57,045	
FY 18-21 Totals				\$45,636	\$11,409	\$0	\$57,045	
Estimated Project Cost (YOE\$)				\$45,636	\$11,409	\$0	\$57,045	

LEAD AGENCY		SMA	RT					
PROJECT NAME		5339 FY16 - Bus and Bus Facilities (Capital)						
Project IDs			Project Type					
ODOT KEY	19319	Bus an	Bus and Bus Facility Upgrades (FY16)					
MTIP ID	70729							
RTP ID								
Ph	Phase		Fund Type	Federal	Minimum	Other	Total Amount	
				Amount	Local Match	Amount		
Transit		2018	5339 FTA Alt Analysis	\$43,534	\$10,884	\$0	\$54,418	
			FY 18-21 Totals	\$43,534	\$10,884	\$0	\$54,418	
Estimated Project Cost (YOE\$)				\$43,534	\$10,884	\$0	\$54,418	

LEAD AGENCY		SMART						
PROJECT NAME		5339 FY17 - Bus and Bus Facilities (Capital)						
Project IDs			Project Type					
ODOT KEY	19320	Bus an	Bus and Bus Facility Upgrades (FY17)					
MTIP ID	70730							
RTP ID								
Ph	Phase		Fund Type	Federal	Minimum	Other	Total Amount	
				Amount	Local Match	Amount		
Transit		2018	5339 FTA Alt Analysis	\$65,000	\$16,250	\$0	\$81,250	
			FY 18-21 Totals	\$65,000	\$16,250	\$0	\$81,250	
Estimated Project Cost (YOE\$)				\$65,000	\$16,250	\$0	\$81,250	

Friday, March 01, 2019 Page 65 of 94

Current Approved Project list with Approved Amendments



LEAD A	AGENCY	SMA	RT							
PROJEC	T NAME	5339 FY18 - Bus and Bus Facilities (Capital)								
Project IDs			Projec	t Description			Project Type			
ODOT KEY	19321	Bus an	d Bus Facility Upgrades (FY18)	Transit						
MTIP ID	70731									
RTP ID										
Ph	ase	Year	Fund Type	Federal Amount	Minimum Local Match	Other Amount	Total Amount			
Transit		2019	5339 FTA Alt Analysis	\$70,000	\$17,500	\$0	\$87,500			
			FY 18-21 Totals	\$70,000	\$17,500	\$0	\$87,500			
				_						
		E	stimated Project Cost (YOE\$)	\$70,000	\$17,500	\$0	\$87,500			

LEAD A	AGENCY	SMA	RT						
PROJEC	T NAME	Low or No-Emission (Low-No) Bus Program - FY17							
Project IDs			Projec	t Description			Project Type		
ODOT KEY	21260		hern Clackamas County purcha		•		Transit		
MTIP ID	71048	fixed ro	outes servicing the city of Wilso	nville (FTA FY20	17 Low-No Gra	nt Award)			
RTP ID									
Ph	iase	Year	Fund Type	Federal	Minimum	Other	Total Amount		
				Amount	Local Match	Amount			
Other		2018	5339 (c)	\$1,450,000	\$255,882	\$0	\$1,705,882		
FY 18-21 Totals			\$1,450,000	\$255,882	\$0	\$1,705,882			
		E	stimated Project Cost (YOE\$)	\$1,450,000	\$255,882	\$0	\$1,705,882		

LEAD AGENCY		SMA	RT							
PROJEC	T NAME	SMAF	SMART ADA Stop Enhancements (2019)							
Proje	Project IDs		Projec	t Description			Project Type			
ODOT KEY 20865 Bus stop enhancements						Transit				
MTIP ID	70895									
RTP ID										
Ph	iase	Year	Fund Type	Federal	Minimum	Other	Total Amount			
				Amount	Local Match	Amount				
Transit		2019	5310 (80/20)	\$45,636	\$11,409	\$0	\$57,045			
			FY 18-21 Totals	\$45,636	\$11,409	\$0	\$57,045			
	<u> </u>	E	stimated Project Cost (YOE\$)	\$45,636	\$11,409	\$0	\$57,045			

Friday, March 01, 2019 Page 66 of 94

Current Approved Project list with Approved Amendments



LEAD A	AGENCY	SMA	RT						
PROJEC	T NAME	SMAI	SMART ASSOCIATED IMPROVEMENTS & PREVENTATIVE MAINT 2016						
Proje	ect IDs		Projec	t Description			Project Type		
ODOT KEY					I Improvements	and Bus	Transit		
MTIP ID	70716	Fleet R	eplacement FY16						
RTP ID									
Ph	iase	Year	Fund Type	Federal	Minimum	Other	Total Amount		
				Amount	Local Match	Amount			
Transit		2019	5307	\$440,000	\$110,000	\$0	\$550,000		
FY 18-21 Totals				\$440,000	\$110,000	\$0	\$550,000		
		Е	Estimated Project Cost (YOE\$)	\$440,000	\$110,000	\$0	\$550,000		

LEAD A	AGENCY	SMA	RT							
PROJEC	T NAME	SMART ASSOCIATED IMPROVEMENTS & PREVENTATIVE MAINT 2017								
Proje	Project IDs		Projec	t Description			Project Type			
ODOT KEY	19306	5307 F	unds for Preventative Mainten	ance Associated	I Improvements	and Bus	Transit			
MTIP ID	70717	Fleet R	eplacement FY17							
RTP ID										
Ph	ase	Year	Fund Type	Federal	Minimum	Other	Total Amount			
				Amount	Local Match	Amount				
Transit		2018	5307	\$480,000	\$120,000	\$0	\$600,000			
FY 18-21 Totals				\$480,000	\$120,000	\$0	\$600,000			
		E	Estimated Project Cost (YOE\$)	\$480,000	\$120,000	\$0	\$600,000			

LEAD	AGENCY	SMA	DT						
PROJEC	CT NAME	SMAI	SMART ASSOCIATED IMPROVEMENTS & PREVENTATIVE MAINT 2018						
Proje	Project IDs		Projec	t Description			Project Type		
ODOT KEY	19307	5307 F	unds for Preventative Maintena	ance Associated	l Improvements	and Bus	Transit		
MTIP ID	70718	Fleet R	eplacement FY18						
RTP ID									
Ph	nase	Year	Fund Type	Federal	Minimum	Other	Total Amount		
				Amount	Local Match	Amount			
Transit		2019	5307	\$500,000	\$125,000	\$0	\$625,000		
FY 18-21			FY 18-21 Totals	\$500,000	\$125,000	\$0	\$625,000		
		E	stimated Project Cost (YOE\$)	\$500,000	\$125,000	\$0	\$625,000		

Friday, March 01, 2019 Page 67 of 94

Current Approved Project list with Approved Amendments



LEAD /	AGENCY	SMA	RT					
PROJEC	CT NAME	SMART Bus and Bus Facilities (Capital) 2019						
Proje	ect IDs		Projec	t Description			Project Type	
ODOT KEY	20869	Bus an	d Bus Facility Upgrades				Transit	
MTIP ID	70899							
RTP ID								
Ph	nase	Year	Fund Type	Federal	Minimum	Other	Total Amount	
				Amount	Local Match	Amount		
Transit		2019	5339 FTA Alt Analysis	\$70,000	\$17,500	\$0	\$87,500	
FY 18-21 To			FY 18-21 Totals	\$70,000	\$17,500	\$0	\$87,500	
		E	Estimated Project Cost (YOE\$)	\$70,000	\$17,500	\$0	\$87,500	

LEAD A	LEAD AGENCY		RT					
PROJEC	T NAME	SMART Bus and Bus Facilities (Capital) 2020						
Proje	Project IDs		Project Description					
ODOT KEY	20870	Bus an	d Bus Facility Upgrades				Transit	
MTIP ID	70900							
RTP ID								
Ph	nase	Year	Fund Type	Federal	Minimum	Other	Total Amount	
				Amount	Local Match	Amount		
Transit		2020	5339 FTA Alt Analysis	\$75,000	\$18,750	\$0	\$93,750	
FY 18-21 Totals			\$75,000	\$18,750	\$0	\$93,750		
	<u> </u>	E	Estimated Project Cost (YOE\$)	\$75,000	\$18,750	\$0	\$93,750	

LEAD /	AGENCY	SMA	RT						
PROJEC	T NAME	SMAI	SMART Bus and Bus Facilities (Capital) 2021						
Project IDs			Projec	t Description			Project Type		
ODOT KEY	20871	Bus an	d Bus Facility Upgrades		Transit				
MTIP ID	70901								
RTP ID									
Ph	iase	Year	Fund Type	Federal	Minimum	Other	Total Amount		
				Amount	Local Match	Amount			
Transit		2021	5339 FTA Alt Analysis	\$80,000	\$20,000	\$0	\$100,000		
FY 18-21 Totals			\$80,000	\$20,000	\$0	\$100,000			
		Е	Stimated Project Cost (YOE\$)	\$80,000	\$20,000	\$0	\$100,000		

Friday, March 01, 2019 Page 68 of 94

Current Approved Project list with Approved Amendments



LEAD A	AGENCY	SMA	RT							
PROJEC	T NAME	SMART Bus Purchase/PM/Amenities and Technology 2019								
Proje	ect IDs		Projec	t Description			Project Type			
ODOT KEY	20872	Mainte	enance and Bus Fleet Replacem	ent and Softwa	re		Transit			
MTIP ID	70902									
RTP ID										
Ph	iase	Year	Fund Type	Federal Amount	Minimum Local Match	Other Amount	Total Amount			
Transit		2019	5307	\$298,758	\$74,690	\$0	\$373,448			
FY 18-21 Totals				\$298,758	\$74,690	\$0	\$373,448			
		E	stimated Project Cost (YOE\$)	\$298,758	\$74,690	\$0	\$373,448			

LEAD A	AGENCY	SMA	RT					
PROJEC	T NAME	SMART Bus Purchase/PM/Amenities and Technology 2020						
Proje	Project IDs		Projec	t Description			Project Type	
ODOT KEY	ODOT KEY 20873 Maintenance and Bus Fleet Replacement and Software						Transit	
MTIP ID	70903	1						
RTP ID		1						
Ph	nase	Year	Fund Type	Federal	Minimum	Other	Total Amount	
				Amount	Local Match	Amount		
Transit		2020	5307	\$298,758	\$74,690	\$0	\$373,448	
FY 18-21 T			FY 18-21 Totals	\$298,758	\$74,690	\$0	\$373,448	
				•			·	
		E	Estimated Project Cost (YOE\$)	\$298,758	\$74,690	\$0	\$373,448	

LEAD /	LEAD AGENCY		RT							
PROJEC	T NAME	SMAF	SMART Bus Purchase/PM/Amenities and Technology 2021							
Proje	ect IDs		Projec	t Description			Project Type			
ODOT KEY 20874 Maintenance and Bus Fleet Replacement and Software					re		Transit			
MTIP ID	70904									
RTP ID										
Ph	iase	Year	Fund Type	Federal	Minimum	Other	Total Amount			
				Amount	Local Match	Amount				
Transit		2021	5307	\$298,758	\$74,690	\$0	\$373,448			
			FY 18-21 Totals	\$298,758	\$74,690	\$0	\$373,448			
	·	E	stimated Project Cost (YOE\$)	\$298,758	\$74,690	\$0	\$373,448			

Friday, March 01, 2019 Page 69 of 94

Current Approved Project list with Approved Amendments



LEAD A	AGENCY	SMA	RT						
PROJEC	TNAME	SMAI	SMART EMPLOYER OUTREACH PROGRAM 2013						
Proje	ect IDs		Projec	t Description			Project Type		
ODOT KEY	18119	TRAVE	L OPTIONS INCLUDING VANPOO	DLING RIDING T	RANSIT BICYCLI	NG WALKING	Transportation		
MTIP ID	70222	& TELE	COMMUTING				System Management		
RTP ID							Operations		
Ph	ase	Year	Fund Type	Federal	Minimum	Other	Total Amount		
				Amount	Local Match	Amount			
Transit		2019	STP-Urban	\$70,887	\$8,113	\$0	\$79,000		
FY 18-21 Totals				\$70,887	\$8,113	\$0	\$79,000		
	<u> </u>	_							
Estimated Project Cost (Y			stimated Project Cost (YOE\$)	\$70,887	\$8,113	\$0	\$79,000		

LEAD A	AGENCY	SMA	RT					
PROJEC	TNAME	SMART Mobility Management (2019)						
Proje	Project IDs		Projec	t Description			Project Type	
ODOT KEY	20863	RideW	ise Travel Trainer				Transit	
MTIP ID	70893	1						
RTP ID								
Ph	ase	Year	Fund Type	Federal Amount	Minimum Local Match	Other Amount	Total Amount	
Transit		2019	5310 (80/20)	\$31,686	\$7,922	\$0	\$39,608	
FY 18-21 Totals			FY 18-21 Totals	\$31,686	\$7,922	\$0	\$39,608	
		Е	stimated Project Cost (YOE\$)	\$31,686	\$7,922	\$0	\$39,608	

LEAD AGENCY		SMA	RT						
PROJEC	T NAME	SMAF	SMART Mobility Management (2020)						
Proje	Project IDs		Projec	t Description			Project Type		
ODOT KEY 20864 RideWise Travel Trainer						Transit			
MTIP ID	70894								
RTP ID									
Ph	iase	Year	Fund Type	Federal	Minimum	Other	Total Amount		
				Amount	Local Match	Amount			
Transit		2020	5310 (80/20)	\$31,686	\$7,922	\$0	\$39,608		
FY 18-21			FY 18-21 Totals	\$31,686	\$7,922	\$0	\$39,608		
	<u> </u>	-				<u> </u>			
	<u> </u>	E	stimated Project Cost (YOE\$)	\$31,686	\$7,922	\$0	\$39,608		

Friday, March 01, 2019 Page 70 of 94

Current Approved Project list with Approved Amendments



LEAD A	AGENCY	SMA	RT						
PROJEC	T NAME	SMAI	SMART Regional Travel Options Program (2017)						
Proje	ect IDs		Projec	t Description			Project Type		
ODOT KEY	21123	The Re	gional Travel Options (RTO) pro	gram impleme	nts		Regional travel		
MTIP ID	71022						options		
RTP ID									
Ph	ase	Year	Fund Type	Federal Amount	Minimum Local Match	Other Amount	Total Amount		
Other		2018	STP-Urban	\$78,938	\$9,035	\$0	\$87,973		
FY 18-21 Totals			\$78,938	\$9,035	\$0	\$87,973			
		E	stimated Project Cost (YOE\$)	\$78,938	\$9,035	\$0	\$87,973		

LEAD A	AGENCY	SMA	RT						
PROJEC	TNAME	SMAI	SMART Regional Travel Options Program (FY 2018)						
Proje	ect IDs		Projec	t Description			Project Type		
ODOT KEY	21343	They F	Y 2018 RTO allocation to SMAR	T from Key 1929	92 will impleme	nt strategies	Regional travel		
MTIP ID	71058	to help	diversify trip choices reduce po	ollution and imp	prove mobility		options		
RTP ID		1							
Ph	ase	Year	Fund Type	Federal	Minimum	Other	Total Amount		
				Amount	Local Match	Amount			
Other		2019	STP-Urban	\$81,306	\$9,306	\$0	\$90,612		
FY 18-21 Totals			\$81,306	\$9,306	\$0	\$90,612			
		E	stimated Project Cost (YOE\$)	\$81,306	\$9,306	\$0	\$90,612		

LEAD A	AGENCY	SMAF	RT						
PROJEC	T NAME	SMAR	SMART Senior and Disabled Program (2019)						
Proje	ect IDs		Projec	t Description			Project Type		
ODOT KEY	20866	Service	s and Facility Improvements fo	r Elderly and Di	sabled Custome	ers	Transit		
MTIP ID	70896								
RTP ID									
Ph	ase	Year	Fund Type	Federal Amount	Minimum Local Match	Other Amount	Total Amount		
Transit		2019	5310 (80/20)	\$41,000	\$10,250	\$0	\$51,250		
FY 18-21 Totals				\$41,000	\$10,250	\$0	\$51,250		
		E:	stimated Project Cost (YOE\$)	\$41,000	\$10,250	\$0	\$51,250		

Friday, March 01, 2019 Page 71 of 94

Current Approved Project list with Approved Amendments



LEAD A	AGENCY	SMA	RT						
PROJEC	T NAME	SMAI	SMART Senior and Disabled Program (2020)						
Proje	ect IDs		Projec	t Description			Project Type		
ODOT KEY	20867	Service	es and Facility Improvements fo	r Elderly and Di	sabled Custome	ers	Transit		
MTIP ID	70897								
RTP ID									
Ph	ase	Year	Fund Type	Federal	Minimum	Other	Total Amount		
				Amount	Local Match	Amount			
Transit		2020	5310 (80/20)	\$41,000	\$10,250	\$0	\$51,250		
FY 18-21 Totals			\$41,000	\$10,250	\$0	\$51,250			
		E	Estimated Project Cost (YOE\$)	\$41,000	\$10,250	\$0	\$51,250		

LEAD /	AGENCY	SMA	RT					
PROJEC	CT NAME	SMART Senior and Disabled Program (2021)						
Proje	Project IDs		Projec	t Description			Project Type	
ODOT KEY	20868	Service	es and Facility Improvements fo	r Elderly and Di	sabled Custome	ers	Transit	
MTIP ID	70898	1						
RTP ID		1						
Ph	nase	Year	Fund Type	Federal	Minimum	Other	Total Amount	
				Amount	Local Match	Amount		
Transit		2021	5310 (80/20)	\$41,000	\$10,250	\$0	\$51,250	
FY 18-21 Totals			\$41,000	\$10,250	\$0	\$51,250		
		Е	stimated Project Cost (YOE\$)	\$41,000	\$10,250	\$0	\$51,250	

LEAD /	AGENCY	Tigar	d						
PROJEC	CT NAME	Durha	Durham Rd/Upper Boones Ferry Rd. OR99W - I-5						
Proje	ect IDs		Projec	t Description			Project Type		
ODOT KEY	18311	Design	upgrades to signal hardware a	nd communicat	ion. Add adapt	ive signal	Transportation		
MTIP ID	70647	timing	and detection				System		
IVIIII ID	70047						Management		
RTP ID							Operations		
Ph	nase	Year	Fund Type	Federal	Minimum	Other	Total Amount		
				Amount	Local Match	Amount			
Constructio	n	2019	OTHER	\$0	\$0	\$123,641	\$123,641		
Constructio	n	2019	STP-Urban	\$445,790	\$51,023	\$0	\$496,813		
			FY 18-21 Totals	\$445,790	\$51,023	\$123,641	\$620,454		
		_	Prior Years' Totals	\$554,209	\$63,432	\$0	\$617,641		
		E	stimated Project Cost (YOE\$)	\$999,999	\$114,455	\$123,641	\$1,238,095		

Friday, March 01, 2019 Page 72 of 94

Current Approved Project list with Approved Amendments



LEAD AGENCY		Tigar	d						
PROJEC	T NAME	Fanne	Fanno Crk Trail: Woodard Pk to Bonita Rd/85th Ave - Tualatin BR						
Proje	ect IDs		Projec	t Description			Project Type		
ODOT KEY	19327	This pr	oject will construct four section	Roadway and					
MTIP ID	70690	Park to	Bonita Road and 85th Avenue	to Tualatin Rive	r Bridge in Tiga	rd.	bridge		
RTP ID	10766								
Pł	nase	Year	Fund Type	Federal	Minimum	Other	Total Amount		
				Amount	Local Match	Amount			
Purchase rig	ght of way	2019	CMAQ - URBAN	\$250,000	\$28,614	\$0	\$278,614		
Constructio	n	2019	CMAQ-Urban	\$3,000,000	\$343,363	\$0	\$3,343,363		
			FY 18-21 Totals	\$3,250,000	\$371,977	\$0	\$3,621,977		
			Prior Years' Totals	\$1,151,424	\$131,786	\$0	\$1,283,210		
		Е	stimated Project Cost (YOE\$)	\$4,401,424	\$503,763	\$0	\$4,905,187		

LEAD A	AGENCY	Tigar	d					
PROJEC	CT NAME	Main St Ph2: Rail Corridor-Scoffins						
Proje	ect IDs		Projec	t Description			Project Type	
ODOT KEY	17757	Green	street retrofit pedestrian amen	ities street light	ts		Pedestrian	
MTIP ID	70594							
RTP ID								
Ph	nase	Year	Fund Type	Federal	Minimum	Other	Total Amount	
				Amount	Local Match	Amount		
Purchase rig	ght of way	2019	Local (Tigard)	\$0	\$0	\$167,168	\$167,168	
Preliminary	engineering	2019	Local (Tigard)	\$0	\$0	\$445,782	\$445,782	
Constructio	n	2019	Local (Tigard)	\$1,612,050	\$0	\$0	\$1,612,050	
FY 18-21 Tota		FY 18-21 Totals	\$1,612,050	\$0	\$612,950	\$2,225,000		
Est			stimated Project Cost (YOE\$)	\$1,612,050	\$0	\$612,950	\$2,225,000	

LEAD A	AGENCY	Tigar	⁻ d						
PROJEC	CT NAME	NORT	NORTH DAKOTA STREET: FANNO CREEK BRIDGE						
Proje	ect IDs		Projec	t Description			Project Type		
ODOT KEY	20488		ruct a new single span bridge or	_			Roadway and		
MTIP ID	70979	grade li	ine to improve site distance app	proaching the ra	ailroad crossing	•	bridge		
RTP ID									
Ph	nase	Year	Fund Type	Federal	Minimum	Other	Total Amount		
				Amount	Local Match	Amount			
Preliminary	engineering	2019	ACP0 - Advance CN	\$958,316	\$109,684	\$0	\$1,068,000		
Purchase rig	ght of way	2020	NHPP (Z001)	\$50,505	\$5,781	\$0	\$56,286		
Purchase rig	ght of way	2020	ACP0 - Advance CN	\$335,334	\$38,380	\$0	\$373,714		
Constructio	n	2021	OTHER - LOCAL	\$0	\$0	\$907,940	\$907,940		
Constructio	n	2021	NHPP (Z001)	\$2,170,524	\$248,426	\$0	\$2,418,950		
FY 18-21 Totals			\$3,514,679	\$402,271	\$907,940	\$4,824,890			
		Е	Estimated Project Cost (YOE\$)	\$3,514,679	\$402,271	\$907,940	\$4,824,890		

Friday, March 01, 2019 Page 73 of 94

Current Approved Project list with Approved Amendments



LEAD /	AGENCY	Tigar	d						
PROJEC	CT NAME	SW W	SW Wall St Extension to SW Tech Center Dr (Hunziker)						
Proje	ect IDs		Projec	t Description			Project Type		
ODOT KEY	20811	-	roject will connect Tigards Tech	Center Drive to	SW Wall Stree	t with more	Roads and Bridges		
MTIP ID	70888	than 35	500 feet of new public road.						
RTP ID									
Ph	nase	Year	Fund Type	Federal	Minimum	Other	Total Amount		
				Amount	Local Match	Amount			
Preliminary	engineering	2019	TriMet - General Funds	\$0	\$0	\$244,506	\$244,506		
Preliminary	engineering	2019	Local (Tigard)	\$0	\$0	\$27,985	\$27,985		
Constructio	n	2021	Local (Tigard)	\$0	\$0	\$421,424	\$421,424		
Constructio	n	2021	TriMet - General Funds	\$0	\$0	\$1,486,010	\$1,486,010		
FY 18-21 Totals				\$0	\$0	\$2,179,925	\$2,179,925		
Prior Years' Totals			Prior Years' Totals	\$0	\$0	\$144,984	\$144,984		
		E	stimated Project Cost (YOE\$)	\$0	\$0	\$2,324,909	\$2,324,909		

LEAD /	AGENCY	TriM	et						
PROJEC	CT NAME	2018	2018 Regional High Capacity Transit Bond Payment						
Proje	ect IDs		Projec	ct Description			Project Type		
ODOT KEY	19353	Fundin	ng for the regions long term cor	nmitment to pa	y for developm	ent of the	Transit		
MTIP ID	70797	high ca	pacity transit (HCT) system.						
RTP ID									
Ph	nase	Year	Fund Type	Federal Amount	Minimum Local Match	Other Amount	Total Amount		
Other		2018	STP-Urban	\$5,000,000	\$572,272	\$0	\$5,572,272		
Other		2018	CMAQ - URBAN	\$11,000,000	\$1,258,999	\$0	\$12,258,999		
			FY 18-21 Totals	\$16,000,000	\$1,831,271	\$0	\$17,831,271		
	-	E	stimated Project Cost (YOE\$)	\$16,000,000	\$1,831,271	\$0	\$17,831,271		

LEAD A	LEAD AGENCY		et						
PROJEC	T NAME	2019	2019 Regional High Capacity Transit Bond Payment						
Proje	ect IDs		Projec	ct Description			Project Type		
ODOT KEY 20830 HCT bond payment for 2019. Amour				combines iden	tified bond pay	ments from	Transit		
MTIP ID	70917		ion 08-3942 and 10-4185 17-4 380,000 for 2019.	800 17-4848 wh	nich provide the	federal total			
RTP ID			ψ±0,550,600 io. ±513.						
Ph	nase	Year	Fund Type	Federal	Minimum	Other	Total Amount		
				Amount	Local Match	Amount			
Transit		2019	CMAQ - URBAN	\$11,000,000	\$1,258,999	\$0	\$12,258,999		
Transit		2019	STBG-URBAN	\$9,380,000	\$1,073,583	\$0	\$10,453,583		
FY 18-21 Totals				\$20,380,000	\$2,332,582	\$0	\$22,712,582		
		E	stimated Project Cost (YOE\$)	\$20,380,000	\$2,332,582	\$0	\$22,712,582		

Friday, March 01, 2019 Page 74 of 94

Current Approved Project list with Approved Amendments



LEAD /	AGENCY	TriM	et						
PROJEC	T NAME	2020	2020 Regional High Capacity Transit Bond Payment						
Proje	ect IDs		Projec	ct Description			Project Type		
ODOT KEY	20832		g to meet the existing commit	• •		Transit			
MTIP ID	70919		regional contribution to the P d-Lake Oswego Transit Project			•			
RTP ID			,						
Ph	iase	Year	Fund Type	Federal	Minimum	Other	Total Amount		
				Amount	Local Match	Amount			
Transit		2020	CMAQ - URBAN	\$11,000,000	\$1,258,999	\$0	\$12,258,999		
Transit		2020	STBG-URBAN	\$10,390,000	\$1,189,182	\$0	\$11,579,182		
			FY 18-21 Totals	\$21,390,000	\$2,448,181	\$0	\$23,838,181		
	-	E	stimated Project Cost (YOE\$)	\$21,390,000	\$2,448,181	\$0	\$23,838,181		

LEAD /	AGENCY	TriMe	et						
PROJEC	CT NAME	2021	2021 Regional High Capacity Transit Bond Payment						
Proje	ect IDs		Projec	ct Description			Project Type		
ODOT KEY	ODOT KEY 20834 HCT bond payment for 2020. Amour			combines iden	tified bond pay	ments from	Transit		
MTIP ID	70921		ion 08-3942 and 10-4185 17-4 90000 for 2021.	800 17-4848 wh	ich provide the	federal total			
RTP ID			1 721330000 101 2021.						
Ph	nase	Year	Fund Type	Federal Amount	Minimum Local Match	Other Amount	Total Amount		
Transit		2021	CMAQ - URBAN	\$11,000,000	\$1,258,999	\$0	\$12,258,999		
Transit		2021	STBG-URBAN	\$10,390,000	\$1,189,182	\$0	\$11,579,182		
FY 18-21 Totals				\$21,390,000	\$2,448,181	\$0	\$23,838,181		
	<u> </u>					_			
		E	stimated Project Cost (YOE\$)	\$21,390,000	\$2,448,181	\$0	\$23,838,181		

LEAD A	AGENCY	TriM	et						
PROJEC	T NAME	Bus and Rail Preventive Maintenance (RFFA-2018)							
Proje	ect IDs		Projec	t Description			Project Type		
ODOT KEY	20839	-	Maintenance For Bus and Rail	(Regional Flexib	ole Fund Allocat	ion Fund	Transit		
MTIP ID	70937	Exchan	ge)						
RTP ID									
Ph	iase	Year	Fund Type	Federal	Minimum	Other	Total Amount		
				Amount	Local Match	Amount			
Transit		2018	STBG-URBAN	\$2,354,155	\$269,444	\$0	\$2,623,599		
FY 18-21 Totals				\$2,354,155	\$269,444	\$0	\$2,623,599		
		Е	stimated Project Cost (YOE\$)	\$2,354,155	\$269,444	\$0	\$2,623,599		

Friday, March 01, 2019 Page 75 of 94

Current Approved Project list with Approved Amendments



LEAD A	AGENCY	TriM	et							
PROJEC	T NAME	Bus a	Bus and Rail Preventive Maintenance (RFFA-2019)							
Proje	ect IDs		Projec	t Description			Project Type			
ODOT KEY	20840	•	Maintenance For Bus and Rail	(Regional Flexib	ole Fund Allocat	ion Fund	Transit			
MTIP ID	70926	Exchan	ge)							
RTP ID										
Ph	ase	Year	Fund Type	Federal	Minimum	Other	Total Amount			
				Amount	Local Match	Amount				
Transit		2019	STBG-URBAN	\$1,596,466	\$182,723	\$0	\$1,779,189			
			FY 18-21 Totals	\$1,596,466	\$182,723	\$0	\$1,779,189			
				-						
		E	Estimated Project Cost (YOE\$)	\$1,596,466	\$182,723	\$0	\$1,779,189			

LEAD A	AGENCY	TriM	et							
PROJEC	T NAME	Bus a	Bus and Rail Preventive Maintenance (RFFA-2020)							
Proje	ect IDs		Projec	t Description			Project Type			
ODOT KEY	20841	Capita	l Maintenance For Bus and Rail	(Regional Flexib	ole Fund Allocat	ion Fund	Transit			
MTIP ID	70927	Exchan	ge)							
RTP ID										
Ph	iase	Year	Fund Type	Federal	Minimum	Other	Total Amount			
				Amount	Local Match	Amount				
Transit		2020	STBG-URBAN	\$4,402,657	\$503,904	\$0	\$4,906,561			
FY 18-21 Totals				\$4,402,657	\$503,904	\$0	\$4,906,561			
		Е	Estimated Project Cost (YOE\$)	\$4,402,657	\$503,904	\$0	\$4,906,561			

LEAD /	AGENCY	TriM	et							
PROJEC	T NAME	Bus a	Bus and Rail Preventive Maintenance (RFFA-2021)							
Proje	ect IDs		Projec	t Description			Project Type			
ODOT KEY	20842	Capita	Maintenance For Bus and Rail	ole Fund Allocat	ion Fund	Transit				
MTIP ID	70928	Exchan	ange)							
RTP ID										
Ph	nase	Year	Fund Type	Federal	Minimum	Other	Total Amount			
				Amount	Local Match	Amount				
Transit		2021	STBG-URBAN	\$2,506,749	\$286,909	\$0	\$2,793,658			
FY 18-21 Totals				\$2,506,749	\$286,909	\$0	\$2,793,658			
		E	stimated Project Cost (YOE\$)	\$2,506,749	\$286,909	\$0	\$2,793,658			

Friday, March 01, 2019 Page 76 of 94

Current Approved Project list with Approved Amendments



LEAD A	AGENCY	TriM	et							
PROJEC	T NAME	Bus P	Bus Purchase (5339 Funds)							
Proje	ect IDs		Projec	t Description			Project Type			
ODOT KEY	21241		7 bus purchases - carryover from	Transit						
MTIP ID	70733	MITIPIR	nto the 2018 MTIP in FY 2018							
RTP ID										
Ph	iase	Year	Fund Type	Federal	Minimum	Other	Total Amount			
				Amount	Local Match	Amount				
Transit		2018	5309c Bus	\$2,767,887	\$691,972	\$0	\$3,459,859			
FY 18-21 Totals				\$2,767,887	\$691,972	\$0	\$3,459,859			
							`			
Estimated Project Cos			Estimated Project Cost (YOE\$)	\$2,767,887	\$691,972	\$0	\$3,459,859			

LEAD A	AGENCY	TriM	et							
PROJEC	T NAME	Comr	Community Job Connector Shuttle 2018							
Proje	ect IDs		Projec	t Description			Project Type			
ODOT KEY	19712		nent a new job connector shutt							
MTIP ID	70857	low and District	d middle wage workers transit r	needs within the	e North Hillsbor	o Industrial				
RTP ID										
Ph	nase	Year	Fund Type	Federal	Minimum	Other	Total Amount			
				Amount	Local Match	Amount				
Transit		2019	5307 (50/50)	\$620,000	\$620,000	\$0	\$1,240,000			
			FY 18-21 Totals	\$620,000	\$620,000	\$0	\$1,240,000			
	<u> </u>	_								
	<u> </u>	E	Estimated Project Cost (YOE\$) \$620,000 \$620,000 \$0			\$1,240,000				

LEAD AGENCY		TriM	et							
PROJEC	T NAME	Divisi	on Transit Project (2019)							
Proje	ect IDs		Projec	t Description			Project Type			
ODOT KEY	20844	_	capacity transit on Division fron	n Portland Cent	ral Business Dis	trict to	Transit			
MTIP ID	70930	Gresha	m Town Center.							
RTP ID										
Ph	iase	Year	Fund Type	Federal	Minimum	Other	Total Amount			
				Amount	Local Match	Amount				
Transit		2019	5309 Small Starts	\$7,718,985	\$5,145,990	\$0	\$12,864,975			
			FY 18-21 Totals	\$7,718,985	\$5,145,990	\$0	\$12,864,975			
		Е	stimated Project Cost (YOE\$)	\$7,718,985	\$5,145,990	\$0	\$12,864,975			

Friday, March 01, 2019 Page 77 of 94

Current Approved Project list with Approved Amendments



LEAD A	AGENCY	TriM	TriMet						
PROJEC	T NAME	Divisi	Division Transit Project (2020)						
Proje	ect IDs		Projec	ct Description			Project Type		
ODOT KEY	20845	_	capacity transit on Division from	n Portland Cent	ral Business Dis	trict to	Transit		
MTIP ID	70931	Gresha	m Town Center.						
RTP ID									
Ph	ase	Year	Fund Type	Federal Amount	Minimum Local Match	Other Amount	Total Amount		
Transit		2020	5309 Small Starts	\$56,005,914	\$37,337,276	\$0	\$93,343,190		
			FY 18-21 Totals	\$56,005,914	\$37,337,276	\$0	\$93,343,190		
Estimated Project Cost (YOE\$)				\$56,005,914	\$37,337,276	\$0	\$93,343,190		

LEAD A	AGENCY	TriM	et						
PROJEC	T NAME	Divisi	Division Transit Project (2021)						
Proje	ect IDs		Projec	ct Description			Project Type		
ODOT KEY	20846	Hight o	capacity transit on Division fron	n Portland Cent	ral Business Dis	trict to	Transit		
MTIP ID	70932	Gresha	m Town Center.						
RTP ID									
Ph	iase	Year	Fund Type	Federal Amount	Minimum Local Match	Other Amount	Total Amount		
Transit		2021	5309 Small Starts	\$34,688,806	\$23,125,871	\$0	\$57,814,677		
			FY 18-21 Totals	\$34,688,806	\$23,125,871	\$0	\$57,814,677		
Estimated Project Cost (YOE\$)				\$34,688,806	\$23,125,871	\$0	\$57,814,677		

LEAD /	AGENCY	TriM	TriMet						
PROJEC	T NAME	FY 20	FY 2017 Bus and Rail Preventive Maintenance (5307)						
Proje	ect IDs		Projec	ct Description			Project Type		
ODOT KEY	21244	Capita	l Maintenance For Bus And Rail	(un-obligated o	carryover from I	Key 19333	Transit		
MTIP ID	71039	from F	Y 2017 and the 2015 MTIP into	the 2018 MTIP	in FY 2018				
RTP ID									
Ph	iase	Year	Fund Type	Federal	Minimum	Other	Total Amount		
				Amount	Local Match	Amount			
Transit		2018	5307	\$16,732,279	\$4,183,070	\$0	\$20,915,349		
FY 18-21 Totals				\$16,732,279	\$4,183,070	\$0	\$20,915,349		
Estimated Project Cost (YOE\$)				\$16,732,279	\$4,183,070	\$0	\$20,915,349		

Friday, March 01, 2019 Page 78 of 94

Current Approved Project list with Approved Amendments



LEAD A	AGENCY	TriM	et							
PROJEC	T NAME	FY16	FY16 Bus & Rail Preventive Maintenance							
Proje	ect IDs		Projec	t Description			Project Type			
ODOT KEY	21250	5337 f	unds for capital Maintenance fo	or Bus and Rail (from Key 1933	9)	Transit			
MTIP ID	70741									
RTP ID										
Ph	nase	Year	Fund Type	Federal Amount	Minimum Local Match	Other Amount	Total Amount			
Transit		2018	5337	\$653	\$163	\$0	\$816			
			FY 18-21 Totals	\$653	\$163	\$0	\$816			
		E	Estimated Project Cost (YOE\$)	\$653	\$163	\$0	\$816			

LEAD A	LEAD AGENCY		et					
PROJEC	T NAME	FY16 Bus & Rail Preventive Maintenance (5307)						
Proje	ect IDs		Projec	t Description			Project Type	
ODOT KEY	21249	Carry-	over of Capital Maintenance for	Bus and Rail fr	om Key 19932		Transit	
MTIP ID	70735							
RTP ID								
Ph	iase	Year	Fund Type	Federal	Minimum	Other	Total Amount	
				Amount	Local Match	Amount		
Transit		2018	5307	\$32,189	\$8,047	\$0	\$40,236	
FY 18-21 Totals				\$32,189	\$8,047	\$0	\$40,236	
	<u> </u>	E	Estimated Project Cost (YOE\$)	\$32,189	\$8,047	\$0	\$40,236	

LEAD AGENCY		TriM	et							
PROJEC	T NAME	FY17	FY17 Bus and Rail Preventive Maintenance							
Proje	ect IDs		Projec	ct Description			Project Type			
ODOT KEY	21245		l Maintenance For Bus And Rail	. •	•	Key 19340	Transit			
MTIP ID	71040	from F	/ 2017 and the 2015 MTIP into	the 2018 MTIP i	in FY 2018					
RTP ID										
Ph	iase	Year	Fund Type	Federal	Minimum	Other	Total Amount			
				Amount	Local Match	Amount				
Transit		2018	5337	\$10,115,923	\$2,528,981	\$0	\$12,644,904			
			FY 18-21 Totals	\$10,115,923	\$2,528,981	\$0	\$12,644,904			
	<u> </u>	Е	stimated Project Cost (YOE\$)	\$10,115,923	\$2,528,981	\$0	\$12,644,904			

Friday, March 01, 2019 Page 79 of 94

Current Approved Project list with Approved Amendments



LEAD AGENCY		TriM	et						
PROJEC	T NAME	FY18	FY18 Bus & Rail Preventive Maint (5307)						
Proje	ect IDs		Projec	t Description			Project Type		
ODOT KEY	19334	Capita	l Maintenance For Bus And Rail				Transit		
MTIP ID	70737								
RTP ID									
Ph	ase	Year	Fund Type	Federal Amount	Minimum Local Match	Other Amount	Total Amount		
Transit		2019	5307 (FF91 - 80/20)	\$40,112,919	\$10,028,230	\$0	\$50,141,149		
			FY 18-21 Totals	\$40,112,919	\$10,028,230	\$0	\$50,141,149		
Estimated Project Cost (YOE\$)				\$40,112,919	\$10,028,230	\$0	\$50,141,149		

LEAD A	AGENCY	TriM	et					
PROJEC	T NAME	FY18 TriMet Prevent Maint (Tod Fund Exchange)						
Proje	ect IDs		Projec	t Description			Project Type	
ODOT KEY	21126	Enable	s the annual Transit Oriented D	evelopment (To	OD) fund excha	nge to occur	Transit	
MTIP ID	71020							
RTP ID								
Ph	nase	Year	Fund Type	Federal	Minimum	Other	Total Amount	
				Amount	Local Match	Amount		
Other		2019	STP-Urban	\$3,105,713	\$355,463	\$0	\$3,461,176	
FY 18-21 Totals				\$3,105,713	\$355,463	\$0	\$3,461,176	
						•	·	
	<u> </u>	E	stimated Project Cost (YOE\$)	\$3,105,713	\$355,463	\$0	\$3,461,176	

LEAD AGENCY		TriM	et							
PROJEC	T NAME	Low -	Low - No Emission Bus Program (FFY18 Award)							
Proje	ect IDs		Projec	t Description			Project Type			
ODOT KEY	20847	FFY 20	18 award to purchase battery e	lectric buses an	nd charging equ	ipment	Transit			
MTIP ID	70933									
RTP ID										
Ph	iase	Year	Fund Type	Federal	Minimum	Other	Total Amount			
				Amount	Local Match	Amount				
Transit		2019	5339 FTA Alternative 85%	\$2,290,000	\$404,118	\$2,437,432	\$5,131,550			
			FY 18-21 Totals	\$2,290,000	\$404,118	\$2,437,432	\$5,131,550			
	<u> </u>	E	stimated Project Cost (YOE\$)	\$2,290,000	\$404,118	\$2,437,432	\$5,131,550			

Friday, March 01, 2019 Page 80 of 94

Current Approved Project list with Approved Amendments



LEAD A	AGENCY	TriM	et							
PROJEC	T NAME	Low -	Low - No Zero Emission Bus Project (2020)							
Proje	ect IDs		Projec	t Description			Project Type			
ODOT KEY	20848	-	procurement and deployment o	•			Transit			
MTIP ID	70934		g infrastructure to be deployed ermined.	l from Merio ga	rage on a West	side route to				
RTP ID										
Ph	nase	Year	Fund Type	Federal Amount	Minimum Local Match	Other Amount	Total Amount			
Transit		2020	5339 (Low No 53.12%)	\$50,000	\$56,655	\$0	\$106,655			
			FY 18-21 Totals	\$50,000	\$56,655	\$0	\$106,655			
		E	stimated Project Cost (YOE\$)	\$50,000	\$56,655	\$0	\$106,655			

LEAD A	LEAD AGENCY		et						
PROJEC	T NAME	MAX	MAX Redline Extension to Gateway Double Track Project						
Proje	ect IDs		Projec	t Description			Project Type		
ODOT KEY	20849	Constru	ucting pocket track at Fair Com	Transit					
MTIP ID	70935		ed with new track work and a i and Airport MAX station to imp		•				
RTP ID		funds fo	or project development.		_				
Ph	ase	Year	Fund Type	Federal	Minimum	Other	Total Amount		
				Amount	Local Match	Amount			
Transit		2021	5309 (50/50)	\$5,000,000	\$5,000,000	\$0	\$10,000,000		
			FY 18-21 Totals	\$5,000,000	\$5,000,000	\$0	\$10,000,000		
		Е	stimated Project Cost (YOE\$)	\$5,000,000	\$5,000,000	\$0	\$10,000,000		

LEAD A	AGENCY	TriM	et							
PROJEC	T NAME	Open	Open Trip Planner							
Proje	ect IDs		Projec	t Description			Project Type			
ODOT KEY	20850		current Open Trip Planner (O1	•			Transit			
MTIP ID	70936	-	orate first/last mile connections ts connections to transit by bike	-	and bike share.	Already OTP				
RTP ID			species connections to trainer by which							
Ph	nase	Year	Fund Type	Federal	Minimum	Other	Total Amount			
				Amount	Local Match	Amount				
Transit		2019	5312 (80%)	\$10,000	\$2,500	\$2,279	\$14,779			
			FY 18-21 Totals	\$10,000	\$2,500	\$2,279	\$14,779			
		E	stimated Project Cost (YOE\$)	\$10,000	\$2,500	\$2,279	\$14,779			

Friday, March 01, 2019 Page 81 of 94

Current Approved Project list with Approved Amendments



LEAD /	AGENCY	TriM	et						
PROJEC	CT NAME	OR99	OR99W: SW Lane St (Portland) - SW Naeve St (Tigard)						
Proje	ect IDs		Projec	t Description			Project Type		
ODOT KEY	18838	Sidewa	ılk infill enhanced pedestrian cr	ossings bus she	lters and pads	bike and	Active		
MTIP ID	70779	pedesti	rian facilities retaining walls and	d drainage impr	ovements		Transportation		
RTP ID		1							
Ph	nase	Year	Fund Type	Federal	Minimum	Other	Total Amount		
				Amount	Local Match	Amount			
Purchase rig	ght of way	2018	State STP (M240)	\$131,903	\$15,097	\$0	\$147,000		
Constructio	n	2019	ACP0 - Advance CN	\$2,226,763	\$254,863	\$0	\$2,481,626		
			FY 18-21 Totals	\$2,358,666	\$269,960	\$0	\$2,628,626		
			Prior Years' Totals	\$876,100	\$100,274	\$0	\$976,374		
	-	E	stimated Project Cost (YOE\$)	\$3,234,766	\$370,234	\$0	\$3,605,000		

LEAD A	AGENCY	TriM	et						
PROJEC	T NAME	Portla	Portland to Milwaukie Light Rail (2018)						
Proje	ect IDs		Proje	ct Description			Project Type		
ODOT KEY	19350	This pr	oject extends light rail from PS	SU in downtown	Portland to Mil	waukie and	Transit		
MTIP ID	70752		Clackamas County. It includes a ar buses bicycles and pedestria		idge carrying lig	ht rail			
RTP ID									
Ph	ase	Year	Fund Type	Federal	Minimum	Other	Total Amount		
				Amount	Local Match	Amount			
Transit		2018	5309 (50/50)	\$100,000,000	100,000,000	\$0	\$200,000,000		
FY 18-21 Totals				\$100,000,000	100,000,000	\$0	\$200,000,000		
		<u> </u>							
Estimated Project Cost				\$100,000,000	100,000,000	\$0	\$200,000,000		

LEAD A	AGENCY	TriMe	et								
PROJEC	CT NAME	Portla	Portland to Milwaukie Light Rail (2019)								
Proje	ect IDs		Projec	ct Description			Project Type				
ODOT KEY	20843		oject extends light rail from PS				Transit				
MTIP ID	70929		lackamas County. It includes a eetcar/buses/bicycles and pede		idge carrying lig	ght					
RTP ID		7	, , , ,								
Ph	nase	Year	Fund Type	Federal	Minimum	Other	Total Amount				
				Amount	Local Match	Amount					
Transit		2019	5309 New Starts	\$65,664,144	\$43,776,096	\$0	\$109,440,240				
Transit		2019	OTHER - LOCAL	\$0	\$0	\$8,075,609	\$8,075,609				
FY 18-21 Totals				\$65,664,144	\$43,776,096	\$8,075,609	\$117,515,849				
	<u> </u>	·									
	·	E	stimated Project Cost (YOE\$)	\$65,664,144	\$43,776,096	\$8,075,609	\$117,515,849				

Friday, March 01, 2019 Page 82 of 94

Current Approved Project list with Approved Amendments



LEAD A	AGENCY	TriM	et							
PROJEC	T NAME	TriMet Bus and Rail Preventive Maintenance (2018)								
Proje	ect IDs		Projec	t Description			Project Type			
ODOT KEY	19341	Capita	l Maintenance For Bus and Rail				Transit			
MTIP ID	70743									
RTP ID										
Ph	ase	Year	Fund Type	Federal	Minimum	Other	Total Amount			
				Amount	Local Match	Amount				
Transit		2019	5337	\$25,887,564	\$6,471,891	\$29,200,000	\$61,559,455			
	FY 18-21 Totals			\$25,887,564	\$6,471,891	\$29,200,000	\$61,559,455			
		E	stimated Project Cost (YOE\$)	\$25,887,564	\$6,471,891	\$29,200,000	\$61,559,455			

LEAD A	AGENCY	TriM	et					
PROJEC	T NAME	TriMet Bus and Rail Preventive Maintenance (2019)						
Proje	Project IDs		Projec	ct Description			Project Type	
ODOT KEY	20821	Capita	l Maintenance For Bus And Rai		Transit			
MTIP ID	70908							
RTP ID								
Ph	iase	Year	Fund Type	Federal	Minimum	Other	Total Amount	
				Amount	Local Match	Amount		
Transit		2019	5307 (FF91 - 80/20)	\$39,588,966	\$9,897,242	\$0	\$49,486,208	
FY 18-21 Totals			\$39,588,966	\$9,897,242	\$0	\$49,486,208		
		<u>'</u>					_	
		E	Estimated Project Cost (YOE\$)	\$39,588,966	\$9,897,242	\$0	\$49,486,208	

LEAD A	AGENCY	TriM	et						
PROJEC	T NAME	TriMe	TriMet Bus and Rail Preventive Maintenance (2019)						
Proje	ect IDs		Projec	ct Description			Project Type		
ODOT KEY	ODOT KEY 20827 Capital Maintenance For Bus And Rail						Transit		
MTIP ID	70914								
RTP ID									
Ph	iase	Year	Fund Type	Federal	Minimum	Other	Total Amount		
				Amount	Local Match	Amount			
Transit		2019	5337	\$24,982,326	\$6,245,582	\$0	\$31,227,908		
FY 18-			FY 18-21 Totals	\$24,982,326	\$6,245,582	\$0	\$31,227,908		
		Е	stimated Project Cost (YOE\$)	\$24,982,326	\$6,245,582	\$0	\$31,227,908		

Friday, March 01, 2019 Page 83 of 94

Current Approved Project list with Approved Amendments



LEAD A	AGENCY	TriM	et					
PROJEC	T NAME	TriMet Bus and Rail Preventive Maintenance (2020)						
Proje	ect IDs		Projec	ct Description			Project Type	
ODOT KEY	20822	Capita	l Maintenance For Bus And Rail				Transit	
MTIP ID	70909							
RTP ID								
Ph	ase	Year	Fund Type	Federal Amount	Minimum Local Match	Other Amount	Total Amount	
Transit		2020	5307 (FF91 - 80/20)	\$40,380,745	\$10,095,186	\$0	\$50,475,931	
	FY 18-21 Totals			\$40,380,745	\$10,095,186	\$0	\$50,475,931	
						<u> </u>		
Estimated			stimated Project Cost (YOE\$)	\$40,380,745	\$10,095,186	\$0	\$50,475,931	

LEAD A	AGENCY	TriM	et					
PROJEC	T NAME	TriMet Bus and Rail Preventive Maintenance (2020)						
Proje	Project IDs		Projec	ct Description			Project Type	
ODOT KEY	20828	Capita	l Maintenance For Bus And Rail				Transit	
MTIP ID	70915	1						
RTP ID								
Ph	nase	Year	Fund Type	Federal	Minimum	Other	Total Amount	
				Amount	Local Match	Amount		
Transit		2020	5337	\$25,481,972	\$6,370,493	\$0	\$31,852,465	
FY 18-21 Totals				\$25,481,972	\$6,370,493	\$0	\$31,852,465	
		Е	stimated Project Cost (YOE\$)	\$25,481,972	\$6,370,493	\$0	\$31,852,465	

Friday, March 01, 2019 Page 84 of 94

Current Approved Project list with Approved Amendments



LEAD A	AGENCY	TriM	TriMet						
PROJEC	T NAME	TriMe	TriMet Bus and Rail Preventive Maintenance (2021)						
Proje	ect IDs		Projec	ct Description			Project Type		
ODOT KEY	20823	Capita	l Maintenance For Bus And Rail		Transit				
MTIP ID	70910								
RTP ID									
Ph	iase	Year	Fund Type	Federal Amount	Minimum Local Match	Other Amount	Total Amount		
Transit		2021	5307 (FF91 - 80/20)	\$41,188,360	\$10,297,090	\$0	\$51,485,450		
FY 18-21 Totals			\$41,188,360	\$10,297,090	\$0	\$51,485,450			
		E	stimated Project Cost (YOE\$)	\$41,188,360	\$10,297,090	\$0	\$51,485,450		

LEAD A	AGENCY	TriM	et						
PROJEC	T NAME	TriMet Bus and Rail Preventive Maintenance (2021)							
Project IDs			Project Description						
ODOT KEY	20829	Capita	l Maintenance For Bus And Rail	Transit					
MTIP ID	70916								
RTP ID									
Ph	iase	Year	Fund Type	Federal	Minimum	Other	Total Amount		
				Amount	Local Match	Amount			
Transit		2021	5337	\$25,991,611	\$6,497,903	\$0	\$32,489,514		
FY 18-21 Totals			\$25,991,611	\$6,497,903	\$0	\$32,489,514			
						•			
		E	Estimated Project Cost (YOE\$)	\$25,991,611	\$6,497,903	\$0	\$32,489,514		

LEAD /	AGENCY	TriM	et						
PROJEC	T NAME	TriMo	TriMet Bus Purchase (2018)						
Proje	Project IDs		Projec	t Description			Project Type		
ODOT KEY	19331	Bus Pu	rchase				Transit		
MTIP ID	70734								
RTP ID									
Ph	iase	Year	Fund Type	Federal	Minimum	Other	Total Amount		
				Amount	Local Match	Amount			
Transit		2019	5339 FTA Alt Analysis	\$3,741,718	\$935,430	\$25,000,000	\$29,677,148		
FY 18-21 Totals			\$3,741,718	\$935,430	\$25,000,000	\$29,677,148			
		Е	Stimated Project Cost (YOE\$)	\$3,741,718	\$935,430	\$25,000,000	\$29,677,148		

Friday, March 01, 2019 Page 85 of 94

Current Approved Project list with Approved Amendments



LEAD A	AGENCY	TriM	et								
PROJEC	T NAME	TriMe	TriMet Bus Purchase (2019)								
Proje	Project IDs		Projec	t Description			Project Type				
ODOT KEY	20818	Bus Pu	rchase				Transit				
MTIP ID	70905										
RTP ID											
Ph	nase	Year	Fund Type	Federal Amount	Minimum Local Match	Other Amount	Total Amount				
Transit		2019	5339 FTA Alt Analysis	\$3,429,133	\$857,283	\$0	\$4,286,416				
FY 18-21 Totals			\$3,429,133	\$857,283	\$0	\$4,286,416					
							`				
		E	Estimated Project Cost (YOE\$)	\$3,429,133	\$857,283	\$0	\$4,286,416				

LEAD /	AGENCY	TriM	et					
PROJEC	CT NAME	TriMet Bus Purchase (2020)						
Proje	ect IDs		Projec	t Description			Project Type	
ODOT KEY	20819	Bus Pu	us Purchase				Transit	
MTIP ID	70906							
RTP ID								
Ph	nase	Year	Fund Type	Federal	Minimum	Other	Total Amount	
				Amount	Local Match	Amount		
Transit		2020	5339 FTA Alt Analysis	\$3,497,716	\$874,429	\$0	\$4,372,145	
FY 18-21 Totals			\$3,497,716	\$874,429	\$0	\$4,372,145		
		<u>'</u>		-			_	
		Е	Estimated Project Cost (YOE\$)	\$3,497,716	\$874,429	\$0	\$4,372,145	

LEAD A	AGENCY	TriM	et							
PROJEC	T NAME	TriMe	TriMet Bus Purchase (2021)							
Proje	ect IDs		Projec	t Description			Project Type			
ODOT KEY	20820	Bus Pu	rchase				Transit			
MTIP ID	70907									
RTP ID										
Ph	iase	Year	Fund Type	Federal	Minimum	Other	Total Amount			
				Amount	Local Match	Amount				
Transit		2021	5339 FTA Alt Analysis	\$3,567,670	\$891,918	\$0	\$4,459,588			
FY 18-21 Totals			\$3,567,670	\$891,918	\$0	\$4,459,588				
		Е	stimated Project Cost (YOE\$)	\$3,567,670	\$891,918	\$0	\$4,459,588			

Friday, March 01, 2019 Page 86 of 94

Current Approved Project list with Approved Amendments



LEAD A	AGENCY	TriM	et						
PROJEC	T NAME	TriMe	TriMet Bus/Rail Transit Enhancements (FY14)						
Proje	ect IDs		Projec	t Description			Project Type		
ODOT KEY	18050		Sec 5307 Appropriations For Tr	ansit Amenities	Improvements	Such As Real-	Transit		
MTIP ID	70516	Time Si	gnage						
RTP ID									
Ph	ase	Year	Fund Type	Federal	Minimum	Other	Total Amount		
				Amount	Local Match	Amount			
Other		2019	5307 (FF91 - 80/20)	\$361,101	\$90,275	\$0	\$451,376		
FY 18-21 Totals				\$361,101	\$90,275	\$0	\$451,376		
							`		
		Е	stimated Project Cost (YOE\$)	\$361,101	\$90,275	\$0	\$451,376		

LEAD A	AGENCY	TriM	et						
PROJEC	T NAME	TriMe	TriMet Bus/Rail Transit Enhancements (FY15)						
Project IDs			Projec	t Description			Project Type		
ODOT KEY	18051		Sec 5307 Appropriations For Tra	ansit Amenities	Improvements	Such As Real-			
MTIP ID	70517	Time Si	gnage						
RTP ID									
Ph	ase	Year	Fund Type	Federal	Minimum	Other	Total Amount		
				Amount	Local Match	Amount			
Other		2019	5307	\$357,850	\$89,463	\$0	\$447,313		
FY 18-21 Totals				\$357,850	\$89,463	\$0	\$447,313		
		Е	stimated Project Cost (YOE\$)	\$357,850	\$89,463	\$0	\$447,313		

LEAD /	AGENCY	TriMe	et						
PROJEC	T NAME	TriMe	TriMet Elderly and Disabled Program (2018)						
Project IDs			Projec	t Description			Project Type		
ODOT KEY	19347	Services and Facility Improvements In Excess Of ADA Requir					Transit		
MTIP ID	70749	1							
RTP ID		1							
Ph	nase	Year	Fund Type	Federal	Minimum	Other	Total Amount		
				Amount	Local Match	Amount			
Transit		2018	5310 (80/20)	\$1,881,494	\$470,374	\$0	\$2,351,868		
			FY 18-21 Totals	\$1,881,494	\$470,374	\$0	\$2,351,868		
		Е	stimated Project Cost (YOE\$)	\$1,881,494	\$470,374	\$0	\$2,351,868		

Friday, March 01, 2019 Page 87 of 94

Current Approved Project list with Approved Amendments



LEAD A	AGENCY	TriM	et					
PROJEC	T NAME	TriMet Elderly and Disabled Program (2019)						
Proje	ect IDs		Projec	t Description			Project Type	
ODOT KEY	20836	Service	es And Facility Improvements In	Transit				
MTIP ID	70923							
RTP ID								
Ph	iase	Year	Fund Type	Federal	Minimum	Other	Total Amount	
				Amount	Local Match	Amount		
Transit		2019	5310 (80/20)	\$1,919,124	\$479,781	\$0	\$2,398,905	
FY 18-21 Totals				\$1,919,124	\$479,781	\$0	\$2,398,905	
		Е	stimated Project Cost (YOE\$)	\$1,919,124	\$479,781	\$0	\$2,398,905	

LEAD A	AGENCY	TriM	et					
PROJEC	T NAME	TriMet Elderly and Disabled Program (2020)						
Proje	ect IDs		Projec	t Description			Project Type	
ODOT KEY	20837	Service	es And Facility Improvements In	Excess Of ADA	Requirements		Transit	
MTIP ID	70924							
RTP ID								
Ph	ase	Year	Fund Type	Federal	Minimum	Other	Total Amount	
				Amount	Local Match	Amount		
Transit		2020	5310 (80/20)	\$1,957,506	\$489,377	\$0	\$2,446,883	
FY 18-21 Totals			\$1,957,506	\$489,377	\$0	\$2,446,883		
		E	stimated Project Cost (YOE\$)	\$1,957,506	\$489,377	\$0	\$2,446,883	

LEAD AGENCY		TriM	et						
PROJEC	T NAME	TriMe	TriMet Elderly and Disabled Program (2021)						
Proje	ect IDs		Projec	t Description			Project Type		
ODOT KEY	20838	Service	es And Facility Improvements In	Excess Of ADA	Requirements		Transit		
MTIP ID	70925	1							
RTP ID									
Ph	iase	Year	Fund Type	Federal	Minimum	Other	Total Amount		
				Amount	Local Match	Amount			
Transit		2021	5310 (80/20)	\$1,996,656	\$499,164	\$0	\$2,495,820		
FY 18-21 Totals				\$1,996,656	\$499,164	\$0	\$2,495,820		
	<u> </u>	Е	stimated Project Cost (YOE\$)	\$1,996,656	\$499,164	\$0	\$2,495,820		

Friday, March 01, 2019 Page 88 of 94

Current Approved Project list with Approved Amendments



LEAD A	AGENCY	TriM	et						
PROJEC	T NAME	TriMe	TriMet Mass Transit Vehicle Replacement (5307)						
Proje	ect IDs		Projec	t Description			Project Type		
ODOT KEY	21362	Replac	ement of 2 mass transit vehicle	s. The project v	will be delivered	d through FTA.	Transit		
MTIP ID	71061								
RTP ID									
Ph	ase	Year	Fund Type	Federal	Minimum	Other	Total Amount		
				Amount	Local Match	Amount			
Other		2019	STBG - STATE	\$965,717	\$110,531	\$0	\$1,076,248		
FY 18-21 Totals				\$965,717	\$110,531	\$0	\$1,076,248		
							·		
		E	Estimated Project Cost (YOE\$)	\$965,717	\$110,531	\$0	\$1,076,248		

LEAD /	AGENCY	TriM	et				TriMet					
PROJEC	T NAME	TriMe	TriMet Preventive Maintenance (TOD) 2018									
Proje	ect IDs		Projec	t Description			Project Type					
ODOT KEY	21262	The fe	deral fund portion to the annua	al Metro-TriMet	Transit Oriente	ed	Other					
MTIP ID	71044		pment (TOD) STP and Local fun s Preventive Maint 2018 progra	_		• •						
RTP ID				,		- /						
Ph	iase	Year	Fund Type	Federal	Minimum	Other	Total Amount					
				Amount	Local Match	Amount						
Other		2018	STP-Urban	\$3,105,713	\$355,463	\$0	\$3,461,176					
FY 18-21 Totals				\$3,105,713	\$355,463	\$0	\$3,461,176					
	<u> </u>					_						
Estimated Project Cost (YOE\$)				\$3,105,713	\$355,463	\$0	\$3,461,176					

LEAD AGENCY		TriM	et						
PROJEC	T NAME	TriMe	TriMet Preventive Maintenance (TOD) 2019						
Proje	ect IDs		Projec	t Description			Project Type		
ODOT KEY	21263		deral fund portion to the annua						
MTIP ID	71045		pment (TOD) STP and Local fun s Preventive Maint 2019 progra	_					
RTP ID			, ,	•					
Ph	iase	Year	Fund Type	Federal Amount	Minimum Local Match	Other Amount	Total Amount		
Other		2019	STBG-URBAN	\$3,190,169	\$365,129	\$0	\$3,555,298		
			FY 18-21 Totals	\$3,190,169	\$365,129	\$0	\$3,555,298		
Estimated Project Cost (YOE\$)				\$3,190,169	\$365,129	\$0	\$3,555,298		

Friday, March 01, 2019 Page 89 of 94

Current Approved Project list with Approved Amendments



LEAD A	AGENCY	TriM	et							
PROJEC	T NAME	TriMo	TriMet Preventive Maintenance (TOD) 2020							
Proje	ect IDs		Projec	t Description			Project Type			
ODOT KEY	21266		deral fund portion to the annua				Transit			
MTIP ID	71046		pment (TOD) STP and Local fun 's Preventive Maint 2020 progra	_						
RTP ID										
Ph	nase	Year	Fund Type	Federal Amount	Minimum Local Match	Other Amount	Total Amount			
Other		2020	STBG-URBAN	\$3,286,135	\$376,113	\$0	\$3,662,248			
FY 18-21 Totals				\$3,286,135	\$376,113	\$0	\$3,662,248			
				_			·			
Estimated Project Cost (YOE\$)				\$3,286,135	\$376,113	\$0	\$3,662,248			

LEAD A	AGENCY	TriM	et						
PROJEC	T NAME	TriMe	TriMet Preventive Maintenance (TOD) 2021						
Proje	ect IDs		Projec	t Description			Project Type		
ODOT KEY 21267 The federal fund portion to the annua							Transit		
MTIP ID	71047		pment (TOD) STP and Local fun 's Preventive Maint 2021 progra						
RTP ID			1 0			,			
Ph	iase	Year	Fund Type	Federal	Minimum	Other	Total Amount		
				Amount	Local Match	Amount			
Other		2021	STBG-URBAN	\$3,393,696	\$388,424	\$0	\$3,782,120		
FY 18-21 Totals				\$3,393,696	\$388,424	\$0	\$3,782,120		
Estimated Project Cost (YOE\$)				\$3,393,696	\$388,424	\$0	\$3,782,120		

LEAD AGENCY		TriM	et						
	CT NAME		TriMet Regional Travel Options Program (FY 2018)						
Proje	ect IDs			t Description			Project Type		
ODOT KEY	21344	The FY	2018 RTO allocation to SMART	from Key 1929	2 will implemer	nt strategies	Regional travel		
MTIP ID	71059	to help	diversify trip choices reduce po	ollution and imp	prove mobility.		options		
RTP ID									
Ph	nase	Year	Fund Type	Federal	Minimum	Other	Total Amount		
				Amount	Local Match	Amount			
Other		2019	STP-Urban	\$502,626	\$57,528	\$0	\$560,154		
FY 18-21 Totals			\$502,626	\$57,528	\$0	\$560,154			
		E	Stimated Project Cost (YOE\$)	\$502,626	\$57,528	\$0	\$560,154		

Friday, March 01, 2019 Page 90 of 94

Current Approved Project list with Approved Amendments



LEAD A	AGENCY	TriM	et						
PROJEC	PROJECT NAME		TriMet-5310 E&D Transit Capital (17-19)						
Proje	Project IDs		Projec	t Description			Project Type		
ODOT KEY 21106 Vehicle Purchase and contracted ser				ice			Transit		
MTIP ID	71027								
RTP ID									
Ph	iase	Year	Fund Type	Federal Amount	Minimum Local Match	Other Amount	Total Amount		
Other		2018	STBG - STATE	\$3,201,779	\$366,458	\$0	\$3,568,237		
FY 18-21 Totals			\$3,201,779	\$366,458	\$0	\$3,568,237			
Estim			stimated Project Cost (YOE\$)	\$3,201,779	\$366,458	\$0	\$3,568,237		

LEAD A	AGENCY	Tuala	tin						
PROJEC	T NAME	SW H	SW Herman Rd: SW 124th Ave - SW Cheyenne Way						
Proje	ect IDs		Projec	t Description			Project Type		
ODOT KEY	20815	In the	city of Tualatin on SW Herman	Rd between SW	124th Ave and	SW	Roads and Bridges		
MTIP ID	70881		ne Way complete project deve les and sidewalks along a half-r	•	• •	_			
RTP ID			ed Project).		·				
Ph	ase	Year	Fund Type	Federal	Minimum	Other	Total Amount		
				Amount	Local Match	Amount			
Planning		2019	STBG-URBAN	\$625,000	\$71,534	\$28,466	\$725,000		
FY 18-21 Totals				\$625,000	\$71,534	\$28,466	\$725,000		
		·				<u> </u>			
		E	stimated Project Cost (YOE\$)	\$625,000	\$71,534	\$28,466	\$725,000		

LEAD /	AGENCY	Tuala	atin Hills PRD							
PROJEC	CT NAME	Beav	Beaverton Creek Trail: Westside Trail - SW Hocken Ave							
Proje	ect IDs		Projec	t Description			Project Type			
ODOT KEY	19357		oject will design and construct			_	Trail			
MTIP ID	70689		light rail corridor between the 'e in Beaverton.	Westside Regio	nal Trail and SW	/ Hocken				
RTP ID	10811		side in Bearer com							
Ph	nase	Year	Fund Type	Federal	Minimum	Other	Total Amount			
				Amount	Local Match	Amount				
Preliminary	engineering	2020	STBG-URBAN	\$589,309	\$67,449	\$0	\$656,758			
Constructio	n	2021	STBG-URBAN	\$3,103,903	\$355,256	\$827,115	\$4,286,274			
			FY 18-21 Totals	\$3,693,212	\$422,705	\$827,115	\$4,943,032			
			Prior Years' Totals	\$800,000	\$91,564	\$0	\$891,564			
		Е	stimated Project Cost (YOE\$)	\$4,493,212	\$514,269	\$827,115	\$5,834,596			

Friday, March 01, 2019 Page 91 of 94

Current Approved Project list with Approved Amendments



LEAD AGENCY		Wash	nington County		Washington County							
PROJEC	T NAME	Basal	Basalt Creek Ext: Grahams Ferry Rd - Boones Ferry Rd.									
Proje	ect IDs		Projec	t Description			Project Type					
ODOT KEY	19358	Extend	the new east-west arterial from	m Grahams Ferr	y Road to Boo	nes Ferry	Roadway and					
MTIP ID	70789	Road a	nd provide access between I-5 a	and the Basalt C	Creek industria	area.	bridge					
RTP ID												
Ph	nase	Year	Fund Type	Federal	Minimum	Other	Total Amount					
				Amount	Local Match	Amount						
Purchase rig	ght of way	2020	STBG-URBAN	\$2,803,605	\$320,885	\$875,510	\$4,000,000					
Constructio	n	2021	Local (Wash Co)	\$0	\$0	\$28,798,000	\$28,798,000					
			FY 18-21 Totals	\$2,803,605	\$320,885	\$29,673,510	\$32,798,000					
			Prior Years' Totals	\$2,132,000	\$244,017	\$0	\$2,376,017					
		Е	stimated Project Cost (YOE\$)	\$4,935,605	\$564,902	\$29,673,510	\$35,174,017					

LEAD /	AGENCY	Wash	nington County						
PROJEC	CT NAME	Beef I	Beef Bend Culvert Replacement						
Proje	ect IDs		Projec	t Description			Project Type		
ODOT KEY	19749	In Was	hington County on Beef Bend F	Road culvert an	d embankment	replacement	Other		
MTIP ID	70848								
RTP ID									
Ph	nase	Year	Fund Type	Federal Amount	Minimum Local Match	Other Amount	Total Amount		
Purchase rig	ght of way	2018	Emergency Relief	\$128,314	\$14,686	\$0	\$143,000		
Constructio	n	2019	Emergency Relief	\$1,611,551	\$184,449	\$0	\$1,796,000		
			FY 18-21 Totals	\$1,739,865	\$199,135	\$0	\$1,939,000		
			Prior Years' Totals	\$542,867	\$62,134	\$0	\$605,001		
		Е	stimated Project Cost (YOE\$)	\$2,282,732	\$261,269	\$0	\$2,544,001		

LEAD /	AGENCY	Wash	nington County						
PROJEC	CT NAME	Syste	Systemic Signals and Illumination (Washington Co.)						
Proje	ect IDs		Projec	t Description			Project Type		
ODOT KEY	21306		ation intersection work bike an	•			Other		
MTIP ID	71056	_	vork signs warnings striping me ements at various locations (PG	•	ocation and oth	er satety			
RTP ID		-		•					
Ph	nase	Year	Fund Type	Federal	Minimum	Other	Total Amount		
				Amount	Local Match	Amount			
Purchase rig	ght of way	2019	HSIP (100%)	\$22,225	\$0	\$1,875	\$24,100		
Preliminary	engineering	2019	HSIP (100%)	\$66,491	\$0	\$5,609	\$72,100		
Constructio	n	2020	HSIP (100%)	\$493,653	\$0	\$41,647	\$535,300		
			FY 18-21 Totals	\$582,369	\$0	\$49,131	\$631,500		
			stimated Project Cost (YOE\$)	\$582,369	\$0	\$49,131	\$631,500		

Friday, March 01, 2019 Page 92 of 94

Current Approved Project list with Approved Amendments



LEAD AGENCY		West	: Linn							
PROJEC	CT NAME	OR43	OR43: Arbor Dr - Hidden Springs Rd							
Proje	ect IDs			Project Type						
ODOT KEY	20329	Constr	uct a new cycle track and sidew	alk along OR-4	3 from Arbor D	r to Hidden	Roads and Bridges			
MTIP ID	70882		Rd and construct about 7500 s Ild River Rd	q ft. of new roa	d extending Hi	dden Springs				
RTP ID										
Ph	nase	Year	Fund Type	Federal Amount	Minimum Local Match	Other Amount	Total Amount			
Preliminary	engineering	2018	STBG - STATE	\$563,721	\$64,520	\$0	\$628,241			
Preliminary	engineering	2018	OTHER - LOCAL	\$0	\$0	\$213,007	\$213,007			
Purchase rig	ght of way	2020	OTHER - LOCAL	\$0	\$0	\$111,354	\$111,354			
Purchase rig	ght of way	2020	NHPP (Z001)	\$294,696	\$33,729	\$0	\$328,425			
Constructio	n	2021	OTHER - LOCAL	\$0	\$0	\$1,224,579	\$1,224,579			
Constructio	n	2021	NHPP (Z001)	\$241,584	\$27,650	\$0	\$269,234			
Construction		2021	STBG-URBAN	\$3,000,000	\$343,363	\$0	\$3,343,363			
			FY 18-21 Totals	\$4,100,001	\$469,262	\$1,548,940	\$6,118,203			
		E	stimated Project Cost (YOE\$)	\$4,100,001	\$469,262	\$1,548,940	\$6,118,203			

LEAD A	AGENCY	West	tern Federal Lands					
PROJEC	T NAME	Visio	Vision Around the Mountain Planning Study					
Proje	ect IDs		Projec	t Description			Project Type	
ODOT KEY	20784		ng project to determine coordir					
MTIP ID	71063		Operations around Mt Hood in Express and Mt. Hood Gorge Lo	•	Hood Express	Columbia		
RTP ID								
Ph	ase	Year	Fund Type	Federal	Minimum	Other	Total Amount	
				Amount	Local Match	Amount		
Planning		2019	FLAP (G20E)	\$107,676	\$12,324	\$0	\$120,000	
FY 18-21 Totals			\$107,676	\$12,324	\$0	\$120,000		
		Е	Estimated Project Cost (YOE\$)	\$107,676	\$12,324	\$0	\$120,000	

LEAD A	AGENCY	Wilso	onville						
PROJEC	T NAME	I-5 Bi	I-5 Bike/Ped O-xing: SW Barber - SW Town Center Loop						
Proje	ect IDs		Projec	t Description			Project Type		
ODOT KEY	20816	14-foo	t wide pedestrian and bicycle b	ridge spanning	290 feet over S	SW Boones	Active		
MTIP ID	70883	Ferry R Loop W	oad and Interstate 5 connecting	Transportation					
RTP ID		•							
Ph	iase	Year	Fund Type	Federal	Minimum	Other	Total Amount		
				Amount	Local Match	Amount			
Preliminary	engineering	2019	OTHER - LOCAL	\$0	\$0	\$1,727,405	\$1,727,405		
FY 18-21 Totals				\$0	\$0	\$1,727,405	\$1,727,405		
		-							
		E	Stimated Project Cost (YOE\$)	\$0	\$0	\$1,727,405	\$1,727,405		

Friday, March 01, 2019 Page 93 of 94

Current Approved Project list with Approved Amendments



LEAD AGENCY		Wilso	onville						
PROJEC	T NAME	Wilso	Wilsonville Mass Transit Program (15-17)						
Proje	Project IDs		Projec	t Description			Project Type		
ODOT KEY 19911 CATEGORY A VEHICLE REPLACEMENT			ORY A VEHICLE REPLACEMENT	- 1 VEHICLE			Transit		
MTIP ID	70865	1							
RTP ID									
Ph	iase	Year	Fund Type	Federal Amount	Minimum Local Match	Other Amount	Total Amount		
Other		2019	State STP (M240)	\$381,353	\$43,648	\$0	\$425,001		
FY 18-21 Totals			\$381,353	\$43,648	\$0	\$425,001			
						<u> </u>			
Estimated Project Cost (YOE\$)				\$381,353	\$43,648	\$0	\$425,001		

Friday, March 01, 2019 Page 94 of 94