

# 2021-24 Metropolitan Transportation Improvement Program

Amended as of November 30, 2020

oregonmetro.gov

Metro 600 NE Grand Ave. Portland, OR 97232-2736 503-797-1700 As the metropolitan planning organization for the Portland region, Metro is required to prepare the MTIP, documenting funded projects scheduled for the next four years.

The MTIP is incorporated without change into the <u>State Transportation Improvement Program</u>, Oregon's statewide four-year transportation capital improvement program. Like the MTIP, Oregon's STIP covers a four-year construction period, and is updated every two to three years.

The MTIP (and STIP) are "living" documents, subject to updates through an amendment process. The project programming tables in this report have been updated to include the MTIP amendments approved and processed prior to the date of this report. The adopted version of the 2021-24 MTIP can be found in its entirety here: <u>2021-24 MTIP</u>

# MTIP Content and Timeline

The 2021-24 MTIP represents an overall capital expenditure program for the regional transportation system in a four-year timeframe. The transportation investments identified in the MTIP serves as a snapshot of the transportation expenditures for the Portland urbanized area during the four-year period beginning October 1, 2021 and ending September 30, 2024 (federal fiscal years 2021 through 2024). Context within the MTIP includes: the amount and type of federal funding being allocated to a specific transportation project, the amount of local dollars provided as match, and how much is estimated to be spent in each year. All transportation investments (i.e. projects) in the MTIP must address federally funded highway, public transit, and state or locally funded projects which have measurable affects to the region's air quality. The most detailed information is required for federally funded projects. For federal projects, the MTIP must:

- describe the projects sufficiently to determine their air quality effects;
- identify the type of federal funding that will be used, and the amount of local matching funds;
- schedule the anticipated year in which money will be committed to a particular project; and specify the phases of work to be supported by identified funds (e.g., construction, right-of-way acquisition or design);
- include total project cost; and
- show prior allocations.

# **MTIP Programming**

Programming of funds refers to the assignment of transportation investments by phase (planning, project development, preliminary engineering, final design, right-of-way and construction) to the types of federal funds and expected years of expenditure. Metro works in cooperation with all of the region's local agencies, the regional transportation agencies, and ODOT to incorporate all the federally funded and regionally significant projects into the MTIP. Metro staff coordinates with sponsoring agencies to determine the expected timing of project phases and seeks to schedule expected revenue to planned work phases in each year of the program. The goal is to assure that all regionally funded projects are able to advance in a timely, logical fashion. Typically, this involves transportation funding being split into different fiscal years with preliminary engineering in year one, right-of-way acquisition in year two and construction in year three. It is very rare that a project can execute more than one phase of work in a single year.

# **MTIP** Amendments

#### **Background: The Need for MTIP Amendments**

23 CFR 450.324 identifies MTIP requirements when the MTIP updated. In between MTIP Updates, US DOT authorizes modifications to the MTIP that do not result or contribute to increases mobile emissions and negatively regional air conformity, or negatively impact the fiscal constraint to the degree that the MTIP fiscal constraint finding would be invalidated. From initial federal award/allocation through programming and fund obligation to implementation and final project delivery, the federal transportation process could be described as living and ever changing. 23 CFR 450.326 acknowledges that periodic project modifications in scope, funding, work elements, etc.

will need to occur and modifications to projects programmed in the MTIP via amendments will have to be completed.

Projects programmed in the MTIP are to be maintained as accurately as currently approved. Therefore, if a required change to a project emerges during project development, or other implementation phases, the project in the MTIP also needs to be amended to reflect the change. However, USDOT has placed limits on the degree and types of changes allowed through an MTIP amendment process. Generally, the MTIP amendment process is governed under the following basic rules for project changes:

- Any and all changes must result in the project still being consistent with the original approved project in the RTP.
- The changes result in a project that still supports the goals and strategies of the RTP.
- The impact of the changes does not negatively result in higher emissions or negatively impact air conformity.
- The changes do not negatively impact the fiscal constraint finding for the RTP and/or MTIP.
- The changes will be made in a transparent and open process allowing necessary public review/and comment for major and significant project changes that are allowed through an MTIP amendment.
- The changes are necessary to ensure the MTIP and the draft environmental document match.

#### **Objectives of the MTIP Amendment Process**

Developing, implementing, and managing MTIP amendments must adhere to the above basic rules and meet seven key objectives. The objectives are:

- 1. Ensure that federal requirements are properly met for use of available federal funds, including the requirement that projects using federal funds, and all projects of regional significance are included in the TIP and that the projects are consistent with the financially constrained element of the RTP.
- 2. Ensure regional consideration of proposed amendments having an impact on the priority for use of limited available resources or having an effect on other parts of the transportation system, other modes of transportation or other jurisdictions.
- 3. Ensure that the responsibilities for project management and cost control remain with the agency sponsoring the project.
- 4. Authorize routine amendments to the MTIP to proceed expeditiously to avoid unnecessary delays and committee activity.
- 5. Provide for dealing with emergency situations.
- 6. Ensure projects are progressing to fully obligate annual funding in order to avoid a lapse of funds.
- 7. The changes required through the amendment do not violate any of the six core amendment rules stated on the previous page.

# Frequently Used Terms in the MTIP Programming Table

ODOT Key	This is a unique identification number assigned to a program or a project
	by the ODOT to organize all transportation projects within the State
	Transportation Improvement Program (STIP).
MTIP ID	This is a unique identification number assigned to a program or project by
	the MPO (Metro) to organize all transportation projects within the
	Metropolitan Transportation Improvement Program (MTIP).
RTP ID	This is a unique identification number assigned to a program or project by
	the MPO (Metro) to organize all transportation projects within the long
	range Regional Transportation Plan.
Project Type	This is the primary mode for the project.
Lead Agency	The agency that is contractually responsible for managing and delivering
	the project.
Phase	The type of work being completed on the project with funds programmed
	for the fiscal year identified. Includes:
	Planning: activities associated with preparing for projects for
	implementation, from broad systems planning to project development
	activities.
	Preliminary engineering: work to create construction and
	environmental documents.
	<b>Right of way:</b> activities associated with investigating needs for use of land
	for the construction or operation of a project.
	<b>Construction:</b> activities associated with the physical construction of a
	project.
	<b>Other:</b> Activities for programs or projects not defined by one of the other
Year	phase activities defined above. The programming year is the federal fiscal year funds are expected to be
Ital	available for the project. The federal fiscal year begins October 1st of the
	year prior to the identified year (FFY 2021 is October 1, 2020 through
	September 30, 2021).
Fund Type	Description of the federal, state or local funds assigned to a project phase
Federal	Federal funding authority made available to a project to reimburse eligible
Amount	project related expenses.
Minimum	Funding required to be provided by the lead agency to qualify for the
Local Match	federal funding authority programmed to the project.
Other	Additional funding from non-federal sources identified as available to the
Amount	project.
Total Amount	The amount of funding programmed as available to the project within the
	timeframe of the 2021-2024 Metropolitan Transportation Improvement
	Program.
Estimated	This includes cost of the project spent prior to 2021 and costs that may be
<b>Total Project</b>	necessary to complete the project after 2024.
Cost	
YOE\$	All funds programmed in the EV21-24 MTID are represented in year of
тоба	All funds programmed in the FY21-24 MTIP are represented in year of expenditure (YOE) dollars.

# List of Acronyms

AC Advance Construct (State Fund Type) **ADA** Americans with Disabilities Act **AQMA** Air Quality Maintenance Area **ARTS** All Roads Transportation Safety **ATMS** Advanced Traffic Management System CAAA Clean Air Act Amendments of 1990 (Federal) **CMAQ** Congestion Mitigation and Air Quality (Federal Program/Fund Type) **CONS** Construction (Project Phase) **DEIS** Draft Environmental Impact Statement **DEQ** Department of Environmental Quality (State) **DOA** Design Option Alternatives (Project Phase) **EPA** Environmental Protection Agency FAST Fixing America's Surface Transportation (Federal Authorization Bill) FDE Final Design and Engineering (Project Phase) **FEIS** Final Environmental Impact Statement **FFO** Full Federal Oversight FHWA Federal Highway Administration FTA Federal Transit Administration HCT High-Capacity Transit **HOV** High-Occupancy Vehicle HSIP Highway Safety Improvement Program (Federal Program/Fund Type) **IOF** Immediate Opportunity Fund (State Fund Type) **ISTEA** Intermodal Surface Transportation Efficiency Act of 1991 (Federal Authorization Bill) **ITS** Intelligent Transportation System JPACT Joint Policy Advisory Committee on Transportation JTA Jobs and Transportation Act (State Program and Fund Type) LCDC Land Conservation and Development Commission (State) LOS Level of Service LRT Light Rail Transit (MAX) MAP-21 Moving Ahead Towards Progress in the 21st Century (Federal Authorization Bill) MAX Metropolitan Area Express (TriMet's Light Rail System)

**MIS** Major Investment Study **MPO** Metropolitan Planning Organization (Metro) **MSTIP** Major Streets Improvement Program **MTIP** Metropolitan Transportation Improvement Program NAAQS National Ambient Air Quality Standards (Federal) **NEPA** National Environmental Protection Act (Federal) **NHFP** National Highway Freight Program (Federal Program/Fund Type) **NHPP** National Highway Performance Program (Federal Program/Fund Type) **NHS** National Highway System **OAR** Oregon Administrative Rules **ODOT** Oregon Department of Transportation (State) **ORS** Oregon Revised Statutes (State) **OTC** Oregon Transportation Commission (State) **PD** Project Development (Project Phase) **PE** Preliminary Engineering (Project Phase) **PERC** Public Engagement Review Committee **RFP** Regional Framework Plan (Metro) **ROW** Right-of-Way (Project Phase) **RTC** Regional Transportation Council (MPO for Southwest Washington) **RTO** Regional Travel Options (Metro Program) **RTP** Regional Transportation Plan (Metro) **RUGGO** Regional Urban Growth Goals and **Objectives** (Metro) SIP Oregon State (Air Quality) Implementation Plan **SMART** South Metro Area Regional Transit (Wilsonville) **SOV** Single-Occupancy Vehicle SPR State Planning and Research (Federal Program/Fund Type) **STBG** Surface Transportation Block Grant (Federal Program/Fund Type) **STIP** Statewide Transportation Improvement Program **STP** Surface Transportation Program (Federal Fund Type)

- TA Transportation Alternatives (Federal Program/Fund Type) TAZ Transportation Analysis Zones TCM Transportation Control Measures TDM Transportation Demand Management TMA Transportation Management Area (Federal) TMA Transportation Management Association (Local) TOD Transit-Oriented Development TPAC Transportation Policy Alternatives Committee (Regional) TPR Transportation Planning Rule (State)
- TRILOC TriMet Local Funds TriMet Tri-County Metropolitan Transportation District TSM Transportation System Management TSMO Transportation System Management and Operations (Metro Program) USDOT United States Department of Transportation VMT Vehicle Miles Traveled WSDOT Washington State Department of Transportation YOE Year of Expenditure (dollars)



LEAD AGENCY		Beav	erton						
PROJEC	CT NAME	OR21	OR210: SW Scholls Ferry Rd to SW Hall ITS						
Proje	ect IDs		Projec	t Description			Project Type		
ODOT KEY	21121		nent Adaptive Signal Control Te	-	Transportation				
MTIP ID	71018		conditions. ASCT continuously d novement and therefore helps	itably to all	System Management				
RTP ID							Operations		
Pł	nase	Year	Fund Type	Federal Amount	Minimum Local Match	Other Amount	Total Amount		
Preliminary	engineering	2021	STP - Urban	\$134,595	\$15,405	\$0	\$150,000		
Constructio	n	2021	STP - Urban	\$304,939	\$34,902	\$0	\$339,841		
			FY 21-26 Totals	\$439,534	\$50,307	\$0	\$489,841		
			Prior Years' Totals	\$310,466	\$35,534	\$0	\$346,000		
	Estimated Project Cost (YOE\$) \$750,000 \$85,841 \$0								

LEAD AGENCY		Beave	rton						
PROJE	CT NAME	Pedest	Pedestrian & Bike improvements (Beaverton)						
Proj	ect IDs		Projec	t Description			Project Type		
ODOT KEY	21625		ghting pedestrian signal modif	Roadway and					
MTIP ID	71179	advance	vance warning signs to improve safety for pedestrians and bicycle riders. bridge						
RTP ID	12095								
Pł	nase	Year	Fund Type	Federal Amount	Minimum Local Match	Other Amount	Total Amount		
Preliminary	engineering	2022	HSIP (92.22)	\$67,927	\$5,731	\$0	\$73,658		
Constructio	n	2023	HSIP (92.22)	\$623 <i>,</i> 868	\$52,632	\$0	\$676,500		
			FY 21-26 Totals	\$691,795	\$58,363	\$0	\$750,158		
		Es	timated Project Cost (YOE\$)	\$691,795	\$58,363	\$0	\$750,158		

LEAD AGENCY		Beav	erton						
PROJEC	CT NAME	Syste	Systemic Signals and Illumination (Beaverton)						
Proje	ect IDs		Projec	t Description			Project Type		
ODOT KEY	20374		ements at various intersections	Roadway and					
MTIP ID	70956	lighting	signing and curb ramp upgrade	es to improve sa	afety.		bridge		
RTP ID		_							
Pł	nase	Year	Fund Type	Federal	Minimum	Other	Total Amount		
				Amount	Local Match	Amount			
Purchase rig	ght of way	2021	HSIP (92.22)	\$32,277	\$2,723	\$0	\$35,000		
Other		2021	HSIP (92.22)	\$225,939	\$19,061	\$0	\$245,000		
Constructio	n	2021	HSIP (92.22)	\$1,025,349	\$86,502	\$0	\$1,111,851		
			FY 21-26 Totals	\$1,283,565	\$108,286	\$0	\$1,391,851		
			Prior Years' Totals	\$626,865	\$52,885	\$0	\$679,750		
	Estimated Project Cost (YOE\$) \$1,910,430 \$161,171 \$0								



LEAD AGENCY		Clacka	amas County						
PROJEC	CT NAME	Clacka	Clackamas County Regional Freight ITS - Phase 2B						
Proje	ect IDs		Projec	t Description			Project Type		
ODOT KEY	22129		te Freight ITS Action Plan impr		Transportation				
MTIP ID	71101		riorities signal UPS battery back ations travel time measurement		System Management				
RTP ID		monitor	ing trailer				Operations		
Phase		Year	Fund Type	Federal Amount	Minimum Local Match	Other Amount	Total Amount		
Preliminary	engineering	2022	STBG-URBAN	\$200,000	\$22,891	\$0	\$222,891		
Construction	n	2024	STBG-URBAN	\$1,019,815	\$116,722	\$610,972	\$1,747,509		
			FY 21-26 Totals	\$1,219,815	\$139,613	\$610,972	\$1,970,400		
		Es	stimated Project Cost (YOE\$)	\$1,219,815	\$139,613	\$610,972	\$1,970,400		

LEAD AGENCY		Clack	amas County						
PROJEC	CT NAME	Clack	Clackamas County Regional Freight ITS Project						
Proje	ect IDs		Projec	t Description			Project Type		
ODOT KEY	18001		es the reliability of the regiona	• •		•	Roadway and		
MTIP ID	70478	delay ir	ay in known congested areas though a variety of ITS system enhancements. bridge						
RTP ID	10020								
Pł	nase	Year	Fund Type	Federal	Minimum	Other	Total Amount		
				Amount	Local Match	Amount			
Constructio	n	2021	STP - Urban	\$1,424,508	\$163,041	\$0	\$1,587,549		
			FY 21-26 Totals	\$1,424,508	\$163,041	\$0	\$1,587,549		
			Prior Years' Totals	\$650,492	\$74,452	\$0	\$724,944		
		E	stimated Project Cost (YOE\$)	\$2,075,000	\$237,493	\$0	\$2,312,493		

LEAD AGENCY		Clack	amas County						
PROJEC	CT NAME	Court	ney Ave Complete Street: Rive	r Rd - OR99E					
Proje	Project IDs			t Description			Project Type		
ODOT KEY	22131	On Cou	urtney Ave from River Rd to OR	99E construct se	eparated sidew	alks bike	Active		
MTIP ID	71097		es storm water management rain gardens ADA improvements and crosswalk Transpor nancements.						
RTP ID	11525								
Pł	nase	Year	Fund Type	Federal	Minimum	Other	Total Amount		
				Amount	Local Match	Amount			
Preliminary	engineering	2022	CMAQ - URBAN	\$921,814	\$105,506	\$0	\$1,027,320		
Purchase rig	ght of way	2024	CMAQ - URBAN	\$608,818	\$69,682	\$0	\$678,500		
Other		2024	CMAQ - URBAN	\$89,730	\$10,270	\$0	\$100,000		
Constructio	n	2026	CMAQ - URBAN	\$3,459,630	\$395,970	\$0	\$3,855,600		
			FY 21-26 Totals	\$5,079,992	\$581,428	\$0	\$5,661,420		
		E	stimated Project Cost (YOE\$)	\$5,079,992	\$581,428	\$0	\$5,661,420		



LEAD AGENCY		Clack	amas County						
PROJEC	CT NAME	Jennii	Jennings Ave: OR 99E to Oatfield Rd						
Proje	ect IDs		Projec	t Description			Project Type		
ODOT KEY	19276		uct sidewalk on the north side of	Pedestrian					
MTIP ID	70674		e road to provide safe bicycle and pedestrian facilities to connect local residents th nearby schools businesses and transportation options.						
RTP ID	11503								
Pł	nase	Year	Fund Type	Federal	Minimum	Other	Total Amount		
				Amount	Local Match	Amount			
Purchase rig	ght of way	2021	STP - Urban	\$897,322	\$102,703	\$0	\$1,000,025		
Constructio	n	2022	STP - Urban	\$1,749,994	\$200,295	\$1,237,694	\$3,187,983		
			FY 21-26 Totals	\$2,647,316	\$302,998	\$1,237,694	\$4,188,008		
			Prior Years' Totals	\$977,967	\$111,933	\$0	\$1,089,900		
	Estimated Project Cost (YOE\$) \$3,625,283 \$414,931 \$1,237,694								

LEAD AGENCY		Clacka	mas County						
PROJEC	CT NAME	S Redla	S Redland Rd: OR213 - Springwater Rd (Clackamas County)						
Proje	ect IDs		Project	t Description			Project Type		
ODOT KEY	21621		gh friction surface treatment		d edgeline/fog l	ine markings	Roadway and		
MTIP ID	71175	on curve	curves to improve driver control in this area. bridge						
RTP ID	12095	-							
Pł	nase	Year	Fund Type	Federal	Minimum	Other	Total Amount		
				Amount	Local Match	Amount			
Preliminary	engineering	2022	HSIP (92.22)	\$35,117	\$2,963	\$0	\$38,080		
Constructio	n	2023	HSIP (92.22)	\$273,228	\$23,050	\$0	\$296,278		
			FY 21-26 Totals	\$308,345	\$26,013	\$0	\$334,358		
		Est	timated Project Cost (YOE\$)	\$308,345	\$26,013	\$0	\$334,358		

LEAD AGENCY		Clack	amas County						
PROJEC	CT NAME	SE Joł	SE Johnson Creek Blvd: 79th Pl - 82nd Ave (Clackamas County)						
Proje	ect IDs		Projec	t Description			Project Type		
ODOT KEY	21636		a signal at 79th Ave. Allow only	Roadway and					
MTIP ID	71190	and the	Fred Meyer driveway to increa	bridge					
RTP ID	11763								
Pł	nase	Year	Fund Type	Federal	Minimum	Other	Total Amount		
				Amount	Local Match	Amount			
Preliminary	engineering	2021	HSIP (92.22)	\$110,690	\$9,338	\$0	\$120,028		
Purchase rig	ght of way	2022	HSIP (92.22)	\$127,539	\$10,760	\$0	\$138,299		
Constructio	n	2024	HSIP (92.22)	\$1,222,207	\$103,110	\$0	\$1,325,317		
			FY 21-26 Totals	\$1,460,436	\$123,208	\$0	\$1,583,644		
		E	stimated Project Cost (YOE\$)	\$1,460,436	\$123,208	\$0	\$1,583,644		



LEAD AGENCY		Clack	Clackamas County							
PROJEC	CT NAME	Syste	Systemic Signals and Illumination (Clackamas)							
Proje	ect IDs		Projec	t Description			Project Type			
ODOT KEY	20336		projects at various locations. W		Roadway and					
MTIP ID	70951		rk; bike and pedestrian improvements; ADA upgrades; signal work; signs; bridge mings; striping; medians; utility relocation; and other safety improvements.							
RTP ID	12095									
Ph	nase	Year	Fund Type	Federal	Minimum	Other	Total Amount			
				Amount	Local Match	Amount				
Constructio	n	2021	ACP0 (92.22%)	\$687,961	\$58,039	\$154,900	\$900,900			
			FY 21-26 Totals	\$687,961	\$58,039	\$154,900	\$900,900			
			Prior Years' Totals	\$325,444	\$13,888	\$13,568	\$352,900			
		E	stimated Project Cost (YOE\$)	\$1,013,405	\$71,927	\$168,468	\$1,253,800			

LEAD AGENCY		Clack	amas County						
PROJEC		Trolle	Trolley Tr Bridge: Portland Ave-Elack River Greenway Tr						
Proje	ect IDs		Projec	t Description			Project Type		
ODOT KEY	22139	Compl	ete project development NEPA	environmental	engineering pla	ns	Active		
MTIP ID	71089		pecifications and cost estimates to construct a new Trolley Trail Bridge across the Transportation Clackamas River						
RTP ID	10151								
Ph	lase	Year	Fund Type	Federal	Minimum	Other	Total Amount		
				Amount	Local Match	Amount			
Planning		2022	STBG-URBAN	\$1,228,800	\$140,642	\$0	\$1,369,442		
			FY 21-26 Totals	\$1,228,800	\$140,642	\$0	\$1,369,442		
		E	Stimated Project Cost (YOE\$)	\$1,228,800	\$140,642	\$0	\$1,369,442		

LEAD	AGENCY	Fores	st Grove							
PROJEC		Cound	Council Creek Tr: Douglas St-Hatfield Govt Ctr							
Proje	ect IDs		Projec	t Description			Project Type			
ODOT KEY	22130		ete Project activities to constru-				Active			
MTIP ID	71096	-	ong the PNWR corridor from Douglas St in Forest Grove east to Hillsboro Transportation tfield Government Center Max							
RTP ID	10806									
Pł	nase	Year	Fund Type	Federal Amount	Minimum Local Match	Other Amount	Total Amount			
Planning		2022	STBG-URBAN	\$1,345,950	\$154,050	\$0	\$1,500,000			
		<u>.</u>	FY 21-26 Totals	\$1,345,950	\$154,050	\$0	\$1,500,000			
		E	stimated Project Cost (YOE\$)	\$1,345,950	\$154,050	\$0	\$1,500,000			



LEAD AGENCY		Gresh	าลm						
PROJE	CT NAME	Lighting and Rectangular Rapid Flash Beacons (Gresham)							
Proj	ect IDs		Projec	t Description			Project Type		
ODOT KEY	21628		ighting and rectangular rapid f	•	RFBs) with warr	ning signs to	Roadway and		
MTIP ID	71182	increase	e visibility and improve safety for	or pedestrians			bridge		
RTP ID									
Pł	nase	Year	Fund Type	Federal	Minimum	Other	Total Amount		
				Amount	Local Match	Amount			
Preliminary	engineering	2021	HSIP (92.22)	\$62,095	\$5,239	\$0	\$67,334		
Purchase rig	ght of way	2022	HSIP (92.22)	\$5,821	\$491	\$0	\$6,312		
Constructio	n	2023	HSIP (92.22)	\$511,070	\$43,116	\$0	\$554,186		
			FY 21-26 Totals	\$578,986	\$48,846	\$0	\$627,832		
		E	stimated Project Cost (YOE\$)	\$578,986	\$48,846	\$0	\$627,832		

LEAD	AGENCY	Gresh	Gresham							
PROJECT NAME		NE Cle	NE Cleveland Ave.: SE Stark St - NE Burnside							
Proj	ect IDs		Projec	t Description			Project Type			
ODOT KEY	20808	Comple	te phase two of the project by	improving subs	standard section	n of	Roadway and			
MTIP ID	70878		nd Ave between Stark and Burr dewalks curbs and gutters to in	• • • •	-	bridge				
RTP ID	11096									
Pł	nase	Year	Fund Type	Federal	Minimum	Other	Total Amount			
				Amount	Local Match	Amount				
Purchase rig	ght of way	2021	CMAQ - URBAN	\$376,569	\$43,100	\$0	\$419,669			
Constructio	n	2022	CMAQ - URBAN	\$2,313,096	\$264,744	\$687,528	\$3,265,368			
FY 21-26 Totals				\$2,689,665	\$307,844	\$687,528	\$3,685,037			
			Prior Years' Totals	\$451,491	\$51,675	\$0	\$503,166			
		E	Estimated Project Cost (YOE\$) \$3,141,156 \$359,519 \$687,528				\$4,188,203			

LEAD	AGENCY	Gresh	nam						
PROJEC	CT NAME	NW D	NW Division Complete St Phase I: Wallula Ave - Birdsdale Ave						
Proje	ect IDs		Projec	t Description			Project Type		
ODOT KEY	16986	Phase 2	1 (of 2 phases) to extend NW D	ivision St betwe	en NW Wallula	Ave and NW	Active		
MTIP ID	70542		le Ave with active transportation ements sidewalks (gap fills) curl			A	Transportation		
RTP ID									
Pł	nase	Year	Fund Type	Federal	Minimum	Other	Total Amount		
				Amount	Local Match	Amount			
Purchase rig	ght of way	2022	CMAQ - URBAN	\$1,076,760	\$123,240	\$0	\$1,200,000		
Other		2022	CMAQ - URBAN	\$89,730	\$10,270	\$0	\$100,000		
Constructio	n	2024	CMAQ - URBAN	\$3,361,733	\$384,765	\$720,172	\$4,466,670		
FY 21-26 Totals				\$4,528,223	\$518,275	\$720,172	\$5,766,670		
			Prior Years' Totals	\$1,053,017	\$120,522	\$120,551	\$1,294,090		
	Estimated Project Cost (YOE\$)				\$638,797	\$840,723	\$7,060,760		



LEAD AGENCY		Gres	nam						
PROJEC	CT NAME	SE 24	SE 242nd/Hogan: NE Burnside - E. Powell (Gresham)						
Proje	ect IDs		Projec	t Description			Project Type		
ODOT KEY	ODOT KEY 19120 Operational improvements signal upg				nd pedestrian ir	nprovements	Roadway and		
MTIP ID	70799	_					bridge		
RTP ID	12095								
Pł	nase	Year	Fund Type	Federal Amount	Minimum Local Match	Other Amount	Total Amount		
Constructio	n	2021	AC-STBGS	\$1,025,001	\$117,316	\$1,407,683	\$2,550,000		
FY 21-26 Totals				\$1,025,001	\$117,316	\$1,407,683	\$2,550,000		
			Prior Years' Totals	\$475,000	\$54,366	\$1,101,022	\$1,630,388		
		E	Estimated Project Cost (YOE\$) \$1,500,001 \$171,682 \$2,508,705				\$4,180,388		

LEAD	AGENCY	Нарр	Happy Valley							
PROJECT NAME		SE 12	SE 129th Avenue - Bike Lane and Sidewalk Project							
Proje	ect IDs		Projec	t Description			Project Type			
ODOT KEY	19280	The pro	oject will build a sidewalk and a	dd bike lanes a	long SE 129th A	venue.	Active			
MTIP ID	70683						Transportation			
RTP ID	10081	-								
Pł	nase	Year	Fund Type	Federal	Minimum	Other	Total Amount			
				Amount	Local Match	Amount				
Constructio	n	2021	OTHER	\$0	\$0	\$1,015,372	\$1,015,372			
Constructio	n	2021	STP - Urban	\$1,738,727	\$199,005	\$0	\$1,937,732			
Constructio	n	2021	TAP Metro	\$318,740	\$36,481	\$0	\$355,221			
FY 21-26 Totals			\$2,057,467	\$235,486	\$1,015,372	\$3,308,325				
			Prior Years' Totals	\$1,048,173	\$119,969	\$0	\$1,168,142			
		E	stimated Project Cost (YOE\$)	\$3,105,640	\$355,455	\$1,015,372	\$4,476,467			

LEAD /	AGENCY	Metr	0						
PROJEC	CT NAME	Corric	Corridor and Systems Planning (2020)						
Proje	ect IDs		Projec	t Description			Project Type		
ODOT KEY	20888		ors and Systems Planning Progra	•	-		System/corridor		
MTIP ID	70871		rs. Emphasizes the integration of I system needs functions desire		•		planning		
RTP ID	11103	investm	ient strategies.	-					
Ph	nase	Year	Fund Type	Federal Amount	Minimum Local Match	Other Amount	Total Amount		
Planning		2021	STBG-URBAN	\$404,234	\$46,266	\$0	\$450,500		
			FY 21-26 Totals	\$404,234	\$46,266	\$0	\$450,500		
		E	stimated Project Cost (YOE\$)	\$404,234	\$46,266	\$0	\$450,500		



LEAD AGENCY		Metro	Metro							
PROJEC	CT NAME	Corrid	Corridor and Systems Planning (2021)							
Proje	ect IDs		Projec	t Description			Project Type			
ODOT KEY 20889 Corridors and Systems Planning Pro				am conducts pla	anning level wo	rk in	System/corridor			
MTIP ID	70871		rs. Emphasizes the integration of system needs functions desire				planning			
RTP ID			ent strategies.	Į.						
Pł	nase	Year	Fund Type	Federal Amount	Minimum Local Match	Other Amount	Total Amount			
Planning		2021	STBG-URBAN	\$571,070	\$65,362	\$0	\$636,432			
FY 21-26 Total			FY 21-26 Totals	\$571,070	\$65,362	\$0	\$636,432			
		E	stimated Project Cost (YOE\$)	\$571,070	\$65,362	\$0	\$636,432			

LEAD /	AGENCY	Metr	0				Metro						
PROJEC		Freig	Freight and Economic Development Planning (FFY 2022)										
Project IDs			Project	t Description			Project Type						
ODOT KEY	22145	Region	al planning to support freight sy	ystems planning	Freight								
MTIP ID	71118	develop	oment planning activities.										
RTP ID													
Ph	nase	Year	Fund Type	Federal	Minimum	Other	Total Amount						
				Amount	Local Match	Amount							
Planning		2022	STBG-URBAN	\$74,263	\$8,500	\$0	\$82,763						
FY 21-26 Totals				\$74,263	\$8,500	\$0	\$82,763						
		E	stimated Project Cost (YOE\$)	\$74,263	\$8,500	\$0	\$82,763						

LEAD	AGENCY	Metr	0		Metro							
PROJEC		Freigh	Freight and Economic Development Planning (FFY 2023)									
Proje	ect IDs		Projec	t Description			Project Type					
ODOT KEY	22146	-	al planning to support freight s	ystems planning		Freight						
MTIP ID	71119	develop	elopment planning activities.									
RTP ID		_										
Pł	nase	Year	Fund Type	Federal Amount	Minimum Local Match	Other Amount	Total Amount					
Planning		2023	STBG-URBAN	\$76,491	\$8,755	\$0	\$85,246					
			FY 21-26 Totals	\$76,491	\$8,755	\$0	\$85,246					
		E	stimated Project Cost (YOE\$)	\$76,491	\$8,755	\$0	\$85,246					



LEAD AGENCY		Metro	)							
PROJEC	T NAME	Freigh	Freight and Economic Development Planning (FFY 2024)							
Proje	ect IDs		Project	t Description			Project Type			
ODOT KEY					g and economic		Freight			
MTIP ID	71120	develop	ment planning activities.							
RTP ID										
Ph	lase	Year	Fund Type	Federal Amount	Minimum Local Match	Other Amount	Total Amount			
Planning		2024	STBG-URBAN	\$78,786	\$9,017	\$0	\$87,803			
			FY 21-26 Totals	\$78,786	\$9,017	\$0	\$87,803			
		E	stimated Project Cost (YOE\$)	\$78,786	\$9,017	\$0	\$87,803			

LEAD A	AGENCY	Metr	0	Metro						
PROJEC	T NAME	Next Corridor Planning (FFY 2022)								
Proje	ect IDs		Projec	t Description			Project Type			
ODOT KEY	22154	Funds	to contribute toward developm	ent of prioritize	ed transportatio	n	System/corridor			
MTIP ID	71111	improv	provements and funding strategy for the region's next priority corridor.							
RTP ID		_								
Ph	lase	Year	Fund Type	Federal	Minimum	Other	Total Amount			
				Amount	Local Match	Amount				
Planning		2022	STBG-URBAN	\$588,202	\$67,322	\$0	\$655,524			
FY 21-26 Totals				\$588,202	\$67,322	\$0	\$655,524			
		E	Stimated Project Cost (YOE\$)	\$588,202	\$67,322	\$0	\$655,524			

LEAD AGENCY		Metr	0							
PROJEC	T NAME	Next	Next Corridor Planning (FFY 2023)							
Proje	ect IDs		Projec	t Description			Project Type			
ODOT KEY	22155		to contribute toward developm				System/corridor			
MTIP ID	71112	improv	ements and funding strategy fo	r the region's n	ext priority corr	idor.	planning			
RTP ID		-								
Ph	lase	Year	Fund Type	Federal Amount	Minimum Local Match	Other Amount	Total Amount			
Planning		2023	STBG-URBAN	\$605,848	\$69,342	\$0	\$675,190			
FY 21-26				\$605,848	\$69,342	\$0	\$675,190			
		E	stimated Project Cost (YOE\$)	\$605,848	\$69,342	\$0	\$675,190			



LEAD AGENCY		Metr	0							
PROJEC	CT NAME	Next	Next Corridor Planning (FFY 2024)							
Proje	ect IDs		Projec	t Description			Project Type			
ODOT KEY	22156		to contribute toward developm	-			System/corridor			
MTIP ID	71113	improv	ements and funding strategy fo	r the region's n	ext priority corr	idor.	planning			
RTP ID										
Pł	nase	Year	Fund Type	Federal Amount	Minimum Local Match	Other Amount	Total Amount			
Planning		2024	STBG-URBAN	\$624,024	\$71,422	\$0	\$695,446			
FY 21-26 Totals				\$624,024	\$71,422	\$0	\$695,446			
		E	stimated Project Cost (YOE\$)	\$624,024	\$71,422	\$0	\$695,446			

LEAD	AGENCY	Metro	Metro							
PROJE	CT NAME	Portla	Portland Metro Planning SFY22							
Project IDs			Projec	t Description			Project Type			
ODOT KEY	20597	Portlan	d Metro MPO planning funds f	or Federal fisca	l year 2021. Pro	jects will be	Other			
MTIP ID	70986	selected	in the future through the MPO	O process.						
RTP ID										
PI	nase	Year	Fund Type	Federal	Minimum	Other	Total Amount			
				Amount	Local Match	Amount				
Planning		2021	Metro PL (5303)	\$618,917	\$70,838	\$0	\$689,755			
Planning		2021	Metro Planning (Z450)	\$1,907,827	\$218,359	\$0	\$2,126,186			
FY 21-26 Totals			\$2,526,744	\$289,197	\$0	\$2,815,941				
		Es	stimated Project Cost (YOE\$)	\$2,526,744	\$289,197	\$0	\$2,815,941			

LEAD	AGENCY	Metr	0							
PROJEC	PROJECT NAME		Portland Metro Planning SFY23							
Proje	Project IDs		Projec	t Description			Project Type			
ODOT KEY	21839	Portlar	nd Metro MPO planning funds f	or SFY 23 (FFY2	022). Projects v	vill be	Other			
MTIP ID	71224	selected	d and support the annual Metro	o Unified Planni	ng Work Progra	am (UPWP).				
RTP ID	11103									
Pł	nase	Year	Fund Type	Federal	Minimum	Other	Total Amount			
				Amount	Local Match	Amount				
Planning		2022	Metro PL (5303)	\$608,621	\$69,659	\$0	\$678,280			
Planning		2022	Metro Planning (Z450)	\$2,108,492	\$241,326	\$0	\$2,349,818			
FY 21-26 Totals				\$2,717,113	\$310,985	\$0	\$3,028,098			
Estimated Project Cost (YOE\$)				\$2,717,113	\$310,985	\$0	\$3,028,098			



LEAD	AGENCY	Metro	)							
PROJE	CT NAME	Portla	Portland Metro Planning SFY24							
Proj	Project IDs		Projec	t Description			Project Type			
ODOT KEY	21849	Portland	d Metro MPO planning funds f	or SFY 24 (FFY 2	2023). Projects v	will be	Other			
MTIP ID	71225	selected	and support the annual Metro	o Unified Planni	ing Work Progra	am (UPWP)				
RTP ID	11103									
PI	nase	Year	Fund Type	Federal	Minimum	Other	Total Amount			
				Amount	Local Match	Amount				
Planning		2023	Metro PL (5303)	\$620,694	\$71,041	\$0	\$691,735			
Planning		2023	Metro Planning (Z450)	\$2,107,855	\$241,253	\$0	\$2,349,108			
	FY 21-26 Totals			\$2,728,549	\$312,294	\$0	\$3,040,843			
		Es	stimated Project Cost (YOE\$)	\$2,728,549	\$312,294	\$0	\$3,040,843			

LEAD AGENCY		Metro	Metro							
PROJE	CT NAME	Portland Metro Planning SFY25								
Proj	ect IDs		Projec	t Description			Project Type			
ODOT KEY	21860	Portlan	d Metro MPO planning funds f							
MTIP ID	71226	selected	cted and support the annual Metro Unified Planning Work Program (UPWP)							
RTP ID										
Pł	nase	Year	Fund Type	Federal	Minimum	Other	Total Amount			
				Amount	Local Match	Amount				
Planning		2024	Metro PL (5303)	\$632,761	\$72,422	\$0	\$705,183			
Planning		2024	Metro Planning (Z450)	\$2,107,223	\$241,181	\$0	\$2,348,404			
FY 21-26 Totals				\$2,739,984	\$313,603	\$0	\$3,053,587			
		E	stimated Project Cost (YOE\$)	\$2,739,984	\$313,603	\$0	\$3,053,587			

LEAD AGENCY		Metr	0							
PROJEC	CT NAME	Regio	Regional Freight Studies							
Proje	ect IDs		Projec	t Description			Project Type			
ODOT KEY	20897	Region	al freight and economic develo	Roadway and						
MTIP ID	70889						bridge			
RTP ID	11103									
Ph	nase	Year	Fund Type	Federal Amount	Minimum Local Match	Other Amount	Total Amount			
Planning		2021	STBG-URBAN	\$200,000	\$22,891	\$0	\$222,891			
			FY 21-26 Totals	\$200,000	\$22,891	\$0	\$222,891			
		E	stimated Project Cost (YOE\$)	\$200,000	\$22,891	\$0	\$222,891			



LEAD AGENCY		Metr	0			Metro						
PROJEC	CT NAME	Regio	Regional MPO Planning (2021)									
Proje	ect IDs		Projec	t Description			Project Type					
ODOT KEY	20877	Fundin	g for Metro to meet Metropoli	tan Planning Or	ganization man	dates	Other					
MTIP ID	70872	establis	hed through the federal regula	tions.								
RTP ID												
Ph	lase	Year	Fund Type	Federal Amount	Minimum Local Match	Other Amount	Total Amount					
Planning		2021	STBG-URBAN	\$1,359,877	\$155,644	\$0	\$1,515,521					
FY 21-26 Totals				\$1,359,877	\$155,644	\$0	\$1,515,521					
Estimated Project Cost (YOE				\$1,359,877	\$155,644	\$0	\$1,515,521					

LEAD A	AGENCY	Metr	0	Metro						
PROJEC		Regio	Regional MPO Planning (FFY 2022)							
Proje	ect IDs		Projec	t Description			Project Type			
ODOT KEY	22151	Fundin	g to support transportation pla	nning activities	and maintain c	ompliance	<b>Regional Program</b>			
MTIP ID	71131	with fe	deral planning regulations.							
RTP ID										
Ph	nase	Year	Fund Type	Federal	Minimum	Other	Total Amount			
				Amount	Local Match	Amount				
Planning		2022	STBG-URBAN	\$1,400,673	\$160,313	\$0	\$1,560,986			
FY 21-26 Totals				\$1,400,673	\$160,313	\$0	\$1,560,986			
		E	Estimated Project Cost (YOE\$)	\$1,400,673	\$160,313	\$0	\$1,560,986			

LEAD A	LEAD AGENCY		0						
PROJEC	PROJECT NAME		Regional MPO Planning (FFY 2023)						
Proje	ect IDs		Projec	t Description			Project Type		
ODOT KEY	22152		g to support transportation pla	nning activities	and maintain c	ompliance	Regional Program		
MTIP ID	71132	with fee	deral planning regulations.						
RTP ID									
Ph	lase	Year	Fund Type	Federal	Minimum	Other	Total Amount		
				Amount	Local Match	Amount			
Planning		2023	STBG-URBAN	\$1,442,694	\$165,123	\$0	\$1,607,817		
FY 21-26 Totals				\$1,442,694	\$165,123	\$0	\$1,607,817		
		E	Estimated Project Cost (YOE\$)	\$1,442,694	\$165,123	\$0	\$1,607,817		



LEAD AGENCY		Metro	Metro							
PROJEC	CT NAME	Regio	Regional MPO Planning (FFY 2024)							
Proje	ect IDs		Projec	t Description			Project Type			
ODOT KEY	22153		g to support transportation pla	nning activities	and maintain c	ompliance	Regional Program			
MTIP ID	71133	with fec	leral planning regulations.							
RTP ID		_								
Ph	nase	Year	Fund Type	Federal Amount	Minimum Local Match	Other Amount	Total Amount			
Planning		2024	STBG-URBAN	\$1,485,975	\$170,076	\$0	\$1,656,051			
FY 21-26 Totals				\$1,485,975	\$170,076	\$0	\$1,656,051			
		E	stimated Project Cost (YOE\$)	\$1,485,975	\$170,076	\$0	\$1,656,051			

LEAD	AGENCY	Metr	0						
PROJEC		Regio	nal Travel Options (2020)						
Proje	ect IDs		Projec	t Description			Project Type		
ODOT KEY	20879		gional Travel Options (RTO) pro	•	-	help	Regional travel		
MTIP ID	70873	diversif	y trip choices reduce pollution	and improve me	obility.		options		
RTP ID	11054	_							
Pł	nase	Year	Fund Type	Federal	Minimum	Other	Total Amount		
				Amount	Local Match	Amount			
Other		2021	STBG-URBAN	\$2,598,451	\$297,404	\$0	\$2,895,855		
FY 21-26 Totals			\$2,598,451	\$297,404	\$0	\$2,895,855			
			Estimated Project Cost (YOE\$)	\$2,598,451	\$297,404	\$0	\$2,895,855		

LEAD A	AGENCY	Metr	0								
PROJEC	T NAME	Regio	Regional Travel Options (2021)								
Proje	ect IDs		Projec	t Description			Project Type				
ODOT KEY	20880		gional Travel Options (RTO) pro	•	•	help	Regional travel				
MTIP ID	70873	diversif	y trip choices reduce pollution	and improve me	obility.		options				
RTP ID		-									
Ph	lase	Year	Fund Type	Federal Amount	Minimum Local Match	Other Amount	Total Amount				
Other		2021	STBG-URBAN	\$2,676,405	\$306,327	\$0	\$2,982,732				
			FY 21-26 Totals	\$2,676,405	\$306,327	\$0	\$2,982,732				
		E	stimated Project Cost (YOE\$)	\$2,676,405	\$306,327	\$0	\$2,982,732				



LEAD AGENCY		Metr	Metro							
PROJEC	CT NAME	Regio	Regional Travel Options (RTO) program (FFY 2022)							
Proje	ect IDs		Projec	t Description			Project Type			
ODOT KEY 22157 The Regional Travel Options (RTO) p			gional Travel Options (RTO) pro	gram implemei	nts strategies to	o help	<b>Regional Program</b>			
MTIP ID	71106	diversif	y trip choices reduce pollution	and improve m	obility.					
RTP ID										
Pł	nase	Year	Fund Type	Federal Amount	Minimum Local Match	Other Amount	Total Amount			
Other		2022	STBG-URBAN	\$2,756,697	\$315,516	\$0	\$3,072,213			
FY 21-26 Totals				\$2,756,697	\$315,516	\$0	\$3,072,213			
		E	stimated Project Cost (YOE\$)	\$2,756,697	\$315,516	\$0	\$3,072,213			

LEAD	AGENCY	Metr	0			Metro							
PROJEC		Regio	Regional Travel Options (RTO) program (FFY 2023)										
Proje	ect IDs		Projec	t Description			Project Type						
ODOT KEY	22158		gional Travel Options (RTO) pro		-	help	Regional Program						
MTIP ID	71107	diversif	y trip choices reduce pollution										
RTP ID													
Pł	nase	Year	Fund Type	Federal	Minimum	Other	Total Amount						
				Amount	Local Match	Amount							
Other		2023	STBG-URBAN	\$2,839,398	\$324,982	\$0	\$3,164,380						
FY 21-26 Totals				\$2,839,398	\$324,982	\$0	\$3,164,380						
		E	stimated Project Cost (YOE\$)	\$2,839,398	\$324,982	\$0	\$3,164,380						

LEAD	AGENCY	Metr	Metro							
PROJEC		Regio	nal Travel Options (RTO) prog	am (FFY 2024)						
Proje	ect IDs		Projec	t Description			Project Type			
ODOT KEY	22159		gional Travel Options (RTO) pro	• •	-	help	<b>Regional Program</b>			
MTIP ID	71108	diversif	versify trip choices reduce pollution and improve mobility.							
RTP ID										
Pł	nase	Year	Fund Type	Federal Amount	Minimum Local Match	Other Amount	Total Amount			
Other		2024	STBG-URBAN	\$2,924,580	\$334,731	\$0	\$3,259,311			
			FY 21-26 Totals	\$2,924,580	\$334,731	\$0	\$3,259,311			
		E	Estimated Project Cost (YOE\$)	\$2,924,580	\$334,731	\$0	\$3,259,311			



LEAD AGENCY		Metr	0	Metro							
PROJEC	CT NAME	Safe F	Safe Routes to Schools program (FFY 2022)								
Proje	ect IDs		Projec	t Description			Project Type				
ODOT KEY	22160		tes through planning funding a				Regional Program				
MTIP ID	71109	to safel	y affordably and efficiently acce	ess school by w	alking biking an	d transit.					
RTP ID											
Ph	nase	Year	Fund Type	Federal Amount	Minimum Local Match	Other Amount	Total Amount				
Other		2022	STBG-URBAN	\$530,450	\$60,712	\$0	\$591,162				
			FY 21-26 Totals	\$530,450	\$60,712	\$0	\$591,162				
		E	stimated Project Cost (YOE\$)	\$530,450	\$60,712	\$0	\$591,162				

LEAD	AGENCY	Metr	0	Metro							
PROJEC		Safe F	Safe Routes to Schools program (FFY 2023)								
Proje	ect IDs		Projec	t Description			Project Type				
ODOT KEY	22161		01 0 0	g and outreach activities the ability for youth Regional Program							
MTIP ID	71114	to safel	y affordably and efficiently acce								
RTP ID		_									
Pł	nase	Year	Fund Type	Federal	Minimum	Other	Total Amount				
				Amount	Local Match	Amount					
Other		2023	STBG-URBAN	\$546,364	\$62,534	\$0	\$608,898				
FY 21-26 Totals				\$546,364	\$62,534	\$0	\$608,898				
		E	stimated Project Cost (YOE\$)	\$546,364	\$62,534	\$0	\$608,898				

LEAD	AGENCY	Metr	0							
PROJEC		Safe F	Safe Routes to Schools program (FFY 2024)							
Proje	ect IDs		Projec	t Description			Project Type			
ODOT KEY	22162		tes through planning funding a				Regional Program			
MTIP ID	71110	to safel	o safely affordably and efficiently access school by walking biking and transit.							
RTP ID										
Ph	nase	Year	Fund Type	Federal	Minimum	Other	Total Amount			
				Amount	Local Match	Amount				
Other		2024	STBG-URBAN	\$562,754	\$64,410	\$0	\$627,164			
			FY 21-26 Totals	\$562,754	\$64,410	\$0	\$627,164			
		E	stimated Project Cost (YOE\$)	\$562,754	\$64,410	\$0	\$627,164			



LEAD AGENCY		Metro	0							
PROJEC	CT NAME	Statev	Statewide Travel Survey							
Proje	ect IDs		Project	t Description			Project Type			
ODOT KEY	22172	Contrib	oution to statewide travel surve	y to inform trav	vel forecasting r	nodels.	Other			
MTIP ID	71105									
RTP ID		-								
Pł	nase	Year	Fund Type	Federal	Minimum	Other	Total Amount			
				Amount	Local Match	Amount				
Other		2022	STBG-URBAN	\$350,000	\$40,059	\$0	\$390,059			
FY 21-26 Totals				\$350,000	\$40,059	\$0	\$390,059			
		E	stimated Project Cost (YOE\$)	\$350,000	\$40,059	\$0	\$390,059			

LEAD	AGENCY	Metro	Metro							
PROJEC		Trans	Transit Oriented Development (TOD) program (FFY 2022)							
Proje	ect IDs		Projec	t Description			Project Type			
ODOT KEY	22163	Partnei	r with developers and local juris	sdictions to attr	act private dev	elopment	Transit oriented			
MTIP ID	71102		insit stations to reduce auto tri I transit investments.	ps and improve	the cost-effect	iveness of	development			
RTP ID										
Pł	nase	Year	Fund Type	Federal	Minimum	Other	Total Amount			
				Amount	Local Match	Amount				
Other		2022	STBG-URBAN	\$3,495,507	\$400,076	\$0	\$3,895,583			
		· · ·	FY 21-26 Totals	\$3,495,507	\$400,076	\$0	\$3,895,583			
		E	stimated Project Cost (YOE\$)	\$3,495,507	\$400,076	\$0	\$3,895,583			

LEAD	AGENCY	Metr	Metro							
PROJE	CT NAME	Trans	it Oriented Development (TOD	) program (FFY	2023)					
Proj	ect IDs		Projec	t Description			Project Type			
ODOT KEY	22164		r with developers and local juris		•	•	Transit oriented			
MTIP ID	71103		ansit stations to reduce auto tri I transit investments.	development						
RTP ID			······							
Pł	nase	Year	Fund Type	Federal Amount	Minimum Local Match	Other Amount	Total Amount			
Other		2023	STBG-URBAN	\$3,600,373	\$412,079	\$0	\$4,012,452			
			FY 21-26 Totals	\$3,600,373	\$412,079	\$0	\$4,012,452			
		E	stimated Project Cost (YOE\$)	\$3,600,373	\$412,079	\$0	\$4,012,452			



LEAD A	AGENCY	Metro								
PROJEC	T NAME	Transit	Transit Oriented Development (TOD) program (FFY 2024)							
Proje	ect IDs		Projec	t Description			Project Type			
ODOT KEY	22165	Partner w	vith developers and local juris	sdictions to attr	act private deve	elopment	Transit oriented			
MTIP ID	71104		sit stations to reduce auto tri ransit investments.	ps and improve	the cost-effecti	veness of	development			
RTP ID		0	Bondi d'ansientestatestat							
Ph	lase	Year	Fund Type	Federal Amount	Minimum Local Match	Other Amount	Total Amount			
Other		2024	STBG-URBAN	\$3,708,384	\$424,441	\$0	\$4,132,825			
			FY 21-26 Totals	\$3,708,384	\$424,441	\$0	\$4,132,825			
		Est	imated Project Cost (YOE\$)	\$3,708,384	\$424,441	\$0	\$4,132,825			

LEAD	AGENCY	Metr	0							
PROJEC		Trans	Transit Oriented Development Program (2020)							
Proje	ect IDs		Projec	t Description			Project Type			
ODOT KEY 20882 Local fund portion Metro receives to the a							Transit oriented development			
MTIP ID	70874		nds exchange. The TOD program works directly with developers and local risdictions to create vibrant downtowns main streets and station areas by							
RTP ID	10855	helping	elping to change land use							
Pł	nase	Year	Fund Type	Federal	Minimum	Other	Total Amount			
				Amount	Local Match	Amount				
Other		2021	LOCAL	\$0	\$0	\$3,286,135	\$3,286,135			
FY 21-26 Totals				\$0	\$0	\$3,286,135	\$3,286,135			
		E	stimated Project Cost (YOE\$)	\$0	\$0	\$3,286,135	\$3,286,135			

LEAD /	AGENCY	Metr	0							
PROJEC	CT NAME	Trans	Transit Oriented Development Program (2021)							
Proje	ect IDs		Projec	t Description			Project Type			
ODOT KEY	20883						Transit oriented			
MTIP ID	70874		rant downtowns main streets and station areas by helping to change land use development de							
RTP ID	10855									
Ph	nase	Year	Fund Type	Federal Amount	Minimum Local Match	Other Amount	Total Amount			
Other		2021	LOCAL	\$0	\$0	\$3,393,696	\$3,393,696			
FY 21-26 Totals				\$0	\$0	\$3,393,696	\$3,393,696			
		E	stimated Project Cost (YOE\$)	\$0	\$0	\$3,393,696	\$3,393,696			



LEAD	AGENCY	Metro								
PROJEC	CT NAME	Transp	Transportation System Management & Operations (TSMO) Program 2018							
Proje	ect IDs		Projec	t Description			Project Type			
ODOT KEY	19289		nsportation System Manageme	•			Transportation			
MTIP ID	70671		ites both the planning and imp ment and operations strategies				System Management			
RTP ID	11104	-	nd goods.				Operations			
Pł	nase	Year	Fund Type	Federal Amount	Minimum Local Match	Other Amount	Total Amount			
Other		2021	STP - Urban	\$200,000	\$22,891	\$0	\$222,891			
FY 21-26 Totals				\$200,000	\$22,891	\$0	\$222,891			
		Es	timated Project Cost (YOE\$)	\$200,000	\$22,891	\$0	\$222,891			

LEAD	AGENCY	Metr	0							
PROJEC	CT NAME	Trans	Transportation System Mgmt Operations/ITS (2019)							
Proje	ect IDs		Projec	t Description			Project Type			
ODOT KEY	20884	Provide	e strategic and collaborative pro	ogram manager	ment including	coordination	Transportation			
MTIP ID	70875	of activ	ities for TransPort TSMO comm	ittee;			System Management			
RTP ID	11104						Operations			
Pł	nase	Year	Fund Type	Federal	Minimum	Other	Total Amount			
				Amount	Local Match	Amount				
Other		2021	STBG-URBAN	\$1,693,574	\$193,837	\$0	\$1,887,411			
FY 21-26 Totals				\$1,693,574	\$193,837	\$0	\$1,887,411			
		E	stimated Project Cost (YOE\$)	\$1,693,574	\$193,837	\$0	\$1,887,411			

LEAD	AGENCY	Metr	0							
PROJEC		Trans	Transportation System Mgmt Operations/ITS (2020)							
Proje	ect IDs		Projec	t Description			Project Type			
ODOT KEY	20885		e strategic and collaborative pro	• •	ment including o	coordination	Transportation			
MTIP ID	70875	of activ	activities for TransPort TSMO committee; Sys Mana							
RTP ID	11104						Operations			
Pł	Phase		Fund Type	Federal Amount	Minimum Local Match	Other Amount	Total Amount			
Other		2021	STBG-URBAN	\$1,744,598	\$199,677	\$0	\$1,944,275			
FY 21-26 Totals				\$1,744,598	\$199,677	\$0	\$1,944,275			
		E	stimated Project Cost (YOE\$)	\$1,744,598	\$199,677	\$0	\$1,944,275			



LEAD	LEAD AGENCY		Metro							
PROJEC	CT NAME	Trans	Transportation System Mgmt Operations/ITS (2021)							
Proje	ect IDs		Projec	t Description			Project Type			
ODOT KEY	20886	Provide	e strategic and collaborative pro	ogram manager	ment including	coordination	Transportation			
MTIP ID	70875	of activ	ities for TransPort TSMO comm		System Management					
RTP ID	11104						Operations			
Pł	nase	Year	Fund Type	Federal	Minimum	Other	Total Amount			
				Amount	Local Match	Amount				
Other		2021	STBG-URBAN	\$1,801,828	\$206,227	\$0	\$2,008,055			
FY 21-26 Totals				\$1,801,828	\$206,227	\$0	\$2,008,055			
		E	stimated Project Cost (YOE\$)	\$1,801,828	\$206,227	\$0	\$2,008,055			

LEAD	AGENCY	Metr	0	Metro							
PROJEC		TSMC	TSMO Administration (FFY 2022)								
Proje	ect IDs		Projec	t Description			Project Type				
ODOT KEY	22169	Admini	istration of the regional TSMO p	program; provid	ling program st	rategy and	Transportation				
MTIP ID	71124	directio	on administration of grant alloca	System Management							
RTP ID							Operations				
Pł	nase	Year	Fund Type	Federal	Minimum	Other	Total Amount				
				Amount	Local Match	Amount					
Other		2022	STBG-URBAN	\$188,707	\$21,598	\$0	\$210,305				
			FY 21-26 Totals	\$188,707	\$21,598	\$0	\$210,305				
		E	stimated Project Cost (YOE\$)	\$188,707	\$21,598	\$0	\$210,305				

LEAD /	AGENCY	Metr	0							
PROJEC	T NAME	TSMC	TSMO Administration (FFY 2023)							
Proje	ect IDs		Projec	t Description			Project Type			
ODOT KEY	22170		istration of the regional TSMO p	•		•.	Transportation			
MTIP ID	71125	commit	n administration of grant allocate.	ations and staff	ing of the Trans	port	System Management			
RTP ID							Operations			
Ph	lase	Year	Fund Type	Federal Amount	Minimum Local Match	Other Amount	Total Amount			
Other		2023	STBG-URBAN	\$194,369	\$22,246	\$0	\$216,615			
			FY 21-26 Totals	\$194,369	\$22,246	\$0	\$216,615			
		E	stimated Project Cost (YOE\$)	\$194,369	\$22,246	\$0	\$216,615			



LEAD	AGENCY	Metro	Metro							
PROJEC	CT NAME	TSMO	TSMO Administration (FFY 2024)							
Proje	ect IDs		Project	t Description			Project Type			
ODOT KEY	22171		stration of the regional TSMO p	•	•. •	•.	Transportation			
MTIP ID	71126	direction committ	n administration of grant alloca ee.	itions and staff	ing of the Trans	port	System Management			
RTP ID										
Pł	nase	Year	Fund Type	Federal Amount	Minimum Local Match	Other Amount	Total Amount			
Other		2024	STBG-URBAN	\$200,200	\$22,914	\$0	\$223,114			
FY 21-26 Totals				\$200,200	\$22,914	\$0	\$223,114			
		Es	stimated Project Cost (YOE\$)	\$200,200	\$22,914	\$0	\$223,114			

LEAD	AGENCY	Metr	0								
PROJEC		TSMC	TSMO Program Sub-allocation Funds (FFY 2022)								
Project IDs			Projec	t Description			Project Type				
ODOT KEY	22166	Region	al Transportation System Mana	agement & Oper	rations (TSMO)	program.	Transportation				
MTIP ID	71115	-					System Management				
RTP ID			Operations								
Pł	nase	Year	Fund Type	Federal	Minimum	Other	Total Amount				
				Amount	Local Match	Amount					
Other		2022	STBG-URBAN	\$1,667,158	\$190,814	\$0	\$1,857,972				
			FY 21-26 Totals	\$1,667,158	\$190,814	\$0	\$1,857,972				
		E	stimated Project Cost (YOE\$)	\$1,667,158	\$190,814	\$0	\$1,857,972				

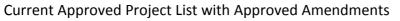
LEAD	AGENCY	Metr	0							
PROJEC		TSMC	TSMO Program Sub-allocation Funds (FFY 2023)							
Proje	ect IDs		Projec	t Description			Project Type			
ODOT KEY	22167	Region	al Transportation System Mana	agement & Ope	rations (TSMO)	program.	Transportation			
MTIP ID	71116	-					System Management			
RTP ID			Operations							
Ph	nase	Year	Fund Type	Federal	Minimum	Other	Total Amount			
				Amount	Local Match	Amount				
Other		2023	STBG-URBAN	\$1,717,173	\$196,538	\$0	\$1,913,711			
			FY 21-26 Totals	\$1,717,173	\$196,538	\$0	\$1,913,711			
	Estimated Project Cost (YOE\$)				\$196,538	\$0	\$1,913,711			



LEAD A	AGENCY	Metr	Metro							
PROJEC	T NAME	TSMC	TSMO Program Sub-allocation Funds (FFY 2024)							
Proje	ect IDs		Projec	t Description			Project Type			
ODOT KEY	22168	Region	al Transportation System Mana	igement & Ope	rations program	1.	Transportation System			
MTIP ID	71117						Management			
RTP ID							Operations			
Ph	ase	Year	Fund Type	Federal Amount	Minimum Local Match	Other Amount	Total Amount			
Other		2024	STBG-URBAN	\$1,768,688	\$202,434	\$0	\$1,971,122			
			FY 21-26 Totals	\$1,768,688	\$202,434	\$0	\$1,971,122			
		E	stimated Project Cost (YOE\$)	\$1,768,688	\$202,434	\$0	\$1,971,122			

LEAD	LEAD AGENCY		Metro							
PROJEC		Willan	Willamette Greenway Trail: Columbia Blvd Bridge							
Proje	ect IDs		Projec	t Description			Project Type			
ODOT KEY	18832		ict a bicycle and pedestrian bri	-			Trail			
MTIP ID	70774		on of the Willamette Greenway termini in Chimney Park to the							
RTP ID		-	olumbia Slough.		-					
Pł	nase	Year	Fund Type	Federal	Minimum	Other	Total Amount			
				Amount	Local Match	Amount				
Purchase rig	ght of way	2021	OTHER	\$0	\$0	\$20,000	\$20,000			
Constructio	n	2021	State STP (M240)	\$1,131,861	\$129,547	\$830,973	\$2,092,381			
FY 21-26 Totals				\$1,131,861	\$129,547	\$850,973	\$2,112,381			
Prior Years' Totals				\$448,650	\$51,350	\$0	\$500,000			
		Es	stimated Project Cost (YOE\$)	\$1,580,511	\$180,897	\$850,973	\$2,612,381			

LEAD	AGENCY	Milw	Milwaukie						
PROJEC	CT NAME	Wash	ington/Monroe: SE Oak St - SE	Linwood Ave					
Proje	ect IDs		Projec	t Description			Project Type		
ODOT KEY	22141	Constr	uct bicycle and pedestrian impr	ovements (segr	ments D and E)	on	Active		
MTIP ID	71087		igton and Monroe from SE Oak nd then to Home Ave and on Ho		•	•	Transportation		
RTP ID	10099	east to	Linwood Ave						
Pł	nase	Year	Fund Type	Federal Amount	Minimum Local Match	Other Amount	Total Amount		
Preliminary	engineering	2021	STBG-URBAN	\$712,387	\$81,536	\$861,233	\$1,655,156		
Purchase rig	ght of way	2023	LOCAL	\$0	\$0	\$100,344	\$100,344		
Other		2023	LOCAL	\$0	\$0	\$100,000	\$100,000		
Constructio	n	2025	STBG-URBAN	\$3,148,401	\$360,349	\$0	\$3,508,750		
FY 21-26 Totals				\$3,860,788	\$441,885	\$1,061,577	\$5,364,250		
		E	Estimated Project Cost (YOE\$)	\$3,860,788	\$441,885	\$1,061,577	\$5,364,250		

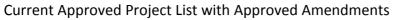




LEAD AGENCY		Mult	Multnomah County							
PROJEC	CT NAME	Hawt	Hawthorne Bridge Ramps							
Proje	ect IDs		Projec	t Description			Project Type			
ODOT KEY	21882		e the bridge driving surface and	Roadway and						
MTIP ID	71201	approa	ches to repair vehicle damage				bridge			
RTP ID	12092									
Pł	nase	Year	Fund Type	Federal Amount	Minimum Local Match	Other Amount	Total Amount			
Preliminary	engineering	2021	STBG - STATE	\$1,454,036	\$166,421	\$0	\$1,620,457			
Constructio	n	2022	STBG - STATE	\$7,118,759	\$814,774	\$0	\$7,933,533			
			FY 21-26 Totals	\$8,572,795	\$981,195	\$0	\$9,553,990			
		E	stimated Project Cost (YOE\$)	\$8,572,795	\$981,195	\$0	\$9,553,990			

LEAD AGENCY		Mult	Multnomah County						
PROJEC	CT NAME	Morri	Morrison St.: Morrison (Willamette River) Bridge (Portland)						
Proje	ect IDs		Projec	t Description			Project Type		
ODOT KEY	21884	Streng	Roadway and						
MTIP ID	71202	River to	avoid posting bridge for less the	ien legal loads.			bridge		
RTP ID	12092								
Pł	nase	Year	Fund Type	Federal Amount	Minimum Local Match	Other Amount	Total Amount		
Preliminary	engineering	2022	STBG - STATE	\$1,604,929	\$183,691	\$0	\$1,788,620		
Constructio	n	2024	STBG - STATE	\$6,477,527	\$741,382	\$0	\$7,218,909		
FY 21-26 Totals				\$8,082,456	\$925,073	\$0	\$9,007,529		
	Estimated Project Cost (YOE\$)				\$925,073	\$0	\$9,007,529		

LEAD AGENCY		Multi	Multnomah County						
PROJEC	CT NAME	Sandy	Sandy Blvd: Gresham to 230th Ave						
Proje	ect IDs		Projec	t Description			Project Type		
ODOT KEY	22137		ete project development activit	-		•	Active		
MTIP ID	71093		ruct Sandy Blvd to minor arteri e improvements to close an ea				Transportation		
RTP ID	10399	transpo	rtation network		-				
Ph	iase	Year	Fund Type	Federal Amount	Minimum Local Match	Other Amount	Total Amount		
Planning		2022	STBG-URBAN	\$1,275,985	\$146,042	\$0	\$1,422,027		
			FY 21-26 Totals	\$1,275,985	\$146,042	\$0	\$1,422,027		
		E	stimated Project Cost (YOE\$)	\$1,275,985	\$146,042	\$0	\$1,422,027		





LEAD AGENCY		Multno	Multnomah County						
PROJEC	CT NAME	SW 257th Dr at Sturges Dr/Cherry Park Rd (Multnomah County)							
Proje	ect IDs		Project	Description			Project Type		
ODOT KEY	21623	-	een painted bike boxes at the		-		Roadway and		
MTIP ID	71177		rk Road to the intersection of or vulnerable road users.	SW 257th Driv	e to increase sa	arety and	bridge		
RTP ID	11684								
Pł	nase	Year	Fund Type	Federal Amount	Minimum Local Match	Other Amount	Total Amount		
Preliminary	engineering	2021	HSIP (92.22)	\$3,763	\$317	\$0	\$4,080		
Constructio	n	2021	HSIP (92.22)	\$40,382	\$3,407	\$0	\$43,789		
FY 21-26 Totals				\$44,145	\$3,724	\$0	\$47,869		
		Esti	mated Project Cost (YOE\$)	\$44,145	\$3,724	\$0	\$47,869		

LEAD AGENCY		ODOT	ODOT							
PROJEC		Central	Central Systemic Signals and Illumination (ODOT)							
Proje	ect IDs		Projec	t Description			Project Type			
ODOT KEY	20335		lumination; intersection work; bike and pedestrian improvements; ADA							
MTIP ID	70950		; signal work; signs; warnings ety improvements at various		· ·	ation; and	bridge			
RTP ID				·	·					
Ph	nase	Year	Fund Type	Federal	Minimum	Other	Total Amount			
				Amount	Local Match	Amount				
Purchase rig	ght of way	2021	HSIP (92.22)	\$286,066	\$24,134	\$0	\$310,200			
Constructio	n	2021	HSIP (92.22)	\$2,607,807	\$220,004	\$0	\$2,827,811			
FY 21-26 Totals				\$2,893,873	\$244,138	\$0	\$3,138,011			
			Prior Years' Totals	\$1,136,417	\$95,872	\$0	\$1,232,289			
		Est	imated Project Cost (YOE\$)	\$4,030,290	\$340,010	\$0	\$4,370,300			

LEAD	AGENCY	ODOT	Г							
PROJEC	CT NAME	City o	City of Gresham Safety Project							
Proje	ect IDs		Projec	t Description			Project Type			
ODOT KEY	20303		ction improvements; upgrade t			-	Roadway and			
MTIP ID	70943	median: improve	s; traffic separators; striping; si ements.	gning; warnings	; and other saf	ety	bridge			
RTP ID	12095									
Pł	nase	Year	Fund Type	Federal	Minimum	Other	Total Amount			
				Amount	Local Match	Amount				
Purchase rig	ght of way	2021	AC-HSIP (92.22%)	\$99,598	\$8,402	\$0	\$108,000			
Constructio	n	2021	ACP0 (92.22%)	\$9,222	\$778	\$0	\$10,000			
Construction 2021 HSIP (92.22			HSIP (92.22)	\$997,083	\$84,117	\$0	\$1,081,200			
			FY 21-26 Totals	\$1,105,903	\$93,297	\$0	\$1,199,200			
			Prior Years' Totals	\$365,929	\$30,871	\$0	\$396,800			
		E	stimated Project Cost (YOE\$)	\$1,471,832	\$124,168	\$0	\$1,596,000			



LEAD /	AGENCY	ODO	Г							
PROJEC		Colum	Columbia Bottomlands Mitigation/Conservation							
Proje	ect IDs		Projec	t Description			Project Type			
ODOT KEY	22075		p a long term mitigation/conse		Other					
MTIP ID	71150		hed that generates credits for a • of Endangered Species Act (ES			y the greatest				
RTP ID			J I I	, ,						
Ph	nase	Year	Fund Type	Federal	Minimum	Other	Total Amount			
				Amount	Local Match	Amount				
Purchase rig	ght of way	2021	STATE-GEN	\$0	\$0	\$1,000,000	\$1,000,000			
Constructio	n	2022	STATE-GEN	\$0	\$0	\$1,550,000	\$1,550,000			
			FY 21-26 Totals	\$0	\$0	\$2,550,000	\$2,550,000			
			Prior Years' Totals	\$0	\$0	\$400,000	\$400,000			
		E	stimated Project Cost (YOE\$)	\$0	\$0	\$2,950,000	\$2,950,000			

LEAD AGENCY		ODOT	ODOT							
PROJEC		Corne	Cornelius Pass Road Arterial Corridor Management							
Proje	ect IDs		Projec	t Description			Project Type			
ODOT KEY	21500	Implem	ent a variety of ITS treatments	to enhance saf	ety and mobilit	y in rural and	Transportation			
MTIP ID	71078		n Washington County and Mu OR8 TV Highway) (ATCMTD cl		y (Cornelius Pas	s Road from	System Management			
RTP ID	11104						Operations			
Pł	nase	Year	Fund Type	Federal	Minimum	Other	Total Amount			
				Amount	Local Match	Amount				
Other		2021	Local (Wash Co)	\$0	\$0	\$800,700	\$800,700			
Constructio	n	2021	ATCMTD (100%)	\$1,160,000	\$0	\$295,200	\$1,455,200			
			FY 21-26 Totals	\$1,160,000	\$0	\$1,095,900	\$2,255,900			
			Prior Years' Totals	\$440,000	\$0	\$104,100	\$544,100			
		Es	stimated Project Cost (YOE\$)	\$1,600,000	\$0	\$1,200,000	\$2,800,000			

LEAD AGENCY		ODO	ODOT							
PROJEC	CT NAME	East S	Systemic Signals and Illumination	on (ODOT)						
Proje	ect IDs		Projec	t Description			Project Type			
ODOT KEY	20339	Project	ts at locations in east jurisdictio	de	Roadway and					
MTIP ID	70953		ation; intersection work; bike/p gs; striping; medians; utility relo				bridge			
RTP ID	12095	(ARTS								
Ph	iase	Year	Fund Type	Federal Amount	Minimum Local Match	Other Amount	Total Amount			
Construction	n	2021	AC-HSIP (92.22%)	\$2,388,567	\$201,508	\$0	\$2,590,075			
		÷	FY 21-26 Totals	\$2,388,567	\$201,508	\$0	\$2,590,075			
			Prior Years' Totals	\$570,842	\$48,158	\$0	\$619,000			
		E	Estimated Project Cost (YOE\$)	\$2,959,409	\$249,666	\$0	\$3,209,075			



LEAD AGENCY		ODOT								
PROJEC	CT NAME	I-205 Exi	I-205 Exit Ramps at SE Division St							
Proje	ect IDs		Projec	t Description			Project Type			
ODOT KEY	20480	Improvem	nents on northbound and so	uthbound I-205	exit ramps at S	E Division	Roadway and			
MTIP ID	71006		ork includes lane adjustment on signing resurfacing and cu	•		-	bridge			
RTP ID										
Pł	nase	Year	Fund Type	Federal	Minimum	Other	Total Amount			
				Amount	Local Match	Amount				
Constructio	n	2021	HSIP (100%)	\$2,292,117	\$0	\$0	\$2,292,117			
Constructio	n	2021	ACP0 (100%)	\$364,459	\$0	\$1,541	\$366,000			
FY 21-26 Totals				\$2,656,576	\$0	\$1,541	\$2,658,117			
Prior Years' Totals				\$1,056,142	\$0	\$13,705	\$1,069,847			
		Esti	mated Project Cost (YOE\$)	\$3,712,718	\$0	\$15,246	\$3,727,964			

LEAD /	AGENCY	ODOT	-						
PROJEC	CT NAME	I-5 Bri	I-5 Bridges: Multnomah Blvd Capital Hwy Ramp Barbur Blvd						
Proje	ect IDs		Projec	t Description			Project Type		
ODOT KEY	20465	On Mul	tnomah Blvd and Capital Highv	way ramp bridge	es place an ove	rlay on the			
MTIP ID	70998	-	Iriving surface replace or repair current safety standards. On E	•••		•			
RTP ID		parts.			0				
Ph	nase	Year	Fund Type	Federal	Minimum	Other	Total Amount		
				Amount	Local Match	Amount			
Constructio	n	2021	STBG - STATE	\$4,628,131	\$529,710	\$0	\$5,157,841		
FY 21-26 Totals					\$529,710	\$0	\$5,157,841		
			Prior Years' Totals	\$308,420	\$35,300	\$0	\$343,720		
		E	stimated Project Cost (YOE\$)	\$4,936,551	\$565,010	\$0	\$5,501,561		

LEAD	AGENCY	ODO.	Г								
PROJEC		I-5 Ov	I-5 Over 26th Avenue Bridge								
Proje	ect IDs		Projec	t Description			Project Type				
ODOT KEY	20486		e the bridge to ensure connect		•		Roadway and				
MTIP ID	70977		vill evaluate the functions of th al project value.	e project with t	he objective of	enhancing	bridge				
RTP ID											
Pł	nase	Year	Fund Type	Federal	Minimum	Other	Total Amount				
				Amount	Local Match	Amount					
Purchase rig	ght of way	2021	NHPP (92.22%)	\$230,550	\$19,450	\$0	\$250,000				
Constructio	n	2021	NHPP (92.22%)	\$26,793,259	\$2,260,373	\$0	\$29,053,632				
			FY 21-26 Totals	\$27,023,809	\$2,279,823	\$0	\$29,303,632				
			Prior Years' Totals	\$4,654,684	\$392,685	\$0	\$5,047,369				
		E	stimated Project Cost (YOE\$)	\$31,678,493	\$2,672,508	\$0	\$34,351,001				



LEAD AGENCY		ODO.	Т							
PROJE	CT NAME	I-5 Ov	I-5 Over NE Hassalo St and NE Holiday St (BR#08583)							
Proj	Project IDs		Projec	t Description			Project Type			
ODOT KEY	21219		over NE Hassalo St and SE Holla	, ,	, ,		Roadway and			
MTIP ID	71043	structu	uctural overlay (HB2017 Awarded Project \$5,000,000 Original Award)							
RTP ID										
Pł	nase	Year	Fund Type	Federal	Minimum	Other	Total Amount			
				Amount	Local Match	Amount				
Preliminary	engineering	2021	AC-HB2017 (92.22%)	\$922,200	\$77,800	\$0	\$1,000,000			
Constructio	'n	2021	AC-HB2017 (92.22%)	\$3,688,800	\$311,200	\$0	\$4,000,000			
FY 21-26 Totals				\$4,611,000	\$389,000	\$0	\$5,000,000			
		E	Stimated Project Cost (YOE\$)	\$4,611,000	\$389,000	\$0	\$5,000,000			

LEAD	LEAD AGENCY		Г							
PROJEC	CT NAME	I-5: E	I-5: E Burnside St - Marquam Bridge							
Proje	ect IDs		Project	t Description			Project Type			
ODOT KEY	21799		resurfacing	Roadway and						
MTIP ID	71199	project	ect to eliminate ruts and prevent future failures. bridg							
RTP ID	12094									
Pł	nase	Year	Fund Type	Federal	Minimum	Other	Total Amount			
				Amount	Local Match	Amount				
Planning		2021	NHPP (92.22%)	\$645,540	\$54,460	\$0	\$700,000			
FY 21-26 Totals				\$645,540	\$54,460	\$0	\$700,000			
		E	stimated Project Cost (YOE\$)	\$645,540	\$54,460	\$0	\$700,000			

LEAD	AGENCY	ODO	Г							
PROJEC	PROJECT NAME		I-5: I-205 Interchange - Boone (Willamette River) Bridge							
Proje	ect IDs		Projec	ct Description			Project Type			
ODOT KEY	20411		e and replace asphalt surface t	•	Roadway and					
MTIP ID	70968		5. This includes the driving surf to gain acceptable rail height a		• .•	rail on two	bridge			
RTP ID	12094	0								
Pł	nase	Year	Fund Type	Federal	Minimum	Other	Total Amount			
				Amount	Local Match	Amount				
Constructio	n	2021	AC-NHPP (92.22%)	\$3,799,856	\$320,569	\$0	\$4,120,425			
Constructio	n	2021	NHPP (92.22%)	\$7,626,850	\$643,428	\$0	\$8,270,278			
FY 21-26 Totals \$11,426					\$963,997	\$0	\$12,390,703			
Prior Years' Totals					\$75,900	\$0	\$975,577			
Estimated Project Cost (YOE\$) \$12,326,383 \$1,039,897					\$1,039,897	\$0	\$13,366,280			



LEAD AGENCY		ODO.	ODOT							
PROJEC	CT NAME	I-5: Interstate Bridge NB Electrical Components (Portland)								
Proje	ect IDs		Projec	t Description			Project Type			
ODOT KEY	TBD6		e the electrical components to i	make the syster	m permanent ra	ather than a	Roadway and			
MTIP ID	71235	tempor	ary fix. (Bridge ID: 01377A)				bridge			
RTP ID	12092									
Ph	nase	Year	Fund Type	Federal	Minimum	Other	Total Amount			
				Amount	Local Match	Amount				
Preliminary	engineering	2021	LOCAL	\$0	\$0	\$20,000	\$20,000			
Preliminary	engineering	2021	HB2017	\$0	\$0	\$20,000	\$20,000			
Constructio	n	2021	LOCAL	\$0	\$0	\$230,000	\$230,000			
Constructio	n	2021	HB2017	\$0	\$0	\$230,000	\$230,000			
FY 21-26 Totals				\$0	\$0	\$500,000	\$500,000			
		E	stimated Project Cost (YOE\$)	\$0	\$0	\$500,000	\$500,000			

LEAD AGENCY		ODO.	Т						
PROJEC	CT NAME	I-8: Interstate Bridges Bearing Replacement (Portland)							
Proje	ect IDs		Projec	t Description			Project Type		
ODOT KEY	TBD4		e the bearings to allow the brid	ge to function a	as it was design	ed (Bridge ID:	Roadway and		
MTIP ID	71233	013774	x & 07333)				bridge		
RTP ID	12092	-							
Pł	nase	Year	Fund Type	Federal Amount	Minimum Local Match	Other Amount	Total Amount		
Preliminary	engineering	2021	LOCAL	\$0	\$0	\$15,000	\$15,000		
Preliminary	engineering	2021	HB2017	\$0	\$0	\$15,000	\$15,000		
Constructio	n	2022	LOCAL	\$0	\$0	\$260,000	\$260,000		
Construction 20		2022	HB2017	\$0	\$0	\$260,000	\$260,000		
FY 21-26 Totals				\$0	\$0	\$550,000	\$550,000		
		E	Estimated Project Cost (YOE\$)	\$0	\$0	\$550,000	\$550,000		



LEAD /	LEAD AGENCY		Т							
PROJEC	CT NAME	I-53: In	I-🗄: Interstate Bridges Control Equipment (Portland)							
Proje	ect IDs		Projec	t Description			Project Type			
ODOT KEY	TBD5		e the control system equipmen	er to ensure	Roadway and					
MTIP ID	71234	consiste	ent operation (Bridge ID: 01377	A & U/333)			bridge			
RTP ID	12092									
Ph	nase	Year	Fund Type	Federal	Minimum	Other	Total Amount			
				Amount	Local Match	Amount				
Preliminary	engineering	2021	LOCAL	\$0	\$0	\$40,000	\$40,000			
Preliminary	engineering	2021	HB2017	\$0	\$0	\$40,000	\$40,000			
Constructio	n	2022	HB2017	\$0	\$0	\$460,000	\$460,000			
Constructio	n	2022	LOCAL	\$0	\$0	\$460,000	\$460,000			
FY 21-26 To				\$0	\$0	\$1,000,000	\$1,000,000			
		E	Estimated Project Cost (YOE\$)	\$0	\$0	\$1,000,000	\$1,000,000			

LEAD	AGENCY	ODO	Т						
PROJE	CT NAME	I-5: №	I-5: Marquam Bridge - Capitol Highway (2)						
Proj	ect IDs		Projec	t Description			Project Type		
ODOT KEY	21602	Install	Variable Advisory Speed (VAS) a	and truck warni	ng signs to imp	rove safety by	Transportation		
MTIP ID	71156	informi	ng drivers of expected downstr	eam conditions			System Management		
RTP ID	11104						Operations		
Pł	nase	Year	Fund Type	Federal	Minimum	Other	Total Amount		
				Amount	Local Match	Amount			
Preliminary	engineering	2021	NHPP (92.22%)	\$845,192	\$71,303	\$0	\$916,495		
Purchase rig	ght of way	2022	NHPP (92.22%)	\$18,544	\$1,564	\$0	\$20,108		
Other		2023	NHPP (92.22%)	\$61,810	\$5,215	\$0	\$67,025		
Constructio	n	2023	NHPP (92.22%)	\$6,361,843	\$536,707	\$0	\$6,898,550		
FY 21-26 Totals				\$7,287,389	\$614,789	\$0	\$7,902,178		
		E	stimated Project Cost (YOE\$)	\$7,287,389	\$614,789	\$0	\$7,902,178		



LEAD AGENCY		ODOT	ODOT							
PROJEC	CT NAME	I-84: F	I-84: Fairview - Marine Drive							
Proje	ect IDs		Projec	t Description			Project Type			
ODOT KEY	20298	Repave	a section of I-84 between Fair	view and Marin	e Dr to repair r	utting	Roadway and			
MTIP ID	70939	damage 238th A	e and keep roadway safe. Instal ve	l a full signal up	grade (includin	g ADA) at NE	bridge			
RTP ID										
Pł	nase	Year	Fund Type	Federal	Minimum	Other	Total Amount			
				Amount	Local Match	Amount				
Purchase rig	ght of way	2021	STBG - STATE	\$2,366	\$271	\$0	\$2,637			
Constructio	n	2022	NHPP (92.22%)	\$4,289,147	\$361,847	\$0	\$4,650,994			
Constructio	n	2022	STBG - STATE	\$260,222	\$29,784	\$0	\$290,006			
			FY 21-26 Totals	\$4,551,735	\$391,902	\$0	\$4,943,637			
			Prior Years' Totals	\$481,324	\$40,606	\$0	\$521,930			
		E	stimated Project Cost (YOE\$)	\$5,033,059	\$432,508	\$0	\$5,465,567			

LEAD A	AGENCY	ODO	Т							
PROJEC		I-84:	I-84: I-205 - NE 181st Avenue							
Proje	ect IDs		Projec	t Description			Project Type			
ODOT KEY	20410		4 remove/replace asphalt surface							
MTIP ID	70967	driving Project	surface of four bridges (#07088 )	3A #07044A #07	043A & #13514	IF) (HB2017				
RTP ID			,							
Ph	nase	Year	Fund Type	Federal	Minimum	Other	Total Amount			
				Amount	Local Match	Amount				
Construction	n	2021	NHPP (92.22%)	\$7,657,518	\$646,015	\$0	\$8,303,533			
FY 21-26 Totals \$7,657,518 \$646,015 \$0						\$8,303,533				
			Prior Years' Totals	\$479,083	\$40,417	\$0	\$519,500			
		E	Estimated Project Cost (YOE\$)	\$8,136,601	\$686,432	\$0	\$8,823,033			

LEAD	LEAD AGENCY		Т						
PROJEC	CT NAME	I-84: I	I-84: NE Martin Luther King Jr Blvd - I-205						
Proje	ect IDs		Projec	t Description			Project Type		
ODOT KEY	21800	Design	for a future pavement resurfac	Roadway and					
MTIP ID	71200						bridge		
RTP ID									
Pł	nase	Year	Fund Type	Federal	Minimum	Other	Total Amount		
				Amount	Local Match	Amount			
Preliminary	engineering	2021	NHPP (92.22%)	\$922,200	\$77,800	\$0	\$1,000,000		
FY 21-26 Totals			\$922,200	\$77,800	\$0	\$1,000,000			
		E	Estimated Project Cost (YOE\$)	\$922,200	\$77,800	\$0	\$1,000,000		



LEAD AGENCY		ODOT								
PROJEC	CT NAME	NE Airp	NE Airport Way Arterial Corridor Management							
Proje	ect IDs		Projec	t Description			Project Type			
ODOT KEY	21496	ATCMTD	child project to deploy ITS in	frastructure alo	ng Airport Way	from 82nd	Transportation			
MTIP ID	71076		verside Parkway. Install messa fiber communication etc.	age signs updat	e signal collecto	ors CCTV	System Management			
RTP ID							Operations			
Pł	nase	Year	Fund Type	Federal Amount	Minimum Local Match	Other Amount	Total Amount			
Other		2021	ATCMTD (100%)	\$50,000	\$0	\$0	\$50,000			
Constructio	n	2021	ATCMTD (100%)	\$1,040,000	\$0	\$0	\$1,040,000			
FY 21-26 Totals				\$1,090,000	\$0	\$0	\$1,090,000			
Prior Years' Totals				\$110,000	\$0	\$0	\$110,000			
		Est	timated Project Cost (YOE\$)	\$1,200,000	\$0	\$0	\$1,200,000			

LEAD AGENCY		ODOT									
PROJECT NAME		OR120: Columbia Slough Bridge									
Project IDs			Project Type								
ODOT KEY	21709	-	Study to determine the alignment and construction method for a future bridge Roadway and								
MTIP ID	71195	-	replacement of the existing timber structure that is obsolete costly to bridge continuously repair and can no longer support heavier loads.								
RTP ID	12092										
Phase		Year	Fund Type	Federal	Minimum	Other	Total Amount				
				Amount	Local Match	Amount					
Planning		2021	STBG - STATE	\$448,650	\$51,350	\$0	\$500,000				
			FY 21-26 Totals	\$448,650	\$51,350	\$0	\$500,000				
		E	stimated Project Cost (YOE\$)	\$448,650	\$51,350	\$0	\$500,000				

LEAD AGENCY		ODOT								
PROJECT NAME		OR212/224 Arterial Corridor Management								
Project IDs			Project Type							
ODOT KEY	21495	The pro	The project will implement a variety of treatments to improve safety mobility and reliability along the congested industrial OR212/224 corridor in Clackamas County (ATCMTD child)Transportation System Management							
MTIP ID	71075									
RTP ID	11104		Operations							
Phase		Year	Fund Type	Federal	Minimum	Other	Total Amount			
				Amount	Local Match	Amount				
Other		2021	ATCMTD (100%)	\$75,000	\$0	\$0	\$75,000			
Construction		2021	ATCMTD (100%)	\$2,425,000	\$0	\$0	\$2,425,000			
			FY 21-26 Totals	\$2,500,000	\$0	\$0	\$2,500,000			
			Prior Years' Totals	\$300,000	\$0	\$0	\$300,000			
Estimated Project Cost (YOE\$) \$2,800,000 \$0						\$0	\$2,800,000			



LEAD	AGENCY	ODOT	Γ						
PROJEC	CT NAME	OR213	OR213 (82nd Ave): SE Foster Rd - SE Thompson Rd						
Proje	ect IDs		Projec	t Description			Project Type		
ODOT KEY	21177		213 (82nd Ave) from SE Foster		• •		Roadway and		
MTIP ID	71035		e ADA ramps address drainage ssings (HB2017 \$9,200,000 ori	-	ace projection a	and enhance	bridge		
RTP ID	12092			5					
Pł	nase	Year	Fund Type	Federal	Minimum	Other	Total Amount		
				Amount	Local Match	Amount			
Constructio	n	2021	ACP0 - Advance CN	\$7,096,827	\$812,264	\$0	\$7,909,091		
Constructio	n	2021	HSIP (92.22)	\$2,914,111	\$245,845	\$0	\$3,159,956		
Constructio	n	2021	STBG - STATE	\$1,731,123	\$198,135	\$0	\$1,929,258		
FY 21-26 Totals			\$11,742,061	\$1,256,244	\$0	\$12,998,305			
			Prior Years' Totals	\$7,716,247	\$883,159	\$0	\$8,599,406		
Estimated Project Cost (YOE\$)				\$19,458,308	\$2,139,403	\$0	\$21,597,711		

LEAD /	AGENCY	ODO	Т						
PROJEC	CT NAME	OR21	OR213 at NE Glisan St and NE Davis St						
Proje	ect IDs		Projec	t Description			Project Type		
ODOT KEY	21607		de the signal at the Glisan St int	ersection and n	nodify the Davis	s St	Roadway and		
MTIP ID	71161	interse	ction to increase safety.				bridge		
RTP ID	11844								
Pł	nase	Year	Fund Type	Federal	Minimum	Other	Total Amount		
				Amount	Local Match	Amount			
Preliminary	engineering	2021	NHPP (Z001)	\$703,899	\$80,564	\$0	\$784,463		
Purchase rig	ght of way	2022	NHPP (Z001)	\$444,410	\$50,865	\$0	\$495,275		
Other		2023	NHPP (Z001)	\$130,919	\$14,984	\$0	\$145,903		
Constructio	n	2023	NHPP (Z001)	\$3,060,959	\$350,340	\$0	\$3,411,299		
FY 21-26 Totals				\$4,340,187	\$496,753	\$0	\$4,836,940		
		E	Estimated Project Cost (YOE\$)	\$4,340,187	\$496,753	\$0	\$4,836,940		



LEAD	AGENCY	ODO.	Г							
PROJEC	CT NAME	OR21	OR213: I-205 - OR211							
Proje	ect IDs		Projec	t Description			Project Type			
ODOT KEY	21638		ements including signals reflect				Roadway and			
MTIP ID	71191		g signs flashing lights radar dete section of highway.	ection units and	stop bars to in	crease safety	bridge			
RTP ID	12095									
Pł	nase	Year	Fund Type	Federal	Minimum	Other	Total Amount			
				Amount	Local Match	Amount				
Purchase rig	ght of way	2021	HSIP (92.22)	\$44,501	\$3,754	\$0	\$48,255			
Preliminary	engineering	2021	HSIP (92.22)	\$59,261	\$4,999	\$0	\$64,260			
Other		2022	HSIP (92.22)	\$13,916	\$1,174	\$0	\$15,090			
Constructio	n	2022	HSIP (92.22)	\$377,311	\$31,831	\$0	\$409,142			
			FY 21-26 Totals	\$494,989	\$41,758	\$0	\$536,747			
		E	stimated Project Cost (YOE\$)	\$494,989	\$41,758	\$0	\$536,747			

LEAD	AGENCY	ODO.	ODOT							
PROJEC		OR21	OR217 Southbound: OR10 to OR99W							
Proje	ect IDs		Proje	ct Description			Project Type			
ODOT KEY	18841	On OR	217: OR10 to OR99W construc	t lane segments	between existi	ng aux lanes	Roadway and			
MTIP ID	70782		ng a NB & SB 3rd through lane ng. (Combines Key 21179 2047	•			bridge			
RTP ID	11986	million	award)							
Ph	nase	Year	Fund Type	Federal	Minimum	Other	Total Amount			
				Amount	Local Match	Amount				
Constructio	n	2021	BIKEWAYS	\$0	\$0	\$1,968,019	\$1,968,019			
Constructio	n	2021	AC-HB2017 (89.73%)	\$95,875,023	\$10,973,325	\$2,000,000	\$108,848,348			
Constructio	n	2021	STBG - STATE	\$2,691,900	\$308,100	\$0	\$3,000,000			
FY 21-26 Totals \$98,566,923 \$11,281,425					\$11,281,425	\$3,968,019	\$113,816,367			
	Prior Years' Totals \$19,063,355 \$1,937,663 \$3,846,158						\$24,847,176			
Estimated Project Cost (YOE\$) \$117,630,278 \$13,219,088 \$7,814,177						\$7,814,177	\$138,663,543			



LEAD /	AGENCY	ODO.	Т						
PROJEC	CT NAME	OR224 at SE Monroe St							
Proje	ect IDs		Projec	t Description			Project Type		
ODOT KEY	21606	-	nal upgrade to replace the sign	ction	Roadway and				
MTIP ID	71160	modific	ations to increase safety for pe	destrians and c	yclists.		bridge		
RTP ID	12095	-							
Pł	nase	Year	Fund Type	Federal Amount	Minimum Local Match	Other Amount	Total Amount		
Preliminary	engineering	2021	NHPP (Z001)	\$298,728	\$34,191	\$0	\$332,919		
Preliminary	engineering	2021	AC-HSIP (92.22%)	\$553,161	\$46,667	\$0	\$599,828		
Purchase rig	ght of way	2022	AC-HSIP (92.22%)	\$13,081	\$1,104	\$0	\$14,185		
Other		2023	AC-HSIP (92.22%)	\$19,976	\$1,685	\$0	\$21,661		
Other		2023	NHPP (Z001)	\$17,660	\$2,021	\$0	\$19,681		
Constructio	n	2024	AC-HSIP (92.22%)	\$2,251,062	\$189,907	\$0	\$2,440,969		
Construction		2024	NHPP (Z001)	\$1,910,059	\$218,615	\$0	\$2,128,674		
FY 21-26 Totals			\$5,063,727	\$494,190	\$0	\$5,557,917			
		E	stimated Project Cost (YOE\$)	\$5,063,727	\$494,190	\$0	\$5,557,917		

LEAD A	AGENCY	ODO	Т						
PROJEC	CT NAME	OR22	OR224: SE 17th Ave - OR213						
Proje	ect IDs		Projec	t Description			Project Type		
ODOT KEY	21598	-	for a future pavement resurfac		epair cracking r	utting and	Roadway and		
MTIP ID	MTIP ID 71153 wear to keep this section safe for travel.						bridge		
RTP ID	12094								
Ph	nase	Year	Fund Type	Federal	Minimum	Other	Total Amount		
				Amount	Local Match	Amount			
Preliminary	engineering	2021	NHPP (Z001)	\$2,348,893	\$268,841	\$0	\$2,617,734		
FY 21-26 Totals			\$2,348,893	\$268,841	\$0	\$2,617,734			
		E	Estimated Project Cost (YOE\$)	\$2,348,893	\$268,841	\$0	\$2,617,734		



LEAD	AGENCY	ODOT	-							
PROJEC	CT NAME	OR224	OR224: SE 17th Ave - Rainbow Campground							
Proje	ect IDs		Projec	t Description			Project Type			
ODOT KEY	21612	-	ements including signs stop ba	orized back	Roadway and					
MTIP ID	71166	plates a	nd lighting to increase safety o	n this section o	f highway.		bridge			
RTP ID	12095									
Pł	nase	Year	Fund Type	Federal	Minimum	Other	Total Amount			
				Amount	Local Match	Amount				
Preliminary	engineering	2022	HSIP (92.22)	\$303,067	\$25,568	\$0	\$328,635			
Purchase rig	ght of way	2023	HSIP (92.22)	\$12,341	\$1,041	\$0	\$13,382			
Other		2023	HSIP (92.22)	\$38,484	\$3,247	\$0	\$41,731			
Constructio	n	2024	HSIP (92.22)	\$1,366,197	\$115,257	\$0	\$1,481,454			
FY 21-26 Totals				\$1,720,089	\$145,113	\$0	\$1,865,202			
		E	stimated Project Cost (YOE\$)	\$1,720,089	\$145,113	\$0	\$1,865,202			

LEAD	AGENCY	ODO.	Т	ODOT						
PROJEC		OR8 a	at 174th Ave Armco Ave Main S	St and A&B Rov	v					
Proje	ect IDs		Projec	t Description			Project Type			
ODOT KEY	21608	Full sig	nal rebuild and sidewalk install	on. Install	Roadway and					
MTIP ID	71162	flashing	; lights at the other intersectior	cations.	bridge					
RTP ID	12095	-								
				Federal Amount	Minimum Local Match	Other Amount	Total Amount			
Preliminary	engineering	2021	AC-HSIP (92.22%)	\$293,635	\$24,772	\$0	\$318,407			
Preliminary	engineering	2021	NHPP (Z001)	\$452,448	\$51,785	\$0	\$504,233			
Purchase rig	ght of way	2022	AC-HSIP (92.22%)	\$117,735	\$9,933	\$0	\$127,668			
Purchase rig	ght of way	2022	NHPP (Z001)	\$161,621	\$18,498	\$0	\$180,119			
Other		2022	AC-HSIP (92.22%)	\$13,081	\$1,104	\$0	\$14,185			
Other		2022	NHPP (Z001)	\$59,455	\$6,805	\$0	\$66,260			
Constructio	n	2023	AC-HSIP (92.22%)	\$1,338,111	\$112,888	\$0	\$1,450,999			
Construction 2023 NHPP (Z001)		NHPP (Z001)	\$2,267,849	\$259,565	\$0	\$2,527,414				
FY 21-26 Totals				\$4,703,935	\$485,350	\$0	\$5,189,285			
		E	stimated Project Cost (YOE\$)	\$4,703,935	\$485,350	\$0	\$5,189,285			



LEAD	AGENCY	OD0	Г						
PROJEC	CT NAME	OR8 a	OR8 at River Rd						
Proje	ect IDs		Projec	t Description			Project Type		
ODOT KEY	20451		3 at River Rd from MP 11.17 to		0	10	Roadway and		
MTIP ID	70996		ition and ADA improvements at Hillsboro.	t the intersection	onof OR8 and R	iver Rd in the	bridge		
RTP ID									
Ph	nase	Year	Fund Type	Federal	Minimum	Other	Total Amount		
				Amount	Local Match	Amount			
Purchase rig	ght of way	2021	NHPP (Z001)	\$82,146	\$9 <i>,</i> 402	\$0	\$91,548		
Other		2021	Rail Safety (LS40/50)	\$270,000	\$0	\$30,000	\$300,000		
Constructio	n	2021	NHPP (Z001)	\$988,974	\$113,192	\$0	\$1,102,166		
			FY 21-26 Totals	\$1,341,120	\$122,594	\$30,000	\$1,493,714		
			Prior Years' Totals	\$1,037,216	\$118,533	\$0	\$1,155,749		
		E	stimated Project Cost (YOE\$)	\$2,378,336	\$241,127	\$30,000	\$2,649,463		

LEAD	LEAD AGENCY		ODOT						
PROJEC		OR8 Cor	OR8 Corridor Safety and Access to Transit II						
Proje	ect IDs		Projec	t Description			Project Type		
ODOT KEY	20328	Improve s	afety and access to transit for	or pedestrians a	ind cyclists alon	g OR-8. Work	Active		
MTIP ID	70945		bike lane from SW 182nd Ave walkway and bike lane acros		•	ossings and	Transportation		
RTP ID					U				
Pł	nase	Year	Fund Type	Federal	Minimum	Other	Total Amount		
				Amount	Local Match	Amount			
Purchase rig	ght of way	2021	NHPP (Z001)	\$89,730	\$10,270	\$0	\$100,000		
Constructio	n	2021	NHPP (Z001)	\$2,097,964	\$240,121	\$0	\$2,338,085		
FY 21-26 Totals			FY 21-26 Totals	\$2,187,694	\$250,391	\$0	\$2,438,085		
Prior Years' Totals				\$1,170,812	\$134,005	\$0	\$1,304,817		
Estimated Project Cost (YOE\$)				\$3,358,506	\$384,396	\$0	\$3,742,902		

LEAD AGENCY		ODO.	Г							
PROJECT NAME		OR8 C	OR8 Curb Ramps (Cornelius and Forest Grove)							
Project IDs			Projec	t Description			Project Type			
ODOT KEY 22116 Pilot project to construct curb ramps to me					ance with the A	mericans	Roadway and			
MTIP ID	71220	with Dis	sabilities Act (ADA) standards. (	PGB)			bridge			
RTP ID	12095									
Pł	nase	Year	Fund Type	Federal	Minimum	Other	Total Amount			
				Amount	Local Match	Amount				
Purchase rig	ght of way	2021	AC-STBGS	\$459,418	\$52,582	\$0	\$512,000			
Other		2021	AC-STBGS	\$57,427	\$6,573	\$0	\$64,000			
FY 21-26 Totals				\$516,845	\$59,155	\$0	\$576,000			
Prior Years' Totals				\$1,776,798	\$203,362	\$0	\$1,980,160			
Estimated Project Cost (YOE\$)				\$2,293,643	\$262,517	\$0	\$2,556,160			



LEAD	AGENCY	ODO.	Т						
PROJEC	CT NAME	OR8:	OR8: SE Brookwood Ave - OR217						
Proje	ect IDs		Projec	t Description			Project Type		
ODOT KEY 21617 Install fiber optic cable where gaps exist in or					perate traffic co	ontrol and	Roadway and		
MTIP ID	71171	monito	ring systems and rapidly respor	nd to incidents.			bridge		
RTP ID	12013	-							
Pł	nase	Year	Fund Type	Federal	Minimum	Other	Total Amount		
				Amount	Local Match	Amount			
Preliminary	engineering	2021	NHPP (Z001)	\$403,930	\$46,232	\$0	\$450,162		
Purchase rig	ght of way	2022	NHPP (Z001)	\$28,199	\$3,228	\$0	\$31,427		
Constructio	n	2023	NHPP (Z001)	\$3,091,714	\$353,861	\$0	\$3,445,575		
FY 21-26 Totals			\$3,523,843	\$403,321	\$0	\$3,927,164			
Estimated Project Cost (YOE\$)				\$3,523,843	\$403,321	\$0	\$3,927,164		

LEAD AGENCY		OD0	Г							
PROJEC	CT NAME	OR8:	OR8: SW Hocken Ave - SW Short St							
Proje	ect IDs		Projec	t Description			Project Type			
ODOT KEY	18758	Design	and construct streetscape safe	ty and operatio	nal improveme	ents	Roadway and			
MTIP ID	70757						bridge			
RTP ID	12043									
Pł	nase	Year	Fund Type	Federal	Minimum	Other	Total Amount			
				Amount	Local Match	Amount				
Constructio	n	2021	STP - Urban	\$1,974,955	\$226,042	\$0	\$2,200,997			
Constructio	n	2021	OTHER - LOCAL	\$0	\$0	\$3,900,000	\$3,900,000			
Constructio	n	2021	STBG - STATE	\$1,615,497	\$184,901	\$0	\$1,800,398			
FY 21-26 Totals				\$3,590,452	\$410,943	\$3,900,000	\$7,901,395			
			Prior Years' Totals	\$2,934,171	\$335,828	\$0	\$3,269,999			
		E	stimated Project Cost (YOE\$)	\$6,524,623	\$746,771	\$3,900,000	\$11,171,394			

LEAD A	AGENCY	ODO	Т				
PROJEC	T NAME	OR8:	SW Short Ave - SW 110th Ave	(Beaverton)			
Proje	ect IDs		Projec	t Description			Project Type
ODOT KEY	18794		upgrades to install larger signal	Roadway and			
MTIP ID	70766	countd	own signals and left turn phasir	ng where feasib	le		bridge
RTP ID		_					
Ph	ase	Year	Fund Type	Federal	Minimum	Other	Total Amount
				Amount	Local Match	Amount	
Construction	n	2021	ACP0 (100%)	\$2,163,084	\$0	\$50,323	\$2,213,407
FY 21-26 Totals				\$2,163,084	\$0	\$50,323	\$2,213,407
			Prior Years' Totals	\$816,500	\$0	\$0	\$816,500
		E	Estimated Project Cost (YOE\$) \$2,979,584 \$0 \$50,323				\$3,029,907



LEAD AGENCY		ODO	Т						
PROJEC	CT NAME	OR99	OR99E Over UPRR at Baldwin Street Bridge						
Proje	ect IDs		Projec	t Description			Project Type		
ODOT KEY	20487	Addres	ss safety issues. Perform bridge	rail retrofit and	add protective	screening.	Roadway and		
MTIP ID	70978						bridge		
RTP ID	12095								
Ph	nase	Year	Fund Type	Federal	Minimum	Other	Total Amount		
				Amount	Local Match	Amount			
Constructio	n	2021	ACP0 - Advance CN	\$3,663,863	\$419,346	\$0	\$4,083,209		
FY 21-26 Totals				\$3,663,863	\$419,346	\$0	\$4,083,209		
			Prior Years' Totals	\$1,193,708	\$136,625	\$0	\$1,330,333		
		E	Estimated Project Cost (YOE\$)	\$4,857,571	\$555,971	\$0	\$5,413,542		

LEAD	AGENCY	ODO	Т							
PROJEC	CT NAME	OR99	OR99E: Clackamas River(McLoughlin) Bridge							
Proje	Project IDs		Projec	t Description			Project Type			
ODOT KEY	20472	-	for a future project to repaint t	the bridge. The	paint is require	d to protect	Roadway and			
MTIP ID	TP ID 71000 this steel structure from corrosion.						bridge			
RTP ID		-								
Pł	nase	Year	Fund Type	Federal	Minimum	Other	Total Amount			
				Amount	Local Match	Amount				
Preliminary	engineering	2021	NHPP (Z001)	\$224,325	\$25,675	\$0	\$250,000			
FY 21-2			FY 21-26 Totals	\$224,325	\$25,675	\$0	\$250,000			
		E	Estimated Project Cost (YOE\$)	\$224,325	\$25,675	\$0	\$250,000			

LEAD	AGENCY	ODOT	Γ							
PROJEC		OR99\	OR99W (Barbur Blvd) at SW Capitol Hwy							
Proje	ect IDs		Projec	t Description			Project Type			
ODOT KEY	20438		t NB left turns from OR99W on	-		-	Roadway and			
MTIP ID	70991		dle; Install EB right turn lane ar gaps and striping; Add/improv	-			bridge			
RTP ID										
Pł	nase	Year	Fund Type	Federal	Minimum	Other	Total Amount			
				Amount	Local Match	Amount				
Constructio	n	2021	HSIP (100%)	\$2,116,600	\$0	\$0	\$2,116,600			
			FY 21-26 Totals	\$2,116,600	\$0	\$0	\$2,116,600			
			Prior Years' Totals	\$859,100	\$0	\$0	\$859,100			
		E	stimated Project Cost (YOE\$)	\$2,975,700	\$0	\$0	\$2,975,700			



LEAD AGENCY		ODO	Γ							
PROJEC	CT NAME	OR99	OR99W : Rock Creek Bridge							
Proje	ect IDs		Project Description							
ODOT KEY	21712	Install r	new bridge rail to meet current	safety standar	ds		Roadway and			
MTIP ID	71197						bridge			
RTP ID	12092									
Pł	nase	Year	Fund Type	Federal Amount	Minimum Local Match	Other Amount	Total Amount			
Preliminary	engineering	2021	NHPP (Z001)	\$66,471	\$7,608	\$0	\$74,079			
Constructio	n	2021	NHPP (Z001)	\$618,334	\$70,771	\$0	\$689,105			
FY 21-26 Totals				\$684,805	\$78,379	\$0	\$763,184			
		E	stimated Project Cost (YOE\$)	\$684,805	\$78,379	\$0	\$763,184			

LEAD	AGENCY	ODO	Т						
PROJEC	CT NAME	OR99	OR99W: I-5 - McDonald St						
Proje	ect IDs		Projec	t Description			Project Type		
ODOT KEY	20435	-	e roadway; upgrade ADA ramps				Roadway and		
MTIP ID	70988	-	ement; and address drainage as n/Main.	s needed. Includ	les full signal up	ograde at	bridge		
RTP ID									
Pł	nase	Year	Fund Type	Federal	Minimum	Other	Total Amount		
				Amount	Local Match	Amount			
Constructio	n	2021	ACP0 - Advance CN	\$12,192,108	\$1,395,441	\$0	\$13,587,549		
FY 21-26 Totals \$12,192,108 \$1,395,4					\$1,395,441	\$0	\$13,587,549		
			Prior Years' Totals	\$6,705,450	\$767,469	\$0	\$7,472,919		
		E	Estimated Project Cost (YOE\$)	\$18,897,558	\$2,162,910	\$0	\$21,060,468		

LEAD	AGENCY	OD0	Т						
PROJEC	CT NAME	OR99W: OR217 - SW Sunset Blvd & US30B: Kerby - 162nd Ave							
Proje	ect IDs		Projec	t Description			Project Type		
ODOT KEY	21616		de signals replace or modify sign			nting and	Roadway and		
MTIP ID	71170	DIKE lar	e conflict markings to improve	safety on this s	ection.		bridge		
RTP ID									
Pł	nase	Year	Fund Type	Federal	Minimum	Other	Total Amount		
				Amount	Local Match	Amount			
Preliminary	engineering	2021	HSIP (92.22)	\$429,860	\$36,264	\$0	\$466,124		
Purchase rig	ght of way	2022	HSIP (92.22)	\$69 <i>,</i> 856	\$5,893	\$0	\$75,749		
Other		2023	HSIP (92.22)	\$11,685	\$986	\$0	\$12,671		
Constructio	n	2023	HSIP (92.22)	\$1,790,224	\$151,030	\$0	\$1,941,254		
			FY 21-26 Totals	\$2,301,625	\$194,173	\$0	\$2,495,798		
		E	stimated Project Cost (YOE\$)	\$2,301,625	\$194,173	\$0	\$2,495,798		



LEAD A	AGENCY	ODOT	ODOT							
PROJEC	CT NAME	Oregon <sup>•</sup>	Oregon Transportation Network - TriMet FFY23							
Proje	ect IDs		Projec	t Description			Project Type			
ODOT KEY 22322 Urbanized public transit capital fun				0	,		Transit			
MTIP ID	71228		d to FTA for delivery. Project quirements.	s and programs	s to be determir	ned based on				
RTP ID										
Ph	lase	Year	Fund Type	Federal Amount	Minimum Local Match	Other Amount	Total Amount			
Transit		2023	STBG - STATE	\$3,735,416	\$427,535	\$0	\$4,162,951			
FY 21-26 Totals				\$3,735,416	\$427,535	\$0	\$4,162,951			
		Esti	mated Project Cost (YOE\$)	\$3,735,416	\$427,535	\$0	\$4,162,951			

LEAD	AGENCY	ODO.	Т							
PROJEC		Orego	Oregon Transportation Network - TriMet FFY24							
Proje	ect IDs		Projec	t Description			Project Type			
ODOT KEY	22323		zed public transit capital fundir							
MTIP ID	71229		rred to FTA for delivery. Project requirements.	s and programs	s to bedetermin	ed based on				
RTP ID			non Bredan emerica							
Pł	nase	Year	Fund Type	Federal	Minimum	Other	Total Amount			
				Amount	Local Match	Amount				
Transit		2024	STBG - STATE	\$3,735,416	\$427,535	\$0	\$4,162,951			
FY 21-26 Totals				\$3,735,416	\$427,535	\$0	\$4,162,951			
		E	stimated Project Cost (YOE\$)	\$3,735,416	\$427,535	\$0	\$4,162,951			

LEAD	AGENCY	OD0	Т							
PROJEC		Orego	Oregon Transportation Network -TriMet FFY22							
Proje	ect IDs		Projec	t Description			Project Type			
ODOT KEY	22321									
MTIP ID	71227		nsferred to FTA for delivery. Projects and programs to be determined based on nding requirements.							
RTP ID										
Pł	nase	Year	Fund Type	Federal Amount	Minimum Local Match	Other Amount	Total Amount			
Transit		2022	STBG - STATE	\$3,735,416	\$427,535	\$0	\$4,162,951			
			FY 21-26 Totals	\$3,735,416	\$427,535	\$0	\$4,162,951			
		E	stimated Project Cost (YOE\$)	\$3,735,416	\$427,535	\$0	\$4,162,951			



LEAD A	AGENCY	ODOT	ODOT							
PROJEC	T NAME	Portla	Portland Metro & Surrounding Area Audible Crosswalk Signals							
Proje	ect IDs		Project	t Description			Project Type			
ODOT KEY	21618	Install a	audible crosswalk signals to assi	ist accessibility	for pedestrians	crossing at	Roadway and			
MTIP ID	VATIP ID 71172 various locations throughout the ODOT Region 1 area located in Clackamas Hood River Multnomah and Washington Counties.									
RTP ID	12095		Ũ							
Ph	lase	Year	Fund Type	Federal Amount	Minimum Local Match	Other Amount	Total Amount			
Construction	n	2021	STATE-GEN	\$0	\$0	\$200,000	\$200,000			
FY 21-26 Totals				\$0	\$0	\$200,000	\$200,000			
		E	stimated Project Cost (YOE\$)	\$0	\$0	\$200,000	\$200,000			

LEAD A	LEAD AGENCY		Т						
PROJEC		Portla	Portland Metro and Surrounding Area Operations						
Proje	ect IDs		Projec	t Description			Project Type		
ODOT KEY	21611		ional improvements as needed		Other				
MTIP ID	71165	-	bughout the ODOT Region 1 area located in Clackamas Hood River Multnomah Washington Counties.						
RTP ID	12095		J						
Ph	nase	Year	Fund Type	Federal	Minimum	Other	Total Amount		
				Amount	Local Match	Amount			
Other		2024	STBG - STATE	\$508,908	\$58,247	\$0	\$567,155		
FY 21-26 Totals			\$508,908	\$58,247	\$0	\$567,155			
		E	Stimated Project Cost (YOE\$)	\$508,908	\$58,247	\$0	\$567,155		

LEAD	AGENCY	ODO.	Т							
PROJEC		Portla	Portland Metro and Surrounding Areas Pavement Marking							
Proje	ect IDs		Projec	t Description			Project Type			
ODOT KEY	21604	-	ing and replacement of raised [	-	Roadway and					
MTIP ID	71158		l ensure continued visibility throughout the ODOT Region 1 area located in bridge ckamas Hood River Multnomah and Washington Counties.							
RTP ID	12095									
Pł	nase	Year	Fund Type	Federal	Minimum	Other	Total Amount			
				Amount	Local Match	Amount				
Constructio	n	2021	STATE-GEN	\$0	\$0	\$200,000	\$200,000			
FY 21-26 Totals				\$0	\$0	\$200,000	\$200,000			
		E	stimated Project Cost (YOE\$)	\$0	\$0	\$200,000	\$200,000			



LEAD AGENCY		ODOT	ODOT							
PROJEC	CT NAME	Portla	Portland Metro and Surrounding Areas Signal Detection							
Proje	ect IDs		Project	t Description			Project Type			
ODOT KEY 21605 Signal detection upgrades and replacements to respond to the identified						ified need	Transportation			
MTIP ID	MTIP ID 71159 throughout the ODOT Region 1 area located in Clackamas Hood River Multr and Washington Counties.						System			
RTP ID	12095		shington counties.				Management Operations			
Ph	nase	Year	Fund Type	Federal Amount	Minimum Local Match	Other Amount	Total Amount			
Construction	n	2021	STATE-GEN	\$0	\$0	\$200,000	\$200,000			
FY 21-26 Totals				\$0	\$0	\$200,000	\$200,000			
		E	stimated Project Cost (YOE\$)	\$0	\$0	\$200,000	\$200,000			

LEAD AGENCY		OD0	Т							
PROJEC		Portla	Portland Metro and Surrounding Areas Traffic Monitoring Cameras							
Proje	ect IDs		Projec	t Description			Project Type			
ODOT KEY 21609 Install and replace damaged and obsolete traffic monitoring car						s so that	Transportation			
MTIP ID	71163	-	y conditions are continually mo esponse to incidents throughou			oriate and	System Management			
RTP ID	12095	] '		C			Operations			
Pł	nase	Year	Fund Type	Federal	Minimum	Other	Total Amount			
				Amount	Local Match	Amount				
Constructio	n	2021	STBG - STATE	\$578,759	\$66,242	\$0	\$645,001			
FY 21-26 Totals			FY 21-26 Totals	\$578,759	\$66,242	\$0	\$645,001			
		E	stimated Project Cost (YOE\$)	\$578,759	\$66,242	\$0	\$645,001			

LEAD AGENCY		ODO.	Т						
PROJEC		Portla	Portland Metro and Surrounding Areas Traffic Signal Upgrades						
Proje	ect IDs		Projec	t Description			Project Type		
ODOT KEY 21603 Replace signal heads with Light Emitti				• • •	-		Transportation System		
MTIP ID	71157	enhancing visibility throughout the ODOT Region 1 area located in Clackamas Hood River Multnomah and Washington Counties.							
RTP ID	12095		-				Operations		
Pł	nase	Year	Fund Type	Federal	Minimum	Other	Total Amount		
				Amount	Local Match	Amount			
Constructio	n	2021	STATE-GEN	\$0	\$0	\$200,000	\$200,000		
FY 21-26 Totals			\$0	\$0	\$200,000	\$200,000			
		E	stimated Project Cost (YOE\$)	\$0	\$0	\$200,000	\$200,000		



LEAD AGENCY		ODOT	Γ						
PROJEC	CT NAME	Portland Metro and Surrounding Areas Variable Message Signs							
Proje	ect IDs		Projec	t Description			Project Type		
ODOT KEY					ns (VMS) signs	to improve	Transportation		
MTIP ID	71155		ons and provide real time trave ocated in Clackamas Hood Rive		0	0	System Management		
RTP ID	11104				Operations				
Pł	nase	Year	Fund Type	Federal Amount	Minimum Local Match	Other Amount	Total Amount		
Preliminary	engineering	2022	STBG - STATE	\$294,707	\$33,731	\$0	\$328,438		
Constructio	n	2024	STBG - STATE	\$1,179,128	\$134,956	\$0	\$1,314,084		
FY 21-26 Totals			\$1,473,835	\$168,687	\$0	\$1,642,522			
				ć4 472 025	¢4.00.007	ćo	<i>¢4 €42 522</i>		
		E	stimated Project Cost (YOE\$)	\$1,473,835	\$168,687	\$0	\$1,642,522		

LEAD	AGENCY	ODOT	•						
PROJEC	CT NAME	Portla	Portland Metro/Surrounding Area Traffic Monitoring & Control						
Proje	ect IDs		Projec	t Description			Project Type		
ODOT KEY 21600 Purchase traffic monitoring and cont				ol systems equi	pment such as o	cameras and	Transportation		
MTIP ID	71154	commur	nication infrastructure to impro	ove incident res	ponse within th	ne ODOT	System		
	/1154	Region 1	L area located in Clackamas Ho	od River Multn	omah and Wasł	nington	Management		
RTP ID		Counties	5				Operations		
Pł	nase	Year	Fund Type	Federal	Minimum	Other	Total Amount		
				Amount	Local Match	Amount			
Other		2021	STBG - STATE	\$628,110	\$71,890	\$0	\$700,000		
FY 21-26 Totals			FY 21-26 Totals	\$628,110	\$71,890	\$0	\$700,000		
Estimated Project Cost (YOE\$)				\$628,110	\$71,890	\$0	\$700,000		

LEAD /	AGENCY	ODOT	Г				
PROJEC		Regio	n 1 Bike Crossings				
Proje	ect IDs		Projec	t Description			Project Type
ODOT KEY	20479		d pedestrian improvements at			-	Active
MTIP ID	71005	-	hlin (OR-99E) and OR8 at Base) Iks; tree trimming/removal;  A			-	Transportation
RTP ID		improve	· •	10 /			
Ph	iase	Year	Fund Type	Federal Amount	Minimum Local Match	Other Amount	Total Amount
Constructio	n	2021	ACP0 (100%)	\$1,984,265	\$0	\$152,186	\$2,136,451
FY 21-26 Totals				\$1,984,265	\$0	\$152,186	\$2,136,451
			Prior Years' Totals \$1,260,772 \$75,828			\$0	\$1,336,600
		E	stimated Project Cost (YOE\$)	\$3,245,037	\$75,828	\$152,186	\$3,473,051



LEAD AGENCY		ODO	Т							
PROJEC	PROJECT NAME		Road Safety Audit Implementation							
Proje	ect IDs		Projec	t Description			Project Type			
ODOT KEY	20414		ss unanticipated safety improve	ments as identi	fied. 2018 RTP	approved	Roadway and			
MTIP ID	70970	-HSIP Sa	fety and Operations PGB				bridge			
RTP ID	12095									
Pł	nase	Year	Fund Type	Federal Amount	Minimum Local Match	Other Amount	Total Amount			
Other		2021	AC-HSIP (100%)	\$1,539,244	\$0	\$0	\$1,539,244			
FY 21-26 Totals			\$1,539,244	\$0	\$0	\$1,539,244				
			Estimated Project Cost (YOE\$)	\$1,539,244	\$0	\$0	\$1,539,244			

LEAD AGENCY		ODO.	Г							
PROJE		Sever	Seventies Neighborhood Greenway							
Proj	ect IDs		Projec	t Description			Project Type			
ODOT KEY	20333		calming and way-finding eleme				Active			
MTIP ID	70948		ements; and multi-use path thr n-south bicycle and pedestrian	• ·		address a gap	Transportation			
RTP ID										
Pł	nase	Year	Fund Type	Federal	Minimum	Other	Total Amount			
				Amount	Local Match	Amount				
Purchase rig	ght of way	2021	STBG - STATE	\$39,910	\$4,568	\$55,522	\$100,000			
Other		2021	STBG - STATE	\$19,955	\$2,284	\$27,761	\$50,000			
Constructio	n	2021	STBG - STATE	\$1,566,001	\$179,236	\$2,178,594	\$3,923,831			
FY 21-			FY 21-26 Totals	\$1,625,866	\$186,088	\$2,261,877	\$4,073,831			
Prior Years' Totals				\$373,949	\$42,800	\$520,126	\$936,875			
Estimated Project Cost (YOE\$)				\$1,999,815	\$228,888	\$2,782,003	\$5,010,706			

LEAD	AGENCY	ODO.	Г							
PROJEC		Stark	Stark Street Multimodal Connections							
Proje	ect IDs		Projec	t Description			Project Type			
ODOT KEY	20330		he existing east-west gap in bic	• •	•	-	Active			
MTIP ID	70946		ks and bike lanes on the north petween SW 257th Ave and S Tr	•	f the south side	of SE Stark	Transportation			
RTP ID										
Pł	nase	Year	Fund Type	Federal	Minimum	Other	Total Amount			
				Amount	Local Match	Amount				
Purchase rig	ght of way	2021	STBG - STATE	\$306,669	\$35,100	\$58,232	\$400,001			
Constructio	n	2021	STBG - STATE	\$2,519,127	\$288,325	\$478,343	\$3,285,795			
FY 21-26 Totals				\$2,825,796	\$323,425	\$536,575	\$3,685,796			
			Prior Years' Totals	\$328,582	\$37,608	\$62,393	\$428,583			
		E	stimated Project Cost (YOE\$)	\$3,154,378	\$361,033	\$598,968	\$4,114,379			



LEAD AGENCY		ODOT	Γ						
PROJEC		US26	US26 (Powell Blvd): SE 99th - East City Limits						
Proje	ect IDs		Projec	ct Description			Project Type		
ODOT KEY	21178		6 (Powell Blvd) in SE Portland				Roadway and		
MTIP ID	71033		r turn lane) with sidewalks and Add enhanced pedestrian and		anes or other e	nhanced bike	bridge		
RTP ID			·	-					
Ph	nase	Year	Fund Type	Federal	Minimum	Other	Total Amount		
				Amount	Local Match	Amount			
Other		2021	AC-HB2017 (89.73%)	\$2,691,900	\$308,100	\$0	\$3,000,000		
Constructio	n	2022	AC-HB2017 (89.73%)	\$55,453,140	\$6,346,860	\$0	\$61,800,000		
FY 21-26 Totals				\$58,145,040	\$6,654,960	\$0	\$64,800,000		
Prior Years' Totals				\$36,071,460	\$4,128,540	\$0	\$40,200,000		
Estimated Project Cost (YOE\$)				\$94,216,500	\$10,783,500	\$0	\$105,000,000		

LEAD	AGENCY	ODO	Г							
PROJE	CT NAME	US26/	US26/OR213 Curb Ramps							
Project IDs			Projec	t Description			Project Type			
ODOT KEY	21255	-	and construct curb ramps and			ce with the	Pedestrian			
MTIP ID	71051	America	ans with Disabilities Act (ADA) s	tandards at mu	Itiple locations					
RTP ID										
Pł	nase	Year	Fund Type	Federal	Minimum	Other	Total Amount			
				Amount	Local Match	Amount				
Purchase rig	ght of way	2022	ACP0 - Advance CN	\$94,217	\$10,784	\$0	\$105,001			
Other		2022	ACP0 - Advance CN	\$8,973	\$1,027	\$0	\$10,000			
Constructio	n	2023	STBG - STATE	\$1,000,490	\$114,511	\$0	\$1,115,001			
FY 21-26 Tota			FY 21-26 Totals	\$1,103,680	\$126,322	\$0	\$1,230,002			
			Prior Years' Totals	\$336,488	\$38,513	\$0	\$375,001			
Estimated Project Cost (YOE\$)				\$1,440,168	\$164,835	\$0	\$1,605,003			

LEAD	AGENCY	ODO.	Г							
PROJE	CT NAME	US26:	US26: Glencoe Rd - Cornelius Pass Rd							
Proj	ect IDs		Projec	t Description			Project Type			
ODOT KEY 21597 Pavement resurfacing and bridge work to repa				k to repair rutti	ng and wear in	order to keep	Roadway and			
MTIP ID	71152	this sec	tion of roadway safe for travel				bridge			
RTP ID	12094									
Pł	nase	Year	Fund Type	Federal	Minimum	Other	Total Amount			
				Amount	Local Match	Amount				
Preliminary	engineering	2022	NHPP (Z001)	\$1,627,675	\$186,295	\$0	\$1,813,970			
Constructio	'n	2024	NHPP (Z001)	\$9,857,047	\$1,128,183	\$0	\$10,985,230			
FY 21-26 Totals			\$11,484,722	\$1,314,478	\$0	\$12,799,200				
Estimated Project Cost (YOE\$)				\$11,484,722	\$1,314,478	\$0	\$12,799,200			



LEAD	AGENCY	ODOT	-						
PROJEC	CT NAME	US26: SE 8th Ave - SE 87th Ave							
Proje	ect IDs		Projec	t Description			Project Type		
ODOT KEY	21614	-	signals and improve intersection	Roadway and					
MTIP ID	71168	this sect	tion of highway.				bridge		
RTP ID	12095	-							
Pł	nase	Year	Fund Type	Federal	Minimum	Other	Total Amount		
				Amount	Local Match	Amount			
Preliminary	engineering	2021	HSIP (92.22)	\$20,866	\$1,760	\$0	\$22,626		
Purchase rig	ght of way	2022	HSIP (92.22)	\$5,821	\$491	\$0	\$6,312		
Constructio	n	2022	HSIP (92.22)	\$69,127	\$5 <i>,</i> 832	\$0	\$74,959		
FY 21-26 Totals				\$95,814	\$8,083	\$0	\$103,897		
		E	stimated Project Cost (YOE\$)	\$95,814	\$8,083	\$0	\$103,897		

LEAD /	LEAD AGENCY		Т				
PROJEC	PROJECT NAME		at Bridge Ave Ramps				
Proje	ect IDs		Projec	t Description			Project Type
ODOT KEY	20522	Design	for tree hazard removal and pi	nned mesh inst	allation.		Roadway and
MTIP ID	70983	-					bridge
RTP ID		-					
Pł	nase	Year	Fund Type	Federal	Minimum	Other	Total Amount
				Amount	Local Match	Amount	
Constructio	n	2021	STBG - STATE	\$2,518,003	\$288,197	\$0	\$2,806,200
	FY 21-26 Totals \$2,518,003 \$288,197				\$0	\$2,806,200	
			Prior Years' Totals	\$589 <i>,</i> 978	\$67,526	\$0	\$657,504
		E	stimated Project Cost (YOE\$)	\$3,107,981	\$355,723	\$0	\$3,463,704

LEAD AGENCY		ODO	Г							
PROJEC	CT NAME	US30:	US30: NW Saltzman Rd - NW Bridge Ave							
Proje	ect IDs		Projec	t Description			Project Type			
ODOT KEY	20208	Repave	roadway; upgrade ADA ramps	to current stan	dards; improve	access	Roadway and			
MTIP ID	70938	manage	ment; and address drainage as	needed.			bridge			
RTP ID	12095									
Pł	nase	Year	Fund Type	Federal	Minimum	Other	Total Amount			
				Amount	Local Match	Amount				
Other		2021	ACP0 - Advance CN	\$62,811	\$7,189	\$0	\$70,000			
Constructio	n	2021	ACP0 - Advance CN	\$5,181,716	\$593,071	\$1,000,000	\$6,774,787			
FY 21-26 Totals				\$5,244,527	\$600,260	\$1,000,000	\$6,844,787			
			Prior Years' Totals	\$2,399,306	\$274,611	\$0	\$2,673,917			
Estimated Project Cost (YOE\$) \$7,64					\$874,871	\$1,000,000	\$9,518,704			



LEAD /	AGENCY	ODO.	Т							
PROJEC	CT NAME	US30	US30: Sandy River - OR35							
Proje	ect IDs		Projec	t Description			Project Type			
ODOT KEY	21613	0 0	e and signal improvements to ir	ncrease the visil	oility of intersed	ctions and	Roadway and			
MTIP ID	71167	Improv	e safety along this highway.				bridge			
RTP ID	12095	-								
Ph	nase	Year	Fund Type	Federal	Minimum	Other	Total Amount			
				Amount	Local Match	Amount				
Preliminary	engineering	2022	HSIP (92.22)	\$128,470	\$10,838	\$0	\$139,308			
Purchase rig	ght of way	2023	HSIP (92.22)	\$6,541	\$552	\$0	\$7,093			
Other		2024	HSIP (92.22)	\$7,326	\$618	\$0	\$7,944			
Constructio	n	2024	HSIP (92.22)	\$390,231	\$32,921	\$0	\$423,152			
			FY 21-26 Totals	\$532,568	\$44,929	\$0	\$577,497			
		E	stimated Project Cost (YOE\$)	\$532,568	\$44,929	\$0	\$577,497			

LEAD AGENCY		ODO.	ODOT							
PROJEC	CT NAME	US30:	US30: Troutdale (Sandy River) Bridge							
Proje	ect IDs		Projec	t Description			Project Type			
ODOT KEY	21710		significant bridge footing erosi	on to protect th	e structure from	m further	Roadway and			
MTIP ID	71196	damage	<u>.</u>				bridge			
RTP ID	12092	-								
Pł	nase	Year	Fund Type	Federal	Minimum	Other	Total Amount			
				Amount	Local Match	Amount				
Purchase rig	ght of way	2021	STBG - STATE	\$35,267	\$4,036	\$0	\$39,303			
Other		2023	STBG - STATE	\$103,460	\$11,841	\$0	\$115,301			
Constructio	n	2023	STBG - STATE	\$3,717,578	\$425,493	\$0	\$4,143,071			
FY 21-26 Totals				\$3,856,305	\$441,370	\$0	\$4,297,675			
			Prior Years' Totals	\$602,427	\$68,950	\$0	\$671,377			
		E	stimated Project Cost (YOE\$)	\$4,458,732	\$510,320	\$0	\$4,969,052			

LEAD	AGENCY	ODOT					
PROJE	CT NAME	US30:	Watson Rd - NW Hoge Ave				
Proj	ect IDs		Projec	t Description			Project Type
ODOT KEY 21779 Repair or replace culverts in poor cond				dition along this	s corridor to ens	sure to	Roadway and
MTIP ID	71198	prevent	further damage and possible of	collapse.			bridge
RTP ID	12093						
Pł	nase	Year	Fund Type	Federal	Minimum	Other	Total Amount
				Amount	Local Match	Amount	
Preliminary	engineering	2021	NHPP (Z001)	\$410,246	\$46,954	\$0	\$457,200
Constructio	n	2023	NHPP (Z001)	\$957,240	\$109,560	\$0	\$1,066,800
FY 21-26 Totals			\$1,367,486	\$156,514	\$0	\$1,524,000	
		E	stimated Project Cost (YOE\$)	\$1,367,486	\$156,514	\$0	\$1,524,000



LEAD /	AGENCY	ODO.	ODOT							
PROJEC	CT NAME	US30	US30B: Bridge Over Private Driveway							
Proje	ect IDs		Projec	t Description			Project Type			
ODOT KEY	21704		s to prevent concrete fragment				Roadway and			
MTIP ID	71193	and deo the stru	ck pavement repair to restore t icture.	he traveling sur	face and extend	d the life of	bridge			
RTP ID	12092									
Ph	nase	Year	Fund Type	Federal	Minimum	Other	Total Amount			
				Amount	Local Match	Amount				
Preliminary	engineering	2022	STBG - STATE	\$238,143	\$27,257	\$0	\$265,400			
Purchase rig	ght of way	2023	STBG - STATE	\$12,008	\$1,374	\$0	\$13,382			
Constructio	n	2024	STBG - STATE	\$1,494,233	\$171,022	\$0	\$1,665,255			
FY 21-26 Totals				\$1,744,384	\$199,653	\$0	\$1,944,037			
		E	stimated Project Cost (YOE\$)	\$1,744,384	\$199,653	\$0	\$1,944,037			

LEAD	AGENCY	OD0	Г							
PROJEC	CT NAME	US30	US30B: St. Johns Bridge							
Proje	ect IDs		Projec	t Description			Project Type			
ODOT KEY	21707	Repairs	s of the columns and arched co	ncrete connecti	on between the	e columns to	Roadway and			
MTIP ID	71194		concrete fragments breaking will increase safety for those b	•			bridge			
RTP ID	12092		,							
Pł	nase	Year	Fund Type	Federal	Minimum	Other	Total Amount			
				Amount	Local Match	Amount				
Purchase rig	ght of way	2021	STBG - STATE	\$222,765	\$25,496	\$0	\$248,261			
Constructio	n	2022	STBG - STATE	\$10,225,975	\$1,170,409	\$0	\$11,396,384			
FY 21-26 Totals			FY 21-26 Totals	\$10,448,740	\$1,195,905	\$0	\$11,644,645			
Prior Years' Totals			\$1,471,587	\$168,430	\$0	\$1,640,017				
Estimated Project Cost (YOE\$)			\$11,920,327	\$1,364,335	\$0	\$13,284,662				



LEAD	AGENCY	ODO.	Г						
PROJEC	CT NAME	Washington County Safety Bike and Pedestrian Improvements							
Proje	ect IDs		Projec	Project Description					
ODOT KEY	21615		le street lighting signals signs st		Roadway and				
MTIP ID	71169	warning locatior	g system install bike lanes and f ns.	lashing lights to	increase safety	at various	bridge		
RTP ID	12095								
Pł	nase	Year	Fund Type	Federal Amount	Minimum Local Match	Other Amount	Total Amount		
Preliminary	engineering	2021	HSIP (92.22)	\$511,677	\$43,167	\$0	\$554,844		
Preliminary	engineering	2021	AC-HSIP (92.22%)	\$156,750	\$13,224	\$0	\$169,974		
Purchase rig	ght of way	2022	AC-HSIP (92.22%)	\$52,327	\$4,414	\$0	\$56,741		
Purchase rig	ght of way	2022	HSIP (92.22)	\$34,928	\$2,947	\$0	\$37,875		
Other		2023	AC-HSIP (92.22%)	\$13,913	\$1,174	\$0	\$15,087		
Other		2023	HSIP (92.22)	\$51,349	\$4,332	\$0	\$55,681		
Constructio	n	2023	AC-HSIP (92.22%)	\$514,179	\$43,378	\$0	\$557,557		
Construction		2023	HSIP (92.22)	\$2,052,054	\$173,118	\$0	\$2,225,172		
	FY 21-26 Totals		\$3,387,177	\$285,754	\$0	\$3,672,931			
	Estimated Project Cost (YOE\$)				\$285,754	\$0	\$3,672,931		

LEAD	AGENCY	OD0	Т								
PROJE		West	West Systemic Signals and Illumination (ODOT)								
Proj	ect IDs		Projec	t Description			Project Type				
ODOT KEY	20376		ation intersection work bike an	•	•		Roadway and				
MTIP ID	70958	-	vork signs warnings striping me ements at various locations (PG	-	ocation and oth	er safety	bridge				
RTP ID			·								
Pł	nase	Year	Fund Type	Federal	Minimum	Other	Total Amount				
				Amount	Local Match	Amount					
Purchase rig	ght of way	2021	HSIP (92.22)	\$250,654	\$21,146	\$0	\$271,800				
Constructio	n	2021	HSIP (92.22)	\$4,808,674	\$405,676	\$0	\$5,214,350				
FY 21-26 Totals				\$5,059,328	\$426,822	\$0	\$5,486,150				
Prior Years' Totals				\$1,378,089	\$116,260	\$0	\$1,494,349				
		E	stimated Project Cost (YOE\$)	\$6,437,417	\$543,082	\$0	\$6,980,499				



LEAD	AGENCY	Orego	Oregon City							
PROJE	CT NAME	Beave	Beavercreek Rd: Molalla Ave - S Maplelane Rd (Oregon City)							
Proj	ect IDs		Projec	t Description			Project Type			
ODOT KEY 21619 Improvements including signals sign				flashing lights a	nd signal conne	ctivity	Roadway and			
MTIP ID	71173	improve	ements to increase safety on th	is road.			bridge			
RTP ID	12095									
PI	hase	Year	Fund Type	Federal	Minimum	Other	Total Amount			
				Amount	Local Match	Amount				
Preliminary	engineering	2021	HSIP (92.22)	\$197,016	\$16,621	\$0	\$213,637			
Constructio	n	2023	HSIP (92.22)	\$923,806	\$77,935	\$0	\$1,001,741			
FY 21-26 Totals			\$1,120,822	\$94,556	\$0	\$1,215,378				
Estimated Project Cost (YOE\$)				\$1,120,822	\$94,556	\$0	\$1,215,378			

LEAD	AGENCY	Oreg	Oregon City						
PROJEC	CT NAME	Willar	Willamette Falls Path/OR 99E Enhance: 10th St - Railroad Ave						
Proje	ect IDs		Projec	t Description			Project Type		
ODOT KEY 22142 Complete project development activit				ies to develop f	uture Willamet	te Falls	Active		
MTIP ID	71088		Use Path and OR99E (McLough ements between 10th Street ar	<i>,</i> ,	,	d streetscape	Transportation		
RTP ID	10123								
Pł	nase	Year	Fund Type	Federal Amount	Minimum Local Match	Other Amount	Total Amount		
Planning		2022	STBG-URBAN	\$673,000	\$77,028	\$0	\$750,028		
FY 21-26 Totals				\$673,000	\$77,028	\$0	\$750,028		
Estimated Project Cost (YOE\$)				\$673,000	\$77,028	\$0	\$750,028		

LEAD A	AGENCY	Port	of Portland				
PROJEC		40 M	ile Loop: Blue Lake Park - Sund	ial & Harlow Ro	1		
Proje	ect IDs		Projec	t Description			Project Type
ODOT KEY	17270		oject consists of two approved	• • • •			Trail
MTIP ID	70007		1.7 miles of mixed-trail improve nt 1 and includes 1900 ft runnin				
RTP ID	10408	-	13 RFFA Award)	-			
Ph	nase	Year	Fund Type	Federal	Minimum	Other	Total Amount
				Amount	Local Match	Amount	
Construction	n	2021	STP - Urban	\$2,004,083	\$229,376	\$0	\$2,233,459
FY 21-26 Totals \$					\$229,376	\$0	\$2,233,459
Prior Years' Totals				\$1,068,338	\$122,276	\$15,462	\$1,206,076
Estimated Project Cost (YOE\$)				\$3,072,421	\$351,652	\$15,462	\$3,439,535



LEAD AGENCY		Port of P	Port of Portland							
PROJEC		NE Colur	NE Columbia Blvd: Cully Blvd and Alderwood Rd							
Proje	ect IDs		Projec	t Description			Project Type			
ODOT KEY	18837		eplace a signal and construct	•		•	Roadway and			
MTIP ID	70778		l for future side-by-side left- sidewalks at the Columbia/A		•		bridge			
RTP ID		Cully								
Pł	nase	Year	Fund Type	Federal	Minimum	Other	Total Amount			
				Amount	Local Match	Amount				
Purchase rig	ght of way	2021	STBG - STATE	\$1,237,904	\$141,684	\$0	\$1,379,588			
Constructio	n	2021	STBG - STATE	\$2,585,775	\$295,954	\$0	\$2,881,729			
FY 21-26 Totals			\$3,823,679	\$437,638	\$0	\$4,261,317				
Prior Years' Totals			\$715,177	\$81,855	\$0	\$797,032				
Estimated Project Cost (YOE\$)				\$4,538,856	\$519,493	\$0	\$5,058,349			

LEAD AGENCY		Portl	and		Portland						
PROJE		Brent	Brentwood Darlington Bike/Ped Improvements								
Proj	ect IDs		Projec	t Description			Project Type				
ODOT KEY	20812		ct to parks community gardens		-	• •	Active				
MTIP ID	70877		k. Greenway provides connectio r(2019-21 RFFA Award)	ons between bi	keways in Sprin	igwater	Transportation				
RTP ID	11193										
Pł	nase	Year	Fund Type	Federal	Minimum	Other	Total Amount				
				Amount	Local Match	Amount					
Purchase rig	ght of way	2021	TA - URBAN	\$153,025	\$17,514	\$135,511	\$306,050				
Other		2021	TA - URBAN	\$44,865	\$5,135	\$0	\$50,000				
Constructio	n	2021	TA - URBAN	\$1,043,610	\$119,446	\$2,850,316	\$4,013,372				
FY 21-26 Totals			FY 21-26 Totals	\$1,241,500	\$142,095	\$2,985,827	\$4,369,422				
Prior Years' Totals				\$918,500	\$105,126	\$813,374	\$1,837,000				
		E	stimated Project Cost (YOE\$)	\$2,160,000	\$247,221	\$3,799,201	\$6,206,422				

LEAD AGENCY		Portla	and				
PROJE	CT NAME	Centr	al City in Motion				
Proj	ect IDs		Projec	t Description			Project Type
<b>ODOT KEY 19299</b> The project will develop a strategy that identifies multimodal safety projects and					Bike		
MTIP ID	70677	prioritiz	es investments in the Portland	Central City.			
RTP ID	10232						
Pł	nase	Year	Fund Type	Federal	Minimum	Other	Total Amount
				Amount	Local Match	Amount	
Purchase rig	ght of way	2021	LOCAL	\$0	\$0	\$111,445	\$111,445
Constructio	n	2021	LOCAL	\$0	\$0	\$4,346,372	\$4,346,372
			FY 21-26 Totals	\$0	\$0	\$4,457,817	\$4,457,817
			Prior Years' Totals	\$852,000	\$97,515	\$722,166	\$1,671,681
		E	stimated Project Cost (YOE\$)	\$852,000	\$97,515	\$5,179,983	\$6,129,498



LEAD AGENCY		Portla	ind						
PROJEC	CT NAME	Centra	Central Systemic Signal and Illumination (Portland)						
Proje	ect IDs		Projec	t Description			Project Type		
ODOT KEY	20334	Illumina	ation; intersection work; bike a	nd pedestrian i	mprovements;	ADA	Roadway and		
MTIP ID	70949		es; signal work; signs; warnings fety improvements.	; striping; media	ans; utility reloo	cation; and	bridge		
RTP ID									
Pł	nase	Year	Fund Type	Federal	Minimum	Other	Total Amount		
				Amount	Local Match	Amount			
Purchase rig	ght of way	2021	HSIP (92.22)	\$58,560	\$4,940	\$0	\$63,500		
Other		2021	HSIP (92.22)	\$16,692	\$1,408	\$0	\$18,100		
Constructio	n	2021	HSIP (92.22)	\$735,233	\$62,027	\$0	\$797,260		
FY 21-26				\$810,485	\$68,375	\$0	\$878,860		
			Prior Years' Totals	\$904,396	\$76,298	\$0	\$980,694		
		E	stimated Project Cost (YOE\$)	\$1,714,881	\$144,673	\$0	\$1,859,554		

LEAD	AGENCY	Portla	nd						
PROJEC		City of	City of Portland Safety Project						
Proje	ect IDs		Projec	t Description			Project Type		
ODOT KEY	20304		ay include intersection improv		-		Roadway and		
MTIP ID	70944	-	ork; medians; traffic seperator nprovements. (ARTS PGB)	s; striping; signi	ng; warnings a	nd other	bridge		
RTP ID									
Pł	nase	Year	Fund Type	Federal	Minimum	Other	Total Amount		
				Amount	Local Match	Amount			
Purchase rig	ght of way	2021	HSIP	\$111,586	\$9,414	\$0	\$121,000		
Other		2021	HSIP	\$57,176	\$4,824	\$0	\$62,000		
Constructio	n	2021	HSIP	\$5,311,273	\$448,077	\$0	\$5,759,350		
FY 21-26 Totals			\$5,480,035	\$462,315	\$0	\$5,942,350			
			Prior Years' Totals	\$1,239,806	\$104,594	\$0	\$1,344,400		
Estimated Project Cost (YOE\$)				\$6,719,841	\$566,909	\$0	\$7,286,750		

LEAD /	AGENCY	Portl	and						
PROJEC	CT NAME	Cully	Cully/Columbia & Columbia/Alderwood Improvements						
Proje	ect IDs		Projec	t Description			Project Type		
ODOT KEY	22132		uct intersection safety improve		•		Roadway and		
MTIP ID	71092		ng sidewalks curb and gutter im d crossing on Cully.	provements tre	e landscaping a	and new	bridge		
RTP ID	10336								
Ph	nase	Year	Fund Type	Federal	Minimum	Other	Total Amount		
				Amount	Local Match	Amount			
Preliminary	engineering	2021	STBG-URBAN	\$1,016,176	\$116,306	\$0	\$1,132,482		
Purchase rig	ght of way	2023	STBG-URBAN	\$193,304	\$22,125	\$0	\$215,429		
Other		2023	STBG-URBAN	\$44,865	\$5,135	\$0	\$50,000		
Construction 2025 STBC		STBG-URBAN	\$2,179,847	\$249,493	\$1,256,942	\$3,686,282			
FY 21-26 Totals			\$3,434,192	\$393,059	\$1,256,942	\$5,084,193			
	Estimated Project Cost (YOE\$)				\$393,059	\$1,256,942	\$5,084,193		



LEAD	AGENCY	Portla	nd								
PROJE	CT NAME	I-205 L	I-205 Undercrossing (Sullivans Gulch)								
Proj	ect IDs		Projec	t Description			Project Type				
ODOT KEY	20332	Provide	safe access across I-205 for bi	cyclists and ped	lestrians by imp	proving local	Active				
MTIP ID	70947		prridors on the west side of I-2 estrian undercrossing.	05 and construe	cting an east-w	est bicycle	Transportation				
RTP ID			2								
Pł	nase	Year	Fund Type	Federal	Minimum	Other	Total Amount				
				Amount	Local Match	Amount					
Purchase rig	ght of way	2021	OTHER - LOCAL	\$0	\$0	\$107,900	\$107,900				
Constructio	n	2021	TA - STATE	\$1,682,468	\$192,566	\$0	\$1,875,034				
Constructio	n	2021	OTHER - LOCAL	\$0	\$0	\$645,047	\$645,047				
FY 21-26 Totals				\$1,682,468	\$192,566	\$752,947	\$2,627,981				
			Prior Years' Totals	\$0	\$0	\$962,209	\$962,209				
		Es	stimated Project Cost (YOE\$)	\$1,682,468	\$192,566	\$1,715,156	\$3,590,190				

LEAD AGENCY		Portl	and							
PROJEC		Jade a	Jade and Montavilla Multi-modal Improvements							
Proje	ect IDs		Projec	t Description			Project Type			
ODOT KEY	20814		uct multi-modal improvements		•		Active			
MTIP ID	70884	and cor RFFA A	nnecting to the Jade District and ward)	d Montavilla Ne	ighborhood Ce	nters. (19-21	Transportation			
RTP ID	11572									
Pł	nase	Year	Fund Type	Federal	Minimum	Other	Total Amount			
				Amount	Local Match	Amount				
Purchase rig	ght of way	2021	TA - URBAN	\$193,075	\$22,098	\$170,977	\$386,150			
Other		2021	OTHER - LOCAL	\$0	\$0	\$50,000	\$50,000			
Constructio	n	2021	STBG-URBAN	\$1,768,475	\$202,410	\$3,069,907	\$5,040,792			
FY 21-26 Totals			\$1,961,550	\$224,508	\$3,290,884	\$5,476,942				
			Prior Years' Totals	\$1,158,450	\$132,590	\$1,025,859	\$2,316,899			
Estimated Project Cost (YOE\$)				\$3,120,000	\$357,098	\$4,316,743	\$7,793,841			

LEAD	AGENCY	Portl	and							
PROJEC	CT NAME	N Wil	N Willamette Blvd ATC: N Rosa Parks Ave - N Richmond Ave							
Proje	ect IDs		Projec	t Description			Project Type			
ODOT KEY	22133	Constr	uct/Enhance existing bike lanes	along Willame	tte Blvd from R	osa Parks to	Active			
MTIP ID	71127		extend bike lanes from Ida to F e pedestrian safety and transit			ements to	Transportation			
RTP ID	11842			-						
Pł	nase	Year	Fund Type	Federal	Minimum	Other	Total Amount			
				Amount	Local Match	Amount				
Preliminary	engineering	2022	STBG-URBAN	\$1,185,333	\$135,667	\$0	\$1,321,000			
Purchase rig	ght of way	2024	STBG-URBAN	\$44,865	\$5,135	\$0	\$50,000			
Other		2024	STBG-URBAN	\$44,865	\$5,135	\$0	\$50,000			
Constructio	n	2026	STBG-URBAN	\$3,180,937	\$364,072	\$1,139,991	\$4,685,000			
FY 21-26 Totals			\$4,456,000	\$510,009	\$1,139,991	\$6,106,000				
	Estimated Project Cost (YOE\$)				\$510,009	\$1,139,991	\$6,106,000			



LEAD AGENCY		Port	Portland							
PROJEC	CT NAME	NE 122nd Ave Safety & Access: Beech - Wasco								
Proje	ect IDs		Projec	t Description			Project Type			
ODOT KEY	22134	Constr	Beech NE	Active						
MTIP ID	71098		ento/ NE Brazee NE Broadway/ mah St. (Transit: ETC)	NE Hancock St	and NE Wasco	St/NE	Transportation			
RTP ID	11868		· · · · ·							
Ph	nase	Year	Fund Type	Federal	Minimum	Other	Total Amount			
				Amount	Local Match	Amount				
Preliminary	engineering	2022	STBG-URBAN	\$908,740	\$104,009	\$713,627	\$1,726,376			
Other		2024	STBG-URBAN	\$89,730	\$10,270	\$0	\$100,000			
Constructio	n	2026	STBG-URBAN	\$3,545,230	\$405,767	\$713,627	\$4,664,624			
FY 21			FY 21-26 Totals	\$4,543,700	\$520,046	\$1,427,254	\$6,491,000			
		E	stimated Project Cost (YOE\$)	\$4,543,700	\$520,046	\$1,427,254	\$6,491,000			

LEAD AGENCY		Portl	and							
PROJEC	CT NAME	NE 12	th Ave Over I-84 & Union Pacif	ic RR Bridge (P	ortland)					
Proje	ect IDs		Projec	t Description			Project Type			
ODOT KEY	21283	On NE	12th Ave over I-84 construct pr	otective fencing	g for the 12th A	ve bridge to	Roadway and			
MTIP ID	71054		safety to the traveling motoris d by HB2017.	t and to meet c	urrect safety st	andards as	bridge			
RTP ID		] '								
Pł	nase	Year	Fund Type	Federal	Minimum	Other	Total Amount			
				Amount	Local Match	Amount				
Constructio	n	2021	STBG - STATE	\$1,589,049	\$181,874	\$0	\$1,770,923			
FY 21-26 Totals				\$1,589,049	\$181,874	\$0	\$1,770,923			
			Prior Years' Totals	\$368,181	\$42,140	\$0	\$410,321			
Estimated Project Cost (YOE\$)				\$1,957,230	\$224,014	\$0	\$2,181,244			

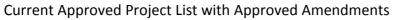
LEAD	LEAD AGENCY		nd							
PROJE	CT NAME	NE Fre	NE Fremont St: 102nd Ave - 122nd Ave (Portland)							
Proj	ect IDs		Projec	t Description			Project Type			
ODOT KEY	21631		peed bumps to reduce vehicle	Roadway and						
MTIP ID	71185	section.	brid							
RTP ID	12095									
Pł	nase	Year	Fund Type	Federal	Minimum	Other	Total Amount			
				Amount	Local Match	Amount				
Preliminary	engineering	2021	HSIP (92.22)	\$30,869	\$2,604	\$0	\$33,473			
Constructio	n	2023	HSIP (92.22)	\$135,515	\$11,433	\$0	\$146,948			
			FY 21-26 Totals	\$166,384	\$14,037	\$0	\$180,421			
		Es	timated Project Cost (YOE\$)	\$166,384	\$14,037	\$0	\$180,421			



LEAD AGENCY		Portl	Portland							
PROJEC	CT NAME	NE Ha	NE Halsey Street Bike/Ped/Transit Improvements							
Proje	ect IDs		Projec	t Description			Project Type			
ODOT KEY	20813		mprovements intersection red	Roadway and						
MTIP ID	70880		crossings on NE Halsey betwee ath from the 82nd Ave. MAX sta			n 65th to	bridge			
RTP ID	11559			-	-					
Ph	nase	Year	Fund Type	Federal	Minimum	Other	Total Amount			
				Amount	Local Match	Amount				
Purchase rig	ght of way	2021	STBG-URBAN	\$147,320	\$16,861	\$0	\$164,181			
Other		2021	STBG-URBAN	\$44,865	\$5,135	\$0	\$50,000			
Construction	n	2021	TA - URBAN	\$250,598	\$28,682	\$0	\$279,280			
Construction	n	2021	STBG-URBAN	\$1,071,762	\$122,668	\$2,485,309	\$3,679,739			
			FY 21-26 Totals	\$1,514,545	\$173,346	\$2,485,309	\$4,173,200			
Prior Years' Totals				\$839,055	\$96,034	\$0	\$935,089			
		E	stimated Project Cost (YOE\$)	\$2,353,600	\$269,380	\$2,485,309	\$5,108,289			

LEAD AGENCY		Portland	Portland							
PROJEC	CT NAME	NE Killingsworth St: MLK Jr Blvd - 33rd Ave (Portland)								
Proje	ect IDs		Projec	t Description			Project Type			
ODOT KEY	21626		tall pedestrian crossing islands to improve safety by reducing crossing Road Road Road Road Road Road Road Road							
MTIP ID	71180		and allowing pedestrians to o			ow at a time.	bridge			
RTP ID	11846			-	-					
Pł	nase	Year	Fund Type	Federal Amount	Minimum Local Match	Other Amount	Total Amount			
Preliminary	engineering	2021	HSIP (92.22)	\$64,995	\$5,483	\$0	\$70,478			
Constructio	n	2023	HSIP (92.22)	\$314,834	\$26,560	\$0	\$341,394			
FY 21-26 Totals				\$379,829	\$32,043	\$0	\$411,872			
		Estir	mated Project Cost (YOE\$)	\$379,829	\$32,043	\$0	\$411,872			

LEAD	AGENCY	Portl	Portland							
PROJEC	CT NAME	NE M	NE MLK Blvd Safety & Access to Transit: Cook-Bighland							
Proje	ect IDs		Projec	t Description			Project Type			
ODOT KEY	22135	Constr	uct pedestrian crossing and inte	ersection chann	elization impro	vements on	Active			
MTIP ID	71090		Solve at various locations betw pgrades at NE Fremont and NE		0		Transportation			
RTP ID	10302	at both	intersection							
Pł	nase	Year	Fund Type	Federal	Minimum	Other	Total Amount			
				Amount	Local Match	Amount				
Preliminary	engineering	2022	STBG-URBAN	\$987,030	\$112,970	\$0	\$1,100,000			
Purchase rig	ght of way	2024	STBG-URBAN	\$78,065	\$8,935	\$0	\$87,000			
Other		2024	STBG-URBAN	\$44,865	\$5,135	\$0	\$50,000			
Constructio	n	2026	STBG-URBAN	\$1,513,040	\$173,174	\$1,799,786	\$3,486,000			
FY 21-26 Totals			\$2,623,000	\$300,214	\$1,799,786	\$4,723,000				
		E	stimated Project Cost (YOE\$)	\$2,623,000	\$300,214	\$1,799,786	\$4,723,000			





LEAD AGENCY		Portl	and				
PROJEC	CT NAME	NW T	hurman St Over Macleay Park				
Proje	Project IDs		Projec	t Description			Project Type
ODOT KEY	20384	Paint t	he bridge to extend the life of t	he structure.			Roadway and
MTIP ID	70960	-					bridge
RTP ID							
Ph	nase	Year	Fund Type	Federal Amount	Minimum Local Match	Other Amount	Total Amount
Constructio	n	2022	STBG - STATE	\$3,907,149	\$447,191	\$0	\$4,354,340
			FY 21-26 Totals	\$3,907,149	\$447,191	\$0	\$4,354,340
			Prior Years' Totals	\$476,421	\$54,529	\$0	\$530,950
		E	stimated Project Cost (YOE\$)	\$4,383,570	\$501,720	\$0	\$4,885,290

LEAD	AGENCY	Portl	Portland							
PROJEC		OR99	OR99W/Barbur Blvd Area: Sidewalk Infill Projects							
Proje	ect IDs		Projec	t Description			Project Type			
ODOT KEY	21407		ete sidewalk projects at multipl	•	Pedestrian					
MTIP ID	71060		Blvd) install flashing lights at th St to create a safer environmen							
RTP ID	11564	transpo	ortation corridor	-	_					
Pł	nase	Year	Fund Type	Federal	Minimum	Other	Total Amount			
				Amount	Local Match	Amount				
Purchase rig	ght of way	2021	STBG-URBAN	\$22,433	\$2,568	\$0	\$25,001			
Other		2021	STBG-URBAN	\$22,433	\$2,568	\$0	\$25,001			
Constructio	n	2021	STBG-URBAN	\$1,316,776	\$150,711	\$0	\$1,467,487			
FY 21-26			FY 21-26 Totals	\$1,361,642	\$155,847	\$0	\$1,517,489			
			Prior Years' Totals	\$377,763	\$43,237	\$0	\$421,000			
		E	stimated Project Cost (YOE\$)	\$1,739,405	\$199,084	\$0	\$1,938,489			

LEAD AGENCY		Portla	Portland							
PROJEC	CT NAME	Red E	Red Electric Trail: SW Bertha - SW Capitol Hwy							
Proje	ect IDs		Projec	t Description			Project Type			
ODOT KEY	17268		e east-west route for pedestria	-		with an off-	Trail			
MTIP ID	70005	street t	rail and relocate water line as p	part of project s	cope.					
RTP ID	10354	_								
Pł	nase	Year	Fund Type	Federal	Minimum	Other	Total Amount			
				Amount	Local Match	Amount				
Constructio	n	2021	STP - Urban	\$196,160	\$22,451	\$0	\$218,611			
Constructio	n	2021	CMAQ - URBAN	\$1,359,410	\$155,591	\$0	\$1,515,001			
Constructio	n	2021	OTHER	\$0	\$0	\$1,727,616	\$1,727,616			
			FY 21-26 Totals	\$1,555,570	\$178,042	\$1,727,616	\$3,461,228			
			Prior Years' Totals	\$576,644	\$65,999	\$428,271	\$1,070,914			
		E	stimated Project Cost (YOE\$)	\$2,132,214	\$244,041	\$2,155,887	\$4,532,142			



LEAD AGENCY		Portla	Portland							
PROJEC	CT NAME	SE Be	SE Belmont St: 7th Ave - 34th Ave (Portland)							
Proje	ect IDs		Projec	t Description			Project Type			
ODOT KEY	<b>DDOT KEY</b> 21627 Install lighting at 21 intersections to improve visibility and safety.						Roadway and			
MTIP ID	71181	-	bridge							
RTP ID	12095									
Pł	nase	Year	Fund Type	Federal	Minimum	Other	Total Amount			
				Amount	Local Match	Amount				
Preliminary	engineering	2021	HSIP (92.22)	\$48,902	\$4,126	\$0	\$53,028			
Constructio	'n	2023	HSIP (92.22)	\$214,467	\$18,093	\$0	\$232,560			
FY 21-26 Totals			\$263,369	\$22,219	\$0	\$285,588				
		E	stimated Project Cost (YOE\$)	\$263,369	\$22,219	\$0	\$285,588			

LEAD AGENCY		Portl	and							
PROJE	CT NAME	SE Div	SE Division St: 148th Ave - 174th Ave (Portland)							
Project IDs			Projec	t Description			Project Type			
ODOT KEY	21629		t existing two-way left turn lan	e safety on	Roadway and					
MTIP ID	71183	this sec	ection. bridge							
RTP ID	12095									
Pł	nase	Year	Fund Type	Federal	Minimum	Other	Total Amount			
				Amount	Local Match	Amount				
Preliminary	engineering	2021	HSIP (92.22)	\$444,883	\$37,532	\$0	\$482,415			
Constructio	n	2023	HSIP (92.22)	\$1,949,044	\$164,428	\$0	\$2,113,472			
FY 21-26 Totals			\$2,393,927	\$201,960	\$0	\$2,595,887				
Estimated Project Cost (YOE\$)				\$2,393,927	\$201,960	\$0	\$2,595,887			

LEAD AGENCY		Portla	and							
PROJEC	CT NAME	SE Fla	SE Flavel St at 72nd Ave (Portland)							
Proje	ect IDs		Project	t Description			Project Type			
ODOT KEY	21635	Rebuild	d the traffic signal adding left tu	rn capability ar	nd add lighting t	to improve	Roadway and			
MTIP ID	71189	safety a	t this intersection.				bridge			
RTP ID	12095									
Pł	nase	Year	Fund Type	Federal	Minimum	Other	Total Amount			
				Amount	Local Match	Amount				
Preliminary	engineering	2021	HSIP (92.22)	\$164,154	\$13,849	\$0	\$178,003			
Constructio	n	2023	HSIP (92.22)	\$776,826	\$65,536	\$0	\$842,362			
FY 21-26 Totals			\$940,980	\$79,385	\$0	\$1,020,365				
Estimated Project Cost (YOE\$)				\$940,980	\$79,385	\$0	\$1,020,365			





LEAD AGENCY		Portla	and	Portland							
PROJEC	CT NAME	SE Fos	SE Foster Rd: Barbara Welch Rd - Jenne Rd (Portland)								
Proje	ect IDs		Projec	t Description			Project Type				
ODOT KEY	21622	Install r	umble strips on this section of	Roadway and							
MTIP ID	71176						bridge				
RTP ID	11860										
Pł	nase	Year	Fund Type	Federal Amount	Minimum Local Match	Other Amount	Total Amount				
Preliminary	engineering	2021	HSIP (92.22)	\$28,749	\$2,425	\$0	\$31,174				
Constructio	n	2023	HSIP (92.22)	\$128,434	\$10,835	\$0	\$139,269				
FY 21-26 Totals			\$157,183	\$13,260	\$0	\$170,443					
		E	stimated Project Cost (YOE\$)	\$157,183	\$13,260	\$0	\$170,443				

LEAD AGENCY		Portla	ind							
PROJEC	PROJECT NAME		SE Gladstone St at Cesar Chavez Blvd (Portland)							
Project IDs			Project	t Description			Project Type			
ODOT KEY							Roadway and			
MTIP ID	71188	improve	safety at this intersection.				bridge			
RTP ID	12095									
Pł	nase	Year	Fund Type	Federal Amount	Minimum Local Match	Other Amount	Total Amount			
Preliminary	engineering	2021	HSIP (92.22)	\$167,598	\$14,139	\$0	\$181,737			
Constructio	n	2023	HSIP (92.22)	\$734,251	\$61,944	\$0	\$796,195			
FY 21-26 Totals		\$901,849	\$76,083	\$0	\$977,932					
	Estimated Project Cost (YOE\$)			\$901,849	\$76,083	\$0	\$977,932			

LEAD AGENCY		Portl	and							
PROJEC	CT NAME	SE Mt	SE Mt Scott Blvd: 101st Ave - 104th Ave (Portland)							
Proje	ect IDs		Project	t Description			Project Type			
ODOT KEY	21620	Install	guardrail and reflective delineat	tors. Improve cu	urve signage to	increase	Roadway and			
MTIP ID	71174	safety o	on this section.				bridge			
RTP ID	12095									
Pł	nase	Year	Fund Type	Federal	Minimum	Other	Total Amount			
				Amount	Local Match	Amount				
Preliminary	engineering	2021	HSIP (92.22)	\$16,492	\$1,391	\$0	\$17,883			
Constructio	n	2023	HSIP (92.22)	\$73,829	\$6,228	\$0	\$80,057			
FY 21-26 Totals			\$90,321	\$7,619	\$0	\$97,940				
		E	stimated Project Cost (YOE\$)	\$90,321	\$7,619	\$0	\$97,940			



LEAD AGENCY		Portl	and							
PROJE	CT NAME	SE Sta	SE Stark St: 148th Ave - 162nd Ave (Portland)							
Proj	ect IDs		Projec	t Description			Project Type			
ODOT KEY	ODOT KEY 21630 Convert existing two-way left turn la				edian to improv	e safety on	Roadway and			
MTIP ID	71184	this sec	tion.				bridge			
RTP ID	12095									
Pł	nase	Year	Fund Type	Federal	Minimum	Other	Total Amount			
				Amount	Local Match	Amount				
Preliminary	engineering	2021	HSIP (92.22)	\$241,415	\$20,367	\$0	\$261,782			
Constructio	n	2023	HSIP (92.22)	\$1,057,646	\$89,227	\$0	\$1,146,873			
FY 21-26 Totals			\$1,299,061	\$109,594	\$0	\$1,408,655				
Estimated Project Cost (YOE\$)			\$1,299,061	\$109,594	\$0	\$1,408,655				

LEAD	AGENCY	Portl	and						
PROJEC	CT NAME	Stark	Stark & Washington Safety: SE 92nd Ave - SE 109th Ave						
Proje	ect IDs		Projec	t Description			Project Type		
ODOT KEY	22138		uct protected bike lanes protec	- ·	• •		Active		
MTIP ID	71091		to improve transit operations a e and signal controllerupgrades			-	Transportation		
RTP ID	10319								
Pł	nase	Year	Fund Type	Federal	Minimum	Other	Total Amount		
				Amount	Local Match	Amount			
Preliminary	engineering	2022	STBG-URBAN	\$585,040	\$66,960	\$0	\$652,000		
Purchase rig	ght of way	2024	STBG-URBAN	\$404,682	\$46,318	\$0	\$451,000		
Other		2024	STBG-URBAN	\$44,865	\$5,135	\$0	\$50,000		
Constructio	n	2026	STBG-URBAN	\$4,297,413	\$491,858	\$589,729	\$5,379,000		
FY 21-26 Totals				\$5,332,000	\$610,271	\$589,729	\$6,532,000		
		E	stimated Project Cost (YOE\$)	\$5,332,000	\$610,271	\$589,729	\$6,532,000		

LEAD AGENCY		Portl					
PROJEC	CT NAME	SW B	arbur Blvd: SW Caruthers St - S	W Capitol Hwy			
Proje	ect IDs		Projec	t Description			Project Type
ODOT KEY	18316		e preliminary advanced and fina				Transportation
MTIP ID	70653		s moving one (1) CCTV camera iber Optic cable along Barbur B			-	System Management
RTP ID		just sou	ith of				Operations
Ph	ase	Year	Fund Type	Federal	Minimum	Other	Total Amount
				Amount	Local Match	Amount	
Construction	n	2021	STP - Urban	\$449,242	\$51,418	\$0	\$500,660
FY 21-26 Totals \$449,2					\$51,418	\$0	\$500,660
			Prior Years' Totals	\$80,757	\$9,243	\$0	\$90,000
		E	stimated Project Cost (YOE\$)	\$529,999	\$60,661	\$0	\$590,660



LEAD AGENCY		Portla	and	Portland						
PROJEC	CT NAME	SW Sł	SW Shattuck Rd at OR10 (Portland)							
Proje	ect IDs		Projec	t Description			Project Type			
ODOT KEY	21633		traffic signal to increase visibil	•		signal heads	Roadway and			
MTIP ID	71187	and pha	ases on Shattuck Road to impro	ve safety at this	s intersection.		bridge			
RTP ID	12095									
Pł	nase	Year	Fund Type	Federal	Minimum	Other	Total Amount			
				Amount	Local Match	Amount				
Preliminary	engineering	2021	HSIP (92.22)	\$180,655	\$15,241	\$0	\$195,896			
Purchase rig	ght of way	2022	HSIP (92.22)	\$33,764	\$2,848	\$0	\$36,612			
Constructio	n	2024	HSIP (92.22)	\$833,893	\$70,350	\$0	\$904,243			
FY 21-26 Totals			\$1,048,312	\$88,439	\$0	\$1,136,751				
		E	stimated Project Cost (YOE\$)	\$1,048,312	\$88,439	\$0	\$1,136,751			

LEAD	LEAD AGENCY		Portland							
PROJEC	CT NAME	Transp	Transportation Demand Management (Portland)							
Proje	ect IDs		Projec	t Description			Project Type			
ODOT KEY	21593	Throug	h the Metro RTO program Port	land will condu	ct outreach and	leducation	Transportation			
MTIP ID	71067		ect residents on available bike/ (2019-21 RFFA Award) Keys 20	• •	•	ernatives and	System Management			
RTP ID							Operations			
Pł	nase	Year	Fund Type	Federal Amount	Minimum Local Match	Other Amount	Total Amount			
Other		2021	STBG-URBAN	\$126,400	\$14,467	\$0	\$140,867			
Other		2021	TA - URBAN	\$40,000	\$4,578	\$0	\$44,578			
FY 21-26 Totals				\$166,400	\$19,045	\$0	\$185,445			
		F	stimated Project Cost (YOE\$)	\$166,400	\$19,045	\$0	\$185,445			

LEAD	AGENCY	Portla	and						
PROJE	CT NAME	W Burnside at SW St Clair Ave (Portland)							
Proj	ect IDs		Projec	t Description			Project Type		
ODOT KEY	ODOT KEY 21624 Install a pedestrian hybrid beacon to			ncrease pedest	rian crossing sa	fety.	Roadway and		
MTIP ID	71178	-					bridge		
RTP ID	10250	-							
Pł	nase	Year	Fund Type	Federal	Minimum	Other	Total Amount		
				Amount	Local Match	Amount			
Preliminary	engineering	2021	HSIP (92.22)	\$105,712	\$8,918	\$0	\$114,630		
Constructio	n	2023	HSIP (92.22)	\$463,176	\$39,075	\$0	\$502,251		
FY 21-26 Totals			\$568,888	\$47,993	\$0	\$616,881			
Estimated Project Cost (YOE\$)				\$568,888	\$47,993	\$0	\$616,881		



LEAD AGENCY		Sher	Sherwood						
PROJEC	CT NAME	Ceda	Cedar Creek/Tonguin Trail: OR99W - SW Pine St						
Proje	ect IDs		Projec	t Description			Project Type		
ODOT KEY	18026		uct a multi-modal travel corrido	or within Sherw	ood between O	R99W and	Trail		
MTIP ID	70480	SW Pin	e Street.						
RTP ID	10701								
Ph	nase	Year	Fund Type	Federal	Minimum	Other	Total Amount		
				Amount	Local Match	Amount			
Constructio	n	2021	CMAQ - URBAN	\$3,750,893	\$429,306	\$0	\$4,180,199		
FY 21-26 Totals			\$3,750,893	\$429,306	\$0	\$4,180,199			
			Prior Years' Totals	\$1,208,501	\$138,318	\$0	\$1,346,819		
		E	Estimated Project Cost (YOE\$)	\$4,959,394	\$567,624	\$0	\$5,527,018		

LEAD	AGENCY	SMA	RT								
PROJEC		SMA	SMART Bus and Bus Facilities (Capital) 2021								
Proje	ect IDs		Project	t Description			Project Type				
ODOT KEY 20871 Bus and Bus Facility Upgrades							Transit				
MTIP ID	70901	_									
RTP ID											
Pł	nase	Year	Fund Type	Federal	Minimum	Other	Total Amount				
				Amount	Local Match	Amount					
Transit		2021	5339 FTA Bus & Bus Facilities	\$80,000	\$20,000	\$0	\$100,000				
FY 21-26 Totals				\$80,000	\$20,000	\$0	\$100,000				
			Estimated Project Cost (YOE\$)	\$80,000	\$20,000	\$0	\$100,000				

LEAD .	AGENCY	SMA	RT							
PROJE	CT NAME	SMA	SMART Bus and Bus Facilities (Capital) 2022							
Proj	Project IDs		Project	t Description			Project Type			
ODOT KEY	22191	Bus an	d Bus Facility Upgrades			Transit				
MTIP ID	71139									
RTP ID		-								
Pł	nase	Year	Fund Type	Federal	Minimum	Other	Total Amount			
				Amount	Local Match	Amount				
Transit		2022	5339 FTA Bus & Bus Facilities	\$80,000	\$20,000	\$0	\$100,000			
FY 21-26 Totals				\$80,000	\$20,000	\$0	\$100,000			
		E	Estimated Project Cost (YOE\$)	\$80,000	\$20,000	\$0	\$100,000			



LEAD AGENCY		SMA	RT						
PROJEC	CT NAME	SMA	SMART Bus and Bus Facilities (Capital) 2023						
Proje	ect IDs		Project	t Description			Project Type		
ODOT KEY	22194	Bus an	d Bus Facility Upgrades	Transit					
MTIP ID	71140								
RTP ID									
Pł	nase	Year	Fund Type	Federal Amount	Minimum Local Match	Other Amount	Total Amount		
Transit		2023	5339 FTA Bus & Bus Facilities	\$80,000	\$20,000	\$0	\$100,000		
			FY 21-26 Totals	\$80,000	\$20,000	\$0	\$100,000		
		E	Estimated Project Cost (YOE\$)	\$80,000	\$20,000	\$0	\$100,000		

LEAD	LEAD AGENCY		RT							
PROJEC		SMA	SMART Bus and Bus Facilities (Capital) 2024							
Project IDs			Project	Description			Project Type			
ODOT KEY	22197	Bus an	d Bus Facility Upgrades	Transit						
MTIP ID	71141									
RTP ID		_								
Pł	nase	Year	Fund Type	Federal	Minimum	Other	Total Amount			
				Amount	Local Match	Amount				
Transit		2024	5339 FTA Bus & Bus Facilities	\$80,000	\$20,000	\$0	\$100,000			
FY 21-26 Totals				\$80,000	\$20,000	\$0	\$100,000			
			Estimated Project Cost (YOE\$)	\$80,000	\$20,000	\$0	\$100,000			

LEAD AGENCY		SMA	RT							
PROJE		SMAF	SMART Bus Purchase/PM/Amenities and Technology 2020							
Proj	ect IDs		Projec	t Description			Project Type			
ODOT KEY	XEY 20873 Maintenance and Bus Fleet Replacement and Software						Transit			
MTIP ID	70903									
RTP ID	11109	-								
Pł	nase	Year	Fund Type	Federal Amount	Minimum Local Match	Other Amount	Total Amount			
Transit		2021	5307	\$417,404	\$104,351	\$0	\$521,755			
FY 21-26 Totals				\$417,404	\$104,351	\$0	\$521,755			
		E	Estimated Project Cost (YOE\$)	\$417,404	\$104,351	\$0	\$521,755			



LEAD /	AGENCY	SMA	RT						
PROJEC	CT NAME	SMA	SMART Bus Purchase/PM/Amenities and Technology 2021						
Proje	ect IDs		Projec	t Description			Project Type		
ODOT KEY	20874	Mainte	enance and Bus Fleet Replaceme	Transit					
MTIP ID	70904								
RTP ID									
Pł	lase	Year	Fund Type	Federal Amount	Minimum Local Match	Other Amount	Total Amount		
Transit		2021	5307	\$298,758	\$74,690	\$0	\$373,448		
FY 21-26 Totals				\$298,758	\$74,690	\$0	\$373,448		
		E	Estimated Project Cost (YOE\$)	\$298,758	\$74,690	\$0	\$373,448		

LEAD	AGENCY	SMA	RT							
PROJE	PROJECT NAME		SMART Bus Purchase/PM/Amenities and Technology 2022							
Proj	ect IDs		Projec	t Description			Project Type			
ODOT KEY	22192 Maintenance and Bus Fleet Replacement and Software						Transit			
MTIP ID	71144	_								
RTP ID										
Pł	nase	Year	Fund Type	Federal	Minimum	Other	Total Amount			
				Amount	Local Match	Amount				
Transit		2022	5307 (FF91 - 80/20)	\$298,758	\$74,690	\$0	\$373,448			
FY 21-26 Totals				\$298,758	\$74,690	\$0	\$373,448			
		E	stimated Project Cost (YOE\$)	\$298,758	\$74,690	\$0	\$373,448			

LEAD	AGENCY	SMA	RT							
PROJE		SMAF	SMART Bus Purchase/PM/Amenities and Technology 2023							
Proj	ect IDs		Projec	t Description			Project Type			
ODOT KEY	<b>22195</b> Maintenance and Bus Fleet Replacement and Software						Transit			
MTIP ID	71145	-								
RTP ID		_								
Pł	nase	Year	Fund Type	Federal	Minimum	Other	Total Amount			
				Amount	Local Match	Amount				
Transit		2023	5307 (FF91 - 80/20)	\$298,758	\$74,690	\$0	\$373,448			
			FY 21-26 Totals	\$298,758	\$74,690	\$0	\$373,448			
		E	stimated Project Cost (YOE\$)	\$298,758	\$74,690	\$0	\$373,448			



LEAD	AGENCY	SMA	RT						
PROJEC	CT NAME	SMA	SMART Bus Purchase/PM/Amenities and Technology 2024						
Proje	ect IDs		Projec	t Description			Project Type		
ODOT KEY	<b>22198</b> Maintenance and Bus Fleet Replacement and Software								
MTIP ID	71146	-							
RTP ID		-							
Pł	nase	Year	Fund Type	Federal Amount	Minimum Local Match	Other Amount	Total Amount		
Transit		2024	5307 (FF91 - 80/20)	\$298,758	\$74,690	\$0	\$373,448		
			FY 21-26 Totals	\$298,758	\$74,690	\$0	\$373,448		
		E	stimated Project Cost (YOE\$)	\$298,758	\$74,690	\$0	\$373,448		

LEAD	LEAD AGENCY		RT							
PROJEC	PROJECT NAME		SMART Senior and Disabled Program (2021)							
Proje	ect IDs		Projec	t Description			Project Type			
ODOT KEY	20868	Service	es and Facility Improvements for	Transit						
MTIP ID	70898									
RTP ID										
Pł	nase	Year	Fund Type	Federal	Minimum	Other	Total Amount			
				Amount	Local Match	Amount				
Transit		2021	5310 (80/20)	\$41,000	\$10,250	\$0	\$51,250			
FY 21-26 Totals				\$41,000	\$10,250	\$0	\$51,250			
		E	Stimated Project Cost (YOE\$)	\$41,000	\$10,250	\$0	\$51,250			

LEAD	AGENCY	SMA	रा						
PROJEC		SMAR	SMART Senior and Disabled Program (2022)						
Proje	ect IDs		Projec	t Description			Project Type		
ODOT KEY	22190	Service	s and Facility Improvements for	ers	Transit				
MTIP ID	71134								
RTP ID		_							
Pł	nase	Year	Fund Type	Federal Amount	Minimum Local Match	Other Amount	Total Amount		
Transit		2022	5310 (80/20)	\$41,000	\$10,250	\$0	\$51,250		
			FY 21-26 Totals	\$41,000	\$10,250	\$0	\$51,250		
		E	stimated Project Cost (YOE\$)	\$41,000	\$10,250	\$0	\$51,250		



LEAD AGENCY		SMAR	Т							
PROJEC	T NAME	SMAR	SMART Senior and Disabled Program (2023)							
Proje	ect IDs		Project	t Description			Project Type			
ODOT KEY	22193	Services	s and Facility Improvements for	Transit						
MTIP ID	71135									
RTP ID										
Ph	lase	Year	Fund Type	Federal Amount	Minimum Local Match	Other Amount	Total Amount			
Transit		2023	5310 (80/20)	\$41,000	\$10,250	\$0	\$51,250			
			FY 21-26 Totals	\$41,000	\$10,250	\$0	\$51,250			
		E	stimated Project Cost (YOE\$)	\$41,000	\$10,250	\$0	\$51,250			

LEAD	AGENCY	SMA	RT						
PROJEC		SMA	SMART Senior and Disabled Program (2024)						
Proje	ect IDs		Projec	t Description			Project Type		
ODOT KEY	22196	Service	es and Facility Improvements for	Transit					
MTIP ID	71136								
RTP ID									
Pł	nase	Year	Fund Type	Federal	Minimum	Other	Total Amount		
				Amount	Local Match	Amount			
Transit		2024	5310 (80/20)	\$41,000	\$10,250	\$0	\$51,250		
FY 21-26 Totals				\$41,000	\$10,250	\$0	\$51,250		
		E	stimated Project Cost (YOE\$)	\$41,000	\$10,250	\$0	\$51,250		

LEAD	AGENCY	Tigar	Tigard						
PROJEC		Durha	Durham Rd/Upper Boones Ferry Rd. OR99W - I-5						
Proje	ect IDs		Projec	t Description			Project Type		
ODOT KEY	18311	Design	upgrades to signal hardware an	nd communicat	ion. Add adapti	ve signal	Transportation		
MTIP ID	70647	timing a	and detection				System		
	,004,	_					Management		
RTP ID	11104						Operations		
Pł	nase	Year	Fund Type	Federal	Minimum	Other	Total Amount		
				Amount	Local Match	Amount			
Constructio	n	2021	STP - Urban	\$206,938	\$23,685	\$389,831	\$620,454		
FY 21-26 Totals \$206,938 \$23,685 \$389,831						\$389,831	\$620,454		
			Prior Years' Totals	\$793,062	\$90,770	\$0	\$883,832		
		E	stimated Project Cost (YOE\$)	\$1,000,000	\$114,455	\$389,831	\$1,504,286		



LEAD AGENCY		Tigard									
PROJECT NAME		Fanno Crk Trail: Woodard Pk to Bonita Rd/85th Ave - Tualatin BR									
Project IDs			Project Type								
ODOT KEY	19327		This project will construct four sections of the Fanno Creek Trail fro				his project will construct four sections of the Fanno Creek Trail from Woodward				Trail
MTIP ID	70690	Park to	Park to Bonita Road and 85th Avenue to Tualatin River Bridge in Tigard.								
RTP ID	10766	_									
Pł	nase	Year	Fund Type	Federal	Minimum	Other	Total Amount				
				Amount	Local Match	Amount					
Constructio	Construction		OTHER - LOCAL	\$0	\$0	\$2,436,637	\$2,436,637				
Constructio	Construction		CMAQ - URBAN	\$3,000,000	\$343,363	\$0	\$3,343,363				
			FY 21-26 Totals	\$3,000,000	\$343,363	\$2,436,637	\$5,780,000				
			Prior Years' Totals	\$1,401,236	\$160,378	\$100,000	\$1,661,614				
		E	stimated Project Cost (YOE\$)	\$4,401,236	\$503,741	\$2,536,637	\$7,441,614				

LEAD AGENCY		Tigar	d						
PROJECT NAME		North	North Dakota Street: Fanno Creek Bridge						
Project IDs			Project Type						
ODOT KEY	20488		Construct a new single span bridge on the same alignment. Raise the vertical grade line to improve site distance approaching the railroad crossing.						
MTIP ID	70979	grade li							
RTP ID		_							
Pł	nase	Year	Fund Type	Federal	Minimum	Other	Total Amount		
				Amount	Local Match	Amount			
Purchase rig	ght of way	2021	STBG - STATE	\$385,839	\$44,161	\$0	\$430,000		
Constructio	n	2021	OTHER - LOCAL	\$0	\$0	\$907,940	\$907,940		
Construction		2021	STBG - STATE	\$2,170,524	\$248,426	\$0	\$2,418,950		
			FY 21-26 Totals	\$2,556,363	\$292,587	\$907,940	\$3,756,890		
			Prior Years' Totals	\$958,316	\$109,684	\$0	\$1,068,000		
Estimated Project Cost (YOE\$) \$3,514,679 \$402,271 \$907						\$907,940	\$4,824,890		

LEAD AGENCY		Tigard								
PROJECT NAME		Red R	Red Rock Creek Tr Alignment Study: Fanno Ck Tr-SW 64th							
Project IDs			Project Description							
ODOT KEY	22136	Implen	Implement the Red Rock Trail alignment feasibility study from Fanno Creek Trail Active							
MTIP ID	71100		o SW 64th Street (approximately 2 miles) to identify and evaluate preliminary Transportation alignments easement requirements develop prelimiinary cost assessments.							
RTP ID	12008									
Ph	nase	Year	Fund Type	Federal	Minimum	Other	Total Amount			
				Amount	Local Match	Amount				
Planning		2022	STBG-URBAN	\$314,055	\$35,945	\$0	\$350,000			
FY 21-26 Totals				\$314,055	\$35,945	\$0	\$350,000			
		E	stimated Project Cost (YOE\$)	\$314,055	\$35,945	\$0	\$350,000			



LEAD AGENCY		TriMet						
PROJECT NAME		5307 Mass Transit Vehicle Replacement - <b>FY 2020</b>						
Project IDs			Project Type					
ODOT KEY	TBD3		The ODOT funding program will fund 3 replacement buses for TriMet to help					
MTIP ID	71232	ensure	ensure the fleet is maintained in good condition					
RTP ID	10928							
Phase		Year	Fund Type	Federal Amount	Minimum Local Match	Other Amount	Total Amount	
Transit		2021	STBG - STATE	\$1,564,939	\$179,114	\$0	\$1,744,053	
FY 21-26 Totals				\$1,564,939	\$179,114	\$0	\$1,744,053	
		E	stimated Project Cost (YOE\$)	\$1,564,939	\$179,114	\$0	\$1,744,053	

LEAD AGENCY		TriM	et							
PROJECT NAME		Bus a	Bus and Rail Preventive Maintenance (RFFA-2021)							
Project IDs			Project Description							
ODOT KEY	20842		Capital Maintenance For Bus and Rail (Regional Flexible Fund Allocation Fund Transit Exchange)							
MTIP ID	70928	Exchan								
RTP ID										
Ph	nase	Year	Fund Type	Federal	Minimum	Other	Total Amount			
				Amount	Local Match	Amount				
Transit		2021	STBG-URBAN	\$2,506,749	\$286,909	\$0	\$2,793,658			
			FY 21-26 Totals	\$2,506,749	\$286,909	\$0	\$2,793,658			
		E	Stimated Project Cost (YOE\$)	\$2,506,749	\$286,909	\$0	\$2,793,658			

LEAD AGENCY		TriMet							
PROJECT NAME		Electric Bus Purchase (Metro Fund Exchange)							
Project IDs			Project Type						
ODOT KEY	22188	Alterna	Alternative Fuel Transit Buses						
MTIP ID	71217								
RTP ID									
Pł	Phase		Fund Type	Federal Amount	Minimum Local Match	Other Amount	Total Amount		
Transit		2023	CMAQ - URBAN	\$4,946,372	\$566,134	\$0	\$5,512,506		
FY 21-26 Totals				\$4,946,372	\$566,134	\$0	\$5,512,506		
		E	Estimated Project Cost (YOE\$)	\$4,946,372	\$566,134	\$0	\$5,512,506		



LEAD	AGENCY	TriMet								
PROJEC		HCT and	HCT and Project Development Bond Payment (FFY 2021)							
Project IDs			Projec	t Description			Project Type			
ODOT KEY	20834	HCT bond	l payment for 2020. Amount	combines iden	tified bond payr	ments from	Transit			
MTIP ID	70921		າ 08-3942 and 10-4185 17-4 ),000 for 2021.	800 17-4848 wh	ich provide the	federal total				
RTP ID			+							
Pł	nase	Year	Fund Type	Federal Amount	Minimum Local Match	Other Amount	Total Amount			
Transit		2021	STBG-URBAN	\$10,390,000	\$1,189,182	\$0	\$11,579,182			
Transit		2021	CMAQ - URBAN	\$11,000,000	\$1,258,999	\$0	\$12,258,999			
FY 21-26 Totals				\$21,390,000	\$2,448,181	\$0	\$23,838,181			
Estimated Project Cost (YOE\$)				\$21,390,000	\$2,448,181	\$0	\$23,838,181			

LEAD AGENCY		TriMe	TriMet							
PROJEC	CT NAME	HCT and Project Development Bond Payment (FFY 2022)								
Proje	ect IDs		Projec	t Description			Project Type			
ODOT KEY	22148		nt to a high capacity transit (H	ond	Transit					
MTIP ID	71121	administ	tered by TriMet.							
RTP ID										
Pł	nase	Year	Fund Type	Federal Amount	Minimum Local Match	Other Amount	Total Amount			
Other		2022	CMAQ - URBAN	\$11,000,000	\$1,258,999	\$0	\$12,258,999			
Other		2022	STBG-URBAN	\$10,830,000	\$1,239,542	\$0	\$12,069,542			
FY 21-26 Totals			\$21,830,000	\$2,498,541	\$0	\$24,328,541				
Estimated Project Cost (YOE\$)				\$21,830,000	\$2,498,541	\$0	\$24,328,541			

LEAD AGENCY		TriM	et						
PROJEC	CT NAME	HCT and Project Development Bond Payment (FFY 2023)							
Proje	ect IDs		Projec	t Description			Project Type		
ODOT KEY	22149	Payme	nt to a high capacity transit (H	ond	Transit				
MTIP ID	71122	adminis	stered by TriMet.						
RTP ID									
Ph	nase	Year	Fund Type	Federal	Minimum	Other	Total Amount		
				Amount	Local Match	Amount			
Other		2023	STBG-URBAN	\$10,840,000	\$1,240,687	\$0	\$12,080,687		
Other		2023	CMAQ - URBAN	\$11,000,000	\$1,258,999	\$0	\$12,258,999		
			FY 21-26 Totals	\$21,840,000	\$2,499,686	\$0	\$24,339,686		
	Estimated Project Cost (YOE\$)				\$2,499,686	\$0	\$24,339,686		



LEAD	LEAD AGENCY		TriMet							
PROJE	CT NAME	HCT and	HCT and Project Development Bond Payment (FFY 2024)							
Proj	Project IDs		Projec	t Description			Project Type			
ODOT KEY	22150	Payment	to a high capacity transit (H	CT) and project	development be	ond	Transit			
MTIP ID	71123	administe	red by TriMet.							
RTP ID		_								
P	hase	Year	Fund Type	Federal	Minimum	Other	Total Amount			
				Amount	Local Match	Amount				
Other		2024	CMAQ - URBAN	\$11,000,000	\$1,258,999	\$0	\$12,258,999			
Other		2024	STBG-URBAN	\$10,800,000	\$1,236,108	\$0	\$12,036,108			
FY 21-26 Totals				\$21,800,000	\$2,495,107	\$0	\$24,295,107			
Estimated Project Cost (YOE\$)			mated Project Cost (YOE\$)	\$21,800,000	\$2,495,107	\$0	\$24,295,107			

LEAD	AGENCY	TriM	et						
PROJEC	CT NAME	MAX	MAX Red Line Extension & Reliability Improvements						
Proje	ect IDs		Proje	ct Description			Project Type		
ODOT KEY	TBD1		MAX Red Line from Beavertor		Transit				
MTIP ID	71230		ngle track sections near Gatew gured station plus construct ne	• •					
RTP ID	10922	Gatewa	ay.						
Pł	nase	Year	Fund Type	Federal	Minimum	Other	Total Amount		
				Amount	Local Match	Amount			
Purchase rig	ght of way	2021	5309 (50/50)	\$765,435	\$765,435	\$0	\$1,530,870		
Preliminary	engineering	2021	STBG-URBAN	\$4,000,000	\$457,818	\$13,726,182	\$18,184,000		
Constructio	n	2021	5309 (53.27%)	\$99,234,564	\$0	\$86,050,566	\$185,285,130		
Constructio	n	2021	Local - Port of Portland	\$0	\$0	\$1,000,000	\$1,000,000		
FY 21-26 Totals				\$103,999,999	\$1,223,253	100,776,748	\$206,000,000		
		E	stimated Project Cost (YOE\$)	\$103,999,999	\$1,223,253	100,776,748	\$206,000,000		

LEAD A	AGENCY	TriMe	et							
PROJECT NAME		Portla	Portland Milwaukie Light Rail							
Proje	ect IDs		Projec	t Description			Project Type			
ODOT KEY	22187	Remair	ning funding for the 7.3 miles o	f double tracke	d light rail align	ment; per	Transit			
MTIP ID	71216	FFGA.								
RTP ID										
Ph	lase	Year	Fund Type	Federal Amount	Minimum Local Match	Other Amount	Total Amount			
Transit		2021	5309 (55.88%)	\$20,464,288	\$16,157,559	\$0	\$36,621,847			
FY 21-26 Totals			\$20,464,288	\$16,157,559	\$0	\$36,621,847				
		E	stimated Project Cost (YOE\$)	\$20,464,288	\$16,157,559	\$0	\$36,621,847			



LEAD A	AGENCY	TriMe	et						
PROJEC	T NAME	Preve	Preventive Maintenance (2019 HIP Fund Exchange)						
Proje	ect IDs		Projec	t Description			Project Type		
ODOT KEY	TBD7		2019 HIP fund exchange with T	Transit					
MTIP ID	71236		36755) MAX system track main nance Bus facility and MAX stat			•			
RTP ID	11335	facility	maintenance expenses.	•					
Ph	lase	Year	Fund Type	Federal Amount	Minimum Local Match	Other Amount	Total Amount		
Transit		2021	STBG-URBAN	\$3,305,682	\$378,350	\$0	\$3,684,032		
			FY 21-26 Totals	\$3,305,682	\$378,350	\$0	\$3,684,032		
Estimated Project Cost (YOE\$) \$3,305,682 \$37						\$0	\$3,684,032		

LEAD /	LEAD AGENCY		et							
PROJEC	T NAME	TriMe	TriMet Bus and Rail Preventive Maintenance (2021)							
Proje	ect IDs		Projec	t Description			Project Type			
ODOT KEY	20823	Capita	l Maintenance For Bus And Rail				Transit			
MTIP ID	70910	-								
RTP ID										
Ph	nase	Year	Fund Type	Federal	Minimum	Other	Total Amount			
				Amount	Local Match	Amount				
Transit		2021	5307 (FF91 - 80/20)	\$41,348,348	\$10,337,087	\$0	\$51,685,435			
FY 21-26 Totals				\$41,348,348	\$10,337,087	\$0	\$51,685,435			
		E	Estimated Project Cost (YOE\$)	\$41,348,348	\$10,337,087	\$0	\$51,685,435			

LEAD AGENCY		TriM	et						
PROJE		TriMe	TriMet Bus and Rail Preventive Maintenance (2021)						
Proj	ect IDs		Projec	t Description			Project Type		
ODOT KEY	20829	Capita	Maintenance For Bus And Rail				Transit		
MTIP ID	70916	-							
RTP ID									
Pł	nase	Year	Fund Type	Federal Amount	Minimum Local Match	Other Amount	Total Amount		
Transit		2021	5337	\$25,333,200	\$6,333,300	\$0	\$31,666,500		
FY 21-26 Totals				\$25,333,200	\$6,333,300	\$0	\$31,666,500		
Estimated Project Cost (YOE\$)				\$25,333,200	\$6,333,300	\$0	\$31,666,500		



LEAD A	AGENCY	TriM	et						
PROJEC	T NAME	TriMe	TriMet Bus and Rail Preventive Maintenance (2022)						
Proje	ect IDs		Projec	t Description			Project Type		
ODOT KEY	ODOT KEY 22177 Capital Maintenance For Bus And Rail						Transit		
MTIP ID	71206								
RTP ID									
Ph	ase	Year	Fund Type	Federal	Minimum	Other	Total Amount		
				Amount	Local Match	Amount			
Transit		2022	5307 (FF91 - 80/20)	\$42,175,315	\$10,543,829	\$0	\$52,719,144		
FY 21-26 Totals			\$42,175,315	\$10,543,829	\$0	\$52,719,144			
		E	stimated Project Cost (YOE\$)	\$42,175,315	\$10,543,829	\$0	\$52,719,144		

LEAD A	AGENCY	TriM	et						
PROJEC	T NAME	TriMe	TriMet Bus and Rail Preventive Maintenance (2022)						
Project IDs			Projec	t Description			Project Type		
ODOT KEY	22180	Capital	Maintenance For Bus And Rail				Transit		
MTIP ID	71209	-							
RTP ID		-							
Ph	lase	Year	Fund Type	Federal	Minimum	Other	Total Amount		
				Amount	Local Match	Amount			
Transit		2022	5337	\$25,839,864	\$6,459,966	\$0	\$32,299,830		
FY 21-26 Totals				\$25,839,864	\$6,459,966	\$0	\$32,299,830		
			stimated Project Cost (YOE\$)	\$25,839,864	\$6,459,966	\$0	\$32,299,830		



LEAD /	AGENCY	TriM	et						
PROJEC	CT NAME	TriMe	TriMet Bus and Rail Preventive Maintenance (2023)						
Proje	ect IDs		Projec	t Description			Project Type		
ODOT KEY 22178 Capital Maintenance For Bus And Rail							Transit		
MTIP ID	71207								
RTP ID		-							
Ph	nase	Year	Fund Type	Federal Amount	Minimum Local Match	Other Amount	Total Amount		
Transit		2023	5307 (FF91 - 80/20)	\$43,018,821	\$10,754,705	\$0	\$53,773,526		
FY 21-26 Totals			\$43,018,821	\$10,754,705	\$0	\$53,773,526			
Es			Estimated Project Cost (YOE\$)	\$43,018,821	\$10,754,705	\$0	\$53,773,526		

LEAD	AGENCY	TriMe	et							
PROJEC	CT NAME	TriMe	TriMet Bus and Rail Preventive Maintenance (2023)							
Proje	Project IDs		Projec	t Description			Project Type			
ODOT KEY 22181 Capital Maintenance For Bus And Rail							Transit			
MTIP ID	71210									
RTP ID		-								
Ph	nase	Year	Fund Type	Federal	Minimum	Other	Total Amount			
				Amount	Local Match	Amount				
Transit		2023	5337	\$26,356,662	\$6,589,166	\$0	\$32,945,828			
FY 21-26 Totals				\$26,356,662	\$6,589,166	\$0	\$32,945,828			
		E	stimated Project Cost (YOE\$)	\$26,356,662	\$6,589,166	\$0	\$32,945,828			



LEAD AGENCY		TriM	et							
PROJEC	PROJECT NAME		TriMet Bus and Rail Preventive Maintenance (2024)							
Proje	ect IDs		Projec	ct Description			Project Type			
ODOT KEY 22179 Capital Maintenance For Bus And Rail						Transit				
MTIP ID	71208	-								
RTP ID										
Ph	ase	Year	Fund Type	Federal Amount	Minimum Local Match	Other Amount	Total Amount			
Transit		2024	5307 (FF91 - 80/20)	\$43,879,198	\$10,969,800	\$0	\$54,848,998			
			FY 21-26 Totals	\$43,879,198	\$10,969,800	\$0	\$54,848,998			
		E	stimated Project Cost (YOE\$)	\$43,879,198	\$10,969,800	\$0	\$54,848,998			

LEAD /	AGENCY	TriM	et						
PROJEC	CT NAME	TriMet Bus and Rail Preventive Maintenance (2024)							
Proje	ect IDs		Projec	t Description			Project Type		
ODOT KEY	22182	Capita	Maintenance For Bus And Rail		Transit				
MTIP ID	71211								
RTP ID									
Ph	nase	Year	Fund Type	Federal	Minimum	Other	Total Amount		
				Amount	Local Match	Amount			
Transit		2024	5337	\$26,883,795	\$6,720,949	\$0	\$33,604,744		
			FY 21-26 Totals	\$26,883,795	\$6,720,949	\$0	\$33,604,744		
		E	Stimated Project Cost (YOE\$)	\$26,883,795	\$6,720,949	\$0	\$33,604,744		

LEAD /	AGENCY	TriM	et							
PROJEC	PROJECT NAME		TriMet Bus Purchase (2021)							
Proje	ect IDs		Projec	t Description			Project Type			
ODOT KEY	20820	Bus Pu	rchase	Transit						
MTIP ID	70907									
RTP ID										
Ph	lase	Year	Fund Type	Federal	Minimum	Other	Total Amount			
				Amount	Local Match	Amount				
Transit		2021	5339 FTA Bus & Bus Facilities	\$3,433,101	\$858,275	\$0	\$4,291,376			
FY 21-26 Totals				\$3,433,101	\$858,275	\$0	\$4,291,376			
		E	Estimated Project Cost (YOE\$)	\$3,433,101	\$858,275	\$0	\$4,291,376			



LEAD AGENCY		TriM	et							
PROJE	CT NAME	TriMe	TriMet Bus Purchase (2022)							
Proj	Project IDs		Project	Description			Project Type			
ODOT KEY	22174	Bus Pu	irchase				Transit			
MTIP ID	71203	_								
RTP ID										
PI	nase	Year	Fund Type	Federal Amount	Minimum Local Match	Other Amount	Total Amount			
Transit		2022	5339 FTA Bus & Bus Facilities	\$3,433,101	\$858,275	\$0	\$4,291,376			
FY 21-26 Totals				\$3,433,101	\$858,275	\$0	\$4,291,376			
		E	Estimated Project Cost (YOE\$)	\$3,433,101	\$858,275	\$0	\$4,291,376			

LEAD /	LEAD AGENCY		et							
PROJEC	CT NAME	TriMe	TriMet Bus Purchase (2023)							
Project IDs			Project	t Description			Project Type			
ODOT KEY	22175	Bus Pu	rchase	Transit						
MTIP ID	71204									
RTP ID										
Ph	nase	Year	Fund Type	Federal	Minimum	Other	Total Amount			
				Amount	Local Match	Amount				
Transit		2023	5339 FTA Bus & Bus Facilities	\$3,433,101	\$858,275	\$0	\$4,291,376			
FY 21-26 Totals				\$3,433,101	\$858,275	\$0	\$4,291,376			
		E	Estimated Project Cost (YOE\$)	\$3,433,101	\$858,275	\$0	\$4,291,376			

LEAD /	AGENCY	TriM	et							
PROJEC	PROJECT NAME		TriMet Bus Purchase (2024)							
Proje	ect IDs		Project	t Description			Project Type			
ODOT KEY	22176	Bus Pu	rchase	Transit						
MTIP ID	71205	-								
RTP ID		_								
Ph	lase	Year	Fund Type	Federal	Minimum	Other	Total Amount			
				Amount	Local Match	Amount				
Transit		2024	5339 FTA Bus & Bus Facilities	\$3,433,101	\$858,275	\$0	\$4,291,376			
			FY 21-26 Totals	\$3,433,101	\$858,275	\$0	\$4,291,376			
	Estimated Project Cost (YOE\$)				\$858,275	\$0	\$4,291,376			



LEAD AGENCY		TriMe	et						
PROJEC	CT NAME	TriMe	TriMet Elderly and Disabled Program (2020)						
Proje	Project IDs		Projec	t Description			Project Type		
ODOT KEY	20837 Services And Facility Improvements In Excess Of ADA Requirements								
MTIP ID	70924								
RTP ID									
Pł	nase	Year	Fund Type	Federal Amount	Minimum Local Match	Other Amount	Total Amount		
Transit		2021	5310 (80/20)	\$1,957,506	\$489,377	\$0	\$2,446,883		
FY 21-26 Totals				\$1,957,506	\$489,377	\$0	\$2,446,883		
		E	stimated Project Cost (YOE\$)	\$1,957,506	\$489,377	\$0	\$2,446,883		

LEAD /	AGENCY	TriM	et							
PROJEC	T NAME	TriMe	TriMet Elderly and Disabled Program (2021)							
Project IDs			Projec	t Description			Project Type			
ODOT KEY	20838	Service	es And Facility Improvements In	Transit						
MTIP ID	70925									
RTP ID										
Ph	lase	Year	Fund Type	Federal	Minimum	Other	Total Amount			
				Amount	Local Match	Amount				
Transit		2021	5310 (80/20)	\$1,350,863	\$337,716	\$0	\$1,688,579			
FY 21-26 Totals				\$1,350,863	\$337,716	\$0	\$1,688,579			
		E	stimated Project Cost (YOE\$)	\$1,350,863	\$337,716	\$0	\$1,688,579			

LEAD AGENCY		TriM	TriMet							
PROJEC	PROJECT NAME		TriMet Elderly and Disabled Program (2022)							
Proje	ect IDs		Projec	t Description			Project Type			
ODOT KEY	22183	Service	es And Facility Improvements In		Transit					
MTIP ID	71212									
RTP ID										
Ph	nase	Year	Fund Type	Federal	Minimum	Other	Total Amount			
				Amount	Local Match	Amount				
Transit		2022	5310 (80/20)	\$1,377,880	\$344,470	\$0	\$1,722,350			
FY 21-26 Totals				\$1,377,880	\$344,470	\$0	\$1,722,350			
		E	Estimated Project Cost (YOE\$)	\$1,377,880	\$344,470	\$0	\$1,722,350			



LEAD AGENCY		TriMe	et						
PROJEC	PROJECT NAME		TriMet Elderly and Disabled Program (2023)						
Proje	ect IDs		Projec	t Description			Project Type		
ODOT KEY 22184 Services And Facility Improvements In Excess Of ADA Requirement					Requirements		Transit		
MTIP ID	71213	_							
RTP ID									
Ph	lase	Year	Fund Type	Federal Amount	Minimum Local Match	Other Amount	Total Amount		
Transit		2023	5310 (80/20)	\$1,405,437	\$351,359	\$0	\$1,756,796		
FY 21-26 Totals				\$1,405,437	\$351,359	\$0	\$1,756,796		
		E	stimated Project Cost (YOE\$)	\$1,405,437	\$351,359	\$0	\$1,756,796		

LEAD	AGENCY	TriM	et							
PROJEC		TriMe	TriMet Elderly and Disabled Program (2024)							
Proje	ect IDs		Project Description							
ODOT KEY	22185	Service	es And Facility Improvements In	Transit						
MTIP ID	71214	_								
RTP ID		_								
Pł	nase	Year	Fund Type	Federal	Minimum	Other	Total Amount			
				Amount	Local Match	Amount				
Transit		2024	5310 (80/20)	\$1,433,546	\$358,387	\$0	\$1,791,933			
FY 21-26 Totals				\$1,433,546	\$358,387	\$0	\$1,791,933			
		E	stimated Project Cost (YOE\$)	\$1,433,546	\$358,387	\$0	\$1,791,933			

LEAD	AGENCY	TriM	et								
PROJEC		TriMe	TriMet Operator Safety & Rider Awareness								
Project IDs			Projec	t Description			Project Type				
ODOT KEY	22207		elop and disseminate educatior				Transit				
MTIP ID	71215		nd report potential risks to riders and operators and install digital displays at key ansit centers to share information on safety related topics.								
RTP ID	11016				·						
Pł	nase	Year	Fund Type	Federal	Minimum	Other	Total Amount				
				Amount	Local Match	Amount					
Transit		2021	5312 (72.34%)	\$151,052	\$57,756	\$0	\$208,808				
			FY 21-26 Totals	\$151,052	\$57,756	\$0	\$208,808				
		E	stimated Project Cost (YOE\$)	\$151,052	\$57,756	\$0	\$208,808				



LEAD AGENCY		TriMet	TriMet								
PROJEC	CT NAME	TriMet	TriMet Preventive Maintenance (TOD) 2021								
Proje	ect IDs		Projec	t Description			Project Type				
ODOT KEY	21267	The fede	ral fund portion to the annua	l Metro-TriMet	Transit Oriente	d	Transit				
MTIP ID	71047		evelopment (TOD) STP and Local funds exchange. The Metro STP supports riMet's Preventive Maint 2021 program. 2019-21 RFFA TOD Allocation)								
RTP ID											
Ph	Phase		Fund Type	Federal Amount	Minimum Local Match	Other Amount	Total Amount				
Other		2021	STBG-URBAN	\$3,393,696	\$388,424	\$0	\$3,782,120				
			FY 21-26 Totals	\$3,393,696	\$388,424	\$0	\$3,782,120				
		Est	imated Project Cost (YOE\$)	\$3,393,696	\$388,424	\$0	\$3,782,120				

LEAD AGENCY		TriM	et							
PROJECT NAME		TriMe	TriMet TOD Planning for the MAX Red Line Light Rail							
Proje	ect IDs		Projec	t Description			Project Type			
ODOT KEY	TBD2	Transit	Oriented Development (TOD)	olan developme	ent supporting t	he proposed	System/corridor			
MTIP ID	71231		7.8â€@nile 10â€&tation west extension of the existing MAX Red Line light rail planning project and the east portion of the same Red Line corridor.							
RTP ID	10855		·							
Ph	nase	Year	Fund Type	Federal	Minimum	Other	Total Amount			
				Amount	Local Match	Amount				
Planning		2021	TOD Pilot-20005(b)	\$700,000	\$175,000	\$175,000	\$1,050,000			
			FY 21-26 Totals	\$700,000	\$175,000	\$175,000	\$1,050,000			
		E	stimated Project Cost (YOE\$)	\$700,000	\$175,000	\$175,000	\$1,050,000			

LEAD	AGENCY	Tuala	Tualatin Hills PRD							
PROJE										
Proj	ect IDs		Projec	t Description			Project Type			
ODOT KEY	19357		Construct a 1.5-mile long 12-foot wide regional trail consisting of paving Trail ridges/boardwalks lighting road right-of-way improvements environmental							
MTIP ID	70689	-	on and bicycle/pedestrian ame	imentai						
RTP ID	10811				-					
Pł	nase	Year	Fund Type	Federal	Minimum	Other	Total Amount			
				Amount	Local Match	Amount				
Preliminary	engineering	2021	STBG-URBAN	\$589,309	\$67,449	\$0	\$656,758			
Constructio	n	2021	STBG-URBAN	\$3,103,903	\$355,256	\$827,115	\$4,286,274			
			FY 21-26 Totals	\$3,693,212	\$422,705	\$827,115	\$4,943,032			
Prior Years' Totals \$800,000 \$91,564						\$0	\$891,564			
	Estimated Project Cost (YOE\$) \$4,493,212 \$514,269 \$827,115									



LEAD AGENCY		Washington County								
PROJEC	CT NAME	Aloha	Aloha Access Improvements: OR8 Area Cornelius Pass-SW 160th							
Proje	ect IDs		Projec	t Description			Project Type			
ODOT KEY	22128		uct sidewalk infills. Add enhand		-		Active			
MTIP ID	71095		mplete design realignment of S new traffic signal (2022-24 RFF		N 185th Ave in	tersection	Transportation			
RTP ID	10608									
Pł	nase	Year	Fund Type	Federal	Minimum	Other	Total Amount			
				Amount	Local Match	Amount				
Preliminary	engineering	2022	STBG-URBAN	\$1,871,768	\$214,232	\$0	\$2,086,000			
Purchase rig	ght of way	2024	STBG-URBAN	\$323,028	\$36,972	\$0	\$360,000			
Other		2024	STBG-URBAN	\$44,865	\$5,135	\$0	\$50,000			
Constructio	n	2026	STBG-URBAN	\$1,587,898	\$181,742	\$1,522,485	\$3,292,125			
			FY 21-26 Totals	\$3,827,559	\$438,081	\$1,522,485	\$5,788,125			
	Estimated Project Cost (YOE\$)				\$438,081	\$1,522,485	\$5,788,125			

LEAD AGENCY		Wash	Washington County							
PROJEC	CT NAME	Basal	t Creek Ext: Grahams Ferry Rd	- Boones Ferry	Rd.					
Proje	ect IDs		Projec	t Description			Project Type			
ODOT KEY	19358		the new east-west arterial from		•		Roadway and			
MTIP ID	70789	Road ar	oad and provide access between I-5 and the Basalt Creek industrial area. bridge							
RTP ID	11470									
Pł	nase	Year	Fund Type	Federal	Minimum	Other	Total Amount			
				Amount	Local Match	Amount				
Purchase rig	ght of way	2021	STBG-URBAN	\$2,805,879	\$321,145	\$873,976	\$4,001,000			
Constructio	n	2021	Local (Wash Co)	\$0	\$0	\$28,173,000	\$28,173,000			
			FY 21-26 Totals	\$2,805,879	\$321,145	\$29,046,976	\$32,174,000			
			Prior Years' Totals	\$2,757,000	\$315,551	\$0	\$3,072,551			
		E	stimated Project Cost (YOE\$)	\$5,562,879	\$636,696	\$29,046,976	\$35,246,551			

LEAD AGENCY		Wash	ington County							
PROJEC	CT NAME	NW W	NW West Union Rd at Neakahnie Ave (Washington County)							
Proje	ect IDs		Projec	t Description			Project Type			
ODOT KEY	21632		West Union at Neakahnie and			0	Roadway and			
MTIP ID	71186		affic to keep moving and give turning vehicle drivers more time to evaluate turns bridge ereby improving safety at this location.							
RTP ID		<b>`</b>								
Pł	nase	Year	Fund Type	Federal	Minimum	Other	Total Amount			
				Amount	Local Match	Amount				
Preliminary	engineering	2021	HSIP (92.22)	\$142,773	\$12,045	\$0	\$154,818			
Purchase rig	ght of way	2022	HSIP (92.22)	\$1,455	\$123	\$0	\$1,578			
Constructio	n	2023	HSIP (92.22)	\$854,763	\$72,111	\$0	\$926,874			
FY 21-26 Totals				\$998,991	\$84,279	\$0	\$1,083,270			
	Estimated Project Cost (YOE\$)				\$84,279	\$0	\$1,083,270			



LEAD AGENCY		Wash	Washington County							
PROJEC	CT NAME	US26	US26 at Cornelius Pass Rd: Bike/Ped Xing							
Proje	ect IDs		Projec	t Description			Project Type			
ODOT KEY	22140	On US 2	26 just east of Cornelius Pass Ro	d IC complete p	re-NEPA project	t	Active			
MTIP ID	71099	develop US26.	evelopment feasibility study for a future bike/ped bridge grade separation across Transportation							
RTP ID	11913									
Pł	nase	Year	Fund Type	Federal Amount	Minimum Local Match	Other Amount	Total Amount			
Planning		2022	STBG-URBAN	\$628,110	\$71,890	\$0	\$700,000			
			FY 21-26 Totals	\$628,110	\$71,890	\$0	\$700,000			
		E	stimated Project Cost (YOE\$)	\$628,110	\$71,890	\$0	\$700,000			

LEAD AGENCY		West	Linn							
PROJECT NAME		OR43	OR43: Marylhurst Dr - Hidden Springs Rd (West Linn)							
Proje	ect IDs		Projec	t Description			Project Type			
ODOT KEY	20329		uct a new cycle track and sidew	-						
MTIP ID	70882	Springs	Rd. Install a new traffic signal a	at OR43 and Hic	lden Springs Rd					
RTP ID	10127									
Pł	nase	Year	Fund Type	Federal	Minimum	Other	Total Amount			
				Amount	Local Match	Amount				
Purchase rig	ght of way	2021	TA - STATE	\$294,696	\$33,729	\$111,354	\$439,779			
Other		2021	CMAQ - URBAN	\$67,010	\$7,670	\$25,320	\$100,000			
Constructio	n	2022	CMAQ - URBAN	\$2,687,441	\$307,590	\$1,015,190	\$4,010,221			
FY 21-26 Totals \$3,049,147 \$348,989 \$1,151,8							\$4,550,000			
			Prior Years' Totals	\$1,050,853	\$120,275	\$397,075	\$1,568,203			
	Estimated Project Cost (YOE\$) \$4,100,000 \$469,264 \$1,548,939						\$6,118,203			