

2021-24 Metropolitan Transportation Improvement Program

Amended as of December 31, 2020

oregonmetro.gov

Metro 600 NE Grand Ave. Portland, OR 97232-2736 503-797-1700 As the metropolitan planning organization for the Portland region, Metro is required to prepare the MTIP, documenting funded projects scheduled for the next four years.

The MTIP is incorporated without change into the <u>State Transportation Improvement Program</u>, Oregon's statewide four-year transportation capital improvement program. Like the MTIP, Oregon's STIP covers a four-year construction period, and is updated every two to three years.

The MTIP (and STIP) are "living" documents, subject to updates through an amendment process. The project programming tables in this report have been updated to include the MTIP amendments approved and processed prior to the date of this report. The adopted version of the 2021-24 MTIP can be found in its entirety here: <u>2021-24 MTIP</u>

MTIP Content and Timeline

The 2021-24 MTIP represents an overall capital expenditure program for the regional transportation system in a four-year timeframe. The transportation investments identified in the MTIP serves as a snapshot of the transportation expenditures for the Portland urbanized area during the four-year period beginning October 1, 2021 and ending September 30, 2024 (federal fiscal years 2021 through 2024). Context within the MTIP includes: the amount and type of federal funding being allocated to a specific transportation project, the amount of local dollars provided as match, and how much is estimated to be spent in each year. All transportation investments (i.e. projects) in the MTIP must address federally funded highway, public transit, and state or locally funded projects which have measurable affects to the region's air quality. The most detailed information is required for federally funded projects. For federal projects, the MTIP must:

- describe the projects sufficiently to determine their air quality effects;
- identify the type of federal funding that will be used, and the amount of local matching funds;
- schedule the anticipated year in which money will be committed to a particular project; and specify the phases of work to be supported by identified funds (e.g., construction, right-of-way acquisition or design);
- include total project cost; and
- show prior allocations.

MTIP Programming

Programming of funds refers to the assignment of transportation investments by phase (planning, project development, preliminary engineering, final design, right-of-way and construction) to the types of federal funds and expected years of expenditure. Metro works in cooperation with all of the region's local agencies, the regional transportation agencies, and ODOT to incorporate all the federally funded and regionally significant projects into the MTIP. Metro staff coordinates with sponsoring agencies to determine the expected timing of project phases and seeks to schedule expected revenue to planned work phases in each year of the program. The goal is to assure that all regionally funded projects are able to advance in a timely, logical fashion. Typically, this involves transportation funding being split into different fiscal years with preliminary engineering in year one, right-of-way acquisition in year two and construction in year three. It is very rare that a project can execute more than one phase of work in a single year.

MTIP Amendments

Background: The Need for MTIP Amendments

23 CFR 450.324 identifies MTIP requirements when the MTIP updated. In between MTIP Updates, US DOT authorizes modifications to the MTIP that do not result or contribute to increases mobile emissions and negatively regional air conformity, or negatively impact the fiscal constraint to the degree that the MTIP fiscal constraint finding would be invalidated. From initial federal award/allocation through programming and fund obligation to implementation and final project delivery, the federal transportation process could be described as living and ever changing. 23 CFR 450.326 acknowledges that periodic project modifications in scope, funding, work elements, etc.

will need to occur and modifications to projects programmed in the MTIP via amendments will have to be completed.

Projects programmed in the MTIP are to be maintained as accurately as currently approved. Therefore, if a required change to a project emerges during project development, or other implementation phases, the project in the MTIP also needs to be amended to reflect the change. However, USDOT has placed limits on the degree and types of changes allowed through an MTIP amendment process. Generally, the MTIP amendment process is governed under the following basic rules for project changes:

- Any and all changes must result in the project still being consistent with the original approved project in the RTP.
- The changes result in a project that still supports the goals and strategies of the RTP.
- The impact of the changes does not negatively result in higher emissions or negatively impact air conformity.
- The changes do not negatively impact the fiscal constraint finding for the RTP and/or MTIP.
- The changes will be made in a transparent and open process allowing necessary public review/and comment for major and significant project changes that are allowed through an MTIP amendment.
- The changes are necessary to ensure the MTIP and the draft environmental document match.

Objectives of the MTIP Amendment Process

Developing, implementing, and managing MTIP amendments must adhere to the above basic rules and meet seven key objectives. The objectives are:

- 1. Ensure that federal requirements are properly met for use of available federal funds, including the requirement that projects using federal funds, and all projects of regional significance are included in the TIP and that the projects are consistent with the financially constrained element of the RTP.
- 2. Ensure regional consideration of proposed amendments having an impact on the priority for use of limited available resources or having an effect on other parts of the transportation system, other modes of transportation or other jurisdictions.
- 3. Ensure that the responsibilities for project management and cost control remain with the agency sponsoring the project.
- 4. Authorize routine amendments to the MTIP to proceed expeditiously to avoid unnecessary delays and committee activity.
- 5. Provide for dealing with emergency situations.
- 6. Ensure projects are progressing to fully obligate annual funding in order to avoid a lapse of funds.
- 7. The changes required through the amendment do not violate any of the six core amendment rules stated on the previous page.

Frequently Used Terms in the MTIP Programming Table

ODOT Key	This is a unique identification number assigned to a program or a project
	by the ODOT to organize all transportation projects within the State
	Transportation Improvement Program (STIP).
MTIP ID	This is a unique identification number assigned to a program or project by
	the MPO (Metro) to organize all transportation projects within the
	Metropolitan Transportation Improvement Program (MTIP).
RTP ID	This is a unique identification number assigned to a program or project by
	the MPO (Metro) to organize all transportation projects within the long
	range Regional Transportation Plan.
Project Type	This is the primary mode for the project.
Lead Agency	The agency that is contractually responsible for managing and delivering
	the project.
Phase	The type of work being completed on the project with funds programmed
	for the fiscal year identified. Includes:
	Planning: activities associated with preparing for projects for
	implementation, from broad systems planning to project development
	activities.
	Preliminary engineering: work to create construction and
	environmental documents.
	Right of way: activities associated with investigating needs for use of land
	for the construction or operation of a project.
	Construction: activities associated with the physical construction of a
	project.
	Other: Activities for programs or projects not defined by one of the other
Year	phase activities defined above. The programming year is the federal fiscal year funds are expected to be
Ital	available for the project. The federal fiscal year begins October 1st of the
	year prior to the identified year (FFY 2021 is October 1, 2020 through
	September 30, 2021).
Fund Type	Description of the federal, state or local funds assigned to a project phase
Federal	Federal funding authority made available to a project to reimburse eligible
Amount	project related expenses.
Minimum	Funding required to be provided by the lead agency to qualify for the
Local Match	federal funding authority programmed to the project.
Other	Additional funding from non-federal sources identified as available to the
Amount	project.
Total Amount	The amount of funding programmed as available to the project within the
	timeframe of the 2021-2024 Metropolitan Transportation Improvement
	Program.
Estimated	This includes cost of the project spent prior to 2021 and costs that may be
Total Project	necessary to complete the project after 2024.
Cost	
YOE\$	All funds programmed in the EV21-24 MTID are represented in year of
тоба	All funds programmed in the FY21-24 MTIP are represented in year of expenditure (YOE) dollars.

List of Acronyms

AC Advance Construct (State Fund Type) **ADA** Americans with Disabilities Act **AQMA** Air Quality Maintenance Area **ARTS** All Roads Transportation Safety **ATMS** Advanced Traffic Management System CAAA Clean Air Act Amendments of 1990 (Federal) **CMAQ** Congestion Mitigation and Air Quality (Federal Program/Fund Type) **CONS** Construction (Project Phase) **DEIS** Draft Environmental Impact Statement **DEQ** Department of Environmental Quality (State) **DOA** Design Option Alternatives (Project Phase) **EPA** Environmental Protection Agency FAST Fixing America's Surface Transportation (Federal Authorization Bill) FDE Final Design and Engineering (Project Phase) **FEIS** Final Environmental Impact Statement **FFO** Full Federal Oversight FHWA Federal Highway Administration FTA Federal Transit Administration HCT High-Capacity Transit **HOV** High-Occupancy Vehicle HSIP Highway Safety Improvement Program (Federal Program/Fund Type) **IOF** Immediate Opportunity Fund (State Fund Type) **ISTEA** Intermodal Surface Transportation Efficiency Act of 1991 (Federal Authorization Bill) **ITS** Intelligent Transportation System JPACT Joint Policy Advisory Committee on Transportation JTA Jobs and Transportation Act (State Program and Fund Type) LCDC Land Conservation and Development Commission (State) LOS Level of Service LRT Light Rail Transit (MAX) MAP-21 Moving Ahead Towards Progress in the 21st Century (Federal Authorization Bill) MAX Metropolitan Area Express (TriMet's Light Rail System)

MIS Major Investment Study **MPO** Metropolitan Planning Organization (Metro) **MSTIP** Major Streets Improvement Program **MTIP** Metropolitan Transportation Improvement Program NAAQS National Ambient Air Quality Standards (Federal) **NEPA** National Environmental Protection Act (Federal) **NHFP** National Highway Freight Program (Federal Program/Fund Type) **NHPP** National Highway Performance Program (Federal Program/Fund Type) **NHS** National Highway System **OAR** Oregon Administrative Rules **ODOT** Oregon Department of Transportation (State) **ORS** Oregon Revised Statutes (State) **OTC** Oregon Transportation Commission (State) **PD** Project Development (Project Phase) **PE** Preliminary Engineering (Project Phase) **PERC** Public Engagement Review Committee **RFP** Regional Framework Plan (Metro) **ROW** Right-of-Way (Project Phase) **RTC** Regional Transportation Council (MPO for Southwest Washington) **RTO** Regional Travel Options (Metro Program) **RTP** Regional Transportation Plan (Metro) **RUGGO** Regional Urban Growth Goals and **Objectives** (Metro) SIP Oregon State (Air Quality) Implementation Plan **SMART** South Metro Area Regional Transit (Wilsonville) **SOV** Single-Occupancy Vehicle SPR State Planning and Research (Federal Program/Fund Type) **STBG** Surface Transportation Block Grant (Federal Program/Fund Type) **STIP** Statewide Transportation Improvement Program **STP** Surface Transportation Program (Federal Fund Type)

- TA Transportation Alternatives (Federal Program/Fund Type) TAZ Transportation Analysis Zones TCM Transportation Control Measures TDM Transportation Demand Management TMA Transportation Management Area (Federal) TMA Transportation Management Association (Local) TOD Transit-Oriented Development TPAC Transportation Policy Alternatives Committee (Regional) TPR Transportation Planning Rule (State)
- TRILOC TriMet Local Funds TriMet Tri-County Metropolitan Transportation District TSM Transportation System Management TSMO Transportation System Management and Operations (Metro Program) USDOT United States Department of Transportation VMT Vehicle Miles Traveled WSDOT Washington State Department of Transportation YOE Year of Expenditure (dollars)



LEAD AGENCY		Beav	erton						
PROJEC	CT NAME	OR21	OR210: SW Scholls Ferry Rd to SW Hall ITS						
Proje	ect IDs		Projec	t Description			Project Type		
ODOT KEY	21121	Implen	nent Adaptive Signal Control Te	iffic signal to	Transportation				
MTIP ID	71018		conditions. ASCT continuously d novement and therefore helps	-	• .	itably to all	System Management		
RTP ID							Operations		
Pł	nase	Year	Fund Type	Federal	Minimum	Other	Total Amount		
				Amount	Local Match	Amount			
Preliminary	engineering	2022	STP - Urban	\$134,595	\$15,405	\$0	\$150,000		
Constructio	n	2023	STP - Urban	\$304,939	\$34,902	\$0	\$339,841		
			FY 21-26 Totals	\$439,534	\$50,307	\$0	\$489,841		
			Prior Years' Totals	\$310,466	\$35,534	\$0	\$346,000		
		E	stimated Project Cost (YOE\$)	\$750,000	\$85,841	\$0	\$835,841		

LEAD	LEAD AGENCY		erton						
PROJEC	PROJECT NAME		Pedestrian & Bike improvements (Beaverton)						
Proje	ect IDs		Projec	t Description			Project Type		
ODOT KEY	21625		ighting pedestrian signal modif		Roadway and				
MTIP ID	71179	advance	vance warning signs to improve safety for pedestrians and bicycle riders. bridge						
RTP ID	12095								
Phase		Year	Fund Type	Federal Amount	Minimum Local Match	Other Amount	Total Amount		
Preliminary	engineering	2022	HSIP (92.22)	\$67,927	\$5,731	\$0	\$73,658		
Constructio	n	2023	HSIP (92.22)	\$623,868	\$52,632	\$0	\$676,500		
			FY 21-26 Totals	\$691,795	\$58,363	\$0	\$750,158		
				\$691,795					
	Estimated Project Cost (YOE\$)				\$58,363	\$0	\$750,158		

LEAD	AGENCY	Beave	erton							
PROJEC	CT NAME	Syste	Systemic Signals and Illumination (Beaverton)							
Proje	ect IDs		Projec	t Description			Project Type			
ODOT KEY	20374		ements at various intersections	Roadway and						
MTIP ID	70956	lighting	signing and curb ramp upgrade	es to improve sa	afety.		bridge			
RTP ID		_								
Pł	nase	Year	Fund Type	Federal	Minimum	Other	Total Amount			
				Amount	Local Match	Amount				
Purchase rig	ght of way	2021	HSIP (92.22)	\$32,277	\$2,723	\$0	\$35,000			
Other		2021	HSIP (92.22)	\$225,939	\$19,061	\$0	\$245,000			
Constructio	n	2021	HSIP (92.22)	\$1,025,349	\$86,502	\$0	\$1,111,851			
			FY 21-26 Totals	\$1,283,565	\$108,286	\$0	\$1,391,851			
			Prior Years' Totals	\$626,865	\$52,885	\$0	\$679,750			
	Estimated Project Cost (YOE\$) \$1,910,430 \$161,171 \$0									



LEAD /	AGENCY	Clack	amas County				
PROJEC	CT NAME	Clacka	amas County Regional Freight	ITS - Phase 2B			
Proje	ect IDs		Projec	t Description			Project Type
ODOT KEY	22129	Comple	ete Freight ITS Action Plan impr	ovements inclu	ding installatio	n of truck	Transportation
MTIP ID	71101		riorities signal UPS battery back ations travel time measurement	•		•	System Management
RTP ID		monitor	ring trailer				Operations
Ph	nase	Year	Fund Type	Federal Amount	Minimum Local Match	Other Amount	Total Amount
Preliminary	engineering	2022	STBG-URBAN	\$200,000	\$22,891	\$0	\$222,891
Constructio	n	2024	STBG-URBAN	\$1,019,815	\$116,722	\$610,972	\$1,747,509
			FY 21-26 Totals	\$1,219,815	\$139,613	\$610,972	\$1,970,400
		E	stimated Project Cost (YOE\$)	\$1,219,815	\$139,613	\$610,972	\$1,970,400

LEAD AGENCY		Clack	Clackamas County						
PROJEC		Clack	Clackamas County Regional Freight ITS Project						
Proje	ect IDs		Projec	t Description			Project Type		
ODOT KEY	18001	-	es the reliability of the regiona	-	Roadway and				
MTIP ID	70478	delay ir	ay in known congested areas though a variety of ITS system enhancements. bridge						
RTP ID	10020								
Pł	nase	Year	Fund Type	Federal Amount	Minimum Local Match	Other Amount	Total Amount		
Constructio	n	2023	STP - Urban	\$1,424,508	\$163,041	\$0	\$1,587,549		
			FY 21-26 Totals	\$1,424,508	\$163,041	\$0	\$1,587,549		
Prior Years' Totals				\$650,492	\$74,452	\$0	\$724,944		
		E	stimated Project Cost (YOE\$)	\$2,075,000	\$237,493	\$0	\$2,312,493		

LEAD	AGENCY	Clack	Clackamas County						
PROJE	CT NAME	Court	Courtney Ave Complete Street: River Rd - OR99E						
Proj	ect IDs		Projec	t Description			Project Type		
ODOT KEY	22131	On Cou	urtney Ave from River Rd to OR	99E construct s	eparated sidew	alks bike	Active		
MTIP ID	71097		orm water management rain g ements.	ardens ADA imp	provements and	d crosswalk	Transportation		
RTP ID	11525								
Pł	nase	Year	Fund Type	Federal	Minimum	Other	Total Amount		
				Amount	Local Match	Amount			
Preliminary	engineering	2022	CMAQ - URBAN	\$921,814	\$105,506	\$0	\$1,027,320		
Purchase rig	ght of way	2024	CMAQ - URBAN	\$608,818	\$69,682	\$0	\$678,500		
Other		2024	CMAQ - URBAN	\$89,730	\$10,270	\$0	\$100,000		
Constructio	n	2026	CMAQ - URBAN	\$3,459,630	\$395,970	\$0	\$3,855,600		
FY 21-26 Totals			\$5,079,992	\$581,428	\$0	\$5,661,420			
		E	stimated Project Cost (YOE\$)	\$5,079,992	\$581,428	\$0	\$5,661,420		



LEAD .	AGENCY	Clack	amas County						
PROJE	CT NAME	Jennii	Jennings Ave: OR 99E to Oatfield Rd						
Proj	ect IDs		Projec	t Description			Project Type		
ODOT KEY	19276		uct sidewalk on the north side of	Pedestrian					
MTIP ID	70674		d to provide safe bicycle and pe arby schools businesses and tra			ocal residents			
RTP ID	11503								
Pł	nase	Year	Fund Type	Federal	Minimum	Other	Total Amount		
				Amount	Local Match	Amount			
Purchase rig	ght of way	2021	STP - Urban	\$897,322	\$102,703	\$0	\$1,000,025		
Constructio	n	2022	STP - Urban	\$1,749,994	\$200,295	\$1,237,694	\$3,187,983		
			FY 21-26 Totals	\$2,647,316	\$302,998	\$1,237,694	\$4,188,008		
Prior Years' Totals				\$977,967	\$111,933	\$0	\$1,089,900		
	Estimated Project Cost (YOE\$)				\$414,931	\$1,237,694	\$5,277,908		

LEAD AGENCY		Clack	amas County						
PROJEC	CT NAME	S Red	S Redland Rd: OR213 - Springwater Rd (Clackamas County)						
Proje	ect IDs		Projec	t Description			Project Type		
ODOT KEY	21621		nigh friction surface treatment	Roadway and					
MTIP ID	71175	on curv	es to improve driver control in		bridge				
RTP ID	12095								
Pł	nase	Year	Fund Type	Federal Amount	Minimum Local Match	Other Amount	Total Amount		
Preliminary	engineering	2022	HSIP (92.22)	\$35,117	\$2,963	\$0	\$38,080		
Constructio	n	2023	HSIP (92.22)	\$273,228	\$23,050	\$0	\$296,278		
	FY 21-26 Totals				\$26,013	\$0	\$334,358		
		E	stimated Project Cost (YOE\$)	\$308,345	\$26,013	\$0	\$334,358		

LEAD AGENCY		Clack	amas County						
PROJEC	CT NAME	SE Joł	nson Creek Blvd: 79th Pl - 82n	d Ave (Clackam	nas County)				
Proje	ect IDs		Projec	t Description			Project Type		
ODOT KEY	21636		a signal at 79th Ave. Allow only	t 80th Ave	Roadway and				
MTIP ID	71190	and the	Fred Meyer driveway to increa	ase safety at the	ese locations.		bridge		
RTP ID	11763								
Pł	nase	Year	Fund Type	Federal	Minimum	Other	Total Amount		
				Amount	Local Match	Amount			
Preliminary	engineering	2021	HSIP (92.22)	\$110,690	\$9,338	\$0	\$120,028		
Purchase rig	ght of way	2022	HSIP (92.22)	\$127,539	\$10,760	\$0	\$138,299		
Constructio	n	2024	HSIP (92.22)	\$1,222,207	\$103,110	\$0	\$1,325,317		
FY 21-26 Totals				\$1,460,436	\$123,208	\$0	\$1,583,644		
		E	stimated Project Cost (YOE\$)	\$1,460,436	\$123,208	\$0	\$1,583,644		



LEAD AGENCY		Clack	Clackamas County						
PROJEC	T NAME	Syste	Systemic Signals and Illumination (Clackamas)						
Proje	ect IDs		Projec	t Description			Project Type		
ODOT KEY	20336		projects at various locations. W		Roadway and				
MTIP ID	70951		ork; bike and pedestrian improvements; ADA upgrades; signal work; signs; bridge arnings; striping; medians; utility relocation; and other safety improvements.						
RTP ID	12095								
Ph	ase	Year	Fund Type	Federal	Minimum	Other	Total Amount		
				Amount	Local Match	Amount			
Construction	n	2021	ACP0 (92.22%)	\$687,961	\$58,039	\$154,900	\$900,900		
			FY 21-26 Totals	\$687,961	\$58,039	\$154,900	\$900,900		
Prior Years' Totals				\$325,444	\$13,888	\$13,568	\$352,900		
		E	Stimated Project Cost (YOE\$)	\$1,013,405	\$71,927	\$168,468	\$1,253,800		

LEAD	LEAD AGENCY		amas County						
PROJEC		Trolle	Trolley Tr Bridge: Portland Ave-Elack River Greenway Tr						
Proje	ect IDs		Projec	t Description			Project Type		
ODOT KEY	22139	Compl	ete project development NEPA	environmental	engineering pla	ns	Active		
MTIP ID	71089		pecifications and cost estimates to construct a new Trolley Trail Bridge across the Transportation Clackamas River						
RTP ID	10151								
Pł	nase	Year	Fund Type	Federal Amount	Minimum Local Match	Other Amount	Total Amount		
Planning		2022	STBG-URBAN	\$1,228,800	\$140,642	\$0	\$1,369,442		
			FY 21-26 Totals	\$1,228,800	\$140,642	\$0	\$1,369,442		
		E	Estimated Project Cost (YOE\$)	\$1,228,800	\$140,642	\$0	\$1,369,442		

LEAD AGENCY		Fores	st Grove							
PROJEC	CT NAME	Coun	Council Creek Tr: Douglas St-Hatfield Govt Ctr							
Proje	ect IDs		Projec	t Description			Project Type			
ODOT KEY	22130		ete Project activities to constru-			0	Active			
MTIP ID	71096		NR corridor from Douglas St in ment Center Max	Forest Grove ea	ast to Hillsboro	Hatfield	Transportation			
RTP ID	10806									
Ph	nase	Year	Fund Type	Federal	Minimum	Other	Total Amount			
				Amount	Local Match	Amount				
Planning		2022	STBG-URBAN	\$1,345,950	\$154,050	\$0	\$1,500,000			
FY 21-26 Totals				\$1,345,950	\$154,050	\$0	\$1,500,000			
		E	stimated Project Cost (YOE\$)	\$1,345,950	\$154,050	\$0	\$1,500,000			



LEAD	LEAD AGENCY		Gresham							
PROJE	CT NAME	Lightin	Lighting and Rectangular Rapid Flash Beacons (Gresham)							
Project IDs			Projec	t Description			Project Type			
ODOT KEY	21628		ighting and rectangular rapid fl	Roadway and						
MTIP ID	71182	increase	e visibility and improve safety for	or pedestrians			bridge			
RTP ID										
Pł	nase	Year	Fund Type	Federal	Minimum	Other	Total Amount			
				Amount	Local Match	Amount				
Preliminary	engineering	2021	HSIP (92.22)	\$62,095	\$5,239	\$0	\$67,334			
Purchase rig	ght of way	2022	HSIP (92.22)	\$5,821	\$491	\$0	\$6,312			
Constructio	n	2023	HSIP (92.22)	\$511,070	\$43,116	\$0	\$554,186			
FY 21-26 Totals				\$578,986	\$48,846	\$0	\$627,832			
		E	stimated Project Cost (YOE\$)	\$578,986	\$48,846	\$0	\$627,832			

LEAD	AGENCY	Gresha	Gresham							
PROJE	CT NAME	NE Clev	NE Cleveland Ave.: SE Stark St - NE Burnside							
Proj	ect IDs		Projec	t Description			Project Type			
ODOT KEY	20808	Complet	e phase two of the project by	n of Cleveland	Roadway and					
MTIP ID	70878		veen Stark and Burnside. Proje s curbs and gutters to improve	• •		oike lanes	bridge			
RTP ID	11096		- .	·	·					
Pł	nase	Year	Fund Type	Federal Amount	Minimum Local Match	Other Amount	Total Amount			
Purchase rig	ght of way	2022	CMAQ - URBAN	\$376,569	\$43,100	\$0	\$419,669			
Constructio	n	2022	CMAQ - URBAN	\$2,313,096	\$264,744	\$687,528	\$3,265,368			
FY 21-26 Totals				\$2,689,665	\$307,844	\$687,528	\$3,685,037			
Prior Years				\$451,491	\$51,675	\$0	\$503,166			
		Est	timated Project Cost (YOE\$)	\$3,141,156	\$359,519	\$687,528	\$4,188,203			

LEAD	AGENCY	Gresh	am							
PROJE	CT NAME	NW D	NW Division Complete St Phase I: Wallula Ave - Birdsdale Ave							
Proj	ect IDs		Projec	t Description			Project Type			
ODOT KEY	16986	Phase 1	hase 1 (of 2 phases) to extend NW Division St between NW Wallula Ave and NW							
MTIP ID	70542		e Ave with active transportation ements sidewalks (gap fills) curl			A	Transportation			
RTP ID										
Pł	nase	Year	Fund Type	Federal	Minimum	Other	Total Amount			
				Amount	Local Match	Amount				
Purchase rig	ght of way	2022	CMAQ - URBAN	\$1,076,760	\$123,240	\$0	\$1,200,000			
Other		2022	CMAQ - URBAN	\$89,730	\$10,270	\$0	\$100,000			
Constructio	n	2024	CMAQ - URBAN	\$3,361,733	\$384,765	\$720,172	\$4,466,670			
FY 21-26 Totals				\$4,528,223	\$518,275	\$720,172	\$5,766,670			
			Prior Years' Totals	\$1,053,017	\$120,522	\$120,551	\$1,294,090			
Estimated Project Cost (YOE\$)				\$5,581,240	\$638,797	\$840,723	\$7,060,760			



LEAD AGENCY		Gres	าลm						
PROJECT NAME		SE 24	SE 242nd/Hogan: NE Burnside - E. Powell (Gresham)						
Proje	ect IDs		Projec	t Description			Project Type		
ODOT KEY	19120	Operat	ional improvements signal upg	rades bicycle ar	nd pedestrian ir	mprovements	Roadway and		
MTIP ID	70799						bridge		
RTP ID	12095								
Ph	nase	Year	Fund Type	Federal	Minimum	Other	Total Amount		
				Amount	Local Match	Amount			
Constructio	n	2021	AC-STBGS	\$1,025,001	\$117,316	\$1,407,683	\$2,550,000		
FY 21-26				\$1,025,001	\$117,316	\$1,407,683	\$2,550,000		
			Prior Years' Totals \$475,000			\$1,101,022	\$1,630,388		
		E	stimated Project Cost (YOE\$)	\$1,500,001	\$171,682	\$2,508,705	\$4,180,388		

LEAD	AGENCY	Нарр	Happy Valley								
PROJECT NAME		SE 12	SE 129th Avenue - Bike Lane and Sidewalk Project								
Proje	ect IDs		Projec	t Description			Project Type				
ODOT KEY	19280	The pro	oject will build a sidewalk and a	dd bike lanes a	long SE 129th A	Avenue.	Active				
MTIP ID	70683	_					Transportation				
RTP ID	10081										
Pł	nase	Year	Fund Type	Federal	Minimum	Other	Total Amount				
				Amount	Local Match	Amount					
Constructio	n	2021	OTHER	\$0	\$0	\$1,015,372	\$1,015,372				
Constructio	n	2021	STP - Urban	\$1,738,727	\$199,005	\$0	\$1,937,732				
Constructio	n	2021	TAP Metro	\$318,740	\$36,481	\$0	\$355,221				
FY 21-26 Totals			FY 21-26 Totals	\$2,057,467	\$235,486	\$1,015,372	\$3,308,325				
			Prior Years' Totals	\$1,048,173	\$119,969	\$0	\$1,168,142				
Estimated Project Cost (YOE\$)				\$3,105,640	\$355,455	\$1,015,372	\$4,476,467				

LEAD /	AGENCY	Hillst	oro							
PROJEC	CT NAME	NE Hu	NE Huffman St Improvement Project (Hillsboro)							
Proje	ect IDs		Projec	t Description			Project Type			
ODOT KEY	22314	Constr	uct/extend new 2 through lane	arterial on NE H	Huffman St fror	n NE Starr	Roadway and			
MTIP ID	71237		est to NE 30th Ave and include (able curbs and stormwater man		e intersection s	shoulders	bridge			
RTP ID	10821									
Ph	nase	Year	Fund Type	Federal	Minimum	Other	Total Amount			
				Amount	Local Match	Amount				
Constructio	n	2021	IOF (S600)	\$1,000,000	\$0	\$1,000,000	\$2,000,000			
			FY 21-26 Totals	\$1,000,000	\$0	\$1,000,000	\$2,000,000			
		E	stimated Project Cost (YOE\$)	\$1,000,000	\$0	\$1,000,000	\$2,000,000			



LEAD	AGENCY	Metro)						
PROJEC	CT NAME	Corrid	Corridor and Systems Planning (2020)						
Proje	ect IDs		Projec	t Description			Project Type		
ODOT KEY	20888		rs and Systems Planning Progra		-		System/corridor		
MTIP ID	70871		s. Emphasizes the integration of system needs functions desire				planning		
RTP ID	11103	investm	ent strategies.	·					
Pł	nase	Year	Fund Type	Federal Amount	Minimum Local Match	Other Amount	Total Amount		
Planning		2022	STBG-URBAN	\$404,234	\$46,266	\$0	\$450,500		
FY 21-26 Totals				\$404,234	\$46,266	\$0	\$450,500		
Estimated Project Cost (YC				\$404,234	\$46,266	\$0	\$450,500		

LEAD	LEAD AGENCY		0							
PROJEC		Corrio	Corridor and Systems Planning (2021)							
Proje	ect IDs		Projec	t Description			Project Type			
ODOT KEY	20889	Corrido	ors and Systems Planning Progra	System/corridor						
MTIP ID	70871		rs. Emphasizes the integration of I system needs functions desire				planning			
RTP ID		investm	nvestment strategies.							
Pł	nase	Year	Fund Type	Federal Amount	Minimum Local Match	Other Amount	Total Amount			
Planning		2022	STBG-URBAN	\$571,070	\$65,362	\$0	\$636,432			
FY 21-26 Totals				\$571,070	\$65,362	\$0	\$636,432			
		E	stimated Project Cost (YOE\$)	\$571,070	\$65,362	\$0	\$636,432			

LEAD A	AGENCY	Metr	0							
PROJEC	T NAME	Freigh	Freight and Economic Development Planning (FFY 2022)							
Proje	ect IDs		Projec	t Description			Project Type			
ODOT KEY 22145 Regional planning to support freight systems pla					g and economic	development	Freight			
MTIP ID	71118	plannin	g activities.							
RTP ID										
Ph	lase	Year	Fund Type	Federal	Minimum	Other	Total Amount			
				Amount	Local Match	Amount				
Planning		2022	STBG-URBAN	\$74,263	\$8,500	\$0	\$82,763			
			FY 21-26 Totals	\$74,263	\$8,500	\$0	\$82,763			
		E	stimated Project Cost (YOE\$)	\$74,263	\$8,500	\$0	\$82,763			



LEAD AGENCY		Metr	Metro							
PROJEC	T NAME	Freigh	Freight and Economic Development Planning (FFY 2023)							
Proje	ect IDs		Projec	t Description			Project Type			
ODOT KEY 22146 Regional planning to support freight systems planning and					g and economic	development	Freight			
MTIP ID	71119	plannin	g activities.							
RTP ID										
Ph	ase	Year	Fund Type	Federal	Minimum	Other	Total Amount			
				Amount	Local Match	Amount				
Planning		2023	STBG-URBAN	\$76,491	\$8,755	\$0	\$85,246			
			FY 21-26 Totals	\$76,491	\$8,755	\$0	\$85,246			
		E	stimated Project Cost (YOE\$)	\$76,491	\$8,755	\$0	\$85,246			

LEAD A	AGENCY	Metro	Metro							
PROJEC	T NAME	Freigh	Freight and Economic Development Planning (FFY 2024)							
Proje	ect IDs		Projec	t Description			Project Type			
ODOT KEY	22147	-	al planning to support freight sy	development	Freight					
MTIP ID	71120	plannin	g activities.							
RTP ID										
Ph	lase	Year	Fund Type	Federal Amount	Minimum Local Match	Other Amount	Total Amount			
Planning		2024	STBG-URBAN	\$78,786	\$9,017	\$0	\$87,803			
			FY 21-26 Totals	\$78,786	\$9,017	\$0	\$87,803			
		E	stimated Project Cost (YOE\$)	\$78,786	\$9,017	\$0	\$87,803			

LEAD /	AGENCY	Metr	0							
PROJEC	CT NAME	Next	Next Corridor Planning (FFY 2022)							
Proje	ect IDs		Projec	t Description			Project Type			
ODOT KEY	22154		to contribute toward developm		System/corridor					
MTIP ID	71111	improv	ements and funding strategy fo	r the region's n	ext priority corr	idor.	planning			
RTP ID										
Ph	nase	Year	Fund Type	Federal	Minimum	Other	Total Amount			
				Amount	Local Match	Amount				
Planning		2022	STBG-URBAN	\$588,202	\$67,322	\$0	\$655,524			
FY 21-26 Totals				\$588,202	\$67,322	\$0	\$655,524			
	Estimated Project Cost (YOE\$)				\$67,322	\$0	\$655,524			



LEAD A	AGENCY	Metr	0						
PROJEC	T NAME	Next	Next Corridor Planning (FFY 2023)						
Proje	ect IDs		Projec	t Description			Project Type		
ODOT KEY	22155		to contribute toward developm	-	•		System/corridor		
MTIP ID	71112	improv	ements and funding strategy fo	r the region's n	ext priority corr	idor.	planning		
RTP ID									
Ph	lase	Year	Fund Type	Federal	Minimum	Other	Total Amount		
				Amount	Local Match	Amount			
Planning		2023	STBG-URBAN	\$605,848	\$69,342	\$0	\$675,190		
			FY 21-26 Totals	\$605,848	\$69,342	\$0	\$675,190		
		E	Estimated Project Cost (YOE\$)	\$605,848	\$69,342	\$0	\$675,190		

LEAD	LEAD AGENCY		0							
PROJEC	CT NAME	Next	Next Corridor Planning (FFY 2024)							
Proje	ect IDs		Project	t Description			Project Type			
ODOT KEY	22156		to contribute toward developm	-			System/corridor			
MTIP ID	71113	improve	ements and funding strategy fo	r the region's n	ext priority corr	idor.	planning			
RTP ID		-								
Pł	nase	Year	Fund Type	Federal Amount	Minimum Local Match	Other Amount	Total Amount			
Planning		2024	STBG-URBAN	\$624,024	\$71,422	\$0	\$695,446			
FY 21-26 Totals				\$624,024	\$71,422	\$0	\$695 <i>,</i> 446			
		E	stimated Project Cost (YOE\$)	\$624,024	\$71,422	\$0	\$695,446			

LEAD AGENCY		Metro	Metro							
PROJEC	CT NAME	Portland Metro Planning SFY22								
Proje	ect IDs		Projec	t Description			Project Type			
ODOT KEY	20597		d Metro MPO planning funds f	Other						
MTIP ID	70986	selected	in the future through the MP	O process.						
RTP ID										
Pł	nase	Year	Fund Type	Federal	Minimum	Other	Total Amount			
				Amount	Local Match	Amount				
Planning		2021	Metro Planning (Z450)	\$1,907,827	\$218,359	\$0	\$2,126,186			
Planning		2021	Metro PL (5303)	\$618,917	\$70,838	\$0	\$689,755			
			FY 21-26 Totals	\$2,526,744	\$289,197	\$0	\$2,815,941			
		Es	stimated Project Cost (YOE\$)	\$2,526,744	\$289,197	\$0	\$2,815,941			



LEAD	AGENCY	Metro	Metro							
PROJE	CT NAME	Portla	Portland Metro Planning SFY23							
Project IDs			Projec	t Description			Project Type			
ODOT KEY	21839	Portlan	d Metro MPO planning funds f	or SFY 23 (FFY2	022). Projects w	vill be	Other			
MTIP ID	71224	selected	and support the annual Metro	o Unified Plann	ing Work Progra	am (UPWP).				
RTP ID	11103									
P	hase	Year	Fund Type	Federal	Minimum	Other	Total Amount			
				Amount	Local Match	Amount				
Planning		2022	Metro Planning (Z450)	\$2,108,492	\$241,326	\$0	\$2,349,818			
Planning		2022	Metro PL (5303)	\$608,621	\$69,659	\$0	\$678,280			
FY 21-26 Totals				\$2,717,113	\$310,985	\$0	\$3,028,098			
		E	stimated Project Cost (YOE\$)	\$2,717,113	\$310,985	\$0	\$3,028,098			

LEAD .	LEAD AGENCY)							
PROJE		Portla	Portland Metro Planning SFY24							
Proj	ect IDs		Projec	t Description			Project Type			
ODOT KEY	21849		d Metro MPO planning funds f	Other						
MTIP ID	71225	selected	l and support the annual Metro	o Unified Planni	ing Work Progra	am (UPWP)				
RTP ID	11103									
Pł	nase	Year	Fund Type	Federal Amount	Minimum Local Match	Other Amount	Total Amount			
Planning		2023	Metro PL (5303)	\$620,694	\$71,041	\$0	\$691,735			
Planning		2023	Metro Planning (Z450)	\$2,107,855	\$241,253	\$0	\$2,349,108			
FY 21-26 Totals				\$2,728,549	\$312,294	\$0	\$3,040,843			
		E	stimated Project Cost (YOE\$)	\$2,728,549	\$312,294	\$0	\$3,040,843			

LEAD	AGENCY	Metro								
PROJE	PROJECT NAME		Portland Metro Planning SFY25							
Proj	Project IDs		Projec	t Description			Project Type			
ODOT KEY	21860	Portland	d Metro MPO planning funds f							
MTIP ID	71226	selected	and support the annual Metro	o Unified Planni	ing Work Progra	am (UPWP)				
RTP ID										
Pl	nase	Year	Fund Type	Federal	Minimum	Other	Total Amount			
				Amount	Local Match	Amount				
Planning		2024	Metro PL (5303)	\$632,761	\$72,422	\$0	\$705,183			
Planning		2024	Metro Planning (Z450)	\$2,107,223	\$241,181	\$0	\$2,348,404			
FY 21-26 Totals				\$2,739,984	\$313,603	\$0	\$3,053,587			
		Es	stimated Project Cost (YOE\$)	\$2,739,984	\$313,603	\$0	\$3,053,587			



LEAD AGENCY		Metr	0						
PROJEC	T NAME	Regio	Regional Freight Studies						
Proje	ect IDs		Projec	t Description			Project Type		
ODOT KEY	20897	Region	al freight and economic develo	pment planning	g projects and s	tudies.	Roadway and		
MTIP ID	70889						bridge		
RTP ID	11103								
Ph	lase	Year	Fund Type	Federal	Minimum	Other	Total Amount		
				Amount	Local Match	Amount			
Planning		2021	STBG-URBAN	\$200,000	\$22,891	\$0	\$222,891		
FY 21-26 Totals				\$200,000	\$22,891	\$0	\$222,891		
		E	Estimated Project Cost (YOE\$)	\$200,000	\$22,891	\$0	\$222,891		

LEAD /	LEAD AGENCY		0							
PROJEC	CT NAME	Regio	Regional MPO Planning (2021)							
Proje	Project IDs		Projec	t Description			Project Type			
ODOT KEY	20877	Fundin	g for Metro to meet Metropoli	tan Planning Or	ganization man	dates	Other			
MTIP ID	70872	establis	hed through the federal regula	tions.						
RTP ID										
Ph	lase	Year	Fund Type	Federal Amount	Minimum Local Match	Other Amount	Total Amount			
Planning		2021	STBG-URBAN	\$1,359,877	\$155,644	\$0	\$1,515,521			
FY 21-26 Totals				\$1,359,877	\$155,644	\$0	\$1,515,521			
		E	stimated Project Cost (YOE\$)	\$1,359,877	\$155,644	\$0	\$1,515,521			

LEAD AGENCY		Metr	0							
PROJEC	CT NAME	Regio	Regional MPO Planning (FFY 2022)							
Proje	ect IDs		Projec	t Description			Project Type			
ODOT KEY	22151		g to support transportation pla	nning activities	and maintain o	compliance	Regional Program			
MTIP ID	71131	with fe	deral planning regulations.							
RTP ID		-								
Ph	nase	Year	Fund Type	Federal	Minimum	Other	Total Amount			
				Amount	Local Match	Amount				
Planning		2022	STBG-URBAN	\$1,400,673	\$160,313	\$0	\$1,560,986			
FY 21-26 Totals				\$1,400,673	\$160,313	\$0	\$1,560,986			
Estimated Project Cost (YOE\$)				\$1,400,673	\$160,313	\$0	\$1,560,986			



LEAD AGENCY		Metr	0						
PROJEC	T NAME	Regio	Regional MPO Planning (FFY 2023)						
Proje	ect IDs		Projec	t Description			Project Type		
ODOT KEY	ODOT KEY 22152 Funding to support transportation planning					ompliance	Regional Program		
MTIP ID	71132	with feo	deral planning regulations.						
RTP ID									
Ph	ase	Year	Fund Type	Federal	Minimum	Other	Total Amount		
				Amount	Local Match	Amount			
Planning		2023	STBG-URBAN	\$1,442,694	\$165,123	\$0	\$1,607,817		
FY 21-26 Totals				\$1,442,694	\$165,123	\$0	\$1,607,817		
		E	stimated Project Cost (YOE\$)	\$1,442,694	\$165,123	\$0	\$1,607,817		

LEAD AGENCY		Metr	Metro							
PROJEC	CT NAME	Regio	Regional MPO Planning (FFY 2024)							
Proje	ect IDs		Projec	t Description			Project Type			
ODOT KEY	22153		g to support transportation pla	nning activities	and maintain c	ompliance	Regional Program			
MTIP ID	71133	with fee	deral planning regulations.							
RTP ID										
Ph	lase	Year	Fund Type	Federal Amount	Minimum Local Match	Other Amount	Total Amount			
Planning		2024	STBG-URBAN	\$1,485,975	\$170,076	\$0	\$1,656,051			
FY 21-26 Totals			\$1,485,975	\$170,076	\$0	\$1,656,051				
Estimated Project Cost (YOE\$				\$1,485,975	\$170,076	\$0	\$1,656,051			

LEAD	LEAD AGENCY		0							
PROJEC	CT NAME	Regio	Regional Travel Options (2020)							
Proje	ect IDs		Projec	t Description			Project Type			
ODOT KEY	20879		gional Travel Options (RTO) pro	• .	-	o help	Regional travel			
MTIP ID	70873	diversif	y trip choices reduce pollution	and improve m	obility.		options			
RTP ID	11054									
Ph	nase	Year	Fund Type	Federal	Minimum	Other	Total Amount			
				Amount	Local Match	Amount				
Other		2021	STBG-URBAN	\$2,598,451	\$297,404	\$0	\$2,895,855			
FY 21-26 Totals				\$2,598,451	\$297,404	\$0	\$2,895,855			
		E	Estimated Project Cost (YOE\$)	\$2,598,451	\$297,404	\$0	\$2,895,855			



LEAD AGENCY		Metro)							
PROJEC	T NAME	Regior	Regional Travel Options (2021)							
Proje	ect IDs		Projec	t Description			Project Type			
ODOT KEY	20880	The Reg	ional Travel Options (RTO) pro	gram impleme	nts strategies to	help	Regional travel			
MTIP ID	70873	diversify	trip choices reduce pollution	and improve m	obility.		options			
RTP ID		_								
Ph	lase	Year	Fund Type	Federal Amount	Minimum Local Match	Other Amount	Total Amount			
Other		2022	STBG-URBAN	\$2,676,405	\$306,327	\$0	\$2,982,732			
FY 21-26 Totals				\$2,676,405	\$306,327	\$0	\$2,982,732			
		Es	stimated Project Cost (YOE\$)	\$2,676,405	\$306,327	\$0	\$2,982,732			

LEAD AGENCY		Metr	Metro							
PROJEC		Regio	Regional Travel Options (RTO) program (FFY 2022)							
Proje	ect IDs		Projec	t Description			Project Type			
ODOT KEY	22157		gional Travel Options (RTO) pro	• •	-	o help	Regional Program			
MTIP ID	71106	diversif	y trip choices reduce pollution	and improve me	obility.					
RTP ID										
Ph	nase	Year	Fund Type	Federal Amount	Minimum Local Match	Other Amount	Total Amount			
Other		2022	STBG-URBAN	\$2,756,697	\$315,516	\$0	\$3,072,213			
FY 21-26 Totals				\$2,756,697	\$315,516	\$0	\$3,072,213			
		E	stimated Project Cost (YOE\$)	\$2,756,697	\$315,516	\$0	\$3,072,213			

LEAD AGENCY		Metr	0							
PROJEC	CT NAME	Regional Travel Options (RTO) program (FFY 2023)								
Proje	ect IDs		Projec	t Description			Project Type			
ODOT KEY	22158	The Re	gional Travel Options (RTO) pro	ogram implemei	nts strategies to	o help	Regional Program			
MTIP ID	71107	diversif	iversify trip choices reduce pollution and improve mobility.							
RTP ID										
Ph	nase	Year	Fund Type	Federal	Minimum	Other	Total Amount			
				Amount	Local Match	Amount				
Other		2023	STBG-URBAN	\$2,839,398	\$324,982	\$0	\$3,164,380			
			FY 21-26 Totals	\$2,839,398	\$324,982	\$0	\$3,164,380			
		E	stimated Project Cost (YOE\$)	\$2,839,398	\$324,982	\$0	\$3,164,380			



LEAD AGENCY		Metr	Metro							
PROJEC	T NAME	Regio	Regional Travel Options (RTO) program (FFY 2024)							
Proje	ect IDs		Projec	t Description			Project Type			
ODOT KEY	22159		gional Travel Options (RTO) pro		-	o help	Regional Program			
MTIP ID	71108	diversif	y trip choices reduce pollution	and improve m	obility.					
RTP ID										
Ph	ase	Year	Fund Type	Federal	Minimum	Other	Total Amount			
				Amount	Local Match	Amount				
Other		2024	STBG-URBAN	\$2,924,580	\$334,731	\$0	\$3,259,311			
			FY 21-26 Totals	\$2,924,580	\$334,731	\$0	\$3,259,311			
		E	stimated Project Cost (YOE\$)	\$2,924,580	\$334,731	\$0	\$3,259,311			

LEAD /	LEAD AGENCY		Metro						
PROJEC		Safe F	Routes to Schools program (FF)	(2022)					
Proje	ect IDs		Projec	t Description			Project Type		
ODOT KEY	22160		tes through planning funding ar				Regional Program		
MTIP ID	71109	safely a	ffordably and efficiently access	school by walk	ing biking and t	ransit.			
RTP ID									
Ph	nase	Year	Fund Type	Federal Amount	Minimum Local Match	Other Amount	Total Amount		
Other		2022	STBG-URBAN	\$530,450	\$60,712	\$0	\$591,162		
FY 21-26 Totals				\$530,450	\$60,712	\$0	\$591,162		
		E	stimated Project Cost (YOE\$)	\$530,450	\$60,712	\$0	\$591,162		

LEAD AGENCY		Metr	0							
PROJEC	CT NAME	Safe F	Safe Routes to Schools program (FFY 2023)							
Proje	ect IDs		Projec	t Description			Project Type			
ODOT KEY	22161		tes through planning funding ar				Regional Program			
MTIP ID	71114	safely a	ffordably and efficiently access	school by walk	ing biking and t	ransit.				
RTP ID										
Ph	nase	Year	Fund Type	Federal	Minimum	Other	Total Amount			
				Amount	Local Match	Amount				
Other		2023	STBG-URBAN	\$546,364	\$62,534	\$0	\$608,898			
			FY 21-26 Totals	\$546,364	\$62,534	\$0	\$608,898			
		E	Stimated Project Cost (YOE\$)	\$546,364	\$62,534	\$0	\$608,898			



LEAD AGENCY		Metr	0							
PROJEC	CT NAME	Safe F	Safe Routes to Schools program (FFY 2024)							
Proje	ect IDs		Projec	t Description			Project Type			
ODOT KEY	22162		tes through planning funding a				Regional Program			
MTIP ID	71110	safely a	ffordably and efficiently access	school by walk	ing biking and t	ransit.				
RTP ID										
Pł	nase	Year	Fund Type	Federal Amount	Minimum Local Match	Other Amount	Total Amount			
Other		2024	STBG-URBAN	\$562,754	\$64,410	\$0	\$627,164			
FY 21-26 Totals				\$562,754	\$64,410	\$0	\$627,164			
		E	stimated Project Cost (YOE\$)	\$562,754	\$64,410	\$0	\$627,164			

LEAD	LEAD AGENCY PROJECT NAME		0						
PROJEC			Statewide Travel Survey						
Proje	Project IDs		Projec	t Description			Project Type		
ODOT KEY	22172	Contrib	oution to statewide travel surve	Other					
MTIP ID	71105								
RTP ID									
Ph	nase	Year	Fund Type	Federal	Minimum	Other	Total Amount		
				Amount	Local Match	Amount			
Other		2022	STBG-URBAN	\$350,000	\$40,059	\$0	\$390,059		
			FY 21-26 Totals	\$350,000	\$40,059	\$0	\$390,059		
		E	stimated Project Cost (YOE\$)	\$350,000	\$40,059	\$0	\$390,059		

LEAD AGENCY		Metr	0							
PROJEC	CT NAME	Transit Oriented Development (TOD) program (FFY 2022)								
Proje	ect IDs		Projec	t Description			Project Type			
ODOT KEY	22163		r with developers and local juri		•		Transit oriented			
MTIP ID	71102		ansit stations to reduce auto tri I transit investments.	ps and improve	the cost-effect	iveness of	development			
RTP ID										
Pł	nase	Year	Fund Type	Federal	Minimum	Other	Total Amount			
				Amount	Local Match	Amount				
Other		2022	STBG-URBAN	\$3,495,507	\$400,076	\$0	\$3,895,583			
FY 21-26 Totals				\$3,495,507	\$400,076	\$0	\$3,895,583			
		E	stimated Project Cost (YOE\$)	\$3,495,507	\$400,076	\$0	\$3,895,583			



LEAD AGENCY		Metro	Metro							
PROJEC	CT NAME	Transi	Transit Oriented Development (TOD) program (FFY 2023)							
Proje	ect IDs		Projec	t Description			Project Type			
ODOT KEY	22164	Partner	with developers and local juri	sdictions to attr	act private dev	elopment	Transit oriented			
MTIP ID	71103		nsit stations to reduce auto tri I transit investments.	ps and improve	the cost-effect	iveness of	development			
RTP ID		Ū								
Ph	lase	Year	Fund Type	Federal	Minimum	Other	Total Amount			
				Amount	Local Match	Amount				
Other		2023	STBG-URBAN	\$3,600,373	\$412,079	\$0	\$4,012,452			
			FY 21-26 Totals	\$3,600,373	\$412,079	\$0	\$4,012,452			
		E	stimated Project Cost (YOE\$)	\$3,600,373	\$412,079	\$0	\$4,012,452			

LEAD /	LEAD AGENCY		Metro							
PROJEC		Transit	Transit Oriented Development (TOD) program (FFY 2024)							
Proje	ect IDs		Projec	t Description			Project Type			
ODOT KEY	22165	Partner	with developers and local juris	sdictions to attr	act private deve	elopment	Transit oriented			
MTIP ID	71104		nsit stations to reduce auto tri transit investments.	ps and improve	the cost-effect	iveness of	development			
RTP ID										
Ph	nase	Year	Fund Type	Federal Amount	Minimum Local Match	Other Amount	Total Amount			
Other		2024	STBG-URBAN	\$3,708,384	\$424,441	\$0	\$4,132,825			
			FY 21-26 Totals	\$3,708,384	\$424,441	\$0	\$4,132,825			
		Es	stimated Project Cost (YOE\$)	\$3,708,384	\$424,441	\$0	\$4,132,825			

LEAD	AGENCY	Metr	Metro							
PROJEC		Trans	Transit Oriented Development Program (2020)							
Proje	ect IDs		Projec	t Description			Project Type			
ODOT KEY	20882	Local fu	und portion Metro receives to t	he annual Met	ro-TriMet TOD	STP and Local	Transit oriented			
MTIP ID	70874		xchange. The TOD program wor tions to create vibrant downtow				development			
RTP ID	10855	-r	elping to change land use							
Pł	nase	Year	Fund Type	Federal	Minimum	Other	Total Amount			
				Amount	Local Match	Amount				
Other		2021	LOCAL	\$0	\$0	\$3,286,135	\$3,286,135			
FY 21-26 Totals				\$0	\$0	\$3,286,135	\$3,286,135			
	Estimated Project Cost (YOE				\$0	\$3,286,135	\$3,286,135			



LEAD AGENCY		Metr	Metro							
PROJEC	CT NAME	Trans	Transit Oriented Development Program (2021)							
Proje	ect IDs		Projec	t Description			Project Type			
ODOT KEY	20883	The TC	D program works directly with	developers and	local jurisdicti	ons to create	Transit oriented			
MTIP ID	70874		downtowns main streets and s is near transit.	tation areas by	helping to chai	nge land use	development			
RTP ID	10855									
Ph	nase	Year	Fund Type	Federal	Minimum	Other	Total Amount			
				Amount	Local Match	Amount				
Other		2021	LOCAL	\$0	\$0	\$3,393,696	\$3,393,696			
FY 21-26 Totals				\$0	\$0	\$3,393,696	\$3,393,696			
	Estimated F			\$0	\$0	\$3,393,696	\$3,393,696			

LEAD	AGENCY	Metr	0								
PROJEC		Trans	Transportation System Management & Operations (TSMO) Program 2018								
Proje	ect IDs		Projec	t Description			Project Type				
ODOT KEY	19289	The Tra	ansportation System Manageme	ent & Operatio	ns (TSMO) prog	ram	Transportation				
MTIP ID	70671		nates both the planning and imp ement and operations strategie		• ·		System Management				
RTP ID	11104	_	and goods.				Operations				
Pł	nase	Year	Fund Type	Federal Amount	Minimum Local Match	Other Amount	Total Amount				
Other		2021	STP - Urban	\$200,000	\$22,891	\$0	\$222,891				
FY 21-26 Totals			\$200,000	\$22,891	\$0	\$222,891					
			Estimated Project Cost (YOE\$) \$200,000 \$22,891 \$0				\$222,891				

LEAD	LEAD AGENCY		0						
PROJEC	CT NAME	Transportation System Mgmt Operations/ITS (2019)							
Proje	ect IDs		Projec	t Description			Project Type		
ODOT KEY	20884	Provid	e strategic and collaborative pro	ogram manager	ment including o	coordination	Transportation		
MTIP ID	70875	of activ	ities for TransPort TSMO comm	ittee;			System		
	70075						Management		
RTP ID	11104						Operations		
Pł	nase	Year	Fund Type	Federal	Minimum	Other	Total Amount		
				Amount	Local Match	Amount			
Other		2022	STBG-URBAN	\$1,157,697	\$132,504	\$0	\$1,290,201		
FY 21-26 Totals				\$1,157,697	\$132,504	\$0	\$1,290,201		
	Estimated Project Cost (YOE\$)				\$132,504	\$0	\$1,290,201		



LEAD /	LEAD AGENCY		Metro							
PROJEC	CT NAME	Trans	Transportation System Mgmt Operations/ITS (2020)							
Proje	ect IDs		Projec	t Description			Project Type			
ODOT KEY	20885	Provide	e strategic and collaborative pro	ogram manager	ment including	coordination	Transportation			
MTIP ID	70875	of activ	ities for TransPort TSMO comm	ittee;			System			
	70075	_					Management			
RTP ID	11104						Operations			
Ph	nase	Year	Fund Type	Federal	Minimum	Other	Total Amount			
				Amount	Local Match	Amount				
Other		2022	STBG-URBAN	\$1,744,598	\$199,677	\$0	\$1,944,275			
FY 21-26 Totals				\$1,744,598	\$199,677	\$0	\$1,944,275			
		E	stimated Project Cost (YOE\$)	\$1,744,598	\$199,677	\$0	\$1,944,275			

LEAD /	AGENCY	Metr	Metro							
PROJEC	CT NAME	Trans	Transportation System Mgmt Operations/ITS (2021)							
Proje	ect IDs		Projec	t Description			Project Type			
ODOT KEY	20886	Provide	e strategic and collaborative pr	ogram manager	nent including	coordination	Transportation			
MTIP ID	70875	of activ	ities for TransPort TSMO comm	ittee;			System			
	70075	_					Management			
RTP ID	11104						Operations			
Ph	nase	Year	Fund Type	Federal	Minimum	Other	Total Amount			
				Amount	Local Match	Amount				
Other		2022	STBG-URBAN	\$1,801,828	\$206,227	\$0	\$2,008,055			
FY 21-26 Totals				\$1,801,828	\$206,227	\$0	\$2,008,055			
		E	stimated Project Cost (YOE\$)	\$1,801,828	\$206,227	\$0	\$2,008,055			

LEAD /	AGENCY	Metr	Metro							
PROJEC	CT NAME	TSMC	TSMO Administration (FFY 2022)							
Proje	ect IDs		Projec	t Description			Project Type			
ODOT KEY	22169		istration of the regional TSMO	•		•.	Transportation			
MTIP ID	71124	directic commit	on administration of grant alloca ttee.	ations and staff	ing of the Trans	sport	System Management			
RTP ID							Operations			
Ph	nase	Year	Fund Type	Federal	Minimum	Other	Total Amount			
				Amount	Local Match	Amount				
Other		2022	STBG-URBAN	\$188,707	\$21,598	\$0	\$210,305			
FY 21-26 Totals				\$188,707	\$21,598	\$0	\$210,305			
		E	Estimated Project Cost (YOE\$)	\$188,707	\$21,598	\$0	\$210,305			



LEAD	AGENCY	Metro								
PROJEC	CT NAME	TSMO	TSMO Administration (FFY 2023)							
Proje	ect IDs		Projec	t Description			Project Type			
ODOT KEY	22170		tration of the regional TSMO p				Transportation			
MTIP ID	71125	direction committ	administration of grant alloca	ations and staff	ing of the Trans	port	System Management			
RTP ID							Operations			
Pł	nase	Year	Fund Type	Federal Amount	Minimum Local Match	Other Amount	Total Amount			
Other		2023	STBG-URBAN	\$194,369	\$22,246	\$0	\$216,615			
FY 21-26 Totals				\$194,369	\$22,246	\$0	\$216,615			
		Es	timated Project Cost (YOE\$)	\$194,369	\$22,246	\$0	\$216,615			

LEAD	AGENCY	Metr	0							
PROJEC		TSMC	TSMO Administration (FFY 2024)							
Proje	ect IDs		Projec	t Description			Project Type			
ODOT KEY	ODOT KEY 22171 Administration of the regional TSMO program					rategy and	Transportation			
MTIP ID	71126	directio	n administration of grant allocate.	ations and staff	ing of the Trans	port	System Management			
RTP ID							Operations			
Pł	nase	Year	Fund Type	Federal Amount	Minimum Local Match	Other Amount	Total Amount			
Other		2024	STBG-URBAN	\$200,200	\$22,914	\$0	\$223,114			
FY 21-26 Totals				\$200,200	\$22,914	\$0	\$223,114			
		E	stimated Project Cost (YOE\$)	\$200,200	\$22,914	\$0	\$223,114			

LEAD AGENCY		Metr	0	Metro							
PROJEC	CT NAME	TSMO Program Sub-allocation Funds (FFY 2022)									
Proje	ect IDs		Projec	t Description			Project Type				
ODOT KEY	22166	Region	al Transportation System Mana	gement & Ope	rations (TSMO)	program.	Transportation				
MTIP ID	71115	-					System				
	/1115						Management				
RTP ID							Operations				
Pł	nase	Year	Fund Type	Federal	Minimum	Other	Total Amount				
				Amount	Local Match	Amount					
Other		2022	STBG-URBAN	\$1,667,158	\$190,814	\$0	\$1,857,972				
FY 21-26 Totals				\$1,667,158	\$190,814	\$0	\$1,857,972				
		E	Estimated Project Cost (YOE\$)	\$1,667,158	\$190,814	\$0	\$1,857,972				



LEAD AGENCY		Metro	Metro							
PROJEC	CT NAME	TSMO	TSMO Program Sub-allocation Funds (FFY 2023)							
Proje	ect IDs		Projec	t Description			Project Type			
ODOT KEY	22167	Regiona	al Transportation System Mana	gement & Ope	rations (TSMO)	program.	Transportation			
MTIP ID	71116						System			
	/1110						Management			
RTP ID							Operations			
Ph	nase	Year	Fund Type	Federal	Minimum	Other	Total Amount			
				Amount	Local Match	Amount				
Other		2023	STBG-URBAN	\$1,717,173	\$196,538	\$0	\$1,913,711			
FY 21-26 Totals				\$1,717,173	\$196,538	\$0	\$1,913,711			
		E	stimated Project Cost (YOE\$)	\$1,717,173	\$196,538	\$0	\$1,913,711			

LEAD	AGENCY	Metr	0							
PROJEC	PROJECT NAME		TSMO Program Sub-allocation Funds (FFY 2024)							
Proje	ect IDs		Projec	t Description			Project Type			
ODOT KEY	22168	Region	al Transportation System Mana	agement & Ope	rations program	۱.	Transportation			
MTIP ID	71117						System Management			
RTP ID							Operations			
Pł	nase	Year	Fund Type	Federal Amount	Minimum Local Match	Other Amount	Total Amount			
Other		2024	STBG-URBAN	\$1,768,688	\$202,434	\$0	\$1,971,122			
FY 21-26 Totals				\$1,768,688	\$202,434	\$0	\$1,971,122			
		E	Estimated Project Cost (YOE\$)	\$1,768,688	\$202,434	\$0	\$1,971,122			

LEAD AGENCY		Metr	0						
PROJEC	CT NAME	Willar	Willamette Greenway Trail: Columbia Blvd Bridge						
Proje	ect IDs		Projec	t Description			Project Type		
ODOT KEY	18832		uct a bicycle and pedestrian bri	-			Trail		
MTIP ID	70774		on of the Willamette Greenway termini in Chimney Park to the						
RTP ID		south C	olumbia Slough.						
Ph	nase	Year	Fund Type	Federal	Minimum	Other	Total Amount		
				Amount	Local Match	Amount			
Purchase rig	ght of way	2023	OTHER	\$0	\$0	\$20,000	\$20,000		
Constructio	n	2024	State STP (M240)	\$1,131,861	\$129,547	\$830,973	\$2,092,381		
			FY 21-26 Totals	\$1,131,861	\$129,547	\$850,973	\$2,112,381		
			Prior Years' Totals	\$448,650	\$51,350	\$0	\$500,000		
		E	stimated Project Cost (YOE\$)	\$1,580,511	\$180,897	\$850,973	\$2,612,381		



LEAD	AGENCY	Milw	aukie							
PROJEC	CT NAME	Washington/Monroe: SE Oak St - SE Linwood Ave								
Proje	ect IDs		Project Description							
ODOT KEY	22141	Constr	uct bicycle and pedestrian impi	ovements (segi	ments D and E)	on	Active			
MTIP ID	71087		gton and Monroe from SE Oak Id then to Home Ave and on Ho	Transportation						
RTP ID	10099	east to	Linwood Ave							
Pł	nase	Year	Fund Type	Federal	Minimum	Other	Total Amount			
				Amount	Local Match	Amount				
Preliminary	engineering	2022	STBG-URBAN	\$712,387	\$81,536	\$861,233	\$1,655,156			
Purchase rig	ght of way	2023	LOCAL	\$0	\$0	\$100,344	\$100,344			
Other		2023	LOCAL	\$0	\$0	\$100,000	\$100,000			
Constructio	n	2025	STBG-URBAN	\$3,148,401	\$360,349	\$0	\$3,508,750			
			FY 21-26 Totals	\$3,860,788	\$441,885	\$1,061,577	\$5,364,250			
		E	stimated Project Cost (YOE\$)	\$3,860,788	\$441,885	\$1,061,577	\$5,364,250			

LEAD	AGENCY	Mult	Multnomah County							
PROJEC	CT NAME	Hawt	Hawthorne Bridge Ramps							
Project IDs			Projec	t Description			Project Type			
ODOT KEY	21882		e the bridge driving surface and	nd west	Roadway and					
MTIP ID	71201	approa	ches to repair vehicle damage				bridge			
RTP ID	12092									
Pł	nase	Year	Fund Type	Federal Amount	Minimum Local Match	Other Amount	Total Amount			
Preliminary	engineering	2021	STBG - STATE	\$1,454,036	\$166,421	\$0	\$1,620,457			
Constructio	n	2022	STBG - STATE	\$7,118,759	\$814,774	\$0	\$7,933,533			
FY 21-26 Totals				\$8,572,795	\$981,195	\$0	\$9,553,990			
		E	Estimated Project Cost (YOE\$)	\$8,572,795	\$981,195	\$0	\$9,553,990			

LEAD	AGENCY	Mult	nomah County							
PROJEC	PROJECT NAME		Morrison St.: Morrison (Willamette River) Bridge (Portland)							
Proje	ect IDs		Projec	t Description			Project Type			
ODOT KEY 21884 Strengthen the Morrison and Belmo					e east side of th	ne Willamette	Roadway and			
MTIP ID	71202	River to	avoid posting bridge for less the	ien legal loads.			bridge			
RTP ID	12092									
Pł	nase	Year	Fund Type	Federal	Minimum	Other	Total Amount			
				Amount	Local Match	Amount				
Preliminary	engineering	2022	STBG - STATE	\$1,604,929	\$183,691	\$0	\$1,788,620			
Constructio	n	2024	STBG - STATE	\$6,477,527	\$741,382	\$0	\$7,218,909			
FY 21-26 Tot				\$8,082,456	\$925,073	\$0	\$9,007,529			
		E	Stimated Project Cost (YOE\$)	\$8,082,456	\$925,073	\$0	\$9,007,529			



LEAD AGENCY		Multr	Multnomah County						
PROJEC	T NAME	Sandy	Sandy Blvd: Gresham to 230th Ave						
Proje	ect IDs		Projec	t Description			Project Type		
ODOT KEY	ODOT KEY 22137 Complete project development activ			-		-	Active		
MTIP ID	71093		ruct Sandy Blvd to minor arteri e improvements to close an ea				Transportation		
RTP ID	10399	_	rtation network	. .	-				
Ph	ase	Year	Fund Type	Federal	Minimum	Other	Total Amount		
				Amount	Local Match	Amount			
Planning		2022	STBG-URBAN	\$1,275,985	\$146,042	\$0	\$1,422,027		
FY 21-26 Totals			FY 21-26 Totals	\$1,275,985	\$146,042	\$0	\$1,422,027		
		E	stimated Project Cost (YOE\$)	\$1,275,985	\$146,042	\$0	\$1,422,027		

LEAD	AGENCY	Mult	Multnomah County								
PROJE	CT NAME	SW 25	SW 257th Dr at Sturges Dr/Cherry Park Rd (Multnomah County)								
Proj	ect IDs		Projec	t Description			Project Type				
ODOT KEY					-		Roadway and				
MTIP ID	71177		Park Road to the intersection o / for vulnerable road users.	f SW 257th Driv	e to increase sa	afety and	bridge				
RTP ID	11684										
Pł	nase	Year	Fund Type	Federal	Minimum	Other	Total Amount				
				Amount	Local Match	Amount					
Preliminary	engineering	2022	HSIP (92.22)	\$3,763	\$317	\$0	\$4,080				
Constructio	n	2022	HSIP (92.22)	\$40,382	\$3,407	\$0	\$43,789				
FY 21-26 Totals			\$44,145	\$3,724	\$0	\$47,869					
		E	Estimated Project Cost (YOE\$) \$44,145 \$3,724 \$0				\$47,869				

LEAD .	AGENCY	ODOT	•							
PROJE	CT NAME	Centra	Central Systemic Signals and Illumination (ODOT)							
Proj	ect IDs		Projec	t Description			Project Type			
ODOT KEY	20335	Illumina	ation; intersection work; bike a	nd pedestrian i	mprovements;	ADA	Roadway and			
MTIP ID	70950		es; signal work; signs; warnings fety improvements at various			cation; and	bridge			
RTP ID										
Pł	nase	Year	Fund Type	Federal	Minimum	Other	Total Amount			
				Amount	Local Match	Amount				
Purchase rig	ght of way	2021	HSIP (92.22)	\$286,066	\$24,134	\$0	\$310,200			
Constructio	n	2021	HSIP (92.22)	\$2,607,807	\$220,004	\$0	\$2,827,811			
FY 21-26 Totals				\$2,893,873	\$244,138	\$0	\$3,138,011			
Prior Years' Totals				\$1,136,417	\$95,872	\$0	\$1,232,289			
		Es	stimated Project Cost (YOE\$)	\$4,030,290	\$340,010	\$0	\$4,370,300			



LEAD AGENCY		ODO.	Г						
PROJEC		City o	City of Gresham Safety Project						
Proje	ect IDs		Projec	t Description			Project Type		
ODOT KEY	20303		ction improvements; upgrade t	•		-	Roadway and		
MTIP ID	70943	median improve	s; traffic separators; striping; si ements.	gning; warnings	s; and other safe	ety	bridge		
RTP ID	12095								
Pł	nase	Year	Fund Type	Federal	Minimum	Other	Total Amount		
				Amount	Local Match	Amount			
Purchase rig	ght of way	2021	AC-HSIP (92.22%)	\$99 <i>,</i> 598	\$8,402	\$0	\$108,000		
Constructio	n	2021	HSIP (92.22)	\$997,083	\$84,117	\$0	\$1,081,200		
Constructio	n	2021	ACP0 (92.22%)	\$9,222	\$778	\$0	\$10,000		
FY 21-26 Totals				\$1,105,903	\$93,297	\$0	\$1,199,200		
			Prior Years' Totals	\$365,929	\$30,871	\$0	\$396,800		
		E	stimated Project Cost (YOE\$)	\$1,471,832	\$124,168	\$0	\$1,596,000		

LEAD	AGENCY	ODOT									
PROJE	PROJECT NAME		Columbia Bottomlands Mitigation/Conservation								
Proj	ect IDs		Projec	t Description			Project Type				
ODOT KEY 22075 Develop a long term mitigation/cons							Other				
MTIP ID	71150		ed that generates credits for a of Endangered Species Act (ES			y the greatest					
RTP ID											
Pl	nase	Year	Fund Type	Federal	Minimum	Other	Total Amount				
				Amount	Local Match	Amount					
Purchase rig	ght of way	2021	STATE-GEN	\$0	\$0	\$1,000,000	\$1,000,000				
Constructio	'n	2022	STATE-GEN	\$0	\$0	\$1,550,000	\$1,550,000				
FY 21-26 Totals				\$0	\$0	\$2,550,000	\$2,550,000				
			Prior Years' Totals	\$0	\$0	\$400,000	\$400,000				
		Est	Estimated Project Cost (YOE\$) \$0 \$0 \$2,950,000				\$2,950,000				

LEAD	AGENCY	ODO.	Г								
PROJEC	PROJECT NAME		Cornelius Pass Road Arterial Corridor Management								
Proje	ect IDs		Projec	t Description			Project Type				
ODOT KEY	21500	Implem	nent a variety of ITS treatments	to enhance saf	ety and mobili	y in rural and	Transportation				
MTIP ID	71078		an Washington County and Mu o OR8 TV Highway) (ATCMTD cl		y (Cornelius Pas	ss Road from	System Management				
RTP ID	11104			-			Operations				
Pł	nase	Year	Fund Type	Federal	Minimum	Other	Total Amount				
				Amount	Local Match	Amount					
Other		2021	Local (Wash Co)	\$0	\$0	\$800,700	\$800,700				
Constructio	n	2021	ATCMTD (100%)	\$1,160,000	\$0	\$295,200	\$1,455,200				
			FY 21-26 Totals	\$1,160,000	\$0	\$1,095,900	\$2,255,900				
			Prior Years' Totals	\$440,000	\$0	\$104,100	\$544,100				
	Estimated Project Cost (YOE\$)				\$0	\$1,200,000	\$2,800,000				



LEAD AGENCY		ODO.	ODOT						
PROJEC	CT NAME	East S	systemic Signals and Illumination	on (ODOT)					
Proje	ect IDs		Projec	t Description			Project Type		
ODOT KEY	20339	-	s at locations in east jurisdictio				Roadway and		
MTIP ID	70953		ation; intersection work; bike/p gs; striping; medians; utility relo		, 0		bridge		
RTP ID	12095	(ARTS		-					
Pł	nase	Year	Fund Type	Federal	Minimum	Other	Total Amount		
				Amount	Local Match	Amount			
Constructio	n	2021	AC-HSIP (92.22%)	\$2,388,567	\$201,508	\$0	\$2,590,075		
FY 21-26 Totals				\$2,388,567	\$201,508	\$0	\$2,590,075		
Prior Years' Tot				\$570,842	\$48,158	\$0	\$619,000		
Estimated Project Cost (YOE\$)				\$2,959,409	\$249,666	\$0	\$3,209,075		

LEAD AGENCY		ODOT								
PROJE	PROJECT NAME		I-205 Exit Ramps at SE Division St							
Proj	ect IDs		Projec	t Description			Project Type			
ODOT KEY	20480		ements on northbound and so		•		Roadway and			
MTIP ID	71006		Nork includes lane adjustment tion signing resurfacing and cu			•	bridge			
RTP ID										
Pł	nase	Year	Fund Type	Federal	Minimum	Other	Total Amount			
				Amount	Local Match	Amount				
Constructio	'n	2021	ACP0 (100%)	\$364,459	\$0	\$1,541	\$366,000			
Constructio	'n	2021	HSIP (100%)	\$2,292,117	\$0	\$0	\$2,292,117			
FY 21-26 Totals			\$2,656,576	\$0	\$1,541	\$2,658,117				
			Prior Years' Totals	\$1,056,142	\$0	\$13,705	\$1,069,847			
Estimated Project Cost (Y			stimated Project Cost (YOE\$)	\$3,712,718	\$0	\$15,246	\$3,727,964			

LEAD A	AGENCY	OD0	Т						
PROJEC		I-5 Br	I-5 Bridges: Multnomah Blvd Capital Hwy Ramp Barbur Blvd						
Proje	ect IDs		Projec	t Description			Project Type		
ODOT KEY	20465		Itnomah Blvd and Capital High						
MTIP ID	70998	-	driving surface replace or repain urrent safety standards. On Bar			-			
RTP ID		parts.	·	-					
Ph	nase	Year	Fund Type	Federal	Minimum	Other	Total Amount		
				Amount	Local Match	Amount			
Construction	n	2021	STBG - STATE	\$4,628,131	\$529,710	\$0	\$5,157,841		
FY 21-26 Totals \$4,628,131						\$0	\$5,157,841		
			Prior Years' Totals	\$308,420	\$35,300	\$0	\$343,720		
		E	stimated Project Cost (YOE\$)	\$4,936,551	\$565,010	\$0	\$5,501,561		



LEAD /	AGENCY	ODOT	ODOT						
PROJEC		I-5 Over	26th Avenue Bridge						
Proje	ect IDs		Projec	ct Description			Project Type		
ODOT KEY	20486		he bridge to ensure connect		-	• ·	Roadway and		
MTIP ID	70977		evaluate the functions of th project value.	ie project with t	ne objective of	ennancing	bridge		
RTP ID		·	,						
Ph	nase	Year	Fund Type	Federal	Minimum	Other	Total Amount		
				Amount	Local Match	Amount			
Purchase rig	ght of way	2021	NHPP (92.22%)	\$230,550	\$19,450	\$0	\$250,000		
Constructio	n	2021	NHPP (92.22%)	\$26,793,259	\$2,260,373	\$0	\$29,053,632		
			FY 21-26 Totals	\$27,023,809	\$2,279,823	\$0	\$29,303,632		
			Prior Years' Totals	\$4,654,684	\$392,685	\$0	\$5,047,369		
		Esti	imated Project Cost (YOE\$)	\$31,678,493	\$2,672,508	\$0	\$34,351,001		

LEAD	AGENCY	ODO.	Г					
PROJEC	CT NAME	I-5 Over NE Hassalo St and NE Holiday St (BR#08583)						
Proje	ect IDs		Projec	t Description			Project Type	
ODOT KEY	21219		over NE Hassalo St and SE Holla		· ·		Roadway and	
MTIP ID	71043	structu	ral overlay (HB2017 Awarded P	roject \$5,000,00	JU Original Awa	ird)	bridge	
RTP ID								
Pł	nase	Year	Fund Type	Federal Amount	Minimum Local Match	Other Amount	Total Amount	
Preliminary	engineering	2021	AC-HB2017 (92.22%)	\$922,200	\$77,800	\$0	\$1,000,000	
Constructio	n	2022	AC-HB2017 (92.22%)	\$3,688,800	\$311,200	\$0	\$4,000,000	
FY 21-26 Totals			\$4,611,000	\$389,000	\$0	\$5,000,000		
Estimated Project Cost (YOE\$)				\$4,611,000	\$389,000	\$0	\$5,000,000	

LEAD A	AGENCY	ODO.	Т						
PROJEC	CT NAME	I-5: E	I-5: E Burnside St - Marquam Bridge						
Proje	ect IDs		Projec	t Description			Project Type		
ODOT KEY	21799		o determine the construction n		ture pavement	resurfacing	Roadway and		
MTIP ID	71199	project	to eliminate ruts and prevent f	uture failures.			bridge		
RTP ID	12094								
Ph	lase	Year	Fund Type	Federal	Minimum	Other	Total Amount		
				Amount	Local Match	Amount			
Planning		2021	NHPP (92.22%)	\$645,540	\$54,460	\$0	\$700,000		
			FY 21-26 Totals	\$645,540	\$54 <i>,</i> 460	\$0	\$700,000		
		E	Estimated Project Cost (YOE\$)	\$645,540	\$54,460	\$0	\$700,000		



LEAD /	AGENCY	ODOT	-				
PROJEC	CT NAME	I-5: I-2	05 Interchange - Boone (Willa	amette River) B	ridge		
Proje	ect IDs		Projec	t Description			Project Type
ODOT KEY	20411		e and replace asphalt surface t	-	Roadway and		
MTIP ID	70968		. This includes the driving surf to gain acceptable rail height a		• .•	rail on two	bridge
RTP ID	12094						
Ph	lase	Year	Fund Type	Federal	Minimum	Other	Total Amount
				Amount	Local Match	Amount	
Constructio	n	2021	AC-NHPP (92.22%)	\$3,799,856	\$320,569	\$0	\$4,120,425
Constructio	n	2021	NHPP (92.22%)	\$7,626,850	\$643,428	\$0	\$8,270,278
			FY 21-26 Totals	\$11,426,706	\$963,997	\$0	\$12,390,703
			Prior Years' Totals	\$899,677	\$75,900	\$0	\$975,577
		Es	stimated Project Cost (YOE\$)	\$12,326,383	\$1,039,897	\$0	\$13,366,280

LEAD AGENCY		ODO.	ODOT							
PROJEC	CT NAME	I-5: Interstate Bridge NB Electrical Components (Portland)								
Proje	ect IDs		Projec	t Description			Project Type			
ODOT KEY	TBD6		e the electrical components to	make the syster	n permanent ra	ather than a	Roadway and			
MTIP ID	71235	tempor	ary fix. (Bridge ID: 01377A)				bridge			
RTP ID	12092									
Pł	nase	Year	Fund Type	Federal	Minimum	Other	Total Amount			
				Amount	Local Match	Amount				
Preliminary	engineering	2021	LOCAL	\$0	\$0	\$20,000	\$20,000			
Preliminary	engineering	2021	HB2017	\$0	\$0	\$20,000	\$20,000			
Constructio	n	2021	HB2017	\$0	\$0	\$230,000	\$230,000			
Constructio	n	2021	LOCAL	\$0	\$0	\$230,000	\$230,000			
			FY 21-26 Totals	\$0	\$0	\$500,000	\$500,000			
	Estimated Project Cost (YOE\$)				\$0	\$500,000	\$500,000			

LEAD /	AGENCY	ODO.	Г				
PROJEC	CT NAME	I-53: In	terstate Bridges Bearing Repla	cement (Portla	nd)		
Proje	ect IDs		Projec	t Description			Project Type
ODOT KEY	TBD4		e the bearings to allow the brid	ge to function a	as it was design	ed (Bridge ID:	Roadway and
MTIP ID	71233	-01377A	& 07333)				bridge
RTP ID	12092						
Ph	nase	Year	Fund Type	Federal	Minimum	Other	Total Amount
				Amount	Local Match	Amount	
Preliminary	engineering	2021	LOCAL	\$0	\$0	\$15,000	\$15,000
Preliminary	engineering	2021	HB2017	\$0	\$0	\$15,000	\$15,000
Constructio	n	2022	LOCAL	\$0	\$0	\$260,000	\$260,000
Construction 2022 HB2017					\$0	\$260,000	\$260,000
FY 21-26 Totals				\$0	\$0	\$550,000	\$550,000
	Estimated Project Cost (YOE\$)				\$0	\$550,000	\$550,000



LEAD	AGENCY	ODO.	Т						
PROJEC	CT NAME	I-5: Interstate Bridges Control Equipment (Portland)							
Proje	ect IDs		Projec	t Description			Project Type		
ODOT KEY	TBD5		e the control system equipmen		e bridges in ord	er to ensure	Roadway and		
MTIP ID	71234	consiste	ent operation (Bridge ID: 01377	A & U/333)			bridge		
RTP ID	12092								
Ph	nase	Year	Fund Type	Federal	Minimum	Other	Total Amount		
				Amount	Local Match	Amount			
Preliminary	engineering	2021	HB2017	\$0	\$0	\$40,000	\$40,000		
Preliminary	engineering	2021	LOCAL	\$0	\$0	\$40,000	\$40,000		
Constructio	n	2022	HB2017	\$0	\$0	\$460,000	\$460,000		
Constructio	n	2022	LOCAL	\$0	\$0	\$460,000	\$460,000		
			FY 21-26 Totals	\$0	\$0	\$1,000,000	\$1,000,000		
		E	stimated Project Cost (YOE\$)	\$0	\$0	\$1,000,000	\$1,000,000		

LEAD AGENCY ODOT								
PROJE	PROJECT NAME I-5: Marquam Bridge - Capitol Highway (2)							
Proj	ect IDs		Projec	t Description			Project Type	
ODOT KEY	21602	Install	Variable Advisory Speed (VAS) a	and truck warni	ng signs to imp	rove safety by	Transportation	
MTIP ID	71156	informi	ng drivers of expected downstr	eam conditions	i.		System Management	
RTP ID	11104						Operations	
Pł	nase	Year	Fund Type	Federal Amount	Minimum Local Match	Other Amount	Total Amount	
Preliminary	engineering	2021	NHPP (92.22%)	\$845,192	\$71,303	\$0	\$916,495	
Purchase rig	ght of way	2022	NHPP (92.22%)	\$18,544	\$1,564	\$0	\$20,108	
Other		2023	NHPP (92.22%)	\$61,810	\$5,215	\$0	\$67,025	
Constructio	n	2023	NHPP (92.22%)	\$6,361,843	\$536,707	\$0	\$6,898,550	
			FY 21-26 Totals	\$7,287,389	\$614,789	\$0	\$7,902,178	
	Estimated Project Cost (YOE\$) \$7,287,389 \$614,789 \$0							



LEAD	LEAD AGENCY ODOT						
PROJEC	PROJECT NAME I-84: Fairview - Marine Drive						
Proje	ect IDs		Projec	t Description			Project Type
ODOT KEY	20298	Repave	a section of I-84 between Fair	view and Marin	e Dr to repair r	utting	Roadway and
MTIP ID	70939	damage 238th A	and keep roadway safe. Instal ve	l a full signal up	grade (includin	g ADA) at NE	bridge
RTP ID							
Pł	nase	Year	Fund Type	Federal	Minimum	Other	Total Amount
				Amount	Local Match	Amount	
Purchase rig	ght of way	2021	STBG - STATE	\$2,366	\$271	\$0	\$2,637
Constructio	n	2022	NHPP (92.22%)	\$4,289,147	\$361,847	\$0	\$4,650,994
Constructio	n	2022	STBG - STATE	\$260,222	\$29,784	\$0	\$290,006
		<u> </u>	FY 21-26 Totals	\$4,551,735	\$391,902	\$0	\$4,943,637
Prior Years' Totals \$481,324 \$40,606						\$0	\$521,930
Estimated Project Cost (YOE\$) \$5,033,059 \$432,508 \$						\$0	\$5,465,567

LEAD A	AGENCY	OD0	Т				
PROJEC		I-84: I	-205 - NE 181st Avenue				
Proje	ect IDs		Projec	t Description			Project Type
ODOT KEY	20410		<pre>1 remove/replace asphalt surface</pre>	•	•		
MTIP ID	70967	driving Project	surface of four bridges (#07088)	3A #07044A #07	'043A & #13514	F) (HB2017	
RTP ID							
Ph	nase	Year	Fund Type	Federal	Minimum	Other	Total Amount
				Amount	Local Match	Amount	
Construction	n	2022	NHPP (92.22%)	\$7,657,518	\$646,015	\$0	\$8,303,533
FY 21-26				\$7,657,518	\$646,015	\$0	\$8,303,533
			Prior Years' Totals	\$479,083	\$40,417	\$0	\$519,500
		E	Estimated Project Cost (YOE\$)	\$8,136,601	\$686,432	\$0	\$8,823,033

LEAD	AGENCY	ODO.	Т						
PROJEC	CT NAME	I-84: I	I-84: NE Martin Luther King Jr Blvd - I-205						
Proje	ect IDs		Projec	t Description			Project Type		
ODOT KEY	21800	Design	for a future pavement resurfac	urface wear.	Roadway and				
MTIP ID	71200						bridge		
RTP ID									
Ph	nase	Year	Fund Type	Federal	Minimum	Other	Total Amount		
				Amount	Local Match	Amount			
Preliminary	engineering	2021	NHPP (92.22%)	\$922,200	\$77,800	\$0	\$1,000,000		
FY 21-26 Totals				\$922,200	\$77,800	\$0	\$1,000,000		
		E	stimated Project Cost (YOE\$)	\$922,200	\$77,800	\$0	\$1,000,000		



LEAD AGENCY		ODOT						
PROJECT NAME		NE Airport Way Arterial Corridor Management						
Project IDs			Project Type					
ODOT KEY	21496	ATCMT	ATCMTD child project to deploy ITS infrastructure along Airport Way from 82nd Transportat					
MTIP ID	71076		Ave to Riverside Parkway. Install message signs update signal collectors CCTVSystemcameras fiber communication etc.ManagementOperations					
RTP ID								
Phase		Year	Fund Type	Federal	Minimum	Other	Total Amount	
				Amount	Local Match	Amount		
Other		2021	ATCMTD (100%)	\$50,000	\$0	\$0	\$50,000	
Construction		2021	ATCMTD (100%)	\$1,040,000	\$0	\$0	\$1,040,000	
			FY 21-26 Totals	\$1,090,000	\$0	\$0	\$1,090,000	
Prior Years' Totals				\$110,000	\$0	\$0	\$110,000	
		E	stimated Project Cost (YOE\$)	\$1,200,000	\$0	\$0	\$1,200,000	

LEAD AGENCY		ODOT							
PROJECT NAME		OR120: Columbia Slough Bridge							
Project IDs			Project Type						
ODOT KEY	21709	Study t	Study to determine the alignment and construction method for a future bridge Roadway and						
MTIP ID	71195		replacement of the existing timber structure that is obsolete costly to continuously bridge repair and can no longer support heavier loads.						
RTP ID	12092] '							
Phase		Year	Fund Type	Federal Amount	Minimum Local Match	Other Amount	Total Amount		
Planning		2021	STBG - STATE	\$448,650	\$51,350	\$0	\$500,000		
			FY 21-26 Totals	\$448,650	\$51,350	\$0	\$500,000		
Estimated Project Cost (YOE\$)			\$448,650	\$51,350	\$0	\$500,000			

LEAD AGENCY		ODOT							
PROJECT NAME		OR212/224 Arterial Corridor Management							
Project IDs			Project Type						
ODOT KEY	21495		The project will implement a variety of treatments to improve safety mobility and The second se						
MTIP ID	71075		reliability along the congested industrial OR212/224 corridor in Clackamas County System (ATCMTD child) Management Operations						
RTP ID	11104								
Phase		Year	Fund Type	Federal	Minimum	Other	Total Amount		
				Amount	Local Match	Amount			
Other		2021	ATCMTD (100%)	\$75,000	\$0	\$0	\$75,000		
Construction		2021	ATCMTD (100%)	\$2,425,000	\$0	\$0	\$2,425,000		
FY 21-26 Totals \$2,500,000					\$0	\$0	\$2,500,000		
Prior Years' Totals \$300,000 \$0 \$0						\$300,000			
Estimated Project Cost (YOE\$) \$2,800,000 \$0 \$0						\$2,800,000			



LEAD AGENCY		ODO.	Т						
PROJEC	CT NAME	OR21	OR213 (82nd Ave): SE Foster Rd - SE Thompson Rd						
Proje	ect IDs		Projec	ct Description			Project Type		
ODOT KEY	21177		213 (82nd Ave) from SE Foster				Roadway and		
MTIP ID	71035		e ADA ramps address drainage ssings (HB2017 \$9,200,000 ori	-	ace projection a	and enhance	bridge		
RTP ID	12092			5 /					
Pł	nase	Year	Fund Type	Federal	Minimum	Other	Total Amount		
				Amount	Local Match	Amount			
Constructio	n	2022	HSIP (92.22)	\$2,914,111	\$245,845	\$0	\$3,159,956		
Constructio	n	2022	ACP0 - Advance CN	\$7,096,827	\$812,264	\$0	\$7,909,091		
Constructio	n	2022	STBG - STATE	\$1,731,123	\$198,135	\$0	\$1,929,258		
FY 21-26 Totals			\$11,742,061	\$1,256,244	\$0	\$12,998,305			
	Prior Years' Totals				\$883,159	\$0	\$8,599,406		
Estimated Project Cost (YOE\$)				\$19,458,308	\$2,139,403	\$0	\$21,597,711		

LEAD	AGENCY	ODO	Т						
PROJEC		OR213 at NE Glisan St and NE Davis St							
Proje	ect IDs		Projec	t Description			Project Type		
ODOT KEY	21607		de the signal at the Glisan St int	ersection and n	nodify the Davis	s St	Roadway and		
MTIP ID	71161	Interse	ction to increase safety.				bridge		
RTP ID	11844								
Pł	nase	Year	Fund Type	Federal	Minimum	Other	Total Amount		
				Amount	Local Match	Amount			
Preliminary	engineering	2021	NHPP (Z001)	\$703,899	\$80,564	\$0	\$784,463		
Purchase rig	ght of way	2022	NHPP (Z001)	\$444,410	\$50 <i>,</i> 865	\$0	\$495,275		
Other		2023	NHPP (Z001)	\$130,919	\$14,984	\$0	\$145,903		
Constructio	n	2023	NHPP (Z001)	\$3,060,959	\$350,340	\$0	\$3,411,299		
FY 21-26 Totals				\$4,340,187	\$496,753	\$0	\$4,836,940		
		E	Estimated Project Cost (YOE\$)	\$4,340,187	\$496,753	\$0	\$4,836,940		



LEAD	AGENCY	ODO.	Г							
PROJEC	CT NAME	OR21	OR213: I-205 - OR211							
Proje	ect IDs		Projec	t Description			Project Type			
ODOT KEY	21638		ements including signals reflec				Roadway and			
MTIP ID	71191		g signs flashing lights radar dete section of highway.	ection units and	stop bars to in	crease safety	bridge			
RTP ID	12095									
Pł	nase	Year	Fund Type	Federal	Minimum	Other	Total Amount			
				Amount	Local Match	Amount				
Preliminary	engineering	2021	HSIP (92.22)	\$59,261	\$4,999	\$0	\$64,260			
Purchase rig	ght of way	2022	HSIP (92.22)	\$44,501	\$3,754	\$0	\$48,255			
Other		2022	HSIP (92.22)	\$13,916	\$1,174	\$0	\$15,090			
Constructio	n	2022	HSIP (92.22)	\$377,311	\$31,831	\$0	\$409,142			
		· ·	FY 21-26 Totals	\$494,989	\$41,758	\$0	\$536,747			
		E	stimated Project Cost (YOE\$)	\$494,989	\$41,758	\$0	\$536,747			

LEAD	AGENCY	ODO	ODOT						
PROJEC		OR217 Southbound: OR10 to OR99W							
Proje	ect IDs		Proje	ct Description			Project Type		
ODOT KEY	18841		217: OR10 to OR99W construct	•		•	Roadway and		
MTIP ID	70782	•	ng a NB & SB 3rd through lane ng. (Combines Key 21179 2047:	•			bridge		
RTP ID	11986	million	award)						
Pł	nase	Year	Fund Type	Federal Amount	Minimum Local Match	Other Amount	Total Amount		
Constructio	n	2021	STBG - STATE	\$2,691,900	\$308,100	\$0	\$3,000,000		
Constructio	n	2021	BIKEWAYS	\$0	\$0	\$1,968,019	\$1,968,019		
Constructio	n	2021	AC-HB2017 (89.73%)	\$95,875,023	\$10,973,325	\$2,000,000	\$108,848,348		
FY 21-26 Totals \$98,50					\$11,281,425	\$3,968,019	\$113,816,367		
Prior Years' Totals \$19,0					\$1,937,663	\$3,846,158	\$24,847,176		
Estimated Project Cost (YOE\$) \$117,630,278 \$13,219,088 \$7,814,177						\$7,814,177	\$138,663,543		



LEAD AGENCY		ODO.	Т							
PROJEC	CT NAME	OR22	OR224 at SE Monroe St							
Proje	ect IDs		Projec	t Description			Project Type			
ODOT KEY	21606	-	nal upgrade to replace the sign	ction	Roadway and					
MTIP ID	71160	modific	ations to increase safety for pe	destrians and c	yclists.		bridge			
RTP ID	12095									
Pł	nase	Year	Fund Type	Federal	Minimum	Other	Total Amount			
				Amount	Local Match	Amount				
Preliminary	engineering	2021	AC-HSIP (92.22%)	\$553,161	\$46,667	\$0	\$599,828			
Preliminary	engineering	2021	NHPP (Z001)	\$298,728	\$34,191	\$0	\$332,919			
Purchase rig	ght of way	2022	AC-HSIP (92.22%)	\$13,081	\$1,104	\$0	\$14,185			
Other		2023	AC-HSIP (92.22%)	\$19,976	\$1,685	\$0	\$21,661			
Other		2023	NHPP (Z001)	\$17,660	\$2,021	\$0	\$19,681			
Constructio	n	2024	NHPP (Z001)	\$1,910,059	\$218,615	\$0	\$2,128,674			
Construction		2024	AC-HSIP (92.22%)	\$2,251,062	\$189,907	\$0	\$2,440,969			
FY 21-26 Totals		\$5,063,727	\$494,190	\$0	\$5,557,917					
		E	stimated Project Cost (YOE\$)	\$5,063,727	\$494,190	\$0	\$5,557,917			

LEAD /	AGENCY	ODO.	Т					
PROJEC	CT NAME	OR224: SE 17th Ave - OR213						
Proje	ect IDs		Projec	t Description			Project Type	
ODOT KEY 21598 Design for a future pavement resurfaci					epair cracking r	utting and	Roadway and	
MTIP ID	71153	wear to	keep this section safe for trave		bridge			
RTP ID	12094							
Ph	nase	Year	Fund Type	Federal	Minimum	Other	Total Amount	
				Amount	Local Match	Amount		
Preliminary	engineering	2021	NHPP (Z001)	\$2,348,893	\$268,841	\$0	\$2,617,734	
FY 21-26 Totals			\$2,348,893	\$268,841	\$0	\$2,617,734		
		E	stimated Project Cost (YOE\$)	\$2,348,893	\$268,841	\$0	\$2,617,734	



LEAD AGENCY		ODO.	Т							
PROJEC	CT NAME	OR22	OR224: SE 17th Ave - Rainbow Campground							
Proje	ect IDs		Projec	t Description			Project Type			
ODOT KEY	21612	-	vements including signs stop ba	orized back	Roadway and					
MTIP ID	71166	plates a	and lighting to increase safety o	n this section o	f highway.		bridge			
RTP ID	12095									
Pł	nase	Year	Fund Type	Federal	Minimum	Other	Total Amount			
				Amount	Local Match	Amount				
Preliminary	engineering	2022	HSIP (92.22)	\$303,067	\$25,568	\$0	\$328,635			
Purchase rig	ght of way	2023	HSIP (92.22)	\$12,341	\$1,041	\$0	\$13,382			
Other		2023	HSIP (92.22)	\$38,484	\$3,247	\$0	\$41,731			
Constructio	n	2024	HSIP (92.22)	\$1,366,197	\$115,257	\$0	\$1,481,454			
FY 21-26 Totals				\$1,720,089	\$145,113	\$0	\$1,865,202			
		E	Estimated Project Cost (YOE\$)	\$1,720,089	\$145,113	\$0	\$1,865,202			

LEAD	AGENCY	ODO.	Г				
PROJEC	CT NAME	OR8 a	t 174th Ave Armco Ave Main S	St and A&B Rov	v		
Proje	ect IDs		Projec	Project Type			
ODOT KEY	21608		nal rebuild and sidewalk install		Roadway and		
MTIP ID	71162	flashing	; lights at the other intersectior	bridge			
RTP ID	12095						
Phase Year			Fund Type	Federal Amount	Minimum Local Match	Other Amount	Total Amount
Preliminary	engineering	2021	AC-HSIP (92.22%)	\$293,635	\$24,772	\$0	\$318,407
Preliminary	engineering	2021	NHPP (Z001)	\$452,448	\$51,785	\$0	\$504,233
Purchase rig	ght of way	2022	NHPP (Z001)	\$161,621	\$18,498	\$0	\$180,119
Purchase rig	ght of way	2022	AC-HSIP (92.22%)	\$117,735	\$9,933	\$0	\$127,668
Other		2022	NHPP (Z001)	\$59,455	\$6,805	\$0	\$66,260
Other		2022	AC-HSIP (92.22%)	\$13,081	\$1,104	\$0	\$14,185
Constructio	n	2023	NHPP (Z001)	\$2,267,849	\$259,565	\$0	\$2,527,414
Construction 2023 AC-HSIP (92.22%		AC-HSIP (92.22%)	\$1,338,111	\$112,888	\$0	\$1,450,999	
	FY 21-26 Totals		\$4,703,935	\$485,350	\$0	\$5,189,285	
	Estimated Project Cost (YOE\$				\$485,350	\$0	\$5,189,285



LEAD	AGENCY	ODO.	ODOT						
PROJEC	CT NAME	OR8 a	OR8 at River Rd						
Proje	ect IDs		Projec	t Description			Project Type		
ODOT KEY	20451		B at River Rd from MP 11.17 to		0	10	Roadway and		
MTIP ID	70996		ation and ADA improvements at Hillsboro.	t the intersection	onof OR8 and Ri	ver Rd in the	bridge		
RTP ID									
Pł	nase	Year	Fund Type	Federal	Minimum	Other	Total Amount		
				Amount	Local Match	Amount			
Purchase rig	ght of way	2021	NHPP (Z001)	\$82,146	\$9,402	\$0	\$91,548		
Other		2021	Rail Safety (LS40/50)	\$270,000	\$0	\$30,000	\$300,000		
Constructio	n	2021	NHPP (Z001)	\$988,974	\$113,192	\$0	\$1,102,166		
			FY 21-26 Totals	\$1,341,120	\$122,594	\$30,000	\$1,493,714		
			Prior Years' Totals	\$1,037,216	\$118,533	\$0	\$1,155,749		
		E	stimated Project Cost (YOE\$)	\$2,378,336	\$241,127	\$30,000	\$2,649,463		

LEAD AGENCY		OD0	Г			ODOT						
PROJEC		OR8 C	OR8 Corridor Safety and Access to Transit II									
Proje	ect IDs		Projec	t Description			Project Type					
ODOT KEY	20328	Improv	e safety and access to transit for	or pedestrians a	nd cyclists alor	ng OR-8. Work	Active					
MTIP ID	70945		s: bike lane from SW 182nd Ave ed walkway and bike lane acro		•	rossings and	Transportation					
RTP ID		•	,		U							
Pł	nase	Year	Fund Type	Federal	Minimum	Other	Total Amount					
				Amount	Local Match	Amount						
Purchase rig	ght of way	2021	NHPP (Z001)	\$89,730	\$10,270	\$0	\$100,000					
Constructio	n	2022	NHPP (Z001)	\$2,097,964	\$240,121	\$0	\$2,338,085					
FY 21-26 Totals				\$2,187,694	\$250,391	\$0	\$2,438,085					
Prior Years' Totals				\$1,170,812	\$134,005	\$0	\$1,304,817					
Estimated Project Cost (YOE\$)				\$3,358,506	\$384,396	\$0	\$3,742,902					

LEAD	AGENCY	ODO.	Т							
PROJEC		OR8 C	OR8 Curb Ramps (Cornelius and Forest Grove)							
Proje	ect IDs		Projec	t Description			Project Type			
ODOT KEY22116 Pilot project to construct curb ramps to meet compliance with the second seco					to meet compliance with the Americans with					
MTIP ID	71220	Disabili	ties Act (ADA) standards. (PGB)				bridge			
RTP ID	12095	_								
Pł	nase	Year	Fund Type	Federal	Minimum	Other	Total Amount			
				Amount	Local Match	Amount				
Purchase rig	ght of way	2021	AC-STBGS	\$459,418	\$52,582	\$0	\$512,000			
Other		2021	AC-STBGS	\$57,427	\$6,573	\$0	\$64,000			
FY 21-26 Totals			\$516,845	\$59,155	\$0	\$576,000				
Prior Years' Totals			Prior Years' Totals	\$1,776,798	\$203,362	\$0	\$1,980,160			
Estimated Project Cost (YOE\$)				\$2,293,643	\$262,517	\$0	\$2,556,160			



LEAD AGENCY		ODO.	ODOT							
PROJEC		OR8:	OR8: SE Brookwood Ave - OR217							
Proje	ect IDs		Projec	t Description			Project Type			
ODOT KEY 21617 Install fiber optic cable where gaps exist in order to oper					perate traffic co	ontrol and	Roadway and			
MTIP ID	71171	monito	ring systems and rapidly respor	nd to incidents.			bridge			
RTP ID	12013	-								
Pł	nase	Year	Fund Type	Federal	Minimum	Other	Total Amount			
				Amount	Local Match	Amount				
Preliminary	engineering	2021	NHPP (Z001)	\$403,930	\$46,232	\$0	\$450,162			
Purchase rig	ght of way	2022	NHPP (Z001)	\$28,199	\$3,228	\$0	\$31,427			
Constructio	n	2023	NHPP (Z001)	\$3,091,714	\$353,861	\$0	\$3,445,575			
FY 21-26 Totals				\$3,523,843	\$403,321	\$0	\$3,927,164			
		E	stimated Project Cost (YOE\$)	\$3,523,843	\$403,321	\$0	\$3,927,164			

LEAD AGENCY		OD0	Γ							
PROJECT NAME		OR8: 5	OR8: SW Hocken Ave - SW Short St							
Proje	ect IDs		Projec	t Description			Project Type			
ODOT KEY	18758	Design	and construct streetscape safe	ty and operatio	nal improveme	ents	Roadway and			
MTIP ID	70757						bridge			
RTP ID	12043									
Pł	nase	Year	Fund Type	Federal	Minimum	Other	Total Amount			
				Amount	Local Match	Amount				
Constructio	n	2021	STBG - STATE	\$1,615,497	\$184,901	\$0	\$1,800,398			
Constructio	n	2021	OTHER - LOCAL	\$0	\$0	\$3,900,000	\$3,900,000			
Constructio	n	2021	STP - Urban	\$1,974,955	\$226,042	\$0	\$2,200,997			
FY 21-26 Totals				\$3,590,452	\$410,943	\$3,900,000	\$7,901,395			
			Prior Years' Totals	\$2,934,171	\$335,828	\$0	\$3,269,999			
	Estimated Project Cost (YOE\$)				\$746,771	\$3,900,000	\$11,171,394			

LEAD A	AGENCY	ODOT	•				
PROJEC		OR8: 5	W Short Ave - SW 110th Ave	(Beaverton)			
Project IDs			Projec	t Description			Project Type
ODOT KEY	18794	Safety u	upgrades to install larger signal	heads reflectiv	e backboards p	edestrian	Roadway and
MTIP ID	70766	countdo	wn signals and left turn phasir	ng where feasib	le		bridge
RTP ID							
Ph	nase	Year	Fund Type	Federal	Minimum	Other	Total Amount
				Amount	Local Match	Amount	
Construction	n	2021	ACP0 (100%)	\$2,163,084	\$0	\$50,323	\$2,213,407
FY 21-26 Totals				\$2,163,084	\$0	\$50,323	\$2,213,407
			Prior Years' Totals	\$816,500	\$0	\$0	\$816,500
		Es	stimated Project Cost (YOE\$)	\$2,979,584	\$0	\$50,323	\$3,029,907



LEAD AGENCY		OD0	ODOT						
PROJEC	CT NAME	OR99	OR99E Over UPRR at Baldwin Street Bridge						
Proje	ect IDs		Projec	t Description			Project Type		
ODOT KEY	20487	Addres	ss safety issues. Perform bridge	rail retrofit and	add protective	e screening.	Roadway and		
MTIP ID	70978						bridge		
RTP ID	12095								
Ph	nase	Year	Fund Type	Federal	Minimum	Other	Total Amount		
				Amount	Local Match	Amount			
Constructio	n	2021	ACP0 - Advance CN	\$3,663,863	\$419,346	\$0	\$4,083,209		
FY 21-26 Totals				\$3,663,863	\$419,346	\$0	\$4,083,209		
			Prior Years' Totals	\$1,193,708	\$136,625	\$0	\$1,330,333		
		E	Estimated Project Cost (YOE\$)	\$4,857,571	\$555,971	\$0	\$5,413,542		

LEAD	AGENCY	ODO.	Т							
PROJEC	CT NAME	OR99	OR99E: Clackamas River(McLoughlin) Bridge							
Proje	ect IDs		Project	t Description			Project Type			
ODOT KEY	20472	-	for a future project to repaint t	he bridge. The	paint is require	d to protect	Roadway and			
MTIP ID	71000 this steel structure from corrosion.						bridge			
RTP ID		-								
Pł	nase	Year	Fund Type	Federal Amount	Minimum Local Match	Other Amount	Total Amount			
Preliminary	engineering	2021	NHPP (Z001)	\$224,325	\$25,675	\$0	\$250,000			
FY 2			FY 21-26 Totals	\$224,325	\$25,675	\$0	\$250,000			
			stimated Project Cost (YOE\$)	\$224,325	\$25,675	\$0	\$250,000			

LEAD A	AGENCY	ODOT	Г						
PROJEC	CT NAME	OR99	OR99W (Barbur Blvd) at SW Capitol Hwy						
Proje	ect IDs		Projec	t Description			Project Type		
ODOT KEY	20438		t NB left turns from OR99W on			-	Roadway and		
MTIP ID	70991		dle; Install EB right turn lane ar gaps and striping; Add/improv	-	•		bridge		
RTP ID				0 0 /					
Ph	lase	Year	Fund Type	Federal	Minimum	Other	Total Amount		
				Amount	Local Match	Amount			
Construction	n	2021	HSIP (100%)	\$2,116,600	\$0	\$0	\$2,116,600		
			FY 21-26 Totals	\$2,116,600	\$0	\$0	\$2,116,600		
			Prior Years' Totals	\$859,100	\$0	\$0	\$859,100		
		E	stimated Project Cost (YOE\$)	\$2,975,700	\$0	\$0	\$2,975,700		



LEAD AGENCY		OD0	Г							
PROJEC	CT NAME	OR99	OR99W : Rock Creek Bridge							
Proje	ect IDs		Projec	t Description			Project Type			
ODOT KEY	21712	Install I	new bridge rail to meet current		Roadway and					
MTIP ID	71197						bridge			
RTP ID	12092									
Ph	nase	Year	Fund Type	Federal	Minimum	Other	Total Amount			
				Amount	Local Match	Amount				
Preliminary	engineering	2021	NHPP (Z001)	\$66,471	\$7,608	\$0	\$74,079			
Constructio	n	2021	NHPP (Z001)	\$618,334	\$70,771	\$0	\$689,105			
FY 21-26 Totals			\$684,805	\$78,379	\$0	\$763,184				
		E	stimated Project Cost (YOE\$)	\$684,805	\$78,379	\$0	\$763,184			

LEAD /	AGENCY	ODO.	Т							
PROJEC		OR99	OR99W: I-5 - McDonald St							
Proje	ect IDs		Projec	t Description			Project Type			
ODOT KEY	20435		e roadway; upgrade ADA ramps				Roadway and			
MTIP ID	70988	manage Johnsoi	ement; and address drainage as n/Main.	s needed. Incluc	les full signal up	ograde at	bridge			
RTP ID										
Ph	nase	Year	Fund Type	Federal Amount	Minimum Local Match	Other Amount	Total Amount			
Constructio	n	2022	ACP0 - Advance CN	\$12,192,108	\$1,395,441	\$0	\$13,587,549			
			FY 21-26 Totals	\$12,192,108	\$1,395,441	\$0	\$13,587,549			
Prior Years' Total				\$6,705,450	\$767,469	\$0	\$7,472,919			
		E	Estimated Project Cost (YOE\$)	\$18,897,558	\$2,162,910	\$0	\$21,060,468			

LEAD	AGENCY	ODO.	Т							
PROJEC	CT NAME	OR99	OR99W: OR217 - SW Sunset Blvd & US30B: Kerby - 162nd Ave							
Proje	ect IDs		Projec	t Description			Project Type			
ODOT KEY	21616		le signals replace or modify sign	hting and bike	Roadway and					
MTIP ID	71170	lane co	nflict markings to improve safe	ty on this sectio	n.		bridge			
RTP ID										
Pł	nase	Year	Fund Type	Federal	Minimum	Other	Total Amount			
				Amount	Local Match	Amount				
Preliminary	engineering	2021	HSIP (92.22)	\$429,860	\$36,264	\$0	\$466,124			
Purchase rig	ght of way	2022	HSIP (92.22)	\$69,856	\$5 <i>,</i> 893	\$0	\$75,749			
Other		2023	HSIP (92.22)	\$11,685	\$986	\$0	\$12,671			
Construction 2023 HSIP (92.2		HSIP (92.22)	\$1,790,224	\$151,030	\$0	\$1,941,254				
			FY 21-26 Totals	\$2,301,625	\$194,173	\$0	\$2,495,798			
		E	stimated Project Cost (YOE\$)	\$2,301,625	\$194,173	\$0	\$2,495,798			



LEAD	AGENCY	ODOT								
PROJEC	CT NAME	Oregon 1	Oregon Transportation Network - TriMet FFY22							
Proje	ect IDs		Projec	t Description			Project Type			
ODOT KEY 22321 Urbanized public transit capital fur				ng for Federal fi	scal year 2022.	Funds will be	Transit			
MTIP ID	71227		d to FTA for delivery. Project quirements.	s and programs	s to be determir	ned based on				
RTP ID		Ū	O							
Pł	nase	Year	Fund Type	Federal	Minimum	Other	Total Amount			
				Amount	Local Match	Amount				
Transit		2022	STBG - STATE	\$3,735,416	\$427,535	\$0	\$4,162,951			
FY 21-26 Totals				\$3,735,416	\$427,535	\$0	\$4,162,951			
		Estir	mated Project Cost (YOE\$)	\$3,735,416	\$427,535	\$0	\$4,162,951			
L										

LEAD AGENCY		OD0	ODOT						
PROJEC		Orego	Oregon Transportation Network - TriMet FFY23						
Proje	ect IDs		Projec	t Description			Project Type		
ODOT KEY	22322		zed public transit capital fundir	Transit					
MTIP ID	71228		rred to FTA for delivery. Project requirements.	s and programs	s to be determin	ned based on			
RTP ID									
Pł	nase	Year	Fund Type	Federal Amount	Minimum Local Match	Other Amount	Total Amount		
Transit		2023	STBG - STATE	\$3,735,416	\$427,535	\$0	\$4,162,951		
FY 21-26 Totals				\$3,735,416	\$427,535	\$0	\$4,162,951		
		E	stimated Project Cost (YOE\$)	\$3,735,416	\$427,535	\$0	\$4,162,951		

LEAD	AGENCY	ODO.	ODOT						
PROJEC		Orego	Oregon Transportation Network - IriMet FFY24						
Proje	ect IDs		Projec	t Description			Project Type		
ODOT KEY	22323		zed public transit capital fundir	•	•				
MTIP ID	71229		ansferred to FTA for delivery. Projects and programs to bedetermined based on nding requirements.						
RTP ID									
Ph	nase	Year	Fund Type	Federal	Minimum	Other	Total Amount		
				Amount	Local Match	Amount			
Transit		2024	STBG - STATE	\$3,735,416	\$427,535	\$0	\$4,162,951		
FY 21-26 Totals				\$3,735,416	\$427,535	\$0	\$4,162,951		
		E	stimated Project Cost (YOE\$)	\$3,735,416	\$427,535	\$0	\$4,162,951		



LEAD AGENCY		ODO.	ODOT							
PROJEC	CT NAME	Portla	Portland Metro & Surrounding Area Audible Crosswalk Signals							
Proje	ect IDs		Projec	t Description			Project Type			
ODOT KEY	21618	Install	audible crosswalk signals to ass	ist accessibility	for pedestrians	crossing at	Roadway and			
MTIP ID	71172		locations throughout the ODO Iultnomah and Washington Cou	-	located in Clac	kamas Hood	bridge			
RTP ID	12095		5							
Ph	nase	Year	Fund Type	Federal	Minimum	Other	Total Amount			
				Amount	Local Match	Amount				
Constructio	n	2022	STATE-GEN	\$0	\$0	\$200,000	\$200,000			
FY 21-26 Totals			FY 21-26 Totals	\$0	\$0	\$200,000	\$200,000			
		E	stimated Project Cost (YOE\$)	\$0	\$0	\$200,000	\$200,000			

LEAD	AGENCY	ODO.	Т							
PROJEC		Portla	Portland Metro and Surrounding Area Operations							
Proje	ect IDs		Projec	t Description			Project Type			
ODOT KEY	21611		ional improvements as needed	Other						
MTIP ID	71165	-	bughout the ODOT Region 1 area located in Clackamas Hood River Multnomah I Washington Counties.							
RTP ID	12095		0							
Pł	nase	Year	Fund Type	Federal Amount	Minimum Local Match	Other Amount	Total Amount			
Other		2024	STBG - STATE	\$508,908	\$58,247	\$0	\$567,155			
FY 21-26 Totals				\$508,908	\$58,247	\$0	\$567,155			
		E	stimated Project Cost (YOE\$)	\$508,908	\$58,247	\$0	\$567,155			

LEAD	AGENCY	ODOT	-							
PROJEC	CT NAME	Portla	Portland Metro and Surrounding Areas Pavement Marking							
Proje	ect IDs		Projec	t Description			Project Type			
ODOT KEY	21604		ng and replacement of raised p			0	Roadway and bridge			
MTIP ID	TIP ID 71158 and ensure continued visibility throughout the ODOT Region 1 area located in Clackamas Hood River Multnomah and Washington Counties.									
RTP ID	12095		Accurates nood rever watchoman and washington counties.							
Pł	nase	Year	Fund Type	Federal	Minimum	Other	Total Amount			
				Amount	Local Match	Amount				
Constructio	n	2022	STATE-GEN	\$0	\$0	\$200,000	\$200,000			
FY 21-26 Totals			\$0	\$0	\$200,000	\$200,000				
		E	stimated Project Cost (YOE\$)	\$0	\$0	\$200,000	\$200,000			



LEAD AGENCY		ODO.	ODOT						
PROJEC	CT NAME	Portla	Portland Metro and Surrounding Areas Signal Detection						
Proje	ect IDs		Projec	t Description			Project Type		
ODOT KEY	21605	Signal	detection upgrades and replace	ments to respo	nd to the ident	ified need	Transportation		
MTIP ID	71159	through	nout the ODOT Region 1 area lo	cated in Clacka	mas Hood River	r Multnomah	System		
	/1159	and Wa	ashington Counties.				Management		
RTP ID	12095						Operations		
Ph	lase	Year	Fund Type	Federal	Minimum	Other	Total Amount		
				Amount	Local Match	Amount			
Construction	n	2022	STATE-GEN	\$0	\$0	\$200,000	\$200,000		
FY 21-26 Totals				\$0	\$0	\$200,000	\$200,000		
		E	Estimated Project Cost (YOE\$)	\$0	\$0	\$200,000	\$200,000		

LEAD	AGENCY	ODOT	Γ							
PROJEC		Portla	Portland Metro and Surrounding Areas Traffic Monitoring Cameras							
Proje	ect IDs		Projec	t Description			Project Type			
ODOT KEY	21609	Install a	nstall and replace damaged and obsolete traffic monitoring cameras so that							
MTIP ID	71163		y conditions are continually mo sponse to incidents throughou			riate and	System Management			
RTP ID	12095						Operations			
Pł	nase	Year	Fund Type	Federal Amount	Minimum Local Match	Other Amount	Total Amount			
Constructio	n	2022	STBG - STATE	\$578,759	\$66,242	\$0	\$645,001			
			FY 21-26 Totals	\$578,759	\$66,242	\$0	\$645,001			
		E	stimated Project Cost (YOE\$)	\$578,759	\$66,242	\$0	\$645,001			

LEAD /	AGENCY	ODO.	ODOT						
PROJEC	CT NAME	Portla	Portland Metro and Surrounding Areas Traffic Signal Upgrades						
Proje	ect IDs		Projec	t Description			Project Type		
ODOT KEY	21603		e signal heads with Light Emitti	• • •	-		Transportation		
MTIP ID	MTIP ID 71157 enhancing visibility throughout the ODOT Region 1 area located in C						System		
	/115/	Hood R	iver Multnomah and Washingto	on Counties.			Management		
RTP ID	12095						Operations		
Ph	nase	Year	Fund Type	Federal	Minimum	Other	Total Amount		
				Amount	Local Match	Amount			
Constructio	n	2022	STATE-GEN	\$0	\$0	\$200,000	\$200,000		
FY 21-26 Totals				\$0	\$0	\$200,000	\$200,000		
		E	stimated Project Cost (YOE\$)	\$0	\$0	\$200,000	\$200,000		



LEAD	AGENCY	ODO ⁻	ODOT							
PROJEC	CT NAME	Portland Metro and Surrounding Areas Variable Message Signs								
Proje	ect IDs		Projec	t Description			Project Type			
ODOT KEY	21601		ement and installation of Varia			•	Transportation			
MTIP ID	71155		ons and provide real time trave ocated in Clackamas Hood Rive		•	-	System Management			
RTP ID	11104						Operations			
Pł	nase	Year	Fund Type	Federal	Minimum	Other	Total Amount			
				Amount	Local Match	Amount				
Preliminary	engineering	2022	STBG - STATE	\$294,707	\$33,731	\$0	\$328,438			
Constructio	n	2024	STBG - STATE	\$1,179,128	\$134,956	\$0	\$1,314,084			
FY 21-26 Totals			\$1,473,835	\$168,687	\$0	\$1,642,522				
		E	stimated Project Cost (YOE\$)	\$1,473,835	\$168,687	\$0	\$1,642,522			

LEAD	AGENCY	ODOT							
PROJE	CT NAME	Portla	Portland Metro/Surrounding Area Traffic Monitoring & Control						
Proj	ect IDs		Projec	t Description			Project Type		
ODOT KEY	21600	Purchas	se traffic monitoring and contro	ol systems equi	pment such as o	cameras and	Transportation		
MTIP ID	71154	commur	nication infrastructure to impro	ove incident res	ponse within th	ne ODOT	System		
	/1134	Region 1	Larea located in Clackamas Ho	od River Multn	omah and Wasl	nington	Management		
RTP ID		Counties	5				Operations		
Pł	nase	Year	Fund Type	Federal	Minimum	Other	Total Amount		
				Amount	Local Match	Amount			
Other		2022	STBG - STATE	\$628,110	\$71,890	\$0	\$700,000		
FY 21-26 Totals			FY 21-26 Totals	\$628,110	\$71,890	\$0	\$700,000		
		Es	stimated Project Cost (YOE\$)	\$628,110	\$71,890	\$0	\$700,000		

LEAD A	AGENCY	ODO.	Т							
PROJEC		Regio	Region 1 Bike Crossings							
Proje	ect IDs		Projec	t Description			Project Type			
ODOT KEY	20479		nd pedestrian improvements at		•		Active			
MTIP ID	71005		ghlin (OR-99E) and OR8 at Base alks; tree trimming/removal; A				Transportation			
RTP ID		improv	ements.							
Ph	lase	Year	Fund Type	Federal Amount	Minimum Local Match	Other Amount	Total Amount			
Construction	n	2021	ACP0 (100%)	\$1,984,265	\$0	\$152,186	\$2,136,451			
FY 21-26 Totals \$1,984,265					\$0	\$152,186	\$2,136,451			
			Prior Years' Totals	\$1,260,772	\$75,828	\$0	\$1,336,600			
		E	stimated Project Cost (YOE\$)	\$3,245,037	\$75,828	\$152,186	\$3,473,051			



LEAD AGENCY		ODO.	Г							
PROJEC	CT NAME	Road	Road Safety Audit Implementation							
Proje	ect IDs		Projec	t Description			Project Type			
ODOT KEY	20414		s unanticipated safety improve	ments as identi	fied. 2018 RTP	approved	Roadway and			
MTIP ID	70970	HSIP Sa	SIP Safety and Operations PGB bridge							
RTP ID	12095	_								
Pł	nase	Year	Fund Type	Federal Amount	Minimum Local Match	Other Amount	Total Amount			
Other		2024	AC-HSIP (100%)	\$1,539,244	\$0	\$0	\$1,539,244			
FY 21-26 Totals				\$1,539,244	\$0	\$0	\$1,539,244			
Estimated Project Cost (YOE\$)				\$1,539,244	\$0	\$0	\$1,539,244			

LEAD	AGENCY	OD01	Γ							
PROJEC		Seven	Seventies Neighborhood Greenway							
Proje	ect IDs		Projec	t Description			Project Type			
ODOT KEY	20333		calming and way-finding eleme	Active						
MTIP ID	70948		ements; and multi-use path thr n-south bicycle and pedestrian			address a gap	Transportation			
RTP ID										
Pł	nase	Year	Fund Type	Federal	Minimum	Other	Total Amount			
				Amount	Local Match	Amount				
Purchase rig	ght of way	2021	STBG - STATE	\$39,910	\$4,568	\$55,522	\$100,000			
Other		2021	STBG - STATE	\$19,955	\$2,284	\$27,761	\$50,000			
Constructio	n	2021	STBG - STATE	\$1,566,001	\$179,236	\$2,178,594	\$3,923,831			
FY			FY 21-26 Totals	\$1,625,866	\$186,088	\$2,261,877	\$4,073,831			
			Prior Years' Totals	\$373,949	\$42,800	\$520,126	\$936,875			
Estimated Project Cost (YOE\$)				\$1,999,815	\$228,888	\$2,782,003	\$5,010,706			

LEAD	AGENCY	ODOT	Г							
PROJEC	CT NAME	Stark	Stark Street Multimodal Connections							
Proje	ect IDs		Projec	t Description			Project Type			
ODOT KEY	20330	Close th	he existing east-west gap in bic	ycle and pedest	rian travel by c	onstructing	Active			
MTIP ID	70946		ks and bike lanes on the north etween SW 257th Ave and S Tr	•	f the south side	of SE Stark	Transportation			
RTP ID										
Pł	nase	Year	Fund Type	Federal	Minimum	Other	Total Amount			
				Amount	Local Match	Amount				
Purchase rig	ght of way	2021	STBG - STATE	\$306,669	\$35,100	\$58,232	\$400,001			
Constructio	n	2021	STBG - STATE	\$2,519,127	\$288,325	\$478,343	\$3,285,795			
FY 21-26 Totals				\$2,825,796	\$323,425	\$536,575	\$3,685,796			
			Prior Years' Totals	\$328,582	\$37,608	\$62,393	\$428,583			
		E	stimated Project Cost (YOE\$)	\$3,154,378	\$361,033	\$598,968	\$4,114,379			



LEAD	AGENCY	ODO.	ODOT							
PROJEC	CT NAME	US26	US26 (Powell Blvd): SE 99th - East City Limits							
Proje	ect IDs		Projec	ct Description			Project Type			
ODOT KEY	21178		26 (Powell Blvd) in SE Portland	-	Roadway and					
MTIP ID	71033		turn lane) with sidewalks and b Add enhanced pedestrian and		nes or other enh	nanced bike	bridge			
RTP ID			·	-						
Pł	nase	Year	Fund Type	Federal	Minimum	Other	Total Amount			
				Amount	Local Match	Amount				
Other		2022	AC-HB2017 (89.73%)	\$2,691,900	\$308,100	\$0	\$3,000,000			
Constructio	n	2022	AC-HB2017 (89.73%)	\$55,453,140	\$6,346,860	\$0	\$61,800,000			
FY 21-26 Totals				\$58,145,040	\$6,654,960	\$0	\$64,800,000			
Prior Years' Totals				\$36,071,460	\$4,128,540	\$0	\$40,200,000			
		E	stimated Project Cost (YOE\$)	\$94,216,500	\$10,783,500	\$0	\$105,000,000			

LEAD AGENCY		ODOT	Г						
PROJEC		US26/	US26/OR213 Curb Ramps						
Proje	ect IDs		Projec	t Description			Project Type		
ODOT KEY	21255	-	and construct curb ramps and				Pedestrian		
MTIP ID	71051	America	ans with Disabilities Act (ADA) s	tandards at mu	ltiple locations				
RTP ID									
Ph	nase	Year	Fund Type	Federal	Minimum	Other	Total Amount		
				Amount	Local Match	Amount			
Purchase rig	ght of way	2022	ACP0 - Advance CN	\$94,217	\$10,784	\$0	\$105,001		
Other		2022	ACP0 - Advance CN	\$8,973	\$1,027	\$0	\$10,000		
Constructio	n	2023	STBG - STATE	\$1,000,490	\$114,511	\$0	\$1,115,001		
FY 21-26 Tot			FY 21-26 Totals	\$1,103,680	\$126,322	\$0	\$1,230,002		
Prior Years' Totals				\$336,488	\$38,513	\$0	\$375,001		
Estimated Project Cost (YOE\$) \$1,440,16					\$164,835	\$0	\$1,605,003		

LEAD	AGENCY	ODO.	Т								
PROJE	CT NAME	US26:	US26: Glencoe Rd - Cornelius Pass Rd								
Proj	ect IDs		Projec	ct Description			Project Type				
ODOT KEY 21597 Pavement resurfacing and bridge work to repair rutting and wear in order to kee					order to keep	Roadway and					
MTIP ID	71152	this sec	tion of roadway safe for travel				bridge				
RTP ID	12094	-									
Pł	nase	Year	Fund Type	Federal	Minimum	Other	Total Amount				
				Amount	Local Match	Amount					
Preliminary	engineering	2022	NHPP (Z001)	\$1,627,675	\$186,295	\$0	\$1,813,970				
Constructio	n	2024	NHPP (Z001)	\$9,857,047	\$1,128,183	\$0	\$10,985,230				
FY 21-26 Totals			\$11,484,722	\$1,314,478	\$0	\$12,799,200					
		E	stimated Project Cost (YOE\$)	\$11,484,722	\$1,314,478	\$0	\$12,799,200				



LEAD	AGENCY	OD0	Г						
PROJEC	CT NAME	US26:	US26: SE 8th Ave - SE 87th Ave						
Proje	ect IDs		Projec	t Description			Project Type		
ODOT KEY	21614	-	e signals and improve intersection	safety on	Roadway and				
MTIP ID	71168	this sec	tion of highway.				bridge		
RTP ID	12095	-							
Pł	nase	Year	Fund Type	Federal	Minimum	Other	Total Amount		
				Amount	Local Match	Amount			
Preliminary	engineering	2021	HSIP (92.22)	\$20,866	\$1,760	\$0	\$22,626		
Purchase rig	ght of way	2022	HSIP (92.22)	\$5,821	\$491	\$0	\$6,312		
Constructio	n	2022	HSIP (92.22)	\$69,127	\$5,832	\$0	\$74,959		
			FY 21-26 Totals	\$95,814	\$8,083	\$0	\$103,897		
		E	stimated Project Cost (YOE\$)	\$95,814	\$8,083	\$0	\$103,897		

LEAD	AGENCY	ODO.	Т								
PROJEC	CT NAME	US30	US30 at Bridge Ave Ramps								
Proje	ect IDs		Projec	t Description			Project Type				
ODOT KEY	20522	Design	for tree hazard removal and pi	nned mesh inst	allation.		Roadway and				
MTIP ID	70983	_					bridge				
RTP ID											
Pł	nase	Year	Fund Type	Federal	Minimum	Other	Total Amount				
				Amount	Local Match	Amount					
Constructio	n	2021	STBG - STATE	\$2,518,003	\$288,197	\$0	\$2,806,200				
FY 21-26 Totals \$2,518,003 \$288,197					\$0	\$2,806,200					
			Prior Years' Totals	\$589,978	\$67,526	\$0	\$657,504				
		E	stimated Project Cost (YOE\$)	\$3,107,981	\$355,723	\$0	\$3,463,704				

LEAD	AGENCY	OD0	Г							
PROJEC	CT NAME	US30:	US30: NW Saltzman Rd - NW Bridge Ave							
Proje	ect IDs		Projec	t Description			Project Type			
ODOT KEY	20208	20208 Repave roadway; upgrade ADA ramps to current standards; improve access								
MTIP ID	70938	manage	ement; and address drainage as	needed.			bridge			
RTP ID	12095									
Pł	nase	Year	Fund Type	Federal	Minimum	Other	Total Amount			
				Amount	Local Match	Amount				
Other		2021	ACP0 - Advance CN	\$62,811	\$7,189	\$0	\$70,000			
Constructio	n	2021	ACP0 - Advance CN	\$5,181,716	\$593,071	\$1,000,000	\$6,774,787			
			FY 21-26 Totals	\$5,244,527	\$600,260	\$1,000,000	\$6,844,787			
			Prior Years' Totals	\$2,399,306	\$274,611	\$0	\$2,673,917			
Estimated Project Cost (YOE\$)				\$7,643,833	\$874,871	\$1,000,000	\$9,518,704			



LEAD	AGENCY	ODO.	Т							
PROJEC	CT NAME	US30	US30: Sandy River - OR35							
Proje	ect IDs		Projec	t Description			Project Type			
ODOT KEY	21613		e and signal improvements to in	ctions and	Roadway and					
MTIP ID	71167	improv	e safety along this highway.				bridge			
RTP ID	12095									
Pł	nase	Year	Fund Type	Federal	Minimum	Other	Total Amount			
				Amount	Local Match	Amount				
Preliminary	engineering	2022	HSIP (92.22)	\$128,470	\$10,838	\$0	\$139,308			
Purchase rig	ght of way	2023	HSIP (92.22)	\$6,541	\$552	\$0	\$7,093			
Other		2024	HSIP (92.22)	\$7,326	\$618	\$0	\$7,944			
Constructio	n	2024	HSIP (92.22)	\$390,231	\$32,921	\$0	\$423,152			
			FY 21-26 Totals	\$532,568	\$44,929	\$0	\$577,497			
		E	Estimated Project Cost (YOE\$)	\$532,568	\$44,929	\$0	\$577,497			

LEAD AGENCY		ODOT	-							
PROJE	CT NAME	US30:	US30: Troutdale (Sandy River) Bridge							
Proj	ect IDs		Projec	t Description			Project Type			
ODOT KEY	21710		epair significant bridge footing erosion to protect the structure from further							
MTIP ID	71196	damage					bridge			
RTP ID	12092									
Pł	nase	Year	Fund Type	Federal	Minimum	Other	Total Amount			
				Amount	Local Match	Amount				
Purchase rig	ght of way	2022	STBG - STATE	\$35,267	\$4,036	\$0	\$39,303			
Other		2023	STBG - STATE	\$103,460	\$11,841	\$0	\$115,301			
Constructio	n	2023	STBG - STATE	\$3,717,578	\$425,493	\$0	\$4,143,071			
FY 21-26 Totals			FY 21-26 Totals	\$3,856,305	\$441,370	\$0	\$4,297,675			
Prior Years' Totals				\$602,427	\$68,950	\$0	\$671,377			
	Estimated Project Cost (YOE\$)				\$510,320	\$0	\$4,969,052			

LEAD	AGENCY	OD01	Г							
PROJE	CT NAME	US30: Watson Rd - NW Hoge Ave								
Proj	ect IDs		Projec	t Description			Project Type			
ODOT KEY 21779 Repair or replace culverts in poor condition along this corridor to ensure to					sure to	Roadway and				
MTIP ID	71198	prevent	further damage and possible of	collapse.			bridge			
RTP ID	12093									
PI	hase	Year	Fund Type	Federal	Minimum	Other	Total Amount			
				Amount	Local Match	Amount				
Preliminary	engineering	2021	NHPP (Z001)	\$410,246	\$46,954	\$0	\$457,200			
Constructio	n	2023	NHPP (Z001)	\$957,240	\$109,560	\$0	\$1,066,800			
FY 21-26 Totals			\$1,367,486	\$156,514	\$0	\$1,524,000				
Estimated Project Cost (YOE				\$1,367,486	\$156,514	\$0	\$1,524,000			



LEAD	AGENCY	OD0	Т							
PROJEC	CT NAME	US30	US30B: Bridge Over Private Driveway							
Proje	ect IDs		Projec	t Description			Project Type			
ODOT KEY	21704		s to prevent concrete fragment	-	-		Roadway and			
MTIP ID	71193	and deo the stru	ck pavement repair to restore t ucture.	he traveling sur	face and exten	d the life of	bridge			
RTP ID	12092									
Pł	nase	Year	Fund Type	Federal	Minimum	Other	Total Amount			
				Amount	Local Match	Amount				
Preliminary	engineering	2022	STBG - STATE	\$238,143	\$27,257	\$0	\$265,400			
Purchase rig	ght of way	2023	STBG - STATE	\$12,008	\$1,374	\$0	\$13,382			
Constructio	n	2024	STBG - STATE	\$1,494,233	\$171,022	\$0	\$1,665,255			
FY 21-26 Totals			\$1,744,384	\$199,653	\$0	\$1,944,037				
	Estimated Project Cost (YOE\$)				\$199,653	\$0	\$1,944,037			

LEAD	AGENCY	OD0	Г							
PROJEC	CT NAME	US30	US30B: St. Johns Bridge							
Proje	ect IDs		Projec	ct Description			Project Type			
ODOT KEY	21707		s of the columns and arched co				Roadway and			
MTIP ID	71194	-	concrete fragments breaking will increase safety for those b	-			bridge			
RTP ID	12092									
Pł	nase	Year	Fund Type	Federal	Minimum	Other	Total Amount			
				Amount	Local Match	Amount				
Purchase rig	ght of way	2021	STBG - STATE	\$222,765	\$25,496	\$0	\$248,261			
Constructio	n	2022	STBG - STATE	\$10,225,975	\$1,170,409	\$0	\$11,396,384			
FY 21-26 Totals				\$10,448,740	\$1,195,905	\$0	\$11,644,645			
			Prior Years' Totals	\$1,471,587	\$168,430	\$0	\$1,640,017			
		E	stimated Project Cost (YOE\$)	\$11,920,327	\$1,364,335	\$0	\$13,284,662			



LEAD /	AGENCY	OD0	Г								
PROJEC		Wash	Washington County Safety Bike and Pedestrian Improvements								
Proje	ect IDs			Project Type							
ODOT KEY	21615		le street lighting signals signs st		Roadway and						
MTIP ID	71169	warning locatior	g system install bike lanes and f ns.	lashing lights to	increase safety	y at various	bridge				
RTP ID	12095										
Ph	lase	Year	Fund Type	Federal	Minimum	Other	Total Amount				
				Amount	Local Match	Amount					
Preliminary	engineering	2021	AC-HSIP (92.22%)	\$156,750	\$13,224	\$0	\$169,974				
Preliminary	engineering	2021	HSIP (92.22)	\$511,677	\$43,167	\$0	\$554,844				
Purchase rig	ght of way	2022	AC-HSIP (92.22%)	\$52,327	\$4,414	\$0	\$56,741				
Purchase rig	ght of way	2022	HSIP (92.22)	\$34,928	\$2,947	\$0	\$37,875				
Other		2023	AC-HSIP (92.22%)	\$13,913	\$1,174	\$0	\$15,087				
Other		2023	HSIP (92.22)	\$51,349	\$4,332	\$0	\$55,681				
Constructio	n	2023	HSIP (92.22)	\$2,052,054	\$173,118	\$0	\$2,225,172				
Constructio	n	2023	AC-HSIP (92.22%)	\$514,179	\$43,378	\$0	\$557,557				
FY 21-26 Totals				\$3,387,177	\$285,754	\$0	\$3,672,931				
		E	stimated Project Cost (YOE\$)	\$3,387,177	\$285,754	\$0	\$3,672,931				

LEAD	AGENCY	OD0	Г							
PROJEC		West	West Systemic Signals and Illumination (ODOT)							
Proje	ect IDs		Projec	t Description			Project Type			
ODOT KEY 20376 Illumination intersection work bike and pedestrian improvement										
MTIP ID	70958		ork signs warnings striping me ements at various locations (PG		ocation and oth	er safety	bridge			
RTP ID	12095] .								
Pł	nase	Year	Fund Type	Federal	Minimum	Other	Total Amount			
				Amount	Local Match	Amount				
Purchase rig	ght of way	2021	AC-HSIP (92.22%)	\$112,324	\$9,476	\$0	\$121,800			
Constructio	n	2021	HSIP (92.22)	\$4,808,674	\$405,676	\$0	\$5,214,350			
			FY 21-26 Totals	\$4,920,998	\$415,152	\$0	\$5,336,150			
			Prior Years' Totals	\$1,516,419	\$127,930	\$0	\$1,644,349			
Estimated Project Cost (YOE\$)				\$6,437,417	\$543,082	\$0	\$6,980,499			



LEAD	LEAD AGENCY		on City							
PROJE	CT NAME	Beave	Beavercreek Rd: Molalla Ave - S Maplelane Rd (Oregon City)							
Proj	ect IDs		Projec	t Description			Project Type			
ODOT KEY 21619 Improvements including signals signs flashing lights and signal connect					ctivity	Roadway and				
MTIP ID	71173	improve	ements to increase safety on th	is road.			bridge			
RTP ID	12095									
Pl	hase	Year	Fund Type	Federal	Minimum	Other	Total Amount			
				Amount	Local Match	Amount				
Preliminary	engineering	2021	HSIP (92.22)	\$197,016	\$16,621	\$0	\$213,637			
Constructio	n	2023	HSIP (92.22)	\$923,806	\$77,935	\$0	\$1,001,741			
FY 21-26 Totals			\$1,120,822	\$94,556	\$0	\$1,215,378				
Estimated Project Cost (YOE\$)				\$1,120,822	\$94,556	\$0	\$1,215,378			

LEAD	AGENCY	Orego	Oregon City						
PROJE	CT NAME	Willan	Willamette Falls Path/OR 99E Enhance: 10th St - Railroad Ave						
Proj	ect IDs		Projec	t Description			Project Type		
ODOT KEY 22142 Complete project development activities to develop future Willamette F						Active			
MTIP ID	71088		Use Path and OR99E (McLough ements between 10th Street ar	, ,	,	d streetscape	Transportation		
RTP ID	10123								
Pł	nase	Year	Fund Type	Federal Amount	Minimum Local Match	Other Amount	Total Amount		
Planning		2022	STBG-URBAN	\$673,000	\$77,028	\$0	\$750,028		
FY 21-26 Totals				\$673,000	\$77,028	\$0	\$750,028		
Estimated Project Cost (YOE\$)				\$673,000	\$77,028	\$0	\$750,028		

LEAD A	AGENCY	Port	of Portland				
PROJEC		40 M	le Loop: Blue Lake Park - Sund	ial & Harlow Rd	l		
Proje	ect IDs		Projec	t Description			Project Type
ODOT KEY	17270		oject consists of two approved	•			Trail
MTIP ID	70007		7 miles of mixed-trail improve nt 1 and includes 1900 ft runnin	• •			
RTP ID	10408	(2010-1	.3 RFFA Award)	-			
Ph	nase	Year	Fund Type	Federal	Minimum	Other	Total Amount
				Amount	Local Match	Amount	
Construction	n	2021	STP - Urban	\$2,004,083	\$229,376	\$0	\$2,233,459
FY 21-26 Totals			\$2,004,083	\$229,376	\$0	\$2,233,459	
			Prior Years' Totals	\$1,068,338	\$122,276	\$15,462	\$1,206,076
		E	stimated Project Cost (YOE\$)	\$3,072,421	\$351,652	\$15,462	\$3,439,535



LEAD /	AGENCY	Port of	Port of Portland						
PROJECT NAME NE Columbia Blvd: Cully Blvd and Alderwood Rd									
Proje	ect IDs		Projec	t Description			Project Type		
ODOT KEY	KEY 18837 Install or replace a signal and construct a taper on Columbia Blvd's east leg at Alderwood for future side-by-side left-turn lanes between Cully and Alderwood.						Roadway and		
MTIP ID	70778		od for future side-by-side left- ct sidewalks at the Columbia/A		•		bridge		
RTP ID						-			
Ph	nase	Year	Fund Type	Federal	Minimum	Other	Total Amount		
				Amount	Local Match	Amount			
Purchase rig	ght of way	2021	STBG - STATE	\$1,237,904	\$141,684	\$0	\$1,379,588		
Constructio	n	2022	STBG - STATE	\$2,585,775	\$295,954	\$0	\$2,881,729		
FY 21-26 Totals				\$3,823,679	\$437,638	\$0	\$4,261,317		
	Prior Years' Totals				\$81,855	\$0	\$797,032		
		Es	timated Project Cost (YOE\$)	\$4,538,856	\$519,493	\$0	\$5,058,349		

LEAD AGENCY		Portla	and						
PROJEC	CT NAME	Brent	Brentwood Darlington Bike/Ped Improvements						
Proje	ect IDs		Projec	t Description			Project Type		
ODOT KEY	20812		t to parks community gardens		•	•	Active		
MTIP ID	70877		k. Greenway provides connecti (2019-21 RFFA Award)	ons between bi	keways in Sprir	ngwater	Transportation		
RTP ID	11193								
Pł	nase	Year	Fund Type	Federal	Minimum	Other	Total Amount		
				Amount	Local Match	Amount			
Purchase rig	ght of way	2021	TA - URBAN	\$153,025	\$17,514	\$135,511	\$306,050		
Other		2021	TA - URBAN	\$44,865	\$5,135	\$0	\$50,000		
Constructio	n	2022	TA - URBAN	\$1,043,610	\$119,446	\$2,850,316	\$4,013,372		
			FY 21-26 Totals	\$1,241,500	\$142,095	\$2,985,827	\$4,369,422		
Prior Years' Totals				\$918,500	\$105,126	\$813,374	\$1,837,000		
		E	stimated Project Cost (YOE\$)	\$2,160,000	\$247,221	\$3,799,201	\$6,206,422		

LEAD	AGENCY	Portla	and				
PROJE		Centra	al City in Motion				
Proj	ect IDs		Projec	t Description			Project Type
DDOT KEY19299 The project will develop a strategy that identifies multimodal safety projects and					Bike		
MTIP ID	70677	prioritiz	es investments in the Portland	Central City.			
RTP ID	10232						
Pł	nase	Year	Fund Type	Federal	Minimum	Other	Total Amount
				Amount	Local Match	Amount	
Purchase rig	ght of way	2021	LOCAL	\$0	\$0	\$111,445	\$111,445
Constructio	n	2021	LOCAL	\$0	\$0	\$4,346,372	\$4,346,372
			FY 21-26 Totals	\$0	\$0	\$4,457,817	\$4,457,817
			Prior Years' Totals	\$852,000	\$97,515	\$722,166	\$1,671,681
		E	stimated Project Cost (YOE\$)	\$852,000	\$97,515	\$5,179,983	\$6,129,498



LEAD AGENCY		Portl	Portland						
PROJEC	CT NAME	Centr	Central Systemic Signal and Illumination (Portland)						
Proje	ect IDs		Projec	t Description			Project Type		
ODOT KEY	20334		ation; intersection work; bike a	•	•		Roadway and		
MTIP ID	70949		es; signal work; signs; warnings afety improvements.	; striping; media	ans; utility reloc	cation; and	bridge		
RTP ID	12095								
Pł	nase	Year	Fund Type	Federal	Minimum	Other	Total Amount		
				Amount	Local Match	Amount			
Purchase rig	ght of way	2021	HSIP (92.22)	\$57,315	\$4,835	\$0	\$62,150		
Other		2021	HSIP (92.22)	\$16,692	\$1,408	\$0	\$18,100		
Constructio	n	2021	HSIP (92.22)	\$735,233	\$62,027	\$0	\$797,260		
FY 21-26 Totals				\$809,240	\$68,270	\$0	\$877,510		
Prior Years' Totals				\$904,396	\$76,298	\$0	\$980,694		
	Estimated Project Cost (YOE\$)				\$144,568	\$0	\$1,858,204		

LEAD	AGENCY	Portla	nd						
PROJE	CT NAME	City of	City of Portland Safety Project						
Proj	ect IDs		Projec	t Description			Project Type		
ODOT KEY	20304		ay include intersection improv			-	Roadway and		
MTIP ID	70944	-	ork; medians; traffic seperator nprovements. (ARTS PGB)	s; striping; signi	ing; warnings ai	nd other	bridge		
RTP ID									
Pł	nase	Year	Fund Type	Federal	Minimum	Other	Total Amount		
				Amount	Local Match	Amount			
Purchase rig	ght of way	2022	HSIP	\$111,586	\$9,414	\$0	\$121,000		
Other		2023	HSIP	\$57,176	\$4,824	\$0	\$62,000		
Constructio	n	2023	HSIP	\$5,311,273	\$448,077	\$0	\$5,759,350		
FY 21-26 Totals			\$5,480,035	\$462,315	\$0	\$5,942,350			
			Prior Years' Totals	\$1,239,806	\$104,594	\$0	\$1,344,400		
	Estimated Project Cost (YOE\$)				\$566,909	\$0	\$7,286,750		

LEAD	LEAD AGENCY		and						
PROJEC	CT NAME	Cully/	Cully/Columbia & Columbia/Alderwood Improvements						
Proje	ect IDs		Projec	t Description			Project Type		
ODOT KEY	22132		uct intersection safety improve				Roadway and		
MTIP ID	71092		ng sidewalks curb and gutter im I crossing on Cully.	provements tre	e landscaping	and new	bridge		
RTP ID	10336		- <i>i</i>						
Pł	nase	Year	Fund Type	Federal	Minimum	Other	Total Amount		
				Amount	Local Match	Amount			
Preliminary	engineering	2022	STBG-URBAN	\$1,016,176	\$116,306	\$0	\$1,132,482		
Purchase rig	ght of way	2023	STBG-URBAN	\$193,304	\$22,125	\$0	\$215,429		
Other		2023	STBG-URBAN	\$44,865	\$5,135	\$0	\$50,000		
Construction 2025 STBG-URBAN			STBG-URBAN	\$2,179,847	\$249,493	\$1,256,942	\$3,686,282		
FY 21-26 Totals			\$3,434,192	\$393,059	\$1,256,942	\$5,084,193			
	Estimated Project Cost (Y				\$393,059	\$1,256,942	\$5,084,193		



LEAD	AGENCY	Portla	and						
PROJE	CT NAME	I-205	I-205 Undercrossing (Sullivans Gulch)						
Proj	ect IDs		Projec	t Description			Project Type		
ODOT KEY	20332		e safe access across I-205 for bi	•		•	Active		
MTIP ID	70947		orridors on the west side of I-2 lestrian undercrossing.	05 and construc	cting an east-w	est bicycle	Transportation		
RTP ID			-						
Pł	nase	Year	Fund Type	Federal	Minimum	Other	Total Amount		
				Amount	Local Match	Amount			
Purchase rig	ght of way	2022	OTHER - LOCAL	\$0	\$0	\$107,900	\$107,900		
Constructio	n	2023	TA - STATE	\$1,682,468	\$192,566	\$645,047	\$2,520,081		
FY 21-26 Totals				\$1,682,468	\$192,566	\$752,947	\$2,627,981		
Prior Years' Totals				\$0	\$0	\$962,209	\$962,209		
		E	stimated Project Cost (YOE\$)	\$1,682,468	\$192,566	\$1,715,156	\$3,590,190		

LEAD AGENCY		Portla	ind						
PROJE	CT NAME	Jade a	Jade and Montavilla Multi-modal Improvements						
Proj	ect IDs		Projec	t Description			Project Type		
ODOT KEY	20814		ict multi-modal improvements				Active		
MTIP ID	70884	and con RFFA Av	necting to the Jade District and vard)	d Montavilla Ne	ighborhood Ce	nters. (19-21	Transportation		
RTP ID	11572								
Pł	nase	Year	Fund Type	Federal	Minimum	Other	Total Amount		
				Amount	Local Match	Amount			
Purchase rig	ght of way	2021	TA - URBAN	\$193,075	\$22,098	\$170,977	\$386,150		
Other		2021	OTHER - LOCAL	\$0	\$0	\$50,000	\$50,000		
Constructio	n	2023	STBG-URBAN	\$1,768,475	\$202,410	\$3,069,907	\$5,040,792		
FY 21-26			FY 21-26 Totals	\$1,961,550	\$224,508	\$3,290,884	\$5,476,942		
Prior Years' Totals				\$1,158,450	\$132,590	\$1,025,859	\$2,316,899		
Estimated Project Cost (YOE				\$3,120,000	\$357,098	\$4,316,743	\$7,793,841		

LEAD	AGENCY	Portl	Portland						
PROJEC	CT NAME	N Wil	lamette Blvd ATC: N Rosa Park	s Ave - N Richm	nond Ave				
Proje	ect IDs		Projec	t Description			Project Type		
ODOT KEY	22133	Constr	uct/Enhance existing bike lanes	along Willame	tte Blvd from R	osa Parks to	Active		
MTIP ID	71127		extend bike lanes from Ida to le pedestrian safety and transit			vements to	Transportation		
RTP ID	11842			-					
Pł	nase	Year	Fund Type	Federal	Minimum	Other	Total Amount		
				Amount	Local Match	Amount			
Preliminary	engineering	2022	STBG-URBAN	\$1,185,333	\$135,667	\$0	\$1,321,000		
Purchase rig	ght of way	2024	STBG-URBAN	\$44,865	\$5,135	\$0	\$50,000		
Other		2024	STBG-URBAN	\$44,865	\$5,135	\$0	\$50,000		
Constructio	Construction 2026 STBG-URBAN			\$3,180,937	\$364,072	\$1,139,991	\$4,685,000		
FY 21-26 Totals			\$4,456,000	\$510,009	\$1,139,991	\$6,106,000			
		E	stimated Project Cost (YOE\$)	\$4,456,000	\$510,009	\$1,139,991	\$6,106,000		



LEAD AGENCY		Portla	Portland							
PROJE	CT NAME	NE 122nd Ave Safety & Access: Beech - Wasco								
Proj	ect IDs		Projec	t Description			Project Type			
ODOT KEY	22134		uct new enhanced and marked	•	•		Active			
MTIP ID	71098		ento/ NE Brazee NE Broadway/ mah St. (Transit: ETC)	' NE Hancock St	and NE Wasco	St/NE	Transportation			
RTP ID	11868		, , , , , , , , , , , , , , , , , , ,							
Pł	nase	Year	Fund Type	Federal	Minimum	Other	Total Amount			
				Amount	Local Match	Amount				
Preliminary	engineering	2022	STBG-URBAN	\$908,740	\$104,009	\$713,627	\$1,726,376			
Other		2024	STBG-URBAN	\$89,730	\$10,270	\$0	\$100,000			
Constructio	n	2026	STBG-URBAN	\$3,545,230	\$405,767	\$713,627	\$4,664,624			
			FY 21-26 Totals	\$4,543,700	\$520,046	\$1,427,254	\$6,491,000			
		E	stimated Project Cost (YOE\$)	\$4,543,700	\$520,046	\$1,427,254	\$6,491,000			

LEAD AGENCY		Port	Portland						
PROJEC		NE 12	NE 12th Ave Over I-84 & Union Pacific RR Bridge (Portland)						
Proje	ect IDs		Projec	t Description			Project Type		
ODOT KEY	21283		12th Ave over I-84 construct pr		-	-	Roadway and		
MTIP ID	71054	-	e safety to the traveling motoris d by HB2017.	t and to meet c	surrect safety st	andards as	bridge		
RTP ID									
Ph	nase	Year	Fund Type	Federal	Minimum	Other	Total Amount		
				Amount	Local Match	Amount			
Constructio	n	2022	STBG - STATE	\$1,589,049	\$181,874	\$0	\$1,770,923		
FY 21-26 Totals				\$1,589,049	\$181,874	\$0	\$1,770,923		
			Prior Years' Totals	\$368,181	\$42,140	\$0	\$410,321		
		E	stimated Project Cost (YOE\$)	\$1,957,230	\$224,014	\$0	\$2,181,244		

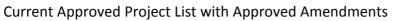
LEAD .	AGENCY	Portla	ind							
PROJE	CT NAME	NE Fre	NE Fremont St: 102nd Ave - 122nd Ave (Portland)							
Proj	ect IDs		Projec	t Description			Project Type			
ODOT KEY	21631		peed bumps to reduce vehicle	speeds to 30 N	1PH to improve	safety on this	Roadway and			
MTIP ID	71185	section.					bridge			
RTP ID	12095									
Pł	nase	Year	Fund Type	Federal	Minimum	Other	Total Amount			
				Amount	Local Match	Amount				
Preliminary	engineering	2021	HSIP (92.22)	\$30,869	\$2,604	\$0	\$33,473			
Constructio	n	2023	HSIP (92.22)	\$135,515	\$11,433	\$0	\$146,948			
FY 21-26 Totals			\$166,384	\$14,037	\$0	\$180,421				
		E	stimated Project Cost (YOE\$)	\$166,384	\$14,037	\$0	\$180,421			



LEAD AGENCY		Portl	and							
PROJEC	CT NAME	NE Ha	NE Halsey Street Bike/Ped/Transit Improvements							
Proje	ect IDs		Projec	t Description			Project Type			
ODOT KEY	20813	-	mprovements intersection red	Roadway and						
MTIP ID	70880		crossings on NE Halsey betwee ath from the 82nd Ave. MAX sta			n 65th to	bridge			
RTP ID	11559				-					
Ph	nase	Year	Fund Type	Federal	Minimum	Other	Total Amount			
				Amount	Local Match	Amount				
Purchase rig	ght of way	2022	STBG-URBAN	\$147,320	\$16,861	\$0	\$164,181			
Other		2022	STBG-URBAN	\$44,865	\$5,135	\$0	\$50,000			
Constructio	n	2022	TA - URBAN	\$250,598	\$28,682	\$0	\$279,280			
Constructio	n	2022	STBG-URBAN	\$1,071,762	\$122,668	\$2,485,309	\$3,679,739			
			FY 21-26 Totals	\$1,514,545	\$173,346	\$2,485,309	\$4,173,200			
Prior Years' Totals				\$839,055	\$96,034	\$0	\$935,089			
		E	stimated Project Cost (YOE\$)	\$2,353,600	\$269,380	\$2,485,309	\$5,108,289			

LEAD AGENCY		Portla	Portland							
PROJE		NE Killingsworth St: MLK Jr Blvd - 33rd Ave (Portland)								
Proj	ect IDs		Projec	t Description			Project Type			
ODOT KEY	21626		tall pedestrian crossing islands to improve safety by reducing crossing distances I allowing pedestrians to cross one direction of traffic flow at a time. Install							
MTIP ID	71180		e pedestrians to cross one e pedestrian signals to increase			ne. Install	bridge			
RTP ID	11846			·	•					
Pł	nase	Year	Fund Type	Federal Amount	Minimum Local Match	Other Amount	Total Amount			
Preliminary	engineering	2021	HSIP (92.22)	\$64,995	\$5,483	\$0	\$70,478			
Constructio	n	2023	HSIP (92.22)	\$314,834	\$26,560	\$0	\$341,394			
	FY 21-26 Totals			\$379,829	\$32,043	\$0	\$411,872			
Estimated Project Cost (YOE\$)				\$379,829	\$32,043	\$0	\$411,872			

LEAD .	AGENCY	Port	and				
PROJE	CT NAME	NE M	LK Blvd Safety & Access to Trai	nsit: Cook-Eligh	and		
Project IDs P				t Description			Project Type
ODOT KEY	22135	Constr	uct pedestrian crossing and inte	ersection chann	elization impro	ovements on	Active
MTIP ID	71090		Solution States Services S Services Services S Services Services Se Services Services Se Services Services S		-	•	Transportation
RTP ID	10302	at both	intersection	-			
Pł	nase	Year	Fund Type	Federal	Minimum	Other	Total Amount
				Amount	Local Match	Amount	
Preliminary	engineering	2022	STBG-URBAN	\$987,030	\$112,970	\$0	\$1,100,000
Purchase rig	ght of way	2024	STBG-URBAN	\$78,065	\$8,935	\$0	\$87,000
Other		2024	STBG-URBAN	\$44,865	\$5,135	\$0	\$50,000
Constructio	n	2026	STBG-URBAN	\$1,513,040	\$173,174	\$1,799,786	\$3,486,000
FY 21-26 Totals			\$2,623,000	\$300,214	\$1,799,786	\$4,723,000	
		E	stimated Project Cost (YOE\$)	\$2,623,000	\$300,214	\$1,799,786	\$4,723,000





LEAD AGENCY		Portla	and				
PROJEC	CT NAME	NW T	hurman St Over Macleay Park				
Proje	ect IDs		Projec	t Description			Project Type
ODOT KEY	20384	Paint tl	he bridge to extend the life of t	he structure.			Roadway and
MTIP ID	70960						bridge
RTP ID							
Ph	nase	Year	Fund Type	Federal	Minimum	Other	Total Amount
				Amount	Local Match	Amount	
Constructio	n	2022	STBG - STATE	\$3,907,149	\$447,191	\$0	\$4,354,340
FY 21-26 Totals \$3,907,149				\$3,907,149	\$447,191	\$0	\$4,354,340
			Prior Years' Totals	\$476,421	\$54,529	\$0	\$530,950
		E	stimated Project Cost (YOE\$)	\$4,383,570	\$501,720	\$0	\$4,885,290

LEAD	AGENCY	Portla	nd							
PROJE		OR99V	OR99W/Barbur Blvd Area: Sidewalk Infill Projects							
Proj	ect IDs		Projec	t Description			Project Type			
ODOT KEY	21407		te sidewalk projects at multipl	Pedestrian						
MTIP ID	71060		Blvd) install flashing lights at th t to create a safer environmen							
RTP ID	11564	transpor	tation corridor							
Pł	nase	Year	Fund Type	Federal	Minimum	Other	Total Amount			
				Amount	Local Match	Amount				
Purchase rig	ght of way	2021	STBG-URBAN	\$22,433	\$2,568	\$0	\$25,001			
Other		2021	STBG-URBAN	\$22,433	\$2,568	\$0	\$25,001			
Constructio	n	2021	STBG-URBAN	\$1,316,776	\$150,711	\$0	\$1,467,487			
FY 21-26 Totals			FY 21-26 Totals	\$1,361,642	\$155,847	\$0	\$1,517,489			
Prior Years' Totals				\$377,763	\$43,237	\$0	\$421,000			
Estimated Project Cost (YOE\$)				\$1,739,405	\$199,084	\$0	\$1,938,489			

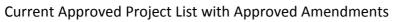
LEAD AGENCY		Portla	Portland							
PROJE	CT NAME	Red E	Red Electric Trail: SW Bertha - SW Capitol Hwy							
Proj	ect IDs		Projec	t Description			Project Type			
ODOT KEY	17268		e east-west route for pedestria	Trail						
MTIP ID	70005	street ti	rail and relocate water line as p	oart of project s	cope.					
RTP ID	10354									
Pł	nase	Year	Fund Type	Federal	Minimum	Other	Total Amount			
				Amount	Local Match	Amount				
Constructio	n	2021	CMAQ - URBAN	\$1,359,410	\$155,591	\$0	\$1,515,001			
Constructio	n	2021	STP - Urban	\$196,160	\$22,451	\$0	\$218,611			
Constructio	n	2021	OTHER	\$0	\$0	\$1,727,616	\$1,727,616			
			FY 21-26 Totals	\$1,555,570	\$178,042	\$1,727,616	\$3,461,228			
			Prior Years' Totals	\$576,644	\$65,999	\$428,271	\$1,070,914			
		E	stimated Project Cost (YOE\$)	\$2,132,214	\$244,041	\$2,155,887	\$4,532,142			



LEAD	AGENCY	Portla	and							
PROJEC	CT NAME	SE Be	SE Belmont St: 7th Ave - 34th Ave (Portland)							
Project IDs			Projec	t Description			Project Type			
ODOT KEY 21627 Install lighting at 21 intersections to improve v					and safety.		Roadway and			
MTIP ID	71181	_					bridge			
RTP ID	12095									
Pł	nase	Year	Fund Type	Federal	Minimum	Other	Total Amount			
				Amount	Local Match	Amount				
Preliminary	engineering	2021	HSIP (92.22)	\$48,902	\$4,126	\$0	\$53,028			
Constructio	n	2023	HSIP (92.22)	\$214,467	\$18,093	\$0	\$232,560			
	FY 21-26 Totals			\$263,369	\$22,219	\$0	\$285,588			
Estimated Project Cost (YOE\$)				\$263,369	\$22,219	\$0	\$285,588			

LEAD .	AGENCY	Portla	Portland							
PROJE	CT NAME	SE Divi	SE Division St: 148th Ave - 174th Ave (Portland)							
Project IDs			Projec	t Description			Project Type			
ODOT KEY	21629		existing two-way left turn lan	Roadway and						
MTIP ID	71183	this secti	ion.				bridge			
RTP ID	12095	_								
Pł	nase	Year	Fund Type	Federal Amount	Minimum Local Match	Other Amount	Total Amount			
Preliminary	engineering	2021	HSIP (92.22)	\$444,883	\$37,532	\$0	\$482,415			
Constructio	n	2023	HSIP (92.22)	\$1,949,044	\$164,428	\$0	\$2,113,472			
FY 21-26 Totals			\$2,393,927	\$201,960	\$0	\$2,595,887				
Estimated Project Cost (YOE\$)			\$2,393,927	\$201,960	\$0	\$2,595,887				

LEAD	AGENCY	Portla	Portland							
PROJEC	CT NAME	SE Flavel St at 72nd Ave (Portland)								
Proje	ect IDs		Projec	t Description			Project Type			
ODOT KEY	21635		the traffic signal adding left tu	Roadway and						
MTIP ID	71189	safety a	t this intersection.				bridge			
RTP ID	12095									
Pł	nase	Year	Fund Type	Federal	Minimum	Other	Total Amount			
				Amount	Local Match	Amount				
Preliminary	engineering	2021	HSIP (92.22)	\$164,154	\$13,849	\$0	\$178,003			
Constructio	n	2023	HSIP (92.22)	\$776,826	\$65 <i>,</i> 536	\$0	\$842,362			
FY 21-26 Totals			\$940,980	\$79,385	\$0	\$1,020,365				
	Estimated Project Cost (YOE\$)				\$79,385	\$0	\$1,020,365			





LEAD AGENCY		Portla	Portland							
PROJEC	CT NAME	SE Fos	SE Foster Rd: Barbara Welch Rd - Jenne Rd (Portland)							
Proje	ect IDs		Projec	t Description			Project Type			
ODOT KEY	21622	Install r	rumble strips on this section of	Roadway and						
MTIP ID	71176	-	bridge							
RTP ID	11860									
Pł	nase	Year	Fund Type	Federal	Minimum	Other	Total Amount			
				Amount	Local Match	Amount				
Preliminary	engineering	2021	HSIP (92.22)	\$28,749	\$2,425	\$0	\$31,174			
Constructio	n	2023	HSIP (92.22)	\$128,434	\$10,835	\$0	\$139,269			
FY 21-26 Totals			\$157,183	\$13,260	\$0	\$170,443				
		E	stimated Project Cost (YOE\$)	\$157,183	\$13,260	\$0	\$170,443			

LEAD	AGENCY	Portla	Portland							
PROJE	CT NAME	SE Gla	SE Gladstone St at Cesar Chavez Blvd (Portland)							
Proj	ect IDs		Projec	t Description			Project Type			
ODOT KEY	21634		eft turn lanes and upgrade the	signal with larg	er heads and b	ackplates to	Roadway and			
MTIP ID	71188	improve	prove safety at this intersection.							
RTP ID	12095	_								
Pł	nase	Year	Fund Type	Federal Amount	Minimum Local Match	Other Amount	Total Amount			
Preliminary	engineering	2021	HSIP (92.22)	\$167,598	\$14,139	\$0	\$181,737			
Constructio	n	2023	HSIP (92.22)	\$734,251	\$61,944	\$0	\$796,195			
FY 21-26 Totals				\$901,849	\$76,083	\$0	\$977,932			
Estimated Project Cost (YOE\$)				\$901,849	\$76,083	\$0	\$977,932			

LEAD AGENCY		Portla	and	Portland							
PROJE	CT NAME	SE Mt Scott Blvd: 101st Ave - 104th Ave (Portland)									
Proj	ect IDs		Projec	t Description			Project Type				
ODOT KEY	21620		guardrail and reflective delineat	increase	Roadway and						
MTIP ID	71174	safety o	ty on this section. bridge								
RTP ID	12095										
Pł	nase	Year	Fund Type	Federal	Minimum	Other	Total Amount				
				Amount	Local Match	Amount					
Preliminary	engineering	2021	HSIP (92.22)	\$16,492	\$1,391	\$0	\$17,883				
Constructio	n	2023	HSIP (92.22)	\$73,829	\$6,228	\$0	\$80,057				
FY 21-26 Totals				\$90,321	\$7,619	\$0	\$97,940				
		E	stimated Project Cost (YOE\$)	\$90,321	\$7,619	\$0	\$97,940				



LEAD AGENCY		Portla	and							
PROJEC	CT NAME	SE Sta	SE Stark St: 148th Ave - 162nd Ave (Portland)							
Proje	ect IDs		Projec	t Description			Project Type			
ODOT KEY	21630	Conver	t existing two-way left turn lan	e to a raised me	edian to improv	e safety on	Roadway and			
MTIP ID	71184	this sec	section. bridge							
RTP ID	12095									
Pł	nase	Year	Fund Type	Federal	Minimum	Other	Total Amount			
				Amount	Local Match	Amount				
Preliminary	engineering	2021	HSIP (92.22)	\$241,415	\$20,367	\$0	\$261,782			
Constructio	n	2023	HSIP (92.22)	\$1,057,646	\$89,227	\$0	\$1,146,873			
FY 21-26 Totals			\$1,299,061	\$109,594	\$0	\$1,408,655				
Estimated Project Cost (YOE\$)				\$1,299,061	\$109,594	\$0	\$1,408,655			

LEAD	AGENCY	Port	and						
PROJEC	CT NAME	Stark	Stark & Washington Safety: SE 92nd Ave - SE 109th Ave						
Proje	ect IDs		Projec	t Description			Project Type		
ODOT KEY	22138		uct protected bike lanes protec	Active					
MTIP ID	71091		to improve transit operations a e and signal controllerupgrades	-		-	Transportation		
RTP ID	10319								
Pł	nase	Year	Fund Type	Federal Amount	Minimum Local Match	Other Amount	Total Amount		
Preliminary	engineering	2022	STBG-URBAN	\$585,040	\$66,960	\$0	\$652,000		
Purchase rig	ght of way	2024	STBG-URBAN	\$404,682	\$46,318	\$0	\$451,000		
Other		2024	STBG-URBAN	\$44,865	\$5,135	\$0	\$50,000		
Constructio	n	2026	STBG-URBAN	\$4,297,413	\$491,858	\$589,729	\$5,379,000		
			FY 21-26 Totals	\$5,332,000	\$610,271	\$589,729	\$6,532,000		
		E	stimated Project Cost (YOE\$)	\$5,332,000	\$610,271	\$589,729	\$6,532,000		

LEAD A	AGENCY	Portl	and							
PROJEC	CT NAME	SW B	SW Barbur Blvd: SW Caruthers St - SW Capitol Hwy							
Proje	ect IDs		Projec	t Description			Project Type			
ODOT KEY	18316	Provid	e preliminary advanced and fina	al PS&E for the	Installation of t	wo (2) CCTV	Transportation			
MTIP ID	70653		s moving one (1) CCTV camera ⁻ iber Optic cable along Barbur B			0	System Management			
RTP ID		just sou	ith of				Operations			
Ph	nase	Year	Fund Type	Federal	Minimum	Other	Total Amount			
				Amount	Local Match	Amount				
Construction	n	2023	STP - Urban	\$449,242	\$51,418	\$0	\$500,660			
			FY 21-26 Totals	\$449,242	\$51,418	\$0	\$500,660			
			Prior Years' Totals	\$80,757	\$9,243	\$0	\$90,000			
		E	Estimated Project Cost (YOE\$)	\$529,999	\$60,661	\$0	\$590,660			



LEAD AGENCY		Portla	and	Portland						
PROJE	CT NAME	SW Sł	SW Shattuck Rd at OR10 (Portland)							
Proj	ect IDs		Projec	t Description			Project Type			
ODOT KEY	21633		traffic signal to increase visibi			signal heads	Roadway and			
MTIP ID	71187	and pha	ases on Shattuck Road to impro	ive safety at this	s intersection.		bridge			
RTP ID	12095									
Pł	nase	Year	Fund Type	Federal	Minimum	Other	Total Amount			
				Amount	Local Match	Amount				
Preliminary	engineering	2021	HSIP (92.22)	\$180,655	\$15,241	\$0	\$195,896			
Purchase rig	ght of way	2022	HSIP (92.22)	\$33,764	\$2,848	\$0	\$36,612			
Constructio	n	2024	HSIP (92.22)	\$833,893	\$70,350	\$0	\$904,243			
FY 21-26 Totals			\$1,048,312	\$88,439	\$0	\$1,136,751				
	Estimated Project Cost (YOE\$)				\$88,439	\$0	\$1,136,751			

LEAD	AGENCY	Portla	Portland							
PROJEC		Trans	Transportation Demand Management (Portland)							
Proje	ect IDs		Projec	t Description			Project Type			
ODOT KEY	21593	Throug	h the Metro RTO program Port	land will condu	ct outreach and	d education to	Transportation			
MTIP ID	71067		residents on available bike/pe (2019-21 RFFA Award) Keys 20			atives and	System Management			
RTP ID							Operations			
Pł	nase	Year	Fund Type	Federal Amount	Minimum Local Match	Other Amount	Total Amount			
Other		2022	TA - URBAN	\$40,000	\$4,578	\$0	\$44,578			
Other		2022	STBG-URBAN	\$126,400	\$14,467	\$0	\$140,867			
FY 21-26 Totals				\$166,400	\$19,045	\$0	\$185 <i>,</i> 445			
		E	stimated Project Cost (YOE\$)	\$166,400	\$19,045	\$0	\$185,445			

LEAD	AGENCY	Portla	and							
PROJEC	PROJECT NAME		W Burnside at SW St Clair Ave (Portland)							
Proje	ect IDs		Projec	t Description			Project Type			
ODOT KEY	21624	Install a	a pedestrian hybrid beacon to i	ncrease pedest	rian crossing sa	fety.	Roadway and			
MTIP ID	71178						bridge			
RTP ID	10250									
Pł	nase	Year	Fund Type	Federal	Minimum	Other	Total Amount			
				Amount	Local Match	Amount				
Preliminary	engineering	2021	HSIP (92.22)	\$105,712	\$8,918	\$0	\$114,630			
Constructio	n	2023	HSIP (92.22)	\$463,176	\$39,075	\$0	\$502,251			
FY 21-26 Totals				\$568,888	\$47,993	\$0	\$616,881			
		E	stimated Project Cost (YOE\$)	\$568,888	\$47,993	\$0	\$616,881			



LEAD AGENCY		Sher	wood				
PROJEC	CT NAME	Ceda	Creek/Tonquin Trail: OR99W	- SW Pine St			
Proje	ect IDs		Projec	t Description			Project Type
ODOT KEY	18026		uct a multi-modal travel corrido	or within Sherw	ood between C	R99W and	Trail
MTIP ID	70480	SW Pin	e Street.				
RTP ID	10701						
Ph	nase	Year	Fund Type	Federal	Minimum	Other	Total Amount
				Amount	Local Match	Amount	
Constructio	n	2021	CMAQ - URBAN	\$3,750,893	\$429,306	\$0	\$4,180,199
FY 21-26 Totals				\$3,750,893	\$429,306	\$0	\$4,180,199
Prior Years'				\$1,208,501	\$138,318	\$0	\$1,346,819
		E	Estimated Project Cost (YOE\$)	\$4,959,394	\$567,624	\$0	\$5,527,018

LEAD	LEAD AGENCY		RT							
PROJEC	PROJECT NAME		SMART Bus and Bus Facilities (Capital) 2021							
Project IDs			Project	Description			Project Type			
ODOT KEY	20871	Bus an	d Bus Facility Upgrades	Transit						
MTIP ID	70901									
RTP ID		_								
Pł	nase	Year	Fund Type	Federal	Minimum	Other	Total Amount			
				Amount	Local Match	Amount				
Transit		2021	5339 FTA Bus & Bus Facilities	\$80,000	\$20,000	\$0	\$100,000			
FY 21-26 Totals				\$80,000	\$20,000	\$0	\$100,000			
		E	Estimated Project Cost (YOE\$)	\$80,000	\$20,000	\$0	\$100,000			

LEAD AGENCY		SMA	RT							
PROJEC	PROJECT NAME		SMART Bus and Bus Facilities (Capital) 2022							
Proje	ect IDs		Project	t Description			Project Type			
ODOT KEY	22191	Bus an	d Bus Facility Upgrades		Transit					
MTIP ID	71139									
RTP ID										
Ph	nase	Year	Fund Type	Federal	Minimum	Other	Total Amount			
				Amount	Local Match	Amount				
Transit		2022	5339 FTA Bus & Bus Facilities	\$80,000	\$20,000	\$0	\$100,000			
			FY 21-26 Totals	\$80,000	\$20,000	\$0	\$100,000			
		E	Estimated Project Cost (YOE\$)	\$80,000	\$20,000	\$0	\$100,000			



LEAD AGENCY		SMA	SMART							
PROJEC	T NAME	SMA	SMART Bus and Bus Facilities (Capital) 2023							
Proje	ect IDs		Project	t Description			Project Type			
ODOT KEY	22194	Bus an	d Bus Facility Upgrades				Transit			
MTIP ID	71140									
RTP ID										
Ph	ase	Year	Fund Type	Federal	Minimum	Other	Total Amount			
				Amount	Local Match	Amount				
Transit		2023	5339 FTA Bus & Bus Facilities	\$80,000	\$20,000	\$0	\$100,000			
			FY 21-26 Totals	\$80,000	\$20,000	\$0	\$100,000			
		E	Estimated Project Cost (YOE\$)	\$80,000	\$20,000	\$0	\$100,000			

LEAD AGENCY		SMA	RT						
PROJEC	PROJECT NAME		SMART Bus and Bus Facilities (Capital) 2024						
Proje	ect IDs		Project	Description			Project Type		
ODOT KEY	22197	Bus an	d Bus Facility Upgrades				Transit		
MTIP ID	71141								
RTP ID									
Ph	nase	Year	Fund Type	Federal	Minimum	Other	Total Amount		
				Amount	Local Match	Amount			
Transit		2024	5339 FTA Bus & Bus Facilities	\$80,000	\$20,000	\$0	\$100,000		
FY 21-26 Totals \$80,000 \$20						\$0	\$100,000		
		E	Estimated Project Cost (YOE\$)	\$80,000	\$20,000	\$0	\$100,000		

LEAD AGENCY		SMA	RT							
PROJEC	CT NAME	SMAF	SMART Bus Purchase/PM/Amenities and Technology 2020							
Proje	ect IDs		Projec	t Description			Project Type			
ODOT KEY	20873 Maintenance and Bus Fleet Replacement and Software						Transit			
MTIP ID	70903									
RTP ID	11109									
Pł	nase	Year	Fund Type	Federal	Minimum	Other	Total Amount			
				Amount	Local Match	Amount				
Transit		2021	5307	\$417,404	\$104,351	\$0	\$521,755			
FY 21-26 Totals				\$417,404	\$104,351	\$0	\$521,755			
		E	Estimated Project Cost (YOE\$)	\$417,404	\$104,351	\$0	\$521,755			



LEAD	AGENCY	SMAR	RT							
PROJEC	CT NAME	SMAR	SMART Bus Purchase/PM/Amenities and Technology 2021							
Proje	ect IDs		Projec	t Description			Project Type			
ODOT KEY	20874	Mainte	Maintenance and Bus Fleet Replacement and Software							
MTIP ID	70904									
RTP ID		_								
Ph	nase	Year	Fund Type	Federal	Minimum	Other	Total Amount			
				Amount	Local Match	Amount				
Transit		2021	5307	\$298,758	\$74,690	\$0	\$373,448			
			FY 21-26 Totals	\$298,758	\$74,690	\$0	\$373,448			
		E	stimated Project Cost (YOE\$)	\$298,758	\$74,690	\$0	\$373,448			

LEAD AGENCY		SMAF	RT							
PROJE	CT NAME	SMAR	SMART Bus Purchase/PM/Amenities and Technology 2022							
Proj	ect IDs		Project Description							
ODOT KEY	22192	Mainte	nance and Bus Fleet Replaceme	Transit						
MTIP ID	71144									
RTP ID										
Pł	nase	Year	Fund Type	Federal Amount	Minimum Local Match	Other Amount	Total Amount			
Transit		2022	5307 (FF91 - 80/20)	\$298,758	\$74,690	\$0	\$373,448			
		· · ·	FY 21-26 Totals	\$298,758	\$74,690	\$0	\$373,448			
		E	stimated Project Cost (YOE\$)	\$298,758	\$74,690	\$0	\$373,448			

LEAD	AGENCY	SMA	SMART							
PROJEC	CT NAME	SMART Bus Purchase/PM/Amenities and Technology 2023								
Proje	ect IDs			Project Type						
ODOT KEY	22195	Mainte	nance and Bus Fleet Replacement	Transit						
MTIP ID	71145									
RTP ID										
Pł	nase	Year	Fund Type	Federal	Minimum	Other	Total Amount			
				Amount	Local Match	Amount				
Transit		2023	5307 (FF91 - 80/20)	\$298,758	\$74,690	\$0	\$373,448			
			FY 21-26 Totals	\$298,758	\$74,690	\$0	\$373,448			
		E	stimated Project Cost (YOE\$)	\$298,758	\$74,690	\$0	\$373,448			



LEAD /	AGENCY	SMA	SMART							
PROJEC	CT NAME	SMART Bus Purchase/PM/Amenities and Technology 2024								
Proje	ect IDs		Projec	t Description			Project Type			
ODOT KEY	22198	Mainte		Transit						
MTIP ID	71146	_								
RTP ID										
Ph	lase	Year	Fund Type	Federal	Minimum	Other	Total Amount			
				Amount	Local Match	Amount				
Transit		2024	5307 (FF91 - 80/20)	\$298,758	\$74,690	\$0	\$373,448			
			FY 21-26 Totals	\$298,758	\$74,690	\$0	\$373,448			
		E	stimated Project Cost (YOE\$)	\$298,758	\$74,690	\$0	\$373,448			

LEAD	AGENCY	SMA	RT							
PROJEC		SMAF	SMART Senior and Disabled Program (2021)							
Proje	ect IDs		Projec	t Description			Project Type			
ODOT KEY	20868	Service	s and Facility Improvements for	ers	Transit					
MTIP ID	70898									
RTP ID										
Pł	nase	Year	Fund Type	Federal Amount	Minimum Local Match	Other Amount	Total Amount			
Transit		2021	5310 (80/20)	\$41,000	\$10,250	\$0	\$51,250			
			FY 21-26 Totals	\$41,000	\$10,250	\$0	\$51,250			
				4	4	4	4			
		E	stimated Project Cost (YOE\$)	\$41,000	\$10,250	\$0	\$51,250			

LEAD AGENCY		SMA	RT						
PROJEC	CT NAME	SMAF	SMART Senior and Disabled Program (2022)						
Proje	ect IDs		Projec	t Description			Project Type		
ODOT KEY	22190	Service	s and Facility Improvements fo	r Elderly and Di	sabled Custome	ers	Transit		
MTIP ID	71134								
RTP ID									
Pł	nase	Year	Fund Type	Federal	Minimum	Other	Total Amount		
				Amount	Local Match	Amount			
Transit		2022	5310 (80/20)	\$41,000	\$10,250	\$0	\$51,250		
			FY 21-26 Totals	\$41,000	\$10,250	\$0	\$51,250		
		E	stimated Project Cost (YOE\$)	\$41,000	\$10,250	\$0	\$51,250		



LEAD AGENCY		SMAF	RT						
PROJEC	T NAME	SMAR	SMART Senior and Disabled Program (2023)						
Proje	ect IDs		Projec	t Description			Project Type		
ODOT KEY	22193	Service	s and Facility Improvements for	r Elderly and Di	sabled Custome	ers	Transit		
MTIP ID	71135	-							
RTP ID									
Ph	ase	Year	Fund Type	Federal	Minimum	Other	Total Amount		
				Amount	Local Match	Amount			
Transit		2023	5310 (80/20)	\$41,000	\$10,250	\$0	\$51,250		
FY 21-26 Tota			FY 21-26 Totals	\$41,000	\$10,250	\$0	\$51,250		
		E	stimated Project Cost (YOE\$)	\$41,000	\$10,250	\$0	\$51,250		

LEAD AGENCY		SMAF	RT							
PROJEC	CT NAME	SMAR	SMART Senior and Disabled Program (2024)							
Proje	ect IDs		Project	t Description			Project Type			
ODOT KEY	22196	Service	s and Facility Improvements for	ers	Transit					
MTIP ID	71136									
RTP ID										
Pł	nase	Year	Fund Type	Federal Amount	Minimum Local Match	Other Amount	Total Amount			
Transit		2024	5310 (80/20)	\$41,000	\$10,250	\$0	\$51,250			
			FY 21-26 Totals	\$41,000	\$10,250	\$0	\$51,250			
		E	stimated Project Cost (YOE\$)	\$41,000	\$10,250	\$0	\$51,250			

LEAD AGENCY		Tigaro	Tigard							
PROJEC	CT NAME	Fanno	Fanno Crk Trail: Woodard Pk to Bonita Rd/85th Ave - Tualatin BR							
Proje	ect IDs		Projec	t Description			Project Type			
ODOT KEY	19327		his project will construct four sections of the Fanno Creek Trail from Woodward Trail							
MTIP ID	70690	Park to	Bonita Road and 85th Avenue	to Tualatin Rive	r Bridge in Tiga	rd.				
RTP ID	10766									
Ph	nase	Year	Fund Type	Federal	Minimum	Other	Total Amount			
				Amount	Local Match	Amount				
Construction	n	2021	OTHER - LOCAL	\$0	\$0	\$2,436,637	\$2,436,637			
Construction	n	2021	CMAQ - URBAN	\$3,000,000	\$343,363	\$0	\$3,343,363			
FY 21-26 Totals				\$3,000,000	\$343,363	\$2,436,637	\$5,780,000			
			Prior Years' Totals	\$1,401,236	\$160,378	\$100,000	\$1,661,614			
		E	stimated Project Cost (YOE\$)	\$4,401,236	\$503,741	\$2,536,637	\$7,441,614			



LEAD AGENCY		Tigaro	d							
PROJECT NAME		North	North Dakota Street: Fanno Creek Bridge							
Project IDs			Project Description							
ODOT KEY	20488	Constru	Construct a new single span bridge on the same alignment. Raise the vertical							
MTIP ID	70979	grade lii	grade line to improve site distance approaching the railroad crossing.							
RTP ID										
Pł	Phase		Fund Type	Federal	Minimum	Other	Total Amount			
				Amount	Local Match	Amount				
Purchase rig	Purchase right of way		STBG - STATE	\$385,839	\$44,161	\$0	\$430,000			
Construction		2023	STBG - STATE	\$2,170,524	\$248,426	\$907,940	\$3,326,890			
			FY 21-26 Totals	\$2,556,363	\$292,587	\$907,940	\$3,756,890			
			Prior Years' Totals	\$958,316	\$109,684	\$0	\$1,068,000			
		E	stimated Project Cost (YOE\$)	\$3,514,679	\$402,271	\$907,940	\$4,824,890			

LEAD AGENCY		Tigard								
PROJECT NAME		Red R	Red Rock Creek Tr Alignment Study: Fanno Ck Tr-SW 64th							
Project IDs			Project Description							
ODOT KEY	22136		Implement the Red Rock Trail alignment feasibility study from Fanno Creek Trail							
MTIP ID	71100		to SW 64th Street (approximately 2 miles) to identify and evaluate preliminary Transportation alignments easement requirements develop preliminary cost assessments.							
RTP ID	12008									
Phase		Year	Fund Type	Federal Amount	Minimum Local Match	Other Amount	Total Amount			
Planning		2022	STBG-URBAN	\$314,055	\$35,945	\$0	\$350,000			
FY 21-26 Totals			\$314,055	\$35,945	\$0	\$350,000				
Estimated Project Cost (YOE\$)				\$314,055	\$35,945	\$0	\$350,000			

LEAD AGENCY		TriMet								
PROJECT NAME		5307	5307 Mass Transit Vehicle Replacement - IFY 2020							
Project IDs			Project Description							
ODOT KEY	TBD3		The ODOT funding program will fund 3 replacement buses for TriMet to help Trans							
MTIP ID	71232	ensure	ensure the fleet is maintained in good condition							
RTP ID	10928									
Ph	nase	Year	Fund Type	Federal	Minimum	Other	Total Amount			
				Amount	Local Match	Amount				
Transit		2021	STBG - STATE	\$1,564,939	\$179,114	\$0	\$1,744,053			
			FY 21-26 Totals	\$1,564,939	\$179,114	\$0	\$1,744,053			
		E	stimated Project Cost (YOE\$)	\$1,564,939	\$179,114	\$0	\$1,744,053			



		F	stimated Project Cost (YOE\$)	\$2,506,749	\$286,909	\$0	\$2,793,658		
FY 21-26 Totals				\$2,506,749	\$286,909	\$0	\$2,793,658		
Transit		2021	STBG-URBAN	\$2,506,749	\$286,909	\$0	\$2,793,658		
Phase		Year	Fund Type	Federal Amount	Minimum Local Match	Other Amount	Total Amount		
RTP ID		1							
MTIP ID	70928	Exchang	xchange)						
ODOT KEY	20842		Capital Maintenance For Bus and Rail (Regional Flexible Fund Allocation Fund						
Project IDs			Project Type						
PROJECT NAME		Bus and Rail Preventive Maintenance (RFFA-2021)							
LEAD AGENCY		TriMet							

LEAD AGENCY		TriMet								
PROJECT NAME		Electi	Electric Bus Purchase (Metro Fund Exchange)							
Project IDs			Project Description							
ODOT KEY	22188	Alterna	Alternative Fuel Transit Buses							
MTIP ID	71217									
RTP ID										
Ph	nase	Year	Fund Type	Federal	Minimum	Other	Total Amount			
				Amount	Local Match	Amount				
Transit		2023	CMAQ - URBAN	\$4,946,372	\$566,134	\$0	\$5,512,506			
			FY 21-26 Totals	\$4,946,372	\$566,134	\$0	\$5,512,506			
		E	Estimated Project Cost (YOE\$)	\$4,946,372	\$566,134	\$0	\$5,512,506			

LEAD AGENCY		TriMet							
PROJECT NAME		HCT and Project Development Bond Payment (FFY 2021)							
Project IDs			Project Type						
ODOT KEY	20834		HCT bond payment for 2020. Amount combines identified bond payments fromTransitResolution 08-3942 and 10-4185 17-4800 17-4848 which provide the federal totalof \$21,390,000 for 2021.						
MTIP ID	70921								
RTP ID									
Ph	Phase		Fund Type	Federal	Minimum	Other	Total Amount		
				Amount	Local Match	Amount			
Transit		2021	CMAQ - URBAN	\$11,000,000	\$1,258,999	\$0	\$12,258,999		
Transit		2021	STBG-URBAN	\$10,390,000	\$1,189,182	\$0	\$11,579,182		
			FY 21-26 Totals	\$21,390,000	\$2,448,181	\$0	\$23,838,181		
		E	stimated Project Cost (YOE\$)	\$21,390,000	\$2,448,181	\$0	\$23,838,181		



LEAD AGENCY		TriMet	TriMet							
PROJE	CT NAME	HCT and	HCT and Project Development Bond Payment (FFY 2022)							
Project IDs			Projec	t Description			Project Type			
ODOT KEY	22148	Payment	Payment to a high capacity transit (HCT) and project development bond							
MTIP ID	71121	administe	ered by TriMet.							
RTP ID										
Pł	nase	Year	Fund Type	Federal	Minimum	Other	Total Amount			
				Amount	Local Match	Amount				
Other		2022	STBG-URBAN	\$10,830,000	\$1,239,542	\$0	\$12,069,542			
Other		2022	CMAQ - URBAN	\$11,000,000	\$1,258,999	\$0	\$12,258,999			
FY 21-26 Totals				\$21,830,000	\$2,498,541	\$0	\$24,328,541			
		Est	timated Project Cost (YOE\$)	\$21,830,000	\$2,498,541	\$0	\$24,328,541			

LEAD AGENCY		TriMe	TriMet							
PROJEC		HCT a	HCT and Project Development Bond Payment (FFY 2023)							
Project IDs			Projec	ct Description			Project Type			
ODOT KEY	22149	Paymer	nt to a high capacity transit (H	Transit						
MTIP ID	71122	adminis	tered by TriMet.							
RTP ID										
Pł	nase	Year	Fund Type	Federal Amount	Minimum Local Match	Other Amount	Total Amount			
Other		2023	STBG-URBAN	\$10,840,000	\$1,240,687	\$0	\$12,080,687			
Other		2023	CMAQ - URBAN	\$11,000,000	\$1,258,999	\$0	\$12,258,999			
FY 21-26 Totals				\$21,840,000	\$2,499,686	\$0	\$24,339,686			
		E	stimated Project Cost (YOE\$)	\$21,840,000	\$2,499,686	\$0	\$24,339,686			

LEAD	AGENCY	TriMe	et							
PROJEC	CT NAME	HCT a	HCT and Project Development Bond Payment (FFY 2024)							
Project IDs			Projec	ct Description			Project Type			
ODOT KEY	22150	Payme	nt to a high capacity transit (H	ond	Transit					
MTIP ID	71123	adminis	tered by TriMet.							
RTP ID										
Pł	nase	Year	Fund Type	Federal	Minimum	Other	Total Amount			
				Amount	Local Match	Amount				
Other		2024	CMAQ - URBAN	\$11,000,000	\$1,258,999	\$0	\$12,258,999			
Other		2024	STBG-URBAN	\$10,800,000	\$1,236,108	\$0	\$12,036,108			
FY 21-26 Totals				\$21,800,000	\$2,495,107	\$0	\$24,295,107			
		E	stimated Project Cost (YOE\$)	\$21,800,000	\$2,495,107	\$0	\$24,295,107			



LEAD AGENCY		TriM	et							
PROJEC	CT NAME	MAX	MAX Red Line Extension & Reliability Improvements							
Proje	ect IDs		Project Description							
ODOT KEY	TBD1	Extend	MAX Red Line from Beaverton	Transit						
MTIP ID	71230		ngle track sections near Gatew gured station plus construct ne	• •		•				
RTP ID	10922	Gatewa	iy.							
Pł	nase	Year	Fund Type	Federal	Minimum	Other	Total Amount			
				Amount	Local Match	Amount				
Purchase rig	ght of way	2021	5309 (50/50)	\$765,435	\$765,435	\$0	\$1,530,870			
Preliminary	engineering	2021	STBG-URBAN	\$4,000,000	\$457,818	\$13,726,182	\$18,184,000			
Constructio	n	2021	Local - Port of Portland	\$0	\$0	\$1,000,000	\$1,000,000			
Constructio	n	2021	5309 (53.27%)	\$99,234,564	\$0	\$86,050,566	\$185,285,130			
FY 21-26 Totals				\$103,999,999	\$1,223,253	100,776,748	\$206,000,000			
Estimated Project Cost (YOE\$) \$103,999,999 \$1,223,253 100,776,						100,776,748	\$206,000,000			

LEAD AGENCY		TriMe	et							
PROJEC		Portla	Portland Milwaukie Light Rail							
Proje	ect IDs		Projec	t Description			Project Type			
ODOT KEY	22187		ning funding for the 7.3 miles o	f double tracke	d light rail align	ment; per	Transit			
MTIP ID	71216	FFGA.								
RTP ID										
Pł	nase	Year	Fund Type	Federal Amount	Minimum Local Match	Other Amount	Total Amount			
Transit		2021	5309 (55.88%)	\$20,464,288	\$16,157,559	\$0	\$36,621,847			
			FY 21-26 Totals	\$20,464,288	\$16,157,559	\$0	\$36,621,847			
		E	stimated Project Cost (YOE\$)	\$20,464,288	\$16,157,559	\$0	\$36,621,847			

LEAD /	AGENCY	TriM	et						
PROJEC		Preve	Preventive Maintenance (2019 HIP Fund Exchange)						
Project IDs			Projec	t Description			Project Type		
ODOT KEY	TBD7	Metro	2019 HIP fund exchange with T	riMet for preve	ntative mainte	nance needs	Transit		
MTIP ID	71236		36755) MAX system track main nance Bus facility and MAX stat		, 0	0			
RTP ID	11335	facility	maintenance expenses.	·					
Ph	lase	Year	Fund Type	Federal	Minimum	Other	Total Amount		
				Amount	Local Match	Amount			
Transit		2021	STBG-URBAN	\$3,305,682	\$378,350	\$0	\$3,684,032		
FY 21-26 Totals				\$3,305,682	\$378,350	\$0	\$3,684,032		
Estimated Project Cost (YOE				\$3,305,682	\$378,350	\$0	\$3,684,032		



LEAD /	AGENCY	TriMe	TriMet						
PROJEC	CT NAME	Risk R	Risk Ranking and Data Validation for Grade Crossing						
Proje	ect IDs		Projec	t Description			Project Type		
ODOT KEY	TBD8	-	a risk ranking evaluation tool for		Transit				
MTIP ID	71238		uding upgrading cameras to document risks and incidents at grade crossings on /IAX light rail system.						
RTP ID	10927		G ,						
Ph	lase	Year	Fund Type	Federal	Minimum	Other	Total Amount		
				Amount	Local Match	Amount			
Transit		2021	5312 (80%)	\$825,506	\$206,377	\$43,623	\$1,075,506		
FY 21-26 Totals			\$825,506	\$206,377	\$43,623	\$1,075,506			
Estimated Project Cost (YOE				\$825,506	\$206,377	\$43,623	\$1,075,506		

LEAD AGENCY		TriM	et							
PROJEC	PROJECT NAME		TriMet Bus and Rail Preventive Maintenance (2021)							
Proje	ect IDs		Projec	t Description			Project Type			
ODOT KEY	20823	Capita	Maintenance For Bus And Rail		Transit					
MTIP ID	70910									
RTP ID		_								
Pł	nase	Year	Fund Type	Federal Amount	Minimum Local Match	Other Amount	Total Amount			
Transit		2021	5307 (FF91 - 80/20)	\$41,348,348	\$10,337,087	\$0	\$51,685,435			
			FY 21-26 Totals	\$41,348,348	\$10,337,087	\$0	\$51,685,435			
		E	Estimated Project Cost (YOE\$)	\$41,348,348	\$10,337,087	\$0	\$51,685,435			

LEAD AGENCY		TriM	et						
PROJEC	CT NAME	TriMe	et Bus and Rail Preventive Mai	ntenance (2021	.)				
Project IDs			Projec	t Description			Project Type		
ODOT KEY	20829	Capital	Maintenance For Bus And Rail				Transit		
MTIP ID	70916								
RTP ID									
Pł	nase	Year	Fund Type	Federal Amount	Minimum Local Match	Other Amount	Total Amount		
Transit		2021	5337	\$25,333,200	\$6,333,300	\$0	\$31,666,500		
FY 21-26 Totals			\$25,333,200	\$6,333,300	\$0	\$31,666,500			
Estimated Project Cost (YOE\$)				\$25,333,200	\$6,333,300	\$0	\$31,666,500		



LEAD /	AGENCY	TriMe	et						
PROJEC	CT NAME	TriMe	TriMet Bus and Rail Preventive Maintenance (2022)						
Proje	ect IDs		Projec	t Description			Project Type		
ODOT KEY	22177	Capital	Maintenance For Bus And Rail				Transit		
MTIP ID	71206	_							
RTP ID									
Ph	lase	Year	Fund Type	Federal	Minimum	Other	Total Amount		
				Amount	Local Match	Amount			
Transit		2022	5307 (FF91 - 80/20)	\$42,175,315	\$10,543,829	\$0	\$52,719,144		
			FY 21-26 Totals	\$42,175,315	\$10,543,829	\$0	\$52,719,144		
Estimated Project Cost (YO				\$42,175,315	\$10,543,829	\$0	\$52,719,144		

LEAD	AGENCY	TriMe	et							
PROJEC		TriMe	TriMet Bus and Rail Preventive Maintenance (2022)							
Proje	ect IDs		Projec	ct Description			Project Type			
ODOT KEY	22180	Capital	Maintenance For Bus And Rail				Transit			
MTIP ID	71209									
RTP ID										
Pł	nase	Year	Fund Type	Federal Amount	Minimum Local Match	Other Amount	Total Amount			
Transit		2022	5337	\$25,839,864	\$6,459,966	\$0	\$32,299,830			
			FY 21-26 Totals	\$25,839,864	\$6,459,966	\$0	\$32,299,830			
		E	stimated Project Cost (YOE\$)	\$25,839,864	\$6,459,966	\$0	\$32,299,830			



LEAD /	AGENCY	TriM	et						
PROJEC	CT NAME	TriMe	TriMet Bus and Rail Preventive Maintenance (2023)						
Proje	ect IDs		Projec	ct Description			Project Type		
ODOT KEY	22178	Capital	Maintenance For Bus And Rail	l			Transit		
MTIP ID	71207	-							
RTP ID									
Ph	lase	Year	Fund Type	Federal	Minimum	Other	Total Amount		
				Amount	Local Match	Amount			
Transit		2023	5307 (FF91 - 80/20)	\$43,018,821	\$10,754,705	\$0	\$53,773,526		
FY 21-26 Totals				\$43,018,821	\$10,754,705	\$0	\$53,773,526		
	Estimated Project Cost (Y				\$10,754,705	\$0	\$53,773,526		

LEAD /	AGENCY	TriM	et							
PROJEC	T NAME	TriMe	TriMet Bus and Rail Preventive Maintenance (2023)							
Proje	ect IDs		Projec	t Description			Project Type			
ODOT KEY	22181	Capital	Maintenance For Bus And Rail				Transit			
MTIP ID	71210	_								
RTP ID		_								
Ph	lase	Year	Fund Type	Federal Amount	Minimum Local Match	Other Amount	Total Amount			
Transit		2023	5337	\$26,356,662	\$6,589,166	\$0	\$32,945,828			
			FY 21-26 Totals	\$26,356,662	\$6,589,166	\$0	\$32,945,828			
		E	Estimated Project Cost (YOE\$)	\$26,356,662	\$6,589,166	\$0	\$32,945,828			



LEAD A	LEAD AGENCY		TriMet							
PROJEC	CT NAME	TriMe	TriMet Bus and Rail Preventive Maintenance (2024)							
Proje	ect IDs		Projec	t Description			Project Type			
ODOT KEY 22179 Capital Maintenance For Bus And Ra							Transit			
MTIP ID	71208									
RTP ID										
Ph	lase	Year	Fund Type	Federal	Minimum	Other	Total Amount			
				Amount	Local Match	Amount				
Transit		2024	5307 (FF91 - 80/20)	\$43,879,198	\$10,969,800	\$0	\$54,848,998			
FY 21-26 Totals				\$43,879,198	\$10,969,800	\$0	\$54,848,998			
		E	stimated Project Cost (YOE\$)	\$43,879,198	\$10,969,800	\$0	\$54,848,998			

LEAD AGENCY		TriMet							
PROJECT NAME		TriMet Bus and Rail Preventive Maintenance (2024)							
Project IDs		Projec	ct Description			Project Type			
ODOT KEY 22182 Capital Maintenance For Bus And F						Transit			
71211									
lase	Year	Fund Type	Federal Amount	Minimum Local Match	Other Amount	Total Amount			
	2024	5337	\$26,883,795	\$6,720,949	\$0	\$33,604,744			
		FY 21-26 Totals	\$26,883,795	\$6,720,949	\$0	\$33,604,744			
	F	Estimated Project Cost (YOES)	\$26 883 795	\$6 720 949	ŚŊ	\$33,604,744			
	T NAME ect IDs 22182 71211	T NAME TriMe ect IDs Capital 22182 Capital 71211 Year pase Year 2024	TriMet Bus and Rail Preventive Mai TriMet Bus and Rail Preventive Mai Project 22182 71211 Project Project <th< td=""><td>TriMet Bus and Rail Preventive Maintenance (2024 Project Description 22182 Capital Maintenance For Bus And Rail 71211 Federal Amount asse Year Fund Type 2024 5337 \$26,883,795 FY 21-26 Totals \$26,883,795</td><td>TriMet Bus and Rail Preventive Maintenance (2024) Project Description 22182 Capital Maintenance For Bus And Rail 71211 Federal Minimum Mase Year Fund Type Federal Minimum 2024 5337 \$26,883,795 \$6,720,949 FY 21-26 Totals \$26,883,795 \$6,720,949</td><td>TriMet Bus and Rail Preventive Maintenance (2024) Project Description 22182 Capital Maintenance For Bus And Rail 71211 asse Year Fund Type Federal Amount Minimum Local Match Other Amount 2024 5337 \$26,883,795 \$6,720,949 \$0 FY 21-26 Totals \$26,883,795 \$6,720,949 \$0</td></th<>	TriMet Bus and Rail Preventive Maintenance (2024 Project Description 22182 Capital Maintenance For Bus And Rail 71211 Federal Amount asse Year Fund Type 2024 5337 \$26,883,795 FY 21-26 Totals \$26,883,795	TriMet Bus and Rail Preventive Maintenance (2024) Project Description 22182 Capital Maintenance For Bus And Rail 71211 Federal Minimum Mase Year Fund Type Federal Minimum 2024 5337 \$26,883,795 \$6,720,949 FY 21-26 Totals \$26,883,795 \$6,720,949	TriMet Bus and Rail Preventive Maintenance (2024) Project Description 22182 Capital Maintenance For Bus And Rail 71211 asse Year Fund Type Federal Amount Minimum Local Match Other Amount 2024 5337 \$26,883,795 \$6,720,949 \$0 FY 21-26 Totals \$26,883,795 \$6,720,949 \$0			

LEAD AGENCY		TriM	et								
PROJECT NAME		TriMe	TriMet Bus Purchase (2021)								
Proje	Project IDs		Projec	t Description			Project Type				
ODOT KEY	20820	Bus Pu	rchase	Transit							
MTIP ID	70907										
RTP ID											
Ph	lase	Year	Fund Type	Federal Amount	Minimum Local Match	Other Amount	Total Amount				
Transit		2021	5339 FTA Bus & Bus Facilities	\$3,433,101	\$858,275	\$0	\$4,291,376				
			FY 21-26 Totals	\$3,433,101	\$858,275	\$0	\$4,291,376				
		E	Estimated Project Cost (YOE\$)	\$3,433,101	\$858,275	\$0	\$4,291,376				



LEAD AGENCY		TriM	et							
PROJECT NAME		TriMe	TriMet Bus Purchase (2022)							
Proje	ect IDs		Project	t Description			Project Type			
ODOT KEY 22174 Bus Purchase							Transit			
MTIP ID	71203									
RTP ID										
Pł	nase	Year	Fund Type	Federal	Minimum	Other	Total Amount			
				Amount	Local Match	Amount				
Transit		2022	5339 FTA Bus & Bus Facilities	\$3,433,101	\$858,275	\$0	\$4,291,376			
FY 21-26 Totals			\$3,433,101	\$858,275	\$0	\$4,291,376				
		6	Estimated Project Cost (YOE\$)	\$3,433,101	\$858,275	\$0	\$4,291,376			

LEAD AGENCY		TriM	et							
PROJECT NAME		TriMe	TriMet Bus Purchase (2023)							
Proje	ect IDs		Project	Description			Project Type			
ODOT KEY 22175 Bus Purchase							Transit			
MTIP ID	71204	_								
RTP ID										
Ph	nase	Year	Fund Type	Federal	Minimum	Other	Total Amount			
				Amount	Local Match	Amount				
Transit		2023	5339 FTA Bus & Bus Facilities	\$3,433,101	\$858,275	\$0	\$4,291,376			
			FY 21-26 Totals	\$3,433,101	\$858,275	\$0	\$4,291,376			
		E	Estimated Project Cost (YOE\$)	\$3,433,101	\$858,275	\$0	\$4,291,376			

LEAD A	LEAD AGENCY		et								
PROJECT NAME		TriMe	TriMet Bus Purchase (2024)								
Proje	ect IDs		Projec	t Description			Project Type				
ODOT KEY	22176	Bus Pu	rchase	Transit							
MTIP ID	71205										
RTP ID											
Ph	lase	Year	Fund Type	Federal	Minimum	Other	Total Amount				
				Amount	Local Match	Amount					
Transit		2024	5339 FTA Bus & Bus Facilities	\$3,433,101	\$858,275	\$0	\$4,291,376				
FY 21-26 Totals				\$3,433,101	\$858,275	\$0	\$4,291,376				
		E	Estimated Project Cost (YOE\$)	\$3,433,101	\$858,275	\$0	\$4,291,376				



LEAD A	AGENCY	TriMe	et						
PROJEC	CT NAME	TriMet Elderly and Disabled Program (2020)							
Proje	ect IDs		Projec	t Description			Project Type		
ODOT KEY	20837	Service	s And Facility Improvements In	Excess Of ADA	Requirements				
MTIP ID 70924									
RTP ID									
Ph	lase	Year	Fund Type	Federal	Minimum	Other	Total Amount		
				Amount	Local Match	Amount			
Transit		2021	5310 (80/20)	\$1,957,506	\$489,377	\$0	\$2,446,883		
FY 21-26 T				\$1,957,506	\$489,377	\$0	\$2,446,883		
		E	stimated Project Cost (YOE\$)	\$1,957,506	\$489,377	\$0	\$2,446,883		

LEAD /	AGENCY	TriM	et							
PROJECT NAME		TriMe	TriMet Elderly and Disabled Program (2021)							
Proje	ect IDs		Projec	t Description			Project Type			
ODOT KEY 20838 Services And Facility Improvements In Excess Of ADA Requirements							Transit			
MTIP ID	70925	_								
RTP ID										
Ph	ase	Year	Fund Type	Federal	Minimum	Other	Total Amount			
				Amount	Local Match	Amount				
Transit		2021	5310 (80/20)	\$1,350,863	\$337,716	\$0	\$1,688,579			
			FY 21-26 Totals	\$1,350,863	\$337,716	\$0	\$1,688,579			
		E	stimated Project Cost (YOE\$)	\$1,350,863	\$337,716	\$0	\$1,688,579			

LEAD /	AGENCY	TriM	et							
PROJEC	CT NAME	TriMe	TriMet Elderly and Disabled Program (2022)							
Proje	ect IDs		Projec	t Description			Project Type			
ODOT KEY	22183	Service	es And Facility Improvements In	Excess Of ADA	Requirements		Transit			
MTIP ID	71212									
RTP ID		-								
Ph	nase	Year	Fund Type	Federal	Minimum	Other	Total Amount			
				Amount	Local Match	Amount				
Transit		2022	5310 (80/20)	\$1,377,880	\$344,470	\$0	\$1,722,350			
FY 21-26 Tota				\$1,377,880	\$344,470	\$0	\$1,722,350			
		E	Estimated Project Cost (YOE\$)	\$1,377,880	\$344,470	\$0	\$1,722,350			



LEAD AGENCY		TriMe	et							
PROJEC	T NAME	TriMe	TriMet Elderly and Disabled Program (2023)							
Proje	ect IDs		Projec	t Description			Project Type			
ODOT KEY 22184 Services And Facility Improvements In Exc					Requirements		Transit			
MTIP ID	71213									
RTP ID										
Ph	ase	Year	Fund Type	Federal	Minimum	Other	Total Amount			
				Amount	Local Match	Amount				
Transit		2023	5310 (80/20)	\$1,405,437	\$351,359	\$0	\$1,756,796			
FY 21-26 Total				\$1,405,437	\$351,359	\$0	\$1,756,796			
		E	stimated Project Cost (YOE\$)	\$1,405,437	\$351,359	\$0	\$1,756,796			

LEAD AGENCY		TriMe	t							
PROJEC	CT NAME	TriMet	TriMet Elderly and Disabled Program (2024)							
Proje	ect IDs		Projec	t Description			Project Type			
ODOT KEY	22185	Services	And Facility Improvements In	Excess Of ADA	Requirements		Transit			
MTIP ID	71214									
RTP ID										
Pł	nase	Year	Fund Type	Federal Amount	Minimum Local Match	Other Amount	Total Amount			
Transit		2024	5310 (80/20)	\$1,433,546	\$358,387	\$0	\$1,791,933			
FY 21-26 Totals				\$1,433,546	\$358,387	\$0	\$1,791,933			
		Es	stimated Project Cost (YOE\$)	\$1,433,546	\$358,387	\$0	\$1,791,933			

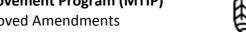
LEAD AGENCY		TriM	et						
PROJEC	CT NAME	TriMe	TriMet Operator Safety & Rider Awareness						
Proje	ect IDs		Projec	t Description			Project Type		
ODOT KEY	22207		elop and disseminate educatior			•	Transit		
MTIP ID	71215		port potential risks to riders and operators and install digital displays at key Insit centers to share information on safety related topics.						
RTP ID	11016		· · · · · · · · · · · · · · · · · · ·						
Pł	nase	Year	Fund Type	Federal	Minimum	Other	Total Amount		
				Amount	Local Match	Amount			
Transit		2021	5312 (72.34%)	\$151,052	\$57,756	\$0	\$208,808		
			FY 21-26 Totals	\$151,052	\$57,756	\$0	\$208,808		
		E	Estimated Project Cost (YOE\$)	\$151,052	\$57,756	\$0	\$208,808		



LEAD	AGENCY	TriMet							
PROJEC		TriMet	TriMet Preventive Maintenance (TOD) 2021						
Proje	ect IDs		Projec	t Description			Project Type		
ODOT KEY	21267		ral fund portion to the annua				Transit		
MTIP ID	71047		evelopment (TOD) STP and Local funds exchange. The Metro STP supports iMet's Preventive Maint 2021 program. 2019-21 RFFA TOD Allocation)						
RTP ID			······································						
Pł	nase	Year	Fund Type	Federal	Minimum	Other	Total Amount		
				Amount	Local Match	Amount			
Other		2021	STBG-URBAN	\$3,393,696	\$388,424	\$0	\$3,782,120		
			FY 21-26 Totals	\$3,393,696	\$388,424	\$0	\$3,782,120		
		Est	imated Project Cost (YOE\$)	\$3,393,696	\$388,424	\$0	\$3,782,120		

LEAD A	AGENCY	TriM	et						
PROJEC	T NAME	TriMe	TriMet TOD Planning for the MAX Red Line Light Rail						
Proje	ect IDs		Projec	t Description			Project Type		
ODOT KEY	TBD2		Oriented Development (TOD)				System/corridor		
MTIP ID	71231		7.8â€mile 10â€&ation west extension of the existing MAX Red Line light rail planning project and the east portion of the same Red Line corridor.						
RTP ID	10855								
Ph	lase	Year	Fund Type	Federal	Minimum	Other	Total Amount		
				Amount	Local Match	Amount			
Planning		2021	TOD Pilot-20005(b)	\$700,000	\$175,000	\$175,000	\$1,050,000		
			FY 21-26 Totals	\$700,000	\$175,000	\$175,000	\$1,050,000		
		E	stimated Project Cost (YOE\$)	\$700,000	\$175,000	\$175,000	\$1,050,000		

LEAD AGENCY		Tuala	itin Hills PRD						
PROJEC	CT NAME	Beave	Beaverton Creek Trail: Westside Trail - SW Hocken Ave						
Proje	ect IDs		Projec	t Description			Project Type		
ODOT KEY	19357		uct a 1.5-mile long 12-foot wide	-		-	Trail		
MTIP ID	70689		lges/boardwalks lighting road right-of-way improvements environmental igation and bicycle/pedestrian amenities and site furnishings.						
RTP ID	10811								
Ph	nase	Year	Fund Type	Federal	Minimum	Other	Total Amount		
				Amount	Local Match	Amount			
Constructio	n	2021	STBG-URBAN	\$3,103,903	\$355,256	\$827,115	\$4,286,274		
Preliminary	engineering	2022	STBG-URBAN	\$589,309	\$67,449	\$0	\$656,758		
			FY 21-26 Totals	\$3,693,212	\$422,705	\$827,115	\$4,943,032		
Prior Years' Totals \$800,000 \$91,564 \$						\$0	\$891,564		
Estimated Project Cost (YOE\$) \$4,493,212 \$514,269 \$827,115							\$5,834,596		

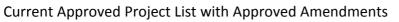




LEAD AGENCY		Washington County							
PROJEC	CT NAME	Aloha	Aloha Access Improvements: OR8 Area Cornelius Pass-SW 160th						
Proje	ect IDs		Projec	t Description			Project Type		
ODOT KEY	22128	Constr	uct sidewalk infills. Add enhand	ed pedestrian o	rossing on SW	185th Ave	Active		
MTIP ID	71095		and complete design realignment of SW Blanton St/SW 185th Ave intersection Tr with a new traffic signal (2022-24 RFFA award)						
RTP ID	10608								
Ph	nase	Year	Fund Type	Federal	Minimum	Other	Total Amount		
				Amount	Local Match	Amount			
Preliminary	engineering	2022	STBG-URBAN	\$1,871,768	\$214,232	\$0	\$2,086,000		
Purchase rig	ght of way	2024	STBG-URBAN	\$323,028	\$36,972	\$0	\$360,000		
Other		2024	STBG-URBAN	\$44,865	\$5,135	\$0	\$50,000		
Constructio	n	2026	STBG-URBAN	\$1,587,898	\$181,742	\$1,522,485	\$3,292,125		
			FY 21-26 Totals	\$3,827,559	\$438,081	\$1,522,485	\$5,788,125		
		E	stimated Project Cost (YOE\$)	\$3,827,559	\$438,081	\$1,522,485	\$5,788,125		

LEAD AGENCY		Wash	Washington County							
PROJEC		Basal	Basalt Creek Ext: Grahams Ferry Rd - Boones Ferry Rd.							
Proje	ect IDs		Projec	t Description			Project Type			
ODOT KEY	19358		the new east-west arterial from		-		Roadway and			
MTIP ID	70789	and pro	wide access between I-5 and th	e Basalt Creek i	ndustrial area.		bridge			
RTP ID	11470									
Pł	nase	Year	Fund Type	Federal	Minimum	Other	Total Amount			
				Amount	Local Match	Amount				
Constructio	n	2021	Local (Wash Co)	\$0	\$0	\$28,173,000	\$28,173,000			
Purchase rig	ght of way	2024	STBG-URBAN	\$2,805,879	\$321,145	\$873 <i>,</i> 976	\$4,001,000			
			FY 21-26 Totals	\$2,805,879	\$321,145	\$29,046,976	\$32,174,000			
			Prior Years' Totals	\$2,757,000	\$315,551	\$0	\$3,072,551			
		E	stimated Project Cost (YOE\$)	\$5,562,879	\$636,696	\$29,046,976	\$35,246,551			

LEAD A	AGENCY	Washing	gton County						
PROJEC		Durham	Rd/Upper Boones Ferry Rd	. OR99W - I-5					
Proje	ect IDs		Projec	t Description			Project Type		
ODOT KEY	18311	Traffic sig	nal upgrades and communic	ation infrastruc	ture at the inte	ersections of	Transportation		
MTIP ID	70647		urham Rd and Upper Boones Ferry Rd from OR99W to I†allowing integration System to the regional traffic signal management system and providing signal timing Management						
RTP ID		changes.					Operations		
Ph	nase	Year	Fund Type	Federal	Minimum	Other	Total Amount		
				Amount	Local Match	Amount			
Construction	n	2021	STP - Urban	\$206,938	\$23,685	\$719,377	\$950,000		
			FY 21-26 Totals	\$206,938	\$23,685	\$719,377	\$950,000		
			Prior Years' Totals	\$793,062	\$90,770	\$31,183	\$915,015		
		Esti	mated Project Cost (YOE\$)	\$1,000,000	\$114,455	\$750,560	\$1,865,015		





LEAD AGENCY		Wash	Washington County						
PROJEC	CT NAME	NW W	NW West Union Rd at Neakahnie Ave (Washington County)						
Proje	ect IDs		Projec	t Description			Project Type		
ODOT KEY	21632	Widen	West Union at Neakahnie and i	install a left tur	n lane to allow t	through	Roadway and		
MTIP ID	71186		ffic to keep moving and give turning vehicle drivers more time to evaluate turns bridge bridg						
RTP ID									
Pł	nase	Year	Fund Type	Federal	Minimum	Other	Total Amount		
				Amount	Local Match	Amount			
Preliminary	engineering	2021	HSIP (92.22)	\$142,773	\$12,045	\$0	\$154,818		
Purchase rig	ght of way	2022	HSIP (92.22)	\$1,455	\$123	\$0	\$1,578		
Constructio	n	2023	HSIP (92.22)	\$854,763	\$72,111	\$0	\$926,874		
			FY 21-26 Totals	\$998,991	\$84,279	\$0	\$1,083,270		
		E	stimated Project Cost (YOE\$)	\$998,991	\$84,279	\$0	\$1,083,270		

LEAD AGENCY		Wash	Washington County						
PROJECT NAME		US26	US26 at Cornelius Pass Rd: Bike/Ped Xing						
Proje	ect IDs		Projec	t Description			Project Type		
ODOT KEY	22140	On US	26 just east of Cornelius Pass Ro	d IC complete p	re-🛛 EPA projec	t	Active		
MTIP ID	71099	develop US26.	evelopment feasibility study for a future bike/ped bridge grade separation across Transportation 526.						
RTP ID	11913								
Pł	nase	Year	Fund Type	Federal Amount	Minimum Local Match	Other Amount	Total Amount		
Planning		2022	STBG-URBAN	\$628,110	\$71,890	\$0	\$700,000		
			FY 21-26 Totals	\$628,110	\$71,890	\$0	\$700,000		
		E	stimated Project Cost (YOE\$)	\$628,110	\$71,890	\$0	\$700,000		

LEAD AGENCY		West	Linn					
PROJECT NAME OR43: Marylhurst Dr - Hidden Springs Rd (West Linn)								
Proje	ect IDs		Projec	t Description			Project Type	
ODOT KEY	20329		uct a new cycle track and sidew	-				
MTIP ID	70882	Springs	Springs Rd. Install a new traffic signal at OR43 and Hidden Springs Rd.					
RTP ID	10127							
Ph	nase	Year	Fund Type	Federal	Minimum	Other	Total Amount	
				Amount	Local Match	Amount		
Purchase rig	ght of way	2021	TA - STATE	\$294,696	\$33,729	\$111,354	\$439,779	
Other		2021	CMAQ - URBAN	\$67,010	\$7,670	\$25,320	\$100,000	
Constructio	n	2022	CMAQ - URBAN	\$2,687,441	\$307,590	\$1,015,190	\$4,010,221	
FY 21-26 Totals \$3,049,147 \$348,989 \$1,151,864							\$4,550,000	
	Prior Years' Totals \$1,050,853 \$120,275 \$397,075							
	Estimated Project Cost (YOE\$) \$4,100,000 \$469,264 \$1,548,939							