

2021-24 Metropolitan Transportation Improvement Program

Amended as of March 31, 2022

oregonmetro.gov

Metro 600 NE Grand Ave. Portland, OR 97232-2736 503-797-1700 As the metropolitan planning organization for the Portland region, Metro is required to prepare the MTIP, documenting funded projects scheduled for the next four years.

The MTIP is incorporated without change into the <u>State Transportation Improvement Program</u>, Oregon's statewide four-year transportation capital improvement program. Like the MTIP, Oregon's STIP covers a four-year construction period, and is updated every two to three years.

The MTIP (and STIP) are "living" documents, subject to updates through an amendment process. The project programming tables in this report have been updated to include the MTIP amendments approved and processed prior to the date of this report. The adopted version of the 2021-24 MTIP can be found in its entirety here: <u>2021-24 MTIP</u>

MTIP Content and Timeline

The 2021-24 MTIP represents an overall capital expenditure program for the regional transportation system in a four-year timeframe. The transportation investments identified in the MTIP serves as a snapshot of the transportation expenditures for the Portland urbanized area during the four-year period beginning October 1, 2021 and ending September 30, 2024 (federal fiscal years 2021 through 2024). Context within the MTIP includes: the amount and type of federal funding being allocated to a specific transportation project, the amount of local dollars provided as match, and how much is estimated to be spent in each year. All transportation investments (i.e. projects) in the MTIP must address federally funded highway, public transit, and state or locally funded projects which have measurable affects to the region's air quality. The most detailed information is required for federally funded projects. For federal projects, the MTIP must:

- describe the projects sufficiently to determine their air quality effects;
- identify the type of federal funding that will be used, and the amount of local matching funds;
- schedule the anticipated year in which money will be committed to a particular project; and specify the phases of work to be supported by identified funds (e.g., construction, right-of-way acquisition or design);
- include total project cost; and
- show prior allocations.

MTIP Programming

Programming of funds refers to the assignment of transportation investments by phase (planning, project development, preliminary engineering, final design, right-of-way and construction) to the types of federal funds and expected years of expenditure. Metro works in cooperation with all of the region's local agencies, the regional transportation agencies, and ODOT to incorporate all the federally funded and regionally significant projects into the MTIP. Metro staff coordinates with sponsoring agencies to determine the expected timing of project phases and seeks to schedule expected revenue to planned work phases in each year of the program. The goal is to assure that all regionally funded projects are able to advance in a timely, logical fashion. Typically, this involves transportation funding being split into different fiscal years with preliminary engineering in year one, right-of-way acquisition in year two and construction in year three. It is very rare that a project can execute more than one phase of work in a single year.

MTIP Amendments

Background: The Need for MTIP Amendments

23 CFR 450.324 identifies MTIP requirements when the MTIP updated. In between MTIP Updates, US DOT authorizes modifications to the MTIP that do not result or contribute to increases mobile emissions and negatively regional air conformity, or negatively impact the fiscal constraint to the degree that the MTIP fiscal constraint finding would be invalidated. From initial federal award/allocation through programming and fund obligation to implementation and final project delivery, the federal transportation process could be described as living and ever changing. 23 CFR 450.326 acknowledges that periodic project modifications in scope, funding, work elements, etc.

will need to occur and modifications to projects programmed in the MTIP via amendments will have to be completed.

Projects programmed in the MTIP are to be maintained as accurately as currently approved. Therefore, if a required change to a project emerges during project development, or other implementation phases, the project in the MTIP also needs to be amended to reflect the change. However, USDOT has placed limits on the degree and types of changes allowed through an MTIP amendment process. Generally, the MTIP amendment process is governed under the following basic rules for project changes:

- Any and all changes must result in the project still being consistent with the original approved project in the RTP.
- The changes result in a project that still supports the goals and strategies of the RTP.
- The impact of the changes does not negatively result in higher emissions or negatively impact air conformity.
- The changes do not negatively impact the fiscal constraint finding for the RTP and/or MTIP.
- The changes will be made in a transparent and open process allowing necessary public review/and comment for major and significant project changes that are allowed through an MTIP amendment.
- The changes are necessary to ensure the MTIP and the draft environmental document match.

Objectives of the MTIP Amendment Process

Developing, implementing, and managing MTIP amendments must adhere to the above basic rules and meet seven key objectives. The objectives are:

- 1. Ensure that federal requirements are properly met for use of available federal funds, including the requirement that projects using federal funds, and all projects of regional significance are included in the TIP and that the projects are consistent with the financially constrained element of the RTP.
- 2. Ensure regional consideration of proposed amendments having an impact on the priority for use of limited available resources or having an effect on other parts of the transportation system, other modes of transportation or other jurisdictions.
- 3. Ensure that the responsibilities for project management and cost control remain with the agency sponsoring the project.
- 4. Authorize routine amendments to the MTIP to proceed expeditiously to avoid unnecessary delays and committee activity.
- 5. Provide for dealing with emergency situations.
- 6. Ensure projects are progressing to fully obligate annual funding in order to avoid a lapse of funds.
- 7. The changes required through the amendment do not violate any of the six core amendment rules stated on the previous page.

Frequently Used Terms in the MTIP Programming Table

ODOT Key	This is a unique identification number assigned to a program or a project
	by the ODOT to organize all transportation projects within the State
	Transportation Improvement Program (STIP).
MTIP ID	This is a unique identification number assigned to a program or project by
	the MPO (Metro) to organize all transportation projects within the
	Metropolitan Transportation Improvement Program (MTIP).
RTP ID	This is a unique identification number assigned to a program or project by
	the MPO (Metro) to organize all transportation projects within the long
	range Regional Transportation Plan.
Project Type	This is the primary mode for the project.
Lead Agency	The agency that is contractually responsible for managing and delivering
	the project.
Phase	The type of work being completed on the project with funds programmed
	for the fiscal year identified. Includes:
	Planning: activities associated with preparing for projects for
	implementation, from broad systems planning to project development
	activities.
	Preliminary engineering: work to create construction and
	environmental documents.
	Right of way: activities associated with investigating needs for use of land
	for the construction or operation of a project.
	Construction: activities associated with the physical construction of a
	project.
	Other: Activities for programs or projects not defined by one of the other
Year	phase activities defined above. The programming year is the federal fiscal year funds are expected to be
Ital	available for the project. The federal fiscal year begins October 1st of the
	year prior to the identified year (FFY 2021 is October 1, 2020 through
	September 30, 2021).
Fund Type	Description of the federal, state or local funds assigned to a project phase
Federal	Federal funding authority made available to a project to reimburse eligible
Amount	project related expenses.
Minimum	Funding required to be provided by the lead agency to qualify for the
Local Match	federal funding authority programmed to the project.
Other	Additional funding from non-federal sources identified as available to the
Amount	project.
Total Amount	The amount of funding programmed as available to the project within the
	timeframe of the 2021-2024 Metropolitan Transportation Improvement
	Program.
Estimated	This includes cost of the project spent prior to 2021 and costs that may be
Total Project	necessary to complete the project after 2024.
Cost	
YOE\$	All funds programmed in the EV21-24 MTID are represented in year of
тоба	All funds programmed in the FY21-24 MTIP are represented in year of expenditure (YOE) dollars.

List of Acronyms

AC Advance Construct (State Fund Type) **ADA** Americans with Disabilities Act **AQMA** Air Quality Maintenance Area **ARTS** All Roads Transportation Safety **ATMS** Advanced Traffic Management System CAAA Clean Air Act Amendments of 1990 (Federal) **CMAQ** Congestion Mitigation and Air Quality (Federal Program/Fund Type) **CONS** Construction (Project Phase) **DEIS** Draft Environmental Impact Statement **DEQ** Department of Environmental Quality (State) **DOA** Design Option Alternatives (Project Phase) **EPA** Environmental Protection Agency FAST Fixing America's Surface Transportation (Federal Authorization Bill) FDE Final Design and Engineering (Project Phase) **FEIS** Final Environmental Impact Statement **FFO** Full Federal Oversight FHWA Federal Highway Administration FTA Federal Transit Administration HCT High-Capacity Transit **HOV** High-Occupancy Vehicle HSIP Highway Safety Improvement Program (Federal Program/Fund Type) **IOF** Immediate Opportunity Fund (State Fund Type) **ISTEA** Intermodal Surface Transportation Efficiency Act of 1991 (Federal Authorization Bill) **ITS** Intelligent Transportation System JPACT Joint Policy Advisory Committee on Transportation JTA Jobs and Transportation Act (State Program and Fund Type) LCDC Land Conservation and Development Commission (State) LOS Level of Service LRT Light Rail Transit (MAX) MAP-21 Moving Ahead Towards Progress in the 21st Century (Federal Authorization Bill) MAX Metropolitan Area Express (TriMet's Light Rail System)

MIS Major Investment Study **MPO** Metropolitan Planning Organization (Metro) **MSTIP** Major Streets Improvement Program **MTIP** Metropolitan Transportation Improvement Program NAAQS National Ambient Air Quality Standards (Federal) **NEPA** National Environmental Protection Act (Federal) **NHFP** National Highway Freight Program (Federal Program/Fund Type) **NHPP** National Highway Performance Program (Federal Program/Fund Type) **NHS** National Highway System **OAR** Oregon Administrative Rules **ODOT** Oregon Department of Transportation (State) **ORS** Oregon Revised Statutes (State) **OTC** Oregon Transportation Commission (State) **PD** Project Development (Project Phase) **PE** Preliminary Engineering (Project Phase) **PERC** Public Engagement Review Committee **RFP** Regional Framework Plan (Metro) **ROW** Right-of-Way (Project Phase) **RTC** Regional Transportation Council (MPO for Southwest Washington) **RTO** Regional Travel Options (Metro Program) **RTP** Regional Transportation Plan (Metro) **RUGGO** Regional Urban Growth Goals and **Objectives** (Metro) SIP Oregon State (Air Quality) Implementation Plan **SMART** South Metro Area Regional Transit (Wilsonville) **SOV** Single-Occupancy Vehicle SPR State Planning and Research (Federal Program/Fund Type) **STBG** Surface Transportation Block Grant (Federal Program/Fund Type) **STIP** Statewide Transportation Improvement Program **STP** Surface Transportation Program (Federal Fund Type)

- TA Transportation Alternatives (Federal Program/Fund Type) TAZ Transportation Analysis Zones TCM Transportation Control Measures TDM Transportation Demand Management TMA Transportation Management Area (Federal) TMA Transportation Management Association (Local) TOD Transit-Oriented Development TPAC Transportation Policy Alternatives Committee (Regional) TPR Transportation Planning Rule (State)
- TRILOC TriMet Local Funds TriMet Tri-County Metropolitan Transportation District TSM Transportation System Management TSMO Transportation System Management and Operations (Metro Program) USDOT United States Department of Transportation VMT Vehicle Miles Traveled WSDOT Washington State Department of Transportation YOE Year of Expenditure (dollars)



LEAD AGENCY		Beav	erton						
PROJEC	CT NAME	OR21	OR210: SW Scholls Ferry Rd to SW Hall ITS						
Proje	ect IDs		Projec	t Description			Project Type		
ODOT KEY	21121	Implen	nent Adaptive Signal Control Te	iffic signal to	Transportation				
MTIP ID	71018		conditions. ASCT continuously d novement and therefore helps	itably to all	System Management				
RTP ID					Operations				
Pł	nase	Year	Fund Type	Federal	Minimum	Other	Total Amount		
				Amount	Local Match	Amount			
Preliminary	engineering	2022	STP - Urban	\$134,595	\$15,405	\$0	\$150,000		
Constructio	n	2023	STP - Urban	\$304,939	\$34,902	\$0	\$339,841		
			FY 21-26 Totals	\$439,534	\$50,307	\$0	\$489,841		
			Prior Years' Totals	\$310,466	\$35,534	\$0	\$346,000		
		E	stimated Project Cost (YOE\$)	\$750,000	\$85,841	\$0	\$835,841		

LEAD AGENCY		Beav	erton						
PROJEC	PROJECT NAME		Pedestrian & Bike improvements (Beaverton)						
Proje	ect IDs		Projec	t Description			Project Type		
ODOT KEY	21625		lighting pedestrian signal modif		Roadway and				
MTIP ID	71179	advance	vance warning signs to improve safety for pedestrians and bicycle riders. bridge						
RTP ID	12095								
Phase		Year	Fund Type	Federal Amount	Minimum Local Match	Other Amount	Total Amount		
Preliminary	engineering	2022	HSIP (92.22)	\$67,927	\$5,731	\$0	\$73,658		
Constructio	n	2023	HSIP (92.22)	\$623,868	\$52,632	\$0	\$676,500		
		<u>.</u>	FY 21-26 Totals	\$691,795	\$58,363	\$0	\$750,158		
		E	stimated Project Cost (YOE\$)	\$691,795	\$58,363	\$0	\$750,158		

LEAD AGENCY		Beav	erton						
PROJEC	CT NAME	West	West Systemic Signals and Illumination (Beaverton)						
Proje	ect IDs		Projec	t Description			Project Type		
ODOT KEY	20374	Improv	ements at various intersections	ding signals	Roadway and				
MTIP ID	70956	lighting	hting signing and curb ramp upgrades to improve safety.						
RTP ID	12095	_							
Pł	nase	Year	Fund Type	Federal	Minimum	Other	Total Amount		
				Amount	Local Match	Amount			
Purchase rig	ght of way	2021	HSIP (92.22)	\$86,779	\$7,321	\$0	\$94,100		
Other		2021	HSIP (92.22)	\$225,939	\$19,061	\$0	\$245,000		
			FY 21-26 Totals	\$312,718	\$26,382	\$0	\$339,100		
			Prior Years' Totals	\$626,865	\$52,885	\$0	\$679,750		
	Estimated Project Cost (YOE\$) \$939,583 \$79,267 \$0								



LEAD AGENCY		Clackar	Clackamas County						
PROJEC	CT NAME	Clackan	Clackamas County Regional ATC Controller & Signal Optimization						
Proje	ect IDs		Projec	t Description			Project Type		
ODOT KEY	22367	Througho	out Clackamas County replace	e up to ninety n	ine (99) older n	nodel	Transportation		
MTIP ID	71239		traffic signal controllers and				System		
	, 1235	Controlle	rs (ATC) national and state sta	andards. Contro	oller software a	nd system	Management		
RTP ID		upgrades	with timing.				Operations		
Ph	lase	Year	Fund Type	Federal	Minimum	Other	Total Amount		
				Amount	Local Match	Amount			
Other		2022	STBG-URBAN	\$735,878	\$84,225	\$0	\$820,103		
			FY 21-26 Totals	\$735,878	\$84,225	\$0	\$820,103		
		Est	imated Project Cost (YOE\$)	\$735,878	\$84,225	\$0	\$820,103		

LEAD	AGENCY	Clack	Clackamas County						
PROJECT NAME		Clacka	Clackamas County Regional Freight ITS - Phase 2B						
Proj	ect IDs		Projec	t Description			Project Type		
ODOT KEY	22129		ete Freight ITS Action Plan impr		-		Transportation		
MTIP ID	71101		riorities signal UPS battery back tations travel time measuremen			•	System Management		
RTP ID	11104	monito	ring trailer				Operations		
PI	nase	Year	Fund Type	Federal	Minimum	Other	Total Amount		
				Amount	Local Match	Amount			
Preliminary	engineering	2022	STBG-URBAN	\$200,000	\$22,891	\$0	\$222,891		
Constructio	'n	2024	STBG-URBAN	\$840,355	\$96,182	\$610,972	\$1,547,509		
			FY 21-26 Totals	\$1,040,355	\$119,073	\$610,972	\$1,770,400		
		E	stimated Project Cost (YOE\$)	\$1,040,355	\$119,073	\$610,972	\$1,770,400		

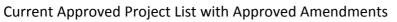
LEAD AGENCY		Clack	amas County						
PROJEC	CT NAME	Clack	Clackamas County Regional Freight ITS Project						
Proje	ect IDs		Projec	t Description			Project Type		
ODOT KEY	18001	-	proves the reliability of the regional freight system by reducing freight vehicle Roadway						
MTIP ID	70478	delay ir	ay in known congested areas though a variety of ITS system enhancements. bridge						
RTP ID	10020	_							
Ph	nase	Year	Fund Type	Federal	Minimum	Other	Total Amount		
				Amount	Local Match	Amount			
Constructio	n	2022	STP - Urban	\$1,603,968	\$183,581	\$0	\$1,787,549		
			FY 21-26 Totals	\$1,603,968	\$183,581	\$0	\$1,787,549		
			Prior Years' Totals	\$650,492	\$74,452	\$0	\$724,944		
		E	Estimated Project Cost (YOE\$)	\$2,254,460	\$258,033	\$0	\$2,512,493		



LEAD AGENCY		Clack	amas County						
PROJEC	CT NAME	Court	Courtney Ave Complete Street: River Rd - OR99E						
Proje	ect IDs		Projec	t Description			Project Type		
ODOT KEY	22131	On Cou	urtney Ave from River Rd to OR	alks bike	Active				
MTIP ID	71097		es storm water management rain gardens ADA improvements and crosswalk Tinancements.						
RTP ID	11525								
Pł	nase	Year	Fund Type	Federal	Minimum	Other	Total Amount		
				Amount	Local Match	Amount			
Preliminary	engineering	2022	CMAQ - URBAN	\$921,814	\$105,506	\$0	\$1,027,320		
Purchase rig	ght of way	2024	CMAQ - URBAN	\$608,818	\$69,682	\$0	\$678,500		
Other		2024	CMAQ - URBAN	\$89,730	\$10,270	\$0	\$100,000		
Constructio	n	2026	CMAQ - URBAN	\$3,459,630	\$395,970	\$0	\$3,855,600		
			FY 21-26 Totals	\$5,079,992	\$581,428	\$0	\$5,661,420		
		E	Estimated Project Cost (YOE\$)	\$5,079,992	\$581,428	\$0	\$5,661,420		

LEAD AGENCY		Clack	amas County						
PROJEC	CT NAME	Jenni	Jennings Ave: OR 99E to Oatfield Rd						
Proje	ect IDs		Projec	t Description			Project Type		
ODOT KEY	19276		uct sidewalk on the north side of		Pedestrian				
MTIP ID	70674		e road to provide safe bicycle and pedestrian facilities to connect local residents th nearby schools businesses and transportation options.						
RTP ID	11503								
Ph	nase	Year	Fund Type	Federal	Minimum	Other	Total Amount		
				Amount	Local Match	Amount			
Purchase rig	ght of way	2021	STP - Urban	\$897,322	\$102,703	\$0	\$1,000,025		
Constructio	n	2022	STP - Urban	\$1,749,994	\$200,295	\$1,237,694	\$3,187,983		
			FY 21-26 Totals	\$2,647,316	\$302,998	\$1,237,694	\$4,188,008		
			Prior Years' Totals	\$1,077,967	\$123,378	\$0	\$1,201,345		
	Estimated Project Cost (YOE\$) \$3,725,283 \$426,376 \$1,237,694								

LEAD	AGENCY	Clacka	mas County						
PROJE	CT NAME	S Redla	S Redland Rd: OR213 - Springwater Rd (Clackamas County)						
Proj	ect IDs		Projec	t Description			Project Type		
ODOT KEY	21621	Install hi	igh friction surface treatment	(HFST) signs and	d edgeline/fog	line markings	Roadway and		
MTIP ID	71175	on curve	n curves to improve driver control in this area. bridg						
RTP ID	12095								
P	nase	Year	Fund Type	Federal	Minimum	Other	Total Amount		
				Amount	Local Match	Amount			
Preliminary	engineering	2022	HSIP (92.22)	\$35,117	\$2,963	\$0	\$38,080		
Constructio	'n	2023	HSIP (92.22)	\$273,228	\$23,050	\$0	\$296,278		
			FY 21-26 Totals	\$308,345	\$26,013	\$0	\$334,358		
		Es	timated Project Cost (YOE\$)	\$308,345	\$26,013	\$0	\$334,358		





LEAD AGENCY		Clack	Clackamas County						
PROJE	CT NAME	SE Joł	SE Johnson Creek Blvd: 79th Pl - 82nd Ave (Clackamas County)						
Proj	ect IDs			Project Type					
ODOT KEY	21636	Install	a signal at 79th Ave. Allow only	right-in right-o	ut movement a	t 80th Ave	Roadway and		
MTIP ID	71190	and the	d the Fred Meyer driveway to increase safety at these locations.						
RTP ID	11763								
Pł	nase	Year	Fund Type	Federal	Minimum	Other	Total Amount		
				Amount	Local Match	Amount			
Preliminary	engineering	2021	HSIP (92.22)	\$511,821	\$43,179	\$0	\$555,000		
Purchase rig	ght of way	2023	HSIP (92.22)	\$562,192	\$47,428	\$0	\$609,620		
Constructio	n	2024	HSIP (89.73%)	\$396,423	\$45,372	\$879,205	\$1,321,000		
			FY 21-26 Totals	\$1,470,436	\$135,979	\$879,205	\$2,485,620		
		E	stimated Project Cost (YOE\$)	\$1,470,436	\$135,979	\$879,205	\$2,485,620		

LEAD	AGENCY	Clack	amas County						
PROJEC		Trolle	Trolley Tr Bridge: Portland Ave-Elack River Greenway Tr						
Project IDs Project				t Description			Project Type		
ODOT KEY	22139		ete project development NEPA		Active				
MTIP ID	71089		becifications and cost estimates to construct a new Trolley Trail Bridge across the ackamas River						
RTP ID	10151								
Pł	Phase Year Fund Type			Federal Amount	Minimum Local Match	Other Amount	Total Amount		
Planning		2022	STBG-URBAN	\$1,228,800	\$140,642	\$0	\$1,369,442		
			FY 21-26 Totals	\$1,228,800	\$140,642	\$0	\$1,369,442		
		E	stimated Project Cost (YOE\$)	\$1,228,800	\$140,642	\$0	\$1,369,442		

LEAD /	AGENCY	Colur	nbia Slough Watershed Council							
PROJEC		Colun	Columbia Slough Water Trail							
Proje	Project IDs		Projec	t Description			Project Type			
ODOT KEY	22545		a print and interactive online p							
MTIP ID	71267	conditio	ons along the Columbia Slough.							
RTP ID										
Ph	nase	Year	Fund Type	Federal Amount	Minimum Local Match	Other Amount	Total Amount			
Other		2022	Recreation Trails (80/20)	\$26,073	\$6,518	\$6,358	\$38,949			
FY 21-26 Totals			FY 21-26 Totals	\$26,073	\$6,518	\$6,358	\$38,949			
		E	stimated Project Cost (YOE\$)	\$26,073	\$6,518	\$6,358	\$38,949			



LEAD AGENCY		Fores	Forest Grove						
PROJEC	T NAME	Cound	Council Creek Tr: Douglas St-Hatfield Govt Ctr						
Proje	ect IDs		Projec	t Description			Project Type		
ODOT KEY	22130	Comple	ete Project activities to constru	ct the future 6-i	mile Council Cr	eek Trail along	Active		
MTIP ID	71096		WR corridor from Douglas St in ment Center Max to provide a s				Transportation		
RTP ID	10806	Hwy.							
Ph	ase	Year	Fund Type	Federal	Minimum	Other	Total Amount		
				Amount	Local Match	Amount			
Planning		2022	TriMet - General Funds	\$0	\$0	\$1,500,000	\$1,500,000		
			FY 21-26 Totals	\$0	\$0	\$1,500,000	\$1,500,000		
		E	stimated Project Cost (YOE\$)	\$0	\$0	\$1,500,000	\$1,500,000		

LEAD	AGENCY	Gres	Gresham							
PROJEC		Lighti	Lighting and Rectangular Rapid Flash Beacons (Gresham)							
Proje	Project IDs		Projec	t Description			Project Type			
ODOT KEY	21628		lighting and rectangular rapid fl	•	RFBs) with warı	ning signs to	Roadway and			
MTIP ID	71182	increas	e visibility and improve safety for	or pedestrians			bridge			
RTP ID	12095									
Pł	nase	Year	Fund Type	Federal Amount	Minimum Local Match	Other Amount	Total Amount			
Constructio	n	2021	SFLP	\$578,987	\$0	\$48,846	\$627,833			
FY 21-26 Totals			\$578,987	\$0	\$48,846	\$627,833				
Estimated Project Cost (YOE\$)				\$578,987	\$0	\$48,846	\$627,833			

LEAD /	AGENCY	Gresh	Gresham						
PROJEC	CT NAME	NE Cle	NE Cleveland Ave.: SE Stark St - NE Burnside						
Proje	ect IDs		Projec	t Description			Project Type		
ODOT KEY	20808		ete phase two of the project by				Roadway and		
MTIP ID	70878		ween Stark and Burnside. Proje ks curbs and gutters to improve			Dike lanes	bridge		
RTP ID	11096		- .		·				
Ph	nase	Year	Fund Type	Federal	Minimum	Other	Total Amount		
				Amount	Local Match	Amount			
Purchase rig	ght of way	2021	CMAQ - URBAN	\$376,569	\$43,100	\$987,831	\$1,407,500		
Constructio	n	2023	CMAQ - URBAN	\$2,313,096	\$264,744	\$947,160	\$3,525,000		
			FY 21-26 Totals	\$2,689,665	\$307,844	\$1,934,991	\$4,932,500		
			Prior Years' Totals	\$451,491	\$51,675	\$0	\$503,166		
		E	stimated Project Cost (YOE\$)	\$3,141,156	\$359,519	\$1,934,991	\$5,435,666		



LEAD	AGENCY	Gresh	Gresham								
PROJEC	CT NAME	NW Di	NW Division Complete St Phase I: Wallula Ave - Birdsdale Ave								
Proje	ect IDs		Projec	t Description			Project Type				
ODOT KEY	16986	Phase 1	. (of 2 phases) to extend NW D	Ave and NW	Active						
MTIP ID	70542		e Ave with active transportation ments sidewalks (gap fills) cur			A	Transportation				
RTP ID											
Pł	nase	Year	Fund Type	Federal	Minimum	Other	Total Amount				
				Amount	Local Match	Amount					
Purchase rig	ght of way	2022	CMAQ - URBAN	\$1,076,760	\$123,240	\$0	\$1,200,000				
Other		2022	CMAQ - URBAN	\$89,730	\$10,270	\$0	\$100,000				
Constructio	n	2024	CMAQ - URBAN	\$3,361,733	\$384,765	\$720,172	\$4,466,670				
			FY 21-26 Totals	\$4,528,223	\$518,275	\$720,172	\$5,766,670				
			Prior Years' Totals	\$1,053,017	\$120,522	\$120,551	\$1,294,090				
		E	stimated Project Cost (YOE\$)	\$5,581,240	\$638,797	\$840,723	\$7,060,760				

LEAD AGENCY		Gresh	Gresham							
PROJEC		SE 242	SE 242nd/Hogan: NE Burnside - E. Powell (Gresham)							
Proje	ect IDs		Projec	t Description			Project Type			
ODOT KEY	19120	Operat	ional improvements signal upg	rades bicycle ar	nd pedestrian ir	mprovements	Roadway and			
MTIP ID	70799						bridge			
RTP ID	12095									
Pł	nase	Year	Fund Type	Federal Amount	Minimum Local Match	Other Amount	Total Amount			
Constructio	n	2022	AC-STBGS	\$1,025,001	\$117,316	\$3,239,683	\$4,382,000			
FY 21-26 Totals			FY 21-26 Totals	\$1,025,001	\$117,316	\$3,239,683	\$4,382,000			
			Prior Years' Totals	\$475,000	\$54,366	\$1,101,022	\$1,630,388			
Estimated Project Cost (Ye				\$1,500,001	\$171,682	\$4,340,705	\$6,012,388			

LEAD	AGENCY	Нарр	y Valley							
PROJEC	CT NAME	SE 12	SE 129th Avenue - Bike Lane and Sidewalk Project							
Proje	ect IDs		Projec	t Description			Project Type			
ODOT KEY	19280	The pro	oject will build a sidewalk and a	dd bike lanes a	long SE 129th A	Avenue.	Active			
MTIP ID	70683						Transportation			
RTP ID	10081									
Pł	nase	Year	Fund Type	Federal	Minimum	Other	Total Amount			
				Amount	Local Match	Amount				
Constructio	n	2021	OTHER	\$0	\$0	\$1,015,372	\$1,015,372			
Constructio	n	2021	STP - Urban	\$1,738,727	\$199,005	\$0	\$1,937,732			
Constructio	n	2021	TAP Metro	\$318,740	\$36,481	\$0	\$355,221			
FY 21-26 Totals			\$2,057,467	\$235,486	\$1,015,372	\$3,308,325				
			Prior Years' Totals	\$1,048,173	\$119,969	\$0	\$1,168,142			
		E	stimated Project Cost (YOE\$)	\$3,105,640	\$355,455	\$1,015,372	\$4,476,467			



LEAD /	AGENCY	Hillsb	Hillsboro						
PROJEC	CT NAME	NE Hu	NE Huffman St Improvement Project (Hillsboro)						
Proje	ect IDs		Projec	t Description			Project Type		
ODOT KEY 22314 Construct/extend new 2 through lan							Roadway and		
MTIP ID	71237		st to NE 30th Ave and include (ble curbs and stormwater man		e intersection s	shoulders	bridge		
RTP ID	10821			-					
Ph	nase	Year	Fund Type	Federal	Minimum	Other	Total Amount		
				Amount	Local Match	Amount			
Constructio	n	2021	IOF (S600)	\$1,000,000	\$0	\$1,000,000	\$2,000,000		
FY 21-26 Totals			\$1,000,000	\$0	\$1,000,000	\$2,000,000			
	Estimated Project Cost (YOE\$)				\$0	\$1,000,000	\$2,000,000		

LEAD	LEAD AGENCY		0							
PROJEC		Corrio	Corridor and Systems Planning (2020)							
Proje	ect IDs		Projec	t Description			Project Type			
ODOT KEY	20888		ors and Systems Planning Progra	•	-		System/corridor			
MTIP ID	70871		rs. Emphasizes the integration of I system needs functions desire				planning			
RTP ID	11103	investm	vestment strategies.							
Pł	nase	Year	Fund Type	Federal Amount	Minimum Local Match	Other Amount	Total Amount			
Planning		2022	STBG-URBAN	\$392,059	\$44,873	\$0	\$436,932			
FY 21-26 Totals			\$392,059	\$44,873	\$0	\$436,932				
Estimated Project Cost (YOE				\$392,059	\$44,873	\$0	\$436,932			

LEAD AGENCY		Metr	0						
PROJEC	CT NAME	Corrie	Corridor and Systems Planning (2021)						
Proje	ect IDs		Projec	t Description			Project Type		
ODOT KEY	20889	Corrido	ors and Systems Planning Progra	am conducts pla	anning level wo	ork in	System/corridor		
MTIP ID	70871		rs. Emphasizes the integration on I system needs functions and d				planning		
RTP ID	11103	year)							
Pł	nase	Year	Fund Type	Federal	Minimum	Other	Total Amount		
				Amount	Local Match	Amount			
Planning		2025	STBG-URBAN	\$571,070	\$65,362	\$0	\$636,432		
FY 21-26 Totals				\$571,070	\$65,362	\$0	\$636,432		
Estimated Project Cost (YOE\$)				\$571,070	\$65,362	\$0	\$636,432		



LEAD	AGENCY	Metro	Metro							
PROJEC	CT NAME	Freigh	Freight and Economic Development Planning (FFY 2023)							
Proje	ect IDs		Projec	t Description			Project Type			
ODOT KEY 22146 Regional planning to support freight					g and economic	development	Freight			
MTIP ID	MTIP ID 71119 planning activities. (FY 2023 UPWP allocation year)									
RTP ID	11103									
Ph	nase	Year	Fund Type	Federal	Minimum	Other	Total Amount			
				Amount	Local Match	Amount				
Planning		2025	STBG-URBAN	\$76,491	\$8,755	\$0	\$85,246			
FY 21-26 Totals				\$76,491	\$8,755	\$0	\$85,246			
		Es	stimated Project Cost (YOE\$)	\$76,491	\$8,755	\$0	\$85,246			

LEAD	AGENCY	Metr	Metro							
PROJEC	PROJECT NAME		Freight and Economic Development Planning (FFY 2024)							
Proje	ect IDs		Projec	t Description			Project Type			
ODOT KEY	22147	-	al planning to support freight s		g and economic	development	Freight			
MTIP ID	71120	plannin	g activities. (FY 2024 UPWP allo	cation year)						
RTP ID	11103									
Pł	nase	Year	Fund Type	Federal Amount	Minimum Local Match	Other Amount	Total Amount			
Planning		2025	STBG-URBAN	\$78,786	\$9,017	\$0	\$87,803			
FY 21-26 Totals			\$78,786	\$9,017	\$0	\$87,803				
		E	stimated Project Cost (YOE\$)	\$78,786	\$9,017	\$0	\$87,803			

LEAD	AGENCY	Metr	0				Metro							
PROJEC	CT NAME	Freig	Freight and Economic Development Planning (SFY 23 UPWP)											
Proje	ect IDs		Projec	t Description			Project Type							
ODOT KEY	22145	-	al planning to support freight sy			Freight								
MTIP ID	71118	plannin	anning activities. (FFY 2022 UPWP allocation supporting SFT 2023 UPWP)											
RTP ID	11103													
Ph	nase	Year	Fund Type	Federal	Minimum	Other	Total Amount							
				Amount	Local Match	Amount								
Planning		2022	STBG-URBAN	\$74,263	\$8,500	\$0	\$82,763							
FY 21-26 Totals				\$74,263	\$8,500	\$0	\$82,763							
	Estimated Project Cost (YOE\$)				\$8,500	\$0	\$82,763							



LEAD	LEAD AGENCY										
PROJE	CT NAME	Metro 1	Metro Transportation Options (FFY 18-20)								
Proj	Project IDs		Project	t Description			Project Type				
ODOT KEY	21312	Supplem	ental funding from ODOT sup	porting Key 192	292 - FY 2018 M	letro RTO					
MTIP ID	71055	program	ogram (from ODOT Keys 20582 20583 & 20584)								
RTP ID		_									
PI	nase	Year	Fund Type	Federal	Minimum	Other	Total Amount				
				Amount	Local Match	Amount					
Other		2021	STBG - STATE	\$574,732	\$65,781	\$0	\$640,513				
Other		2021	AC-STBGS	\$147,676	\$16,902	\$0	\$164,578				
	FY 21-26 Totals				\$82,683	\$0	\$805,091				
		Est	imated Project Cost (YOE\$)	\$722,408	\$82,683	\$0	\$805,091				

LEAD	AGENCY	Metr	Metro							
PROJEC		Metro	Metro UPWP Regional Travel Options (SFY 2022)							
Proje	ect IDs		Projec	t Description			Project Type			
ODOT KEY	20879		gional Travel Options (RTO) pro	o help	Regional travel					
MTIP ID	70873	diversif	ersify trip choices reduce pollution and improve mobility. options							
RTP ID	11054									
Pł	nase	Year	Fund Type	Federal	Minimum	Other	Total Amount			
				Amount	Local Match	Amount				
Other		2022	STBG-URBAN	\$3,656,869	\$418,545	\$0	\$4,075,414			
FY 21-26 Totals				\$3,656,869	\$418,545	\$0	\$4,075,414			
		E	Estimated Project Cost (YOE\$)	\$3,656,869	\$418,545	\$0	\$4,075,414			

LEAD /	AGENCY	Metr	0							
PROJEC		Next	Next Corridor Planning (FFY 2022)							
Proje	ect IDs		Projec	t Description			Project Type			
ODOT KEY	22154	Funds	to contribute toward developm	ent of prioritize	ed transportation	on	System/corridor			
MTIP ID	71111	-	provements and funding strategy for the region's next priority corridor. (FY 2022 planning WP allocation year)							
RTP ID	11103									
Ph	lase	Year	Fund Type	Federal	Minimum	Other	Total Amount			
				Amount	Local Match	Amount				
Planning		2025	STBG-URBAN	\$588,202	\$67,322	\$0	\$655,524			
			FY 21-26 Totals	\$588,202	\$67,322	\$0	\$655,524			
		E	stimated Project Cost (YOE\$)	\$588,202	\$67,322	\$0	\$655,524			



LEAD A	AGENCY	Metr	0						
PROJEC	T NAME	Next	Next Corridor Planning (FFY 2023)						
Proje	ect IDs		Projec	t Description			Project Type		
ODOT KEY	22155		to contribute toward developm		•		System/corridor		
MTIP ID	71112	-	ements and funding strategy fo allocation year)	r the region's n	ext priority cor	ridor. (FY 2023	planning		
RTP ID	11103								
Ph	ase	Year	Fund Type	Federal Amount	Minimum Local Match	Other Amount	Total Amount		
Planning		2025	STBG-URBAN	\$605,848	\$69,342	\$0	\$675,190		
FY 21-26 Totals			\$605,848	\$69,342	\$0	\$675,190			
		E	stimated Project Cost (YOE\$)	\$605,848	\$69,342	\$0	\$675,190		

LEAD	AGENCY	Metr	0							
PROJEC		Next	Next Corridor Planning (FFY 2024)							
Proje	ect IDs		Project	t Description			Project Type			
ODOT KEY 22156 Funds to contribute toward develop					•		System/corridor			
MTIP ID	71113		rovements and funding strategy for the region's next priority corridor. (FY 2024 NP allocation year)							
RTP ID	11103									
Pł	nase	Year	Fund Type	Federal Amount	Minimum Local Match	Other Amount	Total Amount			
Planning		2025	STBG-URBAN	\$624,024	\$71,422	\$0	\$695,446			
FY 21-26 Totals			\$624,024	\$71,422	\$0	\$695,446				
Estimated Project Cost (YOE\$)				\$624,024	\$71,422	\$0	\$695,446			

LEAD	AGENCY	Metr	0				
PROJEC	CT NAME	Portla	and Metro Planning SFY22				
Proje	ect IDs		Projec	t Description			Project Type
ODOT KEY	20597		etion of the MPO's SFY 2022 red	-	Other		
MTIP ID	70986) activities supporting the categ pr/Area Planning and Regional A			ng Regional	
RTP ID	11103						
Pł	nase	Year	Fund Type	Federal	Minimum	Other	Total Amount
				Amount	Local Match	Amount	
Planning		2021	Metro PL (5303)	\$1,903,393	\$217,852	\$0	\$2,121,245
Planning		2021	Metro Planning (Z450)	\$2,708,986	\$310,056	\$2,128,326	\$5,147,368
Planning		2021	STBG-URBAN	\$1,205,597	\$137,986	\$0	\$1,343,583
Planning 2021 STBG - STATE				\$201,892	\$23,107	\$0	\$224,999
			FY 21-26 Totals	\$6,019,868	\$689,001	\$2,128,326	\$8,837,195
		E	Estimated Project Cost (YOE\$)	\$6,019,868	\$689,001	\$2,128,326	\$8,837,195



LEAD AGENCY		Metro	0							
PROJEC	CT NAME	Portla	Portland Metro Planning SFY23							
Proje	ect IDs		Projec	t Description			Project Type			
ODOT KEY	22310	Portlan	d Metro MPO planning funds f	or SFY 23 (FFY2	022). Projects v	vill be	Other			
MTIP ID	71224	selected	d and support the annual Metro	o Unified Planni	ng Work Progra	am (UPWP).				
RTP ID										
Pł	nase	Year	Fund Type	Federal	Minimum	Other	Total Amount			
				Amount	Local Match	Amount				
Planning		2022	STBG-URBAN	\$1,554,953	\$177,971	\$0	\$1,732,924			
Planning		2022	Metro Planning (Z450)	\$2,108,492	\$241,326	\$0	\$2,349,818			
Planning		2022	Metro PL (5303)	\$608,621	\$69,659	\$0	\$678,280			
FY 21-26 Totals				\$4,272,066	\$488,956	\$0	\$4,761,022			
		E	stimated Project Cost (YOE\$)	\$4,272,066	\$488,956	\$0	\$4,761,022			

LEAD	AGENCY	Metro	0							
PROJE	PROJECT NAME		Portland Metro Planning SFY24							
Project IDs			Projec	t Description			Project Type			
ODOT KEY	21849	Portlan	d Metro MPO planning funds f	or SFY 24 (FFY 2	2023). Projects v	will be	Other			
MTIP ID	71225	selected	ected and support the annual Metro Unified Planning Work Program (UPWP)							
RTP ID	11103	_								
Pł	nase	Year	Fund Type	Federal	Minimum	Other	Total Amount			
				Amount	Local Match	Amount				
Planning		2023	Metro PL (5303)	\$620,694	\$71,041	\$0	\$691,735			
Planning		2023	Metro Planning (Z450)	\$2,107,855	\$241,253	\$0	\$2,349,108			
FY 21-26 Totals				\$2,728,549	\$312,294	\$0	\$3,040,843			
		E	stimated Project Cost (YOE\$)	\$2,728,549	\$312,294	\$0	\$3,040,843			

LEAD AGENCY		Metro	0							
PROJE	PROJECT NAME		Portland Metro Planning SFY25							
Proj	ect IDs		Projec	t Description			Project Type			
ODOT KEY	21860	Portlan	d Metro MPO planning funds f	s for SFY 25 (FFY 2024). Projects will be						
MTIP ID	71226	selected	and support the annual Metro	o Unified Planni	ng Work Progra	am (UPWP)				
RTP ID										
Pł	nase	Year	Fund Type	Federal	Minimum	Other	Total Amount			
				Amount	Local Match	Amount				
Planning		2024	Metro PL (5303)	\$632,761	\$72,422	\$0	\$705,183			
Planning		2024	Metro Planning (Z450)	\$2,107,223	\$241,181	\$0	\$2,348,404			
FY 21-26 Totals				\$2,739,984	\$313,603	\$0	\$3,053,587			
		E	stimated Project Cost (YOE\$)	\$2,739,984	\$313,603	\$0	\$3,053,587			



LEAD /	AGENCY	Metr	0						
PROJEC	CT NAME	Portland Transportation Demand Management Activities							
Proje	ect IDs		Projec	t Description			Project Type		
ODOT KEY	TDM-2026	Throug	gh the Metro Regional Travel Op	otions program	Portland will co	onduct	Transportation		
MTIP ID	/1262		ch and education to connect resortation alternatives and option				System Management		
RTP ID			ward from Key 22134).				Operations		
Ph	nase	Year	Fund Type	Federal	Minimum	Other	Total Amount		
				Amount	Local Match	Amount			
Other		2026	STBG-URBAN	\$53,838	\$6,162	\$0	\$60,000		
FY 21-26 Totals				\$53,838	\$6,162	\$0	\$60,000		
		E	Estimated Project Cost (YOE\$) \$53,838 \$6,162 \$0 \$6				\$60,000		

LEAD	AGENCY	Metr	0							
PROJEC	CT NAME	Regio	Regional Freight Studies							
Proje	ect IDs		Projec	t Description			Project Type			
ODOT KEY	20897	Region	al freight and economic develo	pment planning	g projects and s	tudies.	Roadway and			
MTIP ID	70889						bridge			
RTP ID	11103									
Pł	nase	Year	Fund Type	Federal	Minimum	Other	Total Amount			
				Amount	Local Match	Amount				
Planning		2021	STBG-URBAN	\$200,000	\$22,891	\$0	\$222,891			
FY 21-26 Totals				\$200,000	\$22,891	\$0	\$222,891			
		E	Estimated Project Cost (YOE\$)	\$200,000	\$22,891	\$0	\$222,891			

LEAD /	LEAD AGENCY		0							
PROJEC	CT NAME	Regio	Regional MPO Planning (FFY 2023)							
Proje	Project IDs		Projec	t Description			Project Type			
ODOT KEY 22152 Funding to support transportation pl					ompliance	Regional Program				
MTIP ID	71132	with fe	deral planning regulations. (FY2	023 UPWP allo	cation year)					
RTP ID	11103									
Ph	nase	Year	Fund Type	Federal	Minimum	Other	Total Amount			
				Amount	Local Match	Amount				
Planning		2025	STBG-URBAN	\$1,442,694	\$165,123	\$0	\$1,607,817			
FY 21-26 Totals			\$1,442,694	\$165,123	\$0	\$1,607,817				
		E	stimated Project Cost (YOE\$)	\$1,442,694	\$165,123	\$0	\$1,607,817			



LEAD	AGENCY	Metr	0							
PROJEC	PROJECT NAME		Regional MPO Planning (FFY 2024)							
Proje	ect IDs		Projec	t Description			Project Type			
ODOT KEY	22153		g to support transportation pla	-		ompliance	Regional Program			
MTIP ID	71133	with fee	th federal planning regulations. (FY 2024 UPWP allocation year)							
RTP ID	11103									
Ph	nase	Year	Fund Type	Federal	Minimum	Other	Total Amount			
				Amount	Local Match	Amount				
Planning		2025	STBG-URBAN	\$1,485,975	\$170,076	\$0	\$1,656,051			
FY 21-26 Totals			\$1,485,975	\$170,076	\$0	\$1,656,051				
		E	Stimated Project Cost (YOE\$)	\$1,485,975	\$170,076	\$0	\$1,656,051			

LEAD	AGENCY	Metr	0								
PROJEC		Regio	Regional Travel Options (2021)								
Proje	Project IDs		Projec	t Description			Project Type				
ODOT KEY	20880		gional Travel Options (RTO) pro	• •	-	help	Regional travel				
MTIP ID	70873	diversif	y trip choices reduce pollution		options						
RTP ID	11054										
Pł	nase	Year	Fund Type	Federal Amount	Minimum Local Match	Other Amount	Total Amount				
Other		2025	STBG-URBAN	\$1,617,987	\$185,186	\$0	\$1,803,173				
FY 21-26 Totals				\$1,617,987	\$185,186	\$0	\$1,803,173				
		E	stimated Project Cost (YOE\$)	\$1,617,987	\$185,186	\$0	\$1,803,173				

LEAD /	LEAD AGENCY		0				Metro							
PROJEC	CT NAME	Regio	Regional Travel Options (RTO) program (FFY 2022)											
Proje	ect IDs		Projec	t Description			Project Type							
ODOT KEY	22157		gional Travel Options (RTO) pro		-	-	Regional Program							
MTIP ID	71106		y trip choices reduce pollution on year)	and improve m	obility. (FY 2022	2 UPWP								
RTP ID	11103													
Ph	nase	Year	Fund Type	Federal	Minimum	Other	Total Amount							
				Amount	Local Match	Amount								
Other		2025	STBG-URBAN	\$2,756,697	\$315,516	\$0	\$3,072,213							
FY 21-26 Totals				\$2,756,697	\$315,516	\$0	\$3,072,213							
Estimated Project Cost (YOE\$				\$2,756,697	\$315,516	\$0	\$3,072,213							



LEAD AGENCY		Metro	Metro							
PROJEC	CT NAME	Regior	Regional Travel Options (RTO) program (FFY 2023)							
Project IDs			Projec	t Description			Project Type			
ODOT KEY	22158	-	gional Travel Options (RTO) pro	• •	-	•	Regional Program			
MTIP ID	71107	allocatio	 trip choices reduce pollution and year) 	and improve m	obility. (FY 2023	UPWP				
RTP ID	11103		. ,							
Ph	nase	Year	Fund Type	Federal	Minimum	Other	Total Amount			
				Amount	Local Match	Amount				
Other		2025	STBG-URBAN	\$2,839,398	\$324,982	\$0	\$3,164,380			
FY 21-26 Totals				\$2,839,398	\$324,982	\$0	\$3,164,380			
		Es	stimated Project Cost (YOE\$)	\$2,839,398	\$324,982	\$0	\$3,164,380			

LEAD	AGENCY	Metr	0			Metro						
PROJEC		Regio	Regional Travel Options (RTO) program (FFY 2024)									
Project IDs			Projec	t Description			Project Type					
ODOT KEY	22159		gional Travel Options (RTO) pro	• •	-	•	Regional Program					
MTIP ID	71108		y trip choices reduce pollution on year)	and improve m	obility. (FY 2024	1 UPWP						
RTP ID	11103											
Pł	nase	Year	Fund Type	Federal Amount	Minimum Local Match	Other Amount	Total Amount					
Other		2025	STBG-URBAN	\$2,924,580	\$334,731	\$0	\$3,259,311					
FY 21-26 Totals				\$2,924,580	\$334,731	\$0	\$3,259,311					
		E	Estimated Project Cost (YOE\$)	\$2,924,580	\$334,731	\$0	\$3,259,311					

LEAD AGENCY		Metro	0							
PROJEC		Safe F	Safe Routes to Schools program (FFY 2023)							
Proje	ect IDs		Projec	t Description			Project Type			
ODOT KEY 22161 Promotes through planning funding							Regional Program			
MTIP ID	71114		ffordably and efficiently access location year)	school by walk	ing biking and t	ransit. (FY				
RTP ID	12021									
Ph	nase	Year	Fund Type	Federal	Minimum	Other	Total Amount			
				Amount	Local Match	Amount				
Other		2025	STBG-URBAN	\$546,364	\$62,534	\$0	\$608,898			
FY 21-26 Totals				\$546,364	\$62,534	\$0	\$608,898			
		E	stimated Project Cost (YOE\$)	\$546,364	\$62,534	\$0	\$608,898			



LEAD AGENCY		Metro	0						
PROJEC	CT NAME	Safe R	Safe Routes to Schools program (FFY 2024)						
Proje	ect IDs		Projec	t Description			Project Type		
ODOT KEY	22162		tes through planning funding ar				Regional Program		
MTIP ID	71110	-	ffordably and efficiently access ocation year)	school by walk	ing biking and t	ransit. (FY			
RTP ID	12021								
Pł	nase	Year	Fund Type	Federal Amount	Minimum Local Match	Other Amount	Total Amount		
Other		2025	STBG-URBAN	\$562,754	\$64,410	\$0	\$627,164		
FY 21-26 Totals				\$562,754	\$64,410	\$0	\$627,164		
		E	stimated Project Cost (YOE\$)	\$562,754	\$64,410	\$0	\$627,164		

LEAD	AGENCY	Metr	Metro							
PROJEC		Safe F	Safe Routes to Schools program (SFY23 UPWP)							
Proje	ect IDs		Projec	t Description			Project Type			
ODOT KEY	22160		tes through planning funding ar		Regional Program					
MTIP ID	71109		fely affordably and efficiently access school by walking biking and transit. (FY 22 allocation year)							
RTP ID	12021									
Pł	nase	Year	Fund Type	Federal	Minimum	Other	Total Amount			
				Amount	Local Match	Amount				
Other		2022	STBG-URBAN	\$530,450	\$60,712	\$0	\$591,162			
FY 21-26 Totals				\$530,450	\$60,712	\$0	\$591,162			
		E	stimated Project Cost (YOE\$)	\$530,450	\$60,712	\$0	\$591,162			

LEAD AGENCY		Metr	0							
PROJEC	CT NAME	State	Statewide Travel Survey (SFY23 UPWP)							
Proje	ect IDs		Projec	t Description			Project Type			
ODOT KEY	22172		oution to statewide travel surve	y to inform trav	vel forecasting i	models. (FFY	Other			
MTIP ID	71105	-2022 al	2 allocation to the SFY23 UPWP)							
RTP ID	11103									
Pł	nase	Year	Fund Type	Federal	Minimum	Other	Total Amount			
				Amount	Local Match	Amount				
Other		2022	STBG-URBAN	\$350,000	\$40,059	\$0	\$390,059			
			FY 21-26 Totals	\$350,000	\$40,059	\$0	\$390,059			
		E	Estimated Project Cost (YOE\$)	\$350,000	\$40,059	\$0	\$390,059			



LEAD AGENCY		Metr	Metro							
PROJEC	CT NAME	Trans	Transit Oriented Development (TOD) program (FFY 2022)							
Proje	ect IDs		Projec	t Description			Project Type			
ODOT KEY 22163 Partner with developers and local ju			sdictions to attr	act private dev	elopment	Transit oriented				
MTIP ID	71102		ansit stations to reduce auto tri I transit investments. (FY 2022	•		iveness of	development			
RTP ID	11103	0								
Ph	nase	Year	Fund Type	Federal	Minimum	Other	Total Amount			
				Amount	Local Match	Amount				
Other		2025	STBG-URBAN	\$3,495,507	\$400,076	\$0	\$3,895,583			
FY 21-26 Totals			\$3,495,507	\$400,076	\$0	\$3,895,583				
		E	stimated Project Cost (YOE\$)	\$3,495,507	\$400,076	\$0	\$3,895,583			

LEAD	AGENCY	Metr	Metro								
PROJEC		Trans	Transit Oriented Development (TOD) program (FFY 2023)								
Project IDs			Projec	t Description			Project Type				
ODOT KEY	22164	Partne	r with developers and local juri	sdictions to attr	act private dev	elopment	Transit oriented				
MTIP ID	71103		ansit stations to reduce auto tri Il transit investments. (FY 2023			iveness of	development				
RTP ID	11103	Ŭ	,	, ,							
Pł	nase	Year	Fund Type	Federal	Minimum	Other	Total Amount				
				Amount	Local Match	Amount					
Other		2025	STBG-URBAN	\$3,600,373	\$412,079	\$0	\$4,012,452				
FY 21-26 Totals				\$3,600,373	\$412,079	\$0	\$4,012,452				
		E	stimated Project Cost (YOE\$)	\$3,600,373	\$412,079	\$0	\$4,012,452				

LEAD	LEAD AGENCY		0						
PROJE	CT NAME	Trans	Transit Oriented Development (TOD) program (FFY 2024)						
Proj	ect IDs		Projec	t Description			Project Type		
ODOT KEY 22165 Partner with developers and local ju			r with developers and local juri	sdictions to attr	act private dev	elopment	Transit oriented		
MTIP ID	71104		ansit stations to reduce auto tri Il transit investments. (FY 2024			iveness of	development		
RTP ID	11103		·	. ,					
Pł	nase	Year	Fund Type	Federal	Minimum	Other	Total Amount		
				Amount	Local Match	Amount			
Other		2025	STBG-URBAN	\$3,708,384	\$424,441	\$0	\$4,132,825		
FY 21-26 Totals			\$3,708,384	\$424,441	\$0	\$4,132,825			
Estimated Project Cost (YOE\$)				\$3,708,384	\$424,441	\$0	\$4,132,825		



LEAD	LEAD AGENCY		Metro							
PROJEC	CT NAME	Transi	Transit Oriented Development Program (2020)							
Proje	ect IDs		Projec	t Description			Project Type			
ODOT KEY 20882 Local fund portion Metro receives to				he annual Met	ro-TriMet TOD	STP and Local	Transit oriented			
MTIP ID	70874		<pre>kchange. The TOD program work ions to create vibrant downtow</pre>				development			
RTP ID	10855	-	elping to change land use							
Pł	nase	Year	Fund Type	Federal Amount	Minimum Local Match	Other Amount	Total Amount			
Other		2022	LOCAL	\$0	\$0	\$3,286,135	\$3,286,135			
FY 21-26 Totals				\$0	\$0	\$3,286,135	\$3,286,135			
		E	stimated Project Cost (YOE\$)	\$0	\$0	\$3,286,135	\$3,286,135			

LEAD	AGENCY	Metr	0								
PROJEC		Trans	Transit Oriented Development Program (2021)								
Proje	ect IDs		Project	t Description			Project Type				
ODOT KEY	20883		D program works directly with	Transit oriented							
MTIP ID	70874		ant downtowns main streets and station areas by helping to change land use development terns near transit.								
RTP ID	10855]									
Pł	nase	Year	Fund Type	Federal Amount	Minimum Local Match	Other Amount	Total Amount				
Other		2023	LOCAL	\$0	\$0	\$3,393,696	\$3,393,696				
FY 21-26 Totals				\$0	\$0	\$3,393,696	\$3,393,696				
					<u> </u>	40.000.000	<u> </u>				
		E	stimated Project Cost (YOE\$)	\$0	\$0	\$3,393,696	\$3,393,696				

LEAD	AGENCY	Metro	Metro							
PROJEC	CT NAME	Trans	portation Demand Manageme	nt (Metro)						
Proje	ect IDs		Projec	t Description			Project Type			
ODOT KEY	21593	-	h the Metro RTO program Port	Transportation						
MTIP ID	71067		t residents on available bike/pe (2019-21 RFFA Award) Keys 20	•		atives and	System Management			
RTP ID							Operations			
Ph	nase	Year	Fund Type	Federal	Minimum	Other	Total Amount			
				Amount	Local Match	Amount				
Other		2023	TA - URBAN	\$40,000	\$4,578	\$0	\$44,578			
Other		2023	STBG-URBAN	\$126,400	\$14,467	\$0	\$140,867			
			FY 21-26 Totals	\$166,400	\$19,045	\$0	\$185,445			
		E	stimated Project Cost (YOE\$)	\$166,400	\$19,045	\$0	\$185,445			



LEAD /	AGENCY	Metr	Metro								
PROJEC	CT NAME	Trans	Transportation System Mgmt Operations/ITS (2020)								
Project IDs			Projec	t Description			Project Type				
ODOT KEY 20885 Provide strategic and collaborative					-		Transportation				
MTIP ID	70875	of activ	ities for TransPort TSMO comm	ittee. (FY 2020	allocation year)		System Management				
RTP ID	11104						Operations				
Ph	nase	Year	Fund Type	Federal	Minimum	Other	Total Amount				
				Amount	Local Match	Amount					
Other		2025	STBG-URBAN	\$464,518	\$53,166	\$0	\$517,684				
FY 21-26 Totals				\$464,518	\$53,166	\$0	\$517,684				
		E	stimated Project Cost (YOE\$)	\$464,518	\$53,166	\$0	\$517,684				

LEAD	AGENCY	Metr	0								
PROJEC		Trans	Transportation System Mgmt Operations/ITS (2021)								
Project IDs			Projec	t Description			Project Type				
ODOT KEY 20886 Provide strategic and collaborative pr				ogram manager	ment including	coordination	Transportation				
MTIP ID	70875	of activ	activities for TransPort TSMO committee. (FY 2021 allocation year)								
RTP ID	11104						Operations				
Pł	nase	Year	Fund Type	Federal Amount	Minimum Local Match	Other Amount	Total Amount				
Other		2025	STBG-URBAN	\$1,801,828	\$206,227	\$0	\$2,008,055				
FY 21-26 Totals				\$1,801,828	\$206,227	\$0	\$2,008,055				
		E	Estimated Project Cost (YOE\$) \$1,801,828 \$206,227 \$0				\$2,008,055				

LEAD /	AGENCY	Metr	0						
PROJEC	CT NAME	TSMC	TSMO Administration (FFY 2023)						
Proje	ect IDs		Projec	t Description			Project Type		
ODOT KEY	22170		istration of the regional TSMO				Transportation		
MTIP ID	71125		on administration of grant alloca tee. (FY 2023 allocation year)	ations and staff	ing of the Trans	port	System Management		
RTP ID	11104		· · · ·				Operations		
Ph	nase	Year	Fund Type	Federal	Minimum	Other	Total Amount		
				Amount	Local Match	Amount			
Other		2025	STBG-URBAN	\$194,369	\$22,246	\$0	\$216,615		
FY 21-26 Totals				\$194,369	\$22,246	\$0	\$216,615		
Estimated Project Cost (YOE\$)				\$194,369	\$22,246	\$0	\$216,615		



LEAD A	LEAD AGENCY		0						
PROJEC	CT NAME	TSMC	TSMO Administration (FFY 2024)						
Proje	ect IDs		Projec	t Description			Project Type		
ODOT KEY 22171 Administration of the regional TSMC				program; provid	ling program st	rategy and	Transportation		
MTIP ID	71126	directio	on administration of grant alloca	ations and staff	ing of the Trans	port	System		
	/1120	commit	tee. (FY 2024 allocation year)				Management		
RTP ID	11104						Operations		
Ph	lase	Year	Fund Type	Federal	Minimum	Other	Total Amount		
				Amount	Local Match	Amount			
Other		2025	STBG-URBAN	\$200,200	\$22,914	\$0	\$223,114		
FY 21-26 Totals			\$200,200	\$22,914	\$0	\$223,114			
	Estimated Project Cost (YOE\$)				\$22,914	\$0	\$223,114		

LEAD	AGENCY	Metr	0				Metro						
PROJEC		TSMC	TSMO Administration (SFY23 UPWP)										
Proje	ect IDs		Projec	t Description			Project Type						
ODOT KEY 22169 Administration of the regional TSMO				•		•.	Transportation						
MTIP ID	71124		on administration of grant allocates. (FY 2022 allocation year)	ations and staff	ing of the Trans	port	System Management						
RTP ID	11104		· · · · ·				Operations						
Pł	nase	Year	Fund Type	Federal Amount	Minimum Local Match	Other Amount	Total Amount						
Planning		2022	STBG-URBAN	\$188,707	\$21,598	\$0	\$210,305						
FY 21-26 Totals				\$188,707	\$21,598	\$0	\$210,305						
		E	Stimated Project Cost (YOE\$)	\$188,707	\$21,598	\$0	\$210,305						

LEAD /	LEAD AGENCY		Metro							
PROJEC	CT NAME	TSMC	TSMO Program Sub-allocation Funds (FFY 2022)							
Proje	ect IDs		Projec	t Description			Project Type			
ODOT KEY 22166 Regional Transportation System			al Transportation System Mana	igement & Ope	rations (TSMO)	program. (FY	Transportation			
MTIP ID	71115	2022 al	location year)				System			
		_					Management			
RTP ID	12024						Operations			
Ph	nase	Year	Fund Type	Federal	Minimum	Other	Total Amount			
				Amount	Local Match	Amount				
Other		2025	STBG-URBAN	\$1,667,158	\$190,814	\$0	\$1,857,972			
FY 21-26 Totals			\$1,667,158	\$190,814	\$0	\$1,857,972				
		E	Estimated Project Cost (YOE\$)	\$1,667,158	\$190,814	\$0	\$1,857,972			



LEAD AGENCY		Metr	Metro							
PROJEC	T NAME	TSMC	TSMO Program Sub-allocation Funds (FFY 2023)							
Proje	ect IDs		Projec	t Description			Project Type			
ODOT KEY 22167 Regional Transportation System Ma				igement & Ope	rations (TSMO)	program. (FY	Transportation			
MTIP ID	71116	2023 al	location year)				System			
	/1110						Management			
RTP ID							Operations			
Ph	ase	Year	Fund Type	Federal	Minimum	Other	Total Amount			
				Amount	Local Match	Amount				
Other		2025	STBG-URBAN	\$1,717,173	\$196,538	\$0	\$1,913,711			
FY 21-26 Totals				\$1,717,173	\$196,538	\$0	\$1,913,711			
		E	stimated Project Cost (YOE\$)	\$1,717,173	\$196,538	\$0	\$1,913,711			

LEAD	AGENCY	Metr	Metro								
PROJEC	CT NAME	TSMC	TSMO Program Sub-allocation Funds (FFY 2024)								
Project IDs			Projec	t Description			Project Type				
ODOT KEY	OT KEY 22168 Regional Transportation System Man				rations progran	n. (FY 2024	Transportation				
MTIP ID	71117	allocati	on year)				System Management				
RTP ID	12024						Operations				
Pł	nase	Year	Fund Type	Federal Amount	Minimum Local Match	Other Amount	Total Amount				
Other		2025	STBG-URBAN	\$1,768,688	\$202,434	\$0	\$1,971,122				
FY 21-26 Totals				\$1,768,688	\$202,434	\$0	\$1,971,122				
Estimated Project Cost (YOE\$)				\$1,768,688	\$202,434	\$0	\$1,971,122				

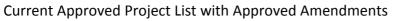
LEAD	AGENCY	Metr	0						
PROJEC	CT NAME	Tuala	Tualatin Valley Hwy Transit & Development Project						
Proje	ect IDs		Projec	t Description			Project Type		
ODOT KEY	22527	Comple	ete corridor planning including	System/corridor					
MTIP ID	71255	•	y (EDS) a locally preferred altern tive analysis for a preferred alig				planning		
RTP ID		improve	ements.			-			
Pł	nase	Year	Fund Type	Federal	Minimum	Other	Total Amount		
				Amount	Local Match	Amount			
Planning		2022	FTA Other	\$850,000	\$0	\$94,444	\$944,444		
Planning		2022	Local (Wash Co)	\$0	\$0	\$25,000	\$25,000		
Planning		2022	OTHER - LOCAL	\$0	\$0	\$784,282	\$784,282		
Planning	Planning 2022 STBG-URBAN				\$79,079	\$0	\$769,997		
			FY 21-26 Totals	\$1,540,918	\$79,079	\$903,726	\$2,523,723		
		E	stimated Project Cost (YOE\$)	\$1,540,918	\$79,079	\$903,726	\$2,523,723		



LEAD	AGENCY	Metr	Metro						
PROJEC		Willa	Willamette Greenway Trail: Columbia Blvd Bridge						
Proje	ect IDs		Projec	t Description			Project Type		
ODOT KEY18832 Construct a bicycle and pedestrian bridge over Columbia Boulevard and an						Trail			
MTIP ID	70774		on of the Willamette Greenway termini in Chimney Park to the	•					
RTP ID	11640	-	olumbia Slough.			,			
Pł	nase	Year	Fund Type	Federal	Minimum	Other	Total Amount		
				Amount	Local Match	Amount			
Constructio	n	2024	State STP (M240)	\$1,131,861	\$129,547	\$830,973	\$2,092,381		
FY 21-26 Totals \$1,131,861 \$129,547 \$830,97						\$830,973	\$2,092,381		
			Prior Years' Totals	\$448,650	\$51,350	\$20,000	\$520,000		
Estimated Project Cost (YOE\$) \$1,580,511 \$180,897						\$850,973	\$2,612,381		

LEAD	AGENCY	Milw	aukie						
PROJEC		Washington/Monroe: SE 37th - SE Linwood Ave							
Proje	ect IDs		Projec	t Description			Project Type		
ODOT KEY	22141	Constr	uct bicycle and pedestrian impr	ovements (segr	ments D and E)	on	Active		
MTIP ID	71087		gton and Monroe starting on V Ave to Monroe and Monroe eas	•			Transportation		
RTP ID	10099	safety i	mprovements.						
Pł	nase	Year	Fund Type	Federal Amount	Minimum Local Match	Other Amount	Total Amount		
Preliminary	engineering	2022	STBG-URBAN	\$712,387	\$81,536	\$861,233	\$1,655,156		
Purchase rig	ght of way	2024	LOCAL	\$0	\$0	\$671,000	\$671,000		
Other		2026	LOCAL	\$0	\$0	\$100,000	\$100,000		
Constructio	n	2026	STBG-URBAN	\$3,148,401	\$360,349	\$0	\$3,508,750		
			FY 21-26 Totals	\$3,860,788	\$441,885	\$1,632,233	\$5,934,906		
		E	stimated Project Cost (YOE\$)	\$3,860,788	\$441,885	\$1,632,233	\$5,934,906		

LEAD	LEAD AGENCY		nomah County								
PROJE	CT NAME	Hawt	Hawthorne Bridge Ramps								
Proj	ect IDs		Projec	t Description			Project Type				
ODOT KEY	21882		e the bridge driving surface and	l repair the join	ts on the east a	nd west	Roadway and				
MTIP ID	71201	approa	ches to repair vehicle damage				bridge				
RTP ID	12092	-									
Pł	nase	Year	Fund Type	Federal	Minimum	Other	Total Amount				
				Amount	Local Match	Amount					
Preliminary	engineering	2021	STBG - STATE	\$1,454,036	\$166,421	\$0	\$1,620,457				
Constructio	n	2023	STBG - STATE	\$7,118,759	\$814,774	\$0	\$7,933,533				
FY 21-26 Totals				\$8,572,795	\$981,195	\$0	\$9,553,990				
		E	stimated Project Cost (YOE\$)	\$981,195	\$0	\$9,553,990					





LEAD AGENCY		Multr	Multnomah County							
PROJEC	CT NAME	Morri	Morrison St.: Morrison (Willamette River) Bridge (Portland)							
Proje	ect IDs		Projec	t Description			Project Type			
ODOT KEY										
MTIP ID	71202	River to	ver to avoid posting bridge for less then legal loads.							
RTP ID	12092									
Pł	nase	Year	Fund Type	Federal Amount	Minimum Local Match	Other Amount	Total Amount			
Preliminary	engineering	2023	STBG - STATE	\$1,604,929	\$183,691	\$0	\$1,788,620			
Constructio	n	2024	STBG - STATE	\$6,477,527	\$741,382	\$0	\$7,218,909			
FY 21-26 Totals				\$8,082,456	\$925,073	\$0	\$9,007,529			
		E	stimated Project Cost (YOE\$)	\$8,082,456	\$925,073	\$0	\$9,007,529			

LEAD	AGENCY	Mult	nomah County			Multnomah County						
PROJEC		Sandy	Sandy Blvd: Gresham to 230th Ave									
Proje	ect IDs		Projec	t Description			Project Type					
ODOT KEY 22137 Complete project development activ			-		•	Active						
MTIP ID	71093		ruct Sandy Blvd to minor arteri e improvements to close an ea				Transportation					
RTP ID	10399	transpo	ortation network	. .	-							
Pł	nase	Year	Fund Type	Federal Amount	Minimum Local Match	Other Amount	Total Amount					
Planning		2023	STBG-URBAN	\$1,275,985	\$146,042	\$0	\$1,422,027					
FY 21-26 Totals			\$1,275,985	\$146,042	\$0	\$1,422,027						
Estimated Project Cost (YOE				\$1,275,985	\$146,042	\$0	\$1,422,027					

LEAD	AGENCY	Multr	nomah County							
PROJE	CT NAME	SW 25	SW 257th Dr at Sturges Dr/Cherry Park Rd (Multnomah County)							
Proj	ect IDs		Projec	t Description			Project Type			
ODOT KEY 21623 Install green painted bike boxes at t Cherry Park Road to the intersection					•		Roadway and			
MTIP ID	71177		Park Road to the intersection of I for vulnerable road users.	r Sw 257th Driv	e to increase sa	arety and	bridge			
RTP ID	11684									
Pł	nase	Year	Fund Type	Federal	Minimum	Other	Total Amount			
				Amount	Local Match	Amount				
Preliminary	engineering	2022	HSIP (92.22)	\$3,763	\$317	\$0	\$4,080			
Constructio	'n	2022	HSIP (92.22)	\$40,382	\$3,407	\$0	\$43,789			
FY 21-26 Totals			\$44,145	\$3,724	\$0	\$47,869				
		E	stimated Project Cost (YOE\$)	\$44,145	\$3,724	\$0	\$47,869			



LEAD	AGENCY	ODO.	Т							
PROJEC	CT NAME	Adva	Advanced Traffic Controller (ATC): Portland Metro Upgrades							
Proje	ect IDs		Projec	t Description			Project Type			
ODOT KEY 22483 Purchase Advanced Transportation Controllers (ATCs hardware and						software) and	Transportation			
MTIP ID	71249	convert	ing the existing traffic signal tin	ning atvarious l	ocations in Regi	ion 1	System			
	71245						Management			
RTP ID	11104						Operations			
Pł	nase	Year	Fund Type	Federal	Minimum	Other	Total Amount			
				Amount	Local Match	Amount				
Other		2021	STBG-URBAN	\$239,507	\$27,413	\$0	\$266,920			
FY 21-26 Totals				\$239,507	\$27,413	\$0	\$266,920			
Estimated Project Cost (YOE\$)				\$239,507	\$27,413	\$0	\$266,920			

LEAD	AGENCY	OD0	ODOT							
PROJE		Centra	Central Systemic Signals and Illumination (ODOT)							
Proj	ect IDs		Projec	t Description			Project Type			
ODOT KEY	20335		ation; intersection work; bike a		•		Roadway and			
MTIP ID	70950		es; signal work; signs; warnings afety improvements at various			ation; and	bridge			
RTP ID	12095			-	-					
Pł	nase	Year	Fund Type	Federal	Minimum	Other	Total Amount			
				Amount	Local Match	Amount				
Purchase rig	ght of way	2021	HSIP (92.22)	\$59,580	\$5,026	\$1,594	\$66,200			
Other		2021	STATE-GEN	\$0	\$0	\$37,320	\$37,320			
Constructio	n	2022	AC-HSIP (92.22%)	\$3,336,446	\$281,474	\$154,505	\$3,772,425			
FY 21-26 Totals				\$3,396,026	\$286,500	\$193,419	\$3,875,945			
			Prior Years' Totals	\$1,301,660	\$109,813	\$34,816	\$1,446,289			
		E	stimated Project Cost (YOE\$)	\$4,697,686	\$396,313	\$228,235	\$5,322,234			

LEAD	AGENCY	ODO.	ODOT							
PROJEC	CT NAME	City o	City of Gresham Safety Project							
Proje	ect IDs		Projec	t Description			Project Type			
ODOT KEY	20303		ction improvements; upgrade t			-	Roadway and			
MTIP ID	70943		s; traffic separators; striping; si ements.	gning; warning	s; and other safe	ety	bridge			
RTP ID	12095									
Pł	nase	Year	Fund Type	Federal	Minimum	Other	Total Amount			
				Amount	Local Match	Amount				
Purchase rig	ght of way	2021	AC-HSIP (92.22%)	\$99,598	\$8,402	\$0	\$108,000			
Constructio	n	2022	HSIP (92.22)	\$997,083	\$84,117	\$0	\$1,081,200			
Constructio	Construction 2022		ACP0 (92.22%)	\$9,222	\$778	\$0	\$10,000			
			FY 21-26 Totals	\$1,105,903	\$93,297	\$0	\$1,199,200			
			Prior Years' Totals	\$365,929	\$30,871	\$0	\$396,800			
		E	stimated Project Cost (YOE\$)	\$1,471,832	\$124,168	\$0	\$1,596,000			



LEAD	AGENCY	ODO.	Г							
PROJEC	CT NAME	Colun	Columbia Bottomlands Mitigation/Conservation							
Proje	ect IDs		Projec	t Description			Project Type			
ODOT KEY	22075	075 Develop a long term mitigation/conservation bank in the Lower Willamette Watershed that generates credits for aquatic resources to be used by the greatest								
MTIP ID	71150		hed that generates credits for a r of Endangered Species Act (ES	•		y the greatest				
RTP ID										
Ph	nase	Year	Fund Type	Federal	Minimum	Other	Total Amount			
				Amount	Local Match	Amount				
Purchase rig	ght of way	2022	STATE-GEN	\$0	\$0	\$1,000,000	\$1,000,000			
Constructio	n	2022	STATE-GEN	\$0	\$0	\$1,550,000	\$1,550,000			
FY 21-26 Totals				\$0	\$0	\$2,550,000	\$2,550,000			
			Prior Years' Totals	\$0	\$0	\$400,000	\$400,000			
		E	stimated Project Cost (YOE\$)	\$0	\$0	\$2,950,000	\$2,950,000			

LEAD	LEAD AGENCY		Т								
PROJEC		Corne	Cornelius Pass Hwy: US26 to US30 ITS Improvements								
Proje	ect IDs		Projec	t Description			Project Type				
ODOT KEY	22421		nelius Pass Hwy complete vario	•	•		Roadway and bridge				
MTIP ID	71244		grade and install signing striping and signal equipment as well as install new ITS vices such as cameras and variable message signs for improved traveler safety.								
RTP ID	12095										
Pł	nase	Year	Fund Type	Federal Amount	Minimum Local Match	Other Amount	Total Amount				
Preliminary	engineering	2021	TA - STATE	\$1,185,887	\$135,730	\$0	\$1,321,617				
Purchase rig	ght of way	2023	TA - STATE	\$132,278	\$15,140	\$0	\$147,418				
Other		2023	TA - STATE	\$53,838	\$6,162	\$0	\$60,000				
Constructio	n	2024	AC-TAS	\$1,362,660	\$155,963	\$0	\$1,518,623				
Construction 2		2024	TA - STATE	\$1,458,419	\$166,923	\$0	\$1,625,342				
			FY 21-26 Totals	\$4,193,082	\$479,918	\$0	\$4,673,000				
		E	stimated Project Cost (YOE\$)	\$4,193,082	\$479,918	\$0	\$4,673,000				

LEAD	AGENCY	ODOT	Г							
PROJEC		Corne	Cornelius Pass Road Arterial Corridor Management							
Proje	ect IDs		Projec	t Description			Project Type			
ODOT KEY	21500	Implem	nent a variety of ITS treatments	to enhance saf	ety and mobili	ty in rural and	Transportation			
MTIP ID	71078		an Washington County and Mu o OR8 TV Highway) (ATCMTD cl		y (Cornelius Pa	ss Road from	System Management			
RTP ID	11104						Operations			
Pł	nase	Year	Fund Type	Federal	Minimum	Other	Total Amount			
				Amount	Local Match	Amount				
Other		2022	Local (Wash Co)	\$0	\$0	\$800,700	\$800,700			
Constructio	n	2022	ATCMTD (100%)	\$1,160,000	\$0	\$295,200	\$1,455,200			
			FY 21-26 Totals	\$1,160,000	\$0	\$1,095,900	\$2,255,900			
Prior Years' Totals				\$440,000	\$0	\$104,100	\$544,100			
Estimated Project Cost (YOE\$)				\$1,600,000	\$0	\$1,200,000	\$2,800,000			



LEAD	AGENCY	OD01	Г							
PROJEC	CT NAME	East S	East Systemic Signals and Illumination (ODOT)							
Proje	ect IDs		Projec	t Description			Project Type			
ODOT KEY	20339	-	s at locations in east jurisdictio		Roadway and					
MTIP ID	70953		ntion; intersection work; bike/p gs; striping; medians; utility relo				bridge			
RTP ID	12095	(ARTS								
Pł	nase	Year	Fund Type	Federal	Minimum	Other	Total Amount			
				Amount	Local Match	Amount				
Constructio	n	2022	State STBG (100%)	\$3,258,036	\$0	\$58,039	\$3,316,075			
Constructio	n	2022	HSIP (100%)	\$473,457	\$0	\$0	\$473,457			
Constructio	n	2022	AC-HSIP (100%)	\$709,244	\$0	\$0	\$709,244			
FY 21-26				\$4,440,737	\$0	\$58,039	\$4,498,776			
			Prior Years' Totals	\$589,286	\$49,714	\$0	\$639,000			
		E	stimated Project Cost (YOE\$)	\$5,030,023	\$49,714	\$58,039	\$5,137,776			

LEAD	AGENCY	ODOT								
PROJECT NAME		I-205 E	I-205 Exit Ramps at SE Division St							
Project IDs			Projec	t Description			Project Type			
ODOT KEY	20480	Improve	ments on northbound and so	E Division	Roadway and					
MTIP ID	71006		/ork includes lane adjustment ion signing resurfacing and cu	•	• •	•	bridge			
RTP ID					,					
Pł	nase	Year	Fund Type	Federal	Minimum	Other	Total Amount			
				Amount	Local Match	Amount				
Constructio	n	2021	ACP0 (100%)	\$364,459	\$0	\$1,541	\$366,000			
Constructio	n	2021	HSIP (100%)	\$2,292,117	\$0	\$0	\$2,292,117			
FY 21-26 Totals				\$2,656,576	\$0	\$1,541	\$2,658,117			
Prior Years' T			Prior Years' Totals	\$1,056,142	\$0	\$13,705	\$1,069,847			
Estimated Project Cost (YOE\$				\$3,712,718	\$0	\$15,246	\$3,727,964			

LEAD	AGENCY	OD0	Г							
PROJE	CT NAME	I-205:	I-205: I-5 to OR 213 Phase 1A							
Proj	ect IDs		Proje	ct Description			Project Type			
ODOT KEY 22467 Abernethy Bridge segment to includ				-		-	Roadway and			
MTIP ID	71251		ng roundabout at lâ€205/OR43 valls stormwater improvemen				bridge			
RTP ID	11969									
Pł	hase	Year	Fund Type	Federal	Minimum	Other	Total Amount			
				Amount	Local Match	Amount				
Other		2022	STATE-GEN	\$0	\$0	\$350,000	\$350,000			
Constructio	n	2022	ACP0 (100%)	\$359,200,000	\$0	\$15,800,000	\$375,000,000			
FY 21-26 Totals				\$359,200,000	\$0	\$16,150,000	\$375,350,000			
		E	stimated Project Cost (YOE\$)	\$359,200,000	\$0	\$16,150,000	\$375,350,000			



LEAD	AGENCY	ODOT							
PROJEC	CT NAME	I-5 Bridg	I-5 Bridges: Multnomah Blvd Capital Hwy Ramp Barbur Blvd						
Proje	ect IDs		Projec	t Description			Project Type		
ODOT KEY 20465 On Multnomah Blvd and Capital Hig							Roadway and		
MTIP ID	70998	-	iving surface replace or repain rent safety standards. On Bar			-	bridge		
RTP ID	12092	parts.		_	-	-			
Pł	nase	Year	Fund Type	Federal	Minimum	Other	Total Amount		
				Amount	Local Match	Amount			
Constructio	n	2021	STBG - STATE	\$3,705,820	\$424,148	\$0	\$4,129,968		
Constructio	n	2021	AC-STBGS	\$787,715	\$90,158	\$0	\$877,873		
FY 21-26 Totals				\$4,493,535	\$514,306	\$0	\$5,007,841		
Prior Years' Totals				\$308,420	\$35,300	\$0	\$343,720		
Estimated Project Cost (YOE\$)			\$4,801,955	\$549,606	\$0	\$5,351,561			

LEAD	AGENCY	OD0	Т					
PROJEC	PROJECT NAME		ver 26th Avenue Bridge					
Project IDs			Projec	t Description			Project Type	
ODOT KEY	20486	-	place the bridge to ensure connectivity. Complete a Value Engineering study					
MTIP ID	70977		vill evaluate the functions of th al project value.	e project with t	he objective of	enhancing	bridge	
RTP ID	12092							
Pł	nase	Year	Fund Type	Federal	Minimum	Other	Total Amount	
				Amount	Local Match	Amount		
Constructio	n	2022	AC-NHPP (92.22%)	\$26,793,259	\$2,260,373	\$0	\$29,053,632	
FY 21-26 Totals \$26,793,25				\$26,793,259	\$2,260,373	\$0	\$29,053,632	
			Prior Years' Totals	\$4,885,234	\$412,135	\$0	\$5,297,369	
		E	Estimated Project Cost (YOE\$)	\$31,678,493	\$2,672,508	\$0	\$34,351,001	

LEAD	AGENCY	OD0	Г						
PROJECT NAME		I-5 Over NE Hassalo St and NE Holladay St (BR#08583)							
Project IDs			Projec	t Description			Project Type		
ODOT KEY	21219	On I-5 (over NE Hassalo St and NE Holl	aday St (BR#085	583) replace the	e current	Roadway and		
MTIP ID	71043	structur	ral overlay (HB2017 Awarded P	d)	bridge				
RTP ID									
Pł	nase	Year	Fund Type	Federal	Minimum	Other	Total Amount		
				Amount	Local Match	Amount			
Preliminary	engineering	2022	NHPP (92.22%)	\$922,200	\$77,800	\$0	\$1,000,000		
Constructio	n	2024	AC-HB2017 (92.22%)	\$3,688,800	\$311,200	\$0	\$4,000,000		
			FY 21-26 Totals	\$4,611,000	\$389,000	\$0	\$5,000,000		
		E	stimated Project Cost (YOE\$)	\$4,611,000	\$389,000	\$0	\$5,000,000		



LEAD AGENCY		OD0	Т							
PROJEC		I-5: E	I-5: E Burnside St - Marquam Bridge							
Proje	Project IDs		Projec	t Description			Project Type			
ODOT KEY	21799		o determine the construction n		ture pavement	resurfacing	Roadway and			
MTIP ID	71199	project	bridge							
RTP ID	12094	_								
Pł	nase	Year	Fund Type	Federal	Minimum	Other	Total Amount			
				Amount	Local Match	Amount				
Planning		2021	NHPP (92.22%)	\$645,540	\$54,460	\$0	\$700,000			
FY 21-			FY 21-26 Totals	\$645,540	\$54,460	\$0	\$700,000			
		E	Estimated Project Cost (YOE\$) \$645,540 \$54,460			\$0	\$700,000			

LEAD	AGENCY	OD0	ODOT							
PROJE	CT NAME	1-5: 1-2	I-5: I-205 Interchange - Boone (Willamette River) Bridge							
Proj	ect IDs		Projec	ct Description			Project Type			
ODOT KEY 20411 Remove and replace asphalt surface						•	Roadway and			
MTIP ID	70968		5. This includes the driving surf to gain acceptable rail height a		• .•	rail on two	bridge			
RTP ID	12094			·						
Pł	nase	Year	Fund Type	Federal	Minimum	Other	Total Amount			
				Amount	Local Match	Amount				
Constructio	n	2021	NHPP (92.22%)	\$7,626,850	\$643,428	\$0	\$8,270,278			
Constructio	n	2021	AC-NHPP (92.22%)	\$3,799,856	\$320,569	\$0	\$4,120,425			
FY 21-26 Totals			FY 21-26 Totals	\$11,426,706	\$963,997	\$0	\$12,390,703			
Prior Years' Totals			\$899,677	\$75,900	\$0	\$975,577				
Estimated Project Cost (stimated Project Cost (YOE\$)	\$12,326,383	\$1,039,897	\$0	\$13,366,280			

LEAD	AGENCY	OD0	Т						
PROJEC	CT NAME	I-B: Interstate Bridge NB Electrical Components (Portland)							
Proje	ect IDs		Project Description						
ODOT KEY	22316		e the electrical components to i	make the syster	n permanent ra	ather than a	Roadway and		
MTIP ID	71235	tempor	ary fix. (Bridge ID: 01377A)				bridge		
RTP ID	12092								
Ph	nase	Year	Fund Type	Federal	Minimum	Other	Total Amount		
				Amount	Local Match	Amount			
Preliminary	engineering	2022	LOCAL	\$0	\$0	\$20,000	\$20,000		
Preliminary	engineering	2022	HB2017	\$0	\$0	\$20,000	\$20,000		
Constructio	n	2022	LOCAL	\$0	\$0	\$230,000	\$230,000		
Constructio	n	2022	HB2017	\$0	\$0	\$230,000	\$230,000		
FY 21-26 Totals				\$0	\$0	\$500,000	\$500,000		
		E	Estimated Project Cost (YOE\$)	\$0	\$0	\$500,000	\$500,000		



LEAD	LEAD AGENCY		ODOT							
PROJEC	CT NAME	I-B: Interstate Bridges Bearing Replacement (Portland)								
Proje	ect IDs		Projec	t Description			Project Type			
ODOT KEY	22317		e the bearings to allow the brid	ge to function a	as it was design	ed (Bridge ID:	Roadway and			
MTIP ID	71233	01377A	x & 07333)				bridge			
RTP ID	12092									
Ph	nase	Year	Fund Type	Federal	Minimum	Other	Total Amount			
				Amount	Local Match	Amount				
Preliminary	engineering	2022	HB2017	\$0	\$0	\$15,000	\$15,000			
Preliminary	engineering	2022	LOCAL	\$0	\$0	\$15,000	\$15,000			
Constructio	n	2022	HB2017	\$0	\$0	\$260,000	\$260,000			
Constructio	n	2022	LOCAL	\$0	\$0	\$260,000	\$260,000			
			FY 21-26 Totals	\$0	\$0	\$550,000	\$550,000			
		E	stimated Project Cost (YOE\$)	\$0	\$0	\$550,000	\$550,000			

LEAD	LEAD AGENCY		ODOT							
PROJE	CT NAME	I-🗄: Interstate Bridges Control Equipment (Portland)								
Proj	ect IDs		Projec	t Description			Project Type			
ODOT KEY	22315		e the control system equipmen		e bridges in ord	er to ensure	Roadway and			
MTIP ID	71234	consiste	ent operation (Bridge ID: 01377	A & U/333)			bridge			
RTP ID	12092									
Pł	nase	Year	Fund Type	Federal	Minimum	Other	Total Amount			
				Amount	Local Match	Amount				
Preliminary	engineering	2022	HB2017	\$0	\$0	\$40,000	\$40,000			
Preliminary	engineering	2022	LOCAL	\$0	\$0	\$40,000	\$40,000			
Constructio	n	2022	LOCAL	\$0	\$0	\$460,000	\$460,000			
Constructio	n	2022	HB2017	\$0	\$0	\$460,000	\$460,000			
FY 21-26 Totals				\$0	\$0	\$1,000,000	\$1,000,000			
	Estimated Project Cost (YOE\$)				\$0	\$1,000,000	\$1,000,000			



LEAD AGENCY		ODOT						
PROJECT NAME		I-5: Marquam Bridge - Capitol Highway (2)						
Project IDs			Project Type					
ODOT KEY	21602	Install	Transportation					
MTIP ID	71156	informi	informing drivers of expected downstream conditions. System Management Operations					
RTP ID	11104							
Phase		Year	Fund Type	Federal	Minimum	Other	Total Amount	
				Amount	Local Match	Amount		
Preliminary engineering		2021	NHPP (92.22%)	\$845,192	\$71,303	\$0	\$916,495	
Purchase right of way		2022	NHPP (92.22%)	\$18,544	\$1,564	\$0	\$20,108	
Other		2023	NHPP (92.22%)	\$61,810	\$5,215	\$0	\$67,025	
Construction		2023	NHPP (92.22%)	\$6,361,843	\$536,707	\$0	\$6,898,550	
			FY 21-26 Totals	\$7,287,389	\$614,789	\$0	\$7,902,178	
Estimated Project Cost (YOE\$)				\$7,287,389	\$614,789	\$0	\$7,902,178	

LEAD AGENCY		ODOT						
PROJECT NAME		I-84: Corbett Interchange - Multnomah Falls						
Project IDs			Project Type					
ODOT KEY	20363		Rehabilitation and replacement of culverts to repair damage and prevent roadRoadway anddeterioration.bridge					
MTIP ID	71250	deterio						
RTP ID	12093							
Phase		Year	Fund Type	Federal Amount	Minimum Local Match	Other Amount	Total Amount	
Construction		2022	AC-NHPP (92.22%)	\$597,765	\$50,430	\$0	\$648,195	
			FY 21-26 Totals	\$597,765	\$50,430	\$0	\$648,195	
Prior Years' Totals			\$1,060,529	\$89,470	\$0	\$1,149,999		
Estimated Project Cost (Y			stimated Project Cost (YOE\$)	\$1,658,294	\$139,900	\$0	\$1,798,194	

LEAD AGENCY		ODOT							
PROJECT NAME		I-84: Corbett Interchange - Multnomah Falls Phase 2							
Project IDs			Project Type						
ODOT KEY	22504		Rehabilitation and replacement of culverts to repair damage and prevent road deterioration.Roadway and bridge						
MTIP ID	71264	deterio							
RTP ID	12093	-							
Phase		Year	Fund Type	Federal	Minimum	Other	Total Amount		
				Amount	Local Match	Amount			
Preliminary engineering		2022	AC-STBGS (92.22)	\$1,094,118	\$92,304	\$0	\$1,186,422		
Purchase right of way		2023	AC-STBGS (92.22)	\$122,653	\$10,347	\$0	\$133,000		
Construction		2024	AC-STBGS (92.22)	\$2,053,948	\$173,278	\$0	\$2,227,226		
			FY 21-26 Totals	\$3,270,719	\$275,929	\$0	\$3,546,648		
Estimated Project Cost (YOE\$)				\$3,270,719	\$275,929	\$0	\$3,546,648		



LEAD A	AGENCY	ODO.	ODOT							
PROJEC	CT NAME	I-84: (I-84: Gorge Corridor-Community Engagement and Outreach							
Proje	ect IDs		Projec	t Description			Project Type			
ODOT KEY	22414		involving multiple projects co			•.	System/corridor			
MTIP ID	71245		oment and implementation to i of planned improvements.	nform commun	ity members tra	avelers and	planning			
RTP ID										
Ph	lase	Year	Fund Type	Federal	Minimum	Other	Total Amount			
				Amount	Local Match	Amount				
Other		2021	NHPP (92.22%)	\$1,000,641	\$84,418	\$0	\$1,085,059			
Other		2021	ACP0 (92.22%)	\$62,723	\$5,292	\$0	\$68,015			
Other		2021	FLAP (G20E)	\$120,000	\$13,735	\$0	\$133,735			
Other		2021	Fed Lands Access	\$201,478	\$0	\$0	\$201,478			
			FY 21-26 Totals	\$1,384,842	\$103,445	\$0	\$1,488,287			
	Estimated Project Cost (YOE\$) \$1,384,842 \$103,445 \$0									

LEAD	AGENCY	OD01	ODOT							
PROJE	CT NAME	I-84: I	I-84: I-205 - Marine Drive							
Proj	ect IDs		Projec	ct Description			Project Type			
ODOT KEY	20410		remove/replace asphalt surfa							
MTIP ID	70967	driving : Project)	surface of four bridges (#0708	3A #07044A #07	043A & #13514	IF) (HB2017				
RTP ID	12094									
Pł	nase	Year	Fund Type	Federal	Minimum	Other	Total Amount			
				Amount	Local Match	Amount				
Other		2022	STATE-GEN	\$0	\$0	\$40,000	\$40,000			
Constructio	'n	2022	STBG - STATE	\$260,222	\$29,784	\$0	\$290,006			
Constructio	'n	2022	AC-NHPP (92.22%)	\$7,614,141	\$642,355	\$0	\$8,256,496			
Constructio	n	2022	NHPP (Z001)	\$3,713,526	\$425,030	\$0	\$4,138,556			
			FY 21-26 Totals	\$11,587,889	\$1,097,169	\$40,000	\$12,725,058			
			Prior Years' Totals	\$435,861	\$36,771	\$0	\$472,632			
		E	stimated Project Cost (YOE\$)	\$12,023,750	\$1,133,940	\$40,000	\$13,197,690			

LEAD	AGENCY	OD0	ODOT							
PROJEC	CT NAME	NE Ai	NE Airport Way Arterial Corridor Management							
Proje	ect IDs		Projec	t Description			Project Type			
ODOT KEY	21496	ATCMT	D child project to deploy ITS in	frastructure alo	ng Airport Way	from 82nd	Transportation			
MTIP ID	71076		Riverside Parkway including upo nication etc.	date signal colle	ectors CCTV carr	neras fiber	System Management			
RTP ID	11104						Operations			
Pł	nase	Year	Fund Type	Federal	Minimum	Other	Total Amount			
				Amount	Local Match	Amount				
Other		2021	ATCMTD (100%)	\$50,000	\$0	\$0	\$50,000			
Constructio	n	2022	ATCMTD (100%)	\$890,000	\$0	\$0	\$890,000			
FY 21-26 Totals \$					\$0	\$0	\$940,000			
			Prior Years' Totals	\$260,000	\$0	\$0	\$260,000			
		E	stimated Project Cost (YOE\$)	\$1,200,000	\$0	\$0	\$1,200,000			



LEAD .	AGENCY	ODO.	ODOT						
PROJE	CT NAME	NW 1	12th Street and PNWR Rail Cro	ssing Upgrade	5				
Proj	ect IDs		Projec	t Description			Project Type		
ODOT KEY	22440		tive warning devices to the rail		-		Roadway and		
MTIP ID	71261		tland & Western Railroad locat ail crossing incidents with mot			o decrease	bridge		
RTP ID	12095		5						
Pł	nase	Year	Fund Type	Federal	Minimum	Other	Total Amount		
				Amount	Local Match	Amount			
Preliminary	engineering	2022	AC-RAIL	\$67,500	\$7,500	\$0	\$75,000		
Other		2023	AC-RAIL	\$1,044,000	\$116,000	\$0	\$1,160,000		
FY 21-26 Totals				\$1,111,500	\$123,500	\$0	\$1,235,000		
		E	stimated Project Cost (YOE\$)	\$1,111,500	\$123,500	\$0	\$1,235,000		

LEAD	AGENCY	ODO.	ODOT							
PROJEC	CT NAME	OR10	DR10 (Wash Co) & OR99E (Milwaukie/Oregon City) Curb Ramps							
Project IDs			Projec	t Description			Project Type			
ODOT KEY	22468		uct to American Disabilities Act				Roadway and			
MTIP ID	71258		e locations along US30BY OR10 tate highways more accessible t		,	barriers and	bridge			
RTP ID	12095		U							
Pł	nase	Year	Fund Type	Federal Amount	Minimum Local Match	Other Amount	Total Amount			
Constructio	n	2022	AC-STBGS	\$7,178,400	\$821,600	\$0	\$8,000,000			
FY 21-26 Totals			\$7,178,400	\$821,600	\$0	\$8,000,000				
Estimated Project Cost (YOE\$)				\$7,178,400	\$821,600	\$0	\$8,000,000			

LEAD A	AGENCY	ODO.	Т						
PROJEC	CT NAME	OR12	OR120: Columbia Slough Bridge						
Proje	ect IDs		Projec	t Description			Project Type		
ODOT KEY	21709		o determine the alignment and	-	Roadway and				
MTIP ID	71195		ment of the existing timber stru and can no longer support heav		osolete costly to	o continuously	bridge		
RTP ID	12092		0 11						
Ph	lase	Year	Fund Type	Federal	Minimum	Other	Total Amount		
				Amount	Local Match	Amount			
Planning		2021	STBG - STATE	\$448,650	\$51 <i>,</i> 350	\$0	\$500,000		
FY 21-26 Totals				\$448,650	\$51,350	\$0	\$500,000		
		E	Estimated Project Cost (YOE\$)	\$448,650	\$51,350	\$0	\$500,000		



LEAD /	AGENCY	ODO.	ODOT						
PROJEC	CT NAME	OR14	OR141 (Hall Blvd): Scholls Ferry Rd - Locust St						
Proje	ect IDs		Projec	t Description			Project Type		
ODOT KEY							Pedestrian		
MTIP ID	70806		ict and complete ADA curb and utton poles relocate signal junct			•			
RTP ID	12095	improv	e access.						
Ph	nase	Year	Fund Type	Federal	Minimum	Other	Total Amount		
				Amount	Local Match	Amount			
Constructio	n	2022	AC-STBGS	\$3,162,982	\$362,017	\$0	\$3,524,999		
FY 21-26 Totals \$3,162,982 \$362,017 \$0						\$0	\$3,524,999		
			Prior Years' Totals	\$2,126,338	\$243,369	\$0	\$2,369,707		
Estimated Project Cost (YOE\$) \$5,289,320 \$60					\$605,386	\$0	\$5,894,706		

LEAD	AGENCY	ODO.	Т						
PROJEC		OR141/OR217 Curb Ramps							
Project IDs			Projec	t Description			Project Type		
ODOT KEY	22431		ous location on OR 141 (Hall Bl	•	d Ave in the Tig	ard area	Roadway and		
MTIP ID	71247	constru	ict ADA compliant curbs and rai	mps.			bridge		
RTP ID	12095	-							
Pł	nase	Year	Fund Type	Federal	Minimum	Other	Total Amount		
				Amount	Local Match	Amount			
Preliminary	engineering	2021	STBG - STATE	\$851,830	\$97,496	\$0	\$949,326		
Purchase rig	ght of way	2023	AC-STBGS	\$299,730	\$34,305	\$0	\$334,035		
Constructio	n	2023	AC-STBGS	\$1,304,043	\$149,254	\$0	\$1,453,297		
			FY 21-26 Totals	\$2,455,603	\$281,055	\$0	\$2,736,658		
Estimated Project Cost (YOE\$				\$2,455,603	\$281,055	\$0	\$2,736,658		

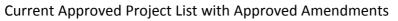
LEAD	AGENCY	ODO.	Г				
PROJE	CT NAME						
Proj	ect IDs		Projec	t Description			Project Type
ODOT KEY	21495		oject will implement a variety o		Transportation		
MTIP ID	71075		ty along the congested industri ⁻ D child)	al OR212/224 c	orridor in Clack	amas County	System Management
RTP ID	11104						Operations
Pł	nase	Year	Fund Type	Federal	Minimum	Other	Total Amount
				Amount	Local Match	Amount	
Other		2022	ATCMTD (100%)	\$75,000	\$0	\$0	\$75,000
Constructio	n	2022	ATCMTD (100%)	\$2,425,000	\$0	\$0	\$2,425,000
FY 21-26 Totals \$2,500,000 \$0						\$0	\$2,500,000
			Prior Years' Totals	\$300,000	\$0	\$0	\$300,000
		E	stimated Project Cost (YOE\$)	\$2,800,000	\$0	\$0	\$2,800,000



LEAD	AGENCY	ODO.	Т	ODOT						
PROJEC		OR21	OR213 (82nd Ave): SE Foster Rd - SE Thompson Rd							
Proje	ect IDs		Projec	t Description			Project Type			
ODOT KEY	21177	On OR	213 (82nd Ave) from SE Foster	Rd to SE Thomp	son Rd repave/	rehab road	Roadway and			
MTIP ID	71035		grade ADA ramps address drainage add bridge surface projection and enhance bridge d crossings (HB2017 \$9.2 million original Award)							
RTP ID	12092]		. ,						
Pł	nase	Year	Fund Type	Federal	Minimum	Other	Total Amount			
				Amount	Local Match	Amount				
Constructio	n	2023	AC-STBGS	\$11,663,379	\$1,334,926	\$0	\$12,998,305			
FY 21-26 Totals			FY 21-26 Totals	\$11,663,379	\$1,334,926	\$0	\$12,998,305			
			Prior Years' Totals	\$7,554,166	\$864,609	\$38,000	\$8,456,775			
			stimated Project Cost (YOE\$)	\$19,217,545	\$2,199,535	\$38,000	\$21,455,080			

LEAD	AGENCY	ODO	Т							
PROJEC	CT NAME	OR21	OR213 at NE Glisan St and NE Davis St							
Proje	ect IDs		Projec	t Description			Project Type			
ODOT KEY	21607		de the signal at the Glisan St int	Roadway and						
MTIP ID	71161	interse	ction to increase safety.				bridge			
RTP ID	11844									
Ph	nase	Year	Fund Type	Federal Amount	Minimum Local Match	Other Amount	Total Amount			
Preliminary	engineering	2021	NHPP (Z001)	\$703,899	\$80,564	\$0	\$784,463			
Purchase rig	ght of way	2023	NHPP (Z001)	\$444,410	\$50,865	\$0	\$495,275			
Other		2023	NHPP (Z001)	\$130,919	\$14,984	\$0	\$145,903			
Constructio	n	2023	NHPP (Z001)	\$3,060,959	\$350,340	\$0	\$3,411,299			
			FY 21-26 Totals	\$4,340,187	\$496,753	\$0	\$4,836,940			
Estimated Project Cost (YOE\$) \$4,340,187 \$496,753 \$0										

LEAD	AGENCY	OD0	Т						
PROJEC	CT NAME	OR21	OR213: I-205 - OR211						
Proje	ect IDs		Projec	t Description			Project Type		
ODOT KEY	21638	Improv	vements including signals reflect	torized back pla	ites advance int	tersection	Roadway and		
MTIP ID	71191		g signs flashing lights radar dete section of highway.	ection units and	stop bars to in	crease safety	bridge		
RTP ID	12095								
Pł	nase	Year	Fund Type	Federal	Minimum	Other	Total Amount		
				Amount	Local Match	Amount			
Preliminary	engineering	2021	SFLP	\$0	\$0	\$64,260	\$64,260		
Constructio	n	2022	SFLP	\$0	\$0	\$409,142	\$409,142		
Purchase rig	ght of way	2023	SFLP	\$0	\$0	\$48,255	\$48,255		
Other		2023	SFLP	\$0	\$0	\$15,090	\$15,090		
FY 21-26 Total				\$0	\$0	\$536,747	\$536,747		
		E	stimated Project Cost (YOE\$)	\$0	\$0	\$536,747	\$536,747		





LEAD /	AGENCY	ODO.	Т							
PROJEC	CT NAME	OR21	OR217: OR10 to OR99W							
Proje	ect IDs		Proje	ct Description			Project Type			
ODOT KEY	18841		217: OR10 to OR99W construct		Roadway and					
MTIP ID	70782		ng a NB & SB 3rd through lane ng. (Combines Key 21179 2047				bridge			
RTP ID	11986	million	award)							
Ph	nase	Year	Fund Type	Federal	Minimum	Other	Total Amount			
				Amount	Local Match	Amount				
Constructio	n	2021	AC-STBGS	\$21,089,308	\$2,413,766	\$0	\$23,503,074			
Constructio	n	2021	BIKEWAYS	\$0	\$0	\$1,968,019	\$1,968,019			
Constructio	n	2021	HSIP (89.73%)	\$17,487,301	\$2,001,500	\$0	\$19,488,801			
Construction 2021 STBG - STATE				\$73,937,520	\$8,462,480	\$2,462,100	\$84,862,100			
			FY 21-26 Totals	\$112,514,129	\$12,877,746	\$4,430,119	\$129,821,994			
Prior Years' Totals \$22,927,799 \$2,379,966							\$29,153,923			
	Estimated Project Cost (YOE\$) \$135,441,928 \$15,257,712 \$8,276,277									

LEAD AGENCY		OD0	Т							
PROJEC	CT NAME	OR22	OR224 at SE Monroe St							
Proje	Project IDs		Projec	t Description			Project Type			
ODOT KEY	21606	-	nal upgrade to replace the sign			ction	Roadway and			
MTIP ID	71160	modific	ations to increase safety for pe	destrians and c	yclists.		bridge			
RTP ID	12095									
Pł	nase	Year	Fund Type	Federal Amount	Minimum Local Match	Other Amount	Total Amount			
Preliminary	engineering	2021	NHPP (Z001)	\$298,728	\$34,191	\$0	\$332,919			
Preliminary	engineering	2021	AC-HSIP (92.22%)	\$553,161	\$46,667	\$0	\$599,828			
Purchase rig	ght of way	2023	AC-HSIP (92.22%)	\$13,081	\$1,104	\$0	\$14,185			
Other		2023	AC-HSIP (92.22%)	\$19,976	\$1,685	\$0	\$21,661			
Other		2023	NHPP (Z001)	\$17,660	\$2,021	\$0	\$19,681			
Constructio	n	2024	NHPP (Z001)	\$1,910,059	\$218,615	\$0	\$2,128,674			
Construction		2024	AC-HSIP (92.22%)	\$2,251,062	\$189,907	\$0	\$2,440,969			
			FY 21-26 Totals	\$5,063,727	\$494,190	\$0	\$5,557,917			
		E	stimated Project Cost (YOE\$)	\$5,063,727	\$494,190	\$0	\$5,557,917			



LEAD AGENCY		ODO.	Т						
PROJEC	CT NAME	OR22	OR224: SE 17th Ave - Rainbow Campground						
Proje	ect IDs		Projec	t Description			Project Type		
ODOT KEY	21612		ements including signs stop ba	orized back	Roadway and				
MTIP ID	71166	plates a	and lighting to increase safety o	n this section o	f nighway.		bridge		
RTP ID	12095								
Pł	nase	Year	Fund Type	Federal	Minimum	Other	Total Amount		
				Amount	Local Match	Amount			
Preliminary	engineering	2022	HSIP (92.22)	\$303,067	\$25,568	\$0	\$328,635		
Purchase rig	ght of way	2023	HSIP (92.22)	\$12,341	\$1,041	\$0	\$13,382		
Other		2023	HSIP (92.22)	\$38,484	\$3,247	\$0	\$41,731		
Constructio	n	2024	HSIP (92.22)	\$1,366,197	\$115,257	\$0	\$1,481,454		
			FY 21-26 Totals	\$1,720,089	\$145,113	\$0	\$1,865,202		
		E	stimated Project Cost (YOE\$)	\$1,720,089	\$145,113	\$0	\$1,865,202		

LEAD AGENCY		ODO	Т							
PROJEC		OR22	OR224: SE 17th Ave - SE Rusk Road							
Proje	ect IDs		Projec	t Description			Project Type			
ODOT KEY	21598	_	for a future pavement resurfac		epair cracking r	utting and	Roadway and			
MTIP ID	71153	wear to	keep this section safe for trave	21.			bridge			
RTP ID	12094									
Pł	nase	Year	Fund Type	Federal	Minimum	Other	Total Amount			
				Amount	Local Match	Amount				
Preliminary	engineering	2021	NHPP (Z001)	\$2,263,649	\$259 <i>,</i> 085	\$0	\$2,522,734			
Purchase rig	ght of way	2022	AC-NHPP (89.73%)	\$85,243	\$9 , 756	\$0	\$94,999			
			FY 21-26 Totals	\$2,348,892	\$268,841	\$0	\$2,617,733			
		E	Estimated Project Cost (YOE\$)	\$2,348,892	\$268,841	\$0	\$2,617,733			

LEAD /	AGENCY	ODO.	Т						
PROJEC	CT NAME	OR47	OR47/OR8/US30 Curb Ramps						
Project IDs			Projec	t Description			Project Type		
ODOT KEY	22435	Constru	uct to American Disabilities Act	(ADA) standard	ls curbs and ran	nps at	Roadway and		
MTIP ID	71257		e locations along OR47 OR8 and ghways more accessible to disa		e mobility barri	ers and make	bridge		
RTP ID	12095		- /						
Ph	nase	Year	Fund Type	Federal	Minimum	Other	Total Amount		
				Amount	Local Match	Amount			
Purchase rig	ght of way	2022	AC-STBGS	\$692,952	\$79,311	\$0	\$772,263		
Preliminary	engineering	2022	AC-STBGS	\$1,969,369	\$225,403	\$0	\$2,194,772		
Construction		2023	AC-STBGS	\$3,017,855	\$345,407	\$0	\$3,363,262		
			FY 21-26 Totals	\$5,680,176	\$650,121	\$0	\$6,330,297		
		E	stimated Project Cost (YOE\$)	\$5,680,176	\$650,121	\$0	\$6,330,297		



LEAD	AGENCY	ODO.	Т					
PROJEC		OR8 a	at Armco Ave Main St and A&B	Row		1		
Proje	ect IDs		Project Description					
ODOT KEY	21608		nal rebuild and sidewalk install				Roadway and	
MTIP ID	71162	flashing	g lights at the other intersectior	is to increase sa	fety at these lo	cations.	bridge	
RTP ID	12095							
Phase Year Fund Type			Federal Amount	Minimum Local Match	Other Amount	Total Amount		
Preliminary	engineering	2021	HSIP (92.22)	\$465,004	\$39,229	\$0	\$504,233	
Preliminary	engineering	2021	BIKEWAYS	\$0	\$0	\$500,000	\$500,000	
Preliminary	engineering	2021	NHPP (Z001)	\$843,538	\$96,547	\$0	\$940,085	
Preliminary	engineering	2021	AC-HSIP (92.22%)	\$293,635	\$24,772	\$0	\$318,407	
Other		2022	AC-HSIP (92.22%)	\$13,081	\$1,104	\$0	\$14,185	
Other		2022	NHPP (Z001)	\$59,455	\$6,805	\$0	\$66,260	
Purchase rig	ght of way	2023	BIKEWAYS	\$0	\$0	\$150,000	\$150,000	
Purchase rig	ght of way	2023	NHPP (Z001)	\$161,621	\$18,498	\$0	\$180,119	
Purchase rig	ght of way	2023	AC-HSIP (92.22%)	\$117,735	\$9,933	\$0	\$127,668	
Constructio	n	2024	AC-HSIP (92.22%)	\$1,338,111	\$112,888	\$0	\$1,450,999	
Construction		2024	NHPP (Z001)	\$1,823,190	\$208,672	\$0	\$2,031,862	
			FY 21-26 Totals	\$5,115,370	\$518,448	\$650,000	\$6,283,818	
		E	stimated Project Cost (YOE\$)	\$5,115,370	\$518,448	\$650,000	\$6,283,818	

LEAD	AGENCY	OD0	Г						
PROJEC	CT NAME	OR8 a	OR8 at River Rd						
Proje	ect IDs		Projec	t Description			Project Type		
ODOT KEY	20451		uct full signal upgrade with illur				Roadway and		
MTIP ID	70996	Corner 8 Hillsbor	& signal modification at NW/NE o.	corner of OR8	and River Rd in	the City of	bridge		
RTP ID	12095								
Pł	nase	Year	Fund Type	Federal	Minimum	Other	Total Amount		
				Amount	Local Match	Amount			
Constructio	n	2021	NHPP (Z001)	\$988,974	\$113,192	\$0	\$1,102,166		
Constructio	n	2021	AC-NHPP (92.22%)	\$84,426	\$7,122	\$0	\$91,548		
FY 21-26 Totals				\$1,073,400	\$120,314	\$0	\$1,193,714		
			Prior Years' Totals	\$1,037,216	\$118,533	\$0	\$1,155,749		
Estimated Project Cost (YOE\$)				\$2,110,616	\$238,847	\$0	\$2,349,463		



LEAD AGENCY		ODO.	Г						
PROJEC	CT NAME	OR8 C	OR8 Corridor Safety and Access to Transit II						
Proje	ect IDs		Projec	t Description			Project Type		
ODOT KEY	20328		e safety and access to transit for	•	•	-	Active		
MTIP ID	70945		s: bike lane from SW 182nd Ave ed walkway and bike lane acro		-	rossings and	Transportation		
RTP ID					-				
Pł	nase	Year	Fund Type	Federal	Minimum	Other	Total Amount		
				Amount	Local Match	Amount			
Purchase rig	ght of way	2023	NHPP (Z001)	\$89,730	\$10,270	\$0	\$100,000		
Constructio	n	2024	NHPP (Z001)	\$2,097,964	\$240,121	\$0	\$2,338,085		
FY 21-26 Totals				\$2,187,694	\$250,391	\$0	\$2,438,085		
			Prior Years' Totals	\$1,170,812	\$134,005	\$0	\$1,304,817		
		E	stimated Project Cost (YOE\$)	\$3,358,506	\$384,396	\$0	\$3,742,902		

LEAD AGENCY		ODO.	Т						
PROJEC		OR8 0	OR8 Curb Ramps (Cornelius and Forest Grove)						
Proje	ect IDs		Projec	t Description			Project Type		
ODOT KEY	22116		roject to construct curb ramps		ance with the A	mericans with	Roadway and		
MTIP ID	71220	Disabili	ties Act (ADA) standards. (PGB)				bridge		
RTP ID	12095								
Ph	nase	Year	Fund Type	Federal	Minimum	Other	Total Amount		
				Amount	Local Match	Amount			
Purchase rig	ght of way	2021	NHPP (Z001)	\$309,802	\$35,458	\$0	\$345,260		
FY 21-26 Totals				\$309,802	\$35,458	\$0	\$345,260		
Prior Years' Tot				\$1,687,921	\$193,190	\$0	\$1,881,111		
		E	stimated Project Cost (YOE\$)	\$1,997,723	\$228,648	\$0	\$2,226,371		

LEAD	AGENCY	ODO.	Т						
PROJEC	CT NAME	OR8:	OR8: SE Brookwood Ave - OR217						
Proje	ect IDs		Projec	t Description			Project Type		
ODOT KEY	21617		fiber optic cable where gaps ex	Roadway and					
MTIP ID	71171	monito	ring systems and rapidly respor	nd to incidents.			bridge		
RTP ID	12013								
Pł	nase	Year	Fund Type	Federal	Minimum	Other	Total Amount		
				Amount	Local Match	Amount			
Preliminary	engineering	2021	NHPP (Z001)	\$403,930	\$46,232	\$0	\$450,162		
Purchase rig	ght of way	2022	NHPP (Z001)	\$28,199	\$3,228	\$0	\$31,427		
Construction		2023	NHPP (Z001)	\$3,091,714	\$353 <i>,</i> 861	\$0	\$3,445,575		
FY 21-26 Totals			\$3,523,843	\$403,321	\$0	\$3,927,164			
		E	stimated Project Cost (YOE\$)	\$3,523,843	\$403,321	\$0	\$3,927,164		



LEAD /	AGENCY	ODOT	Г						
PROJEC	CT NAME	OR8: 9	OR8: SW 192 Ave - 3W 110th Ave						
Proje	ect IDs		Projec	t Description			Project Type		
ODOT KEY 18794 Safety upgrades to install larger sign					•		Roadway and		
MTIP ID	70766		own signals and left turn phasir ocations bus pads and enhance	•.	•		bridge		
RTP ID	12095	165th A	ve.	-	_				
Ph	nase	Year	Fund Type	Federal	Minimum	Other	Total Amount		
				Amount	Local Match	Amount			
Constructio	n	2022	STBG - STATE	\$1,868,196	\$213,823	\$0	\$2,082,019		
Constructio	n	2022	HSIP (100%)	\$1,723,407	\$0	\$0	\$1,723,407		
FY 21-26 Totals				\$3,591,603	\$213,823	\$0	\$3,805,426		
	Prior Years' Totals				\$0	\$0	\$1,241,500		
	Estimated Project Cost (YOE\$)				\$213,823	\$0	\$5,046,926		

LEAD AGENCY		OD0	Г							
PROJE	CT NAME	OR8: 3	OR8: SW Hocken Ave - SW Short St							
Proj	ect IDs		Projec	t Description			Project Type			
ODOT KEY	18758	Design	and construct streetscape safe	ty and operatio	nal improveme	ents	Roadway and			
MTIP ID	70757	_					bridge			
RTP ID	12043									
Pł	nase	Year	Fund Type	Federal	Minimum	Other	Total Amount			
				Amount	Local Match	Amount				
Constructio	n	2023	STP - Urban	\$1,974,955	\$226,042	\$0	\$2,200,997			
Constructio	n	2023	STBG - STATE	\$1,615,497	\$184,901	\$3,900,000	\$5,700,398			
FY 21-26 Totals			\$3,590,452	\$410,943	\$3,900,000	\$7,901,395				
Prior Years' Totals				\$2,934,171	\$335,828	\$0	\$3,269,999			
		E	stimated Project Cost (YOE\$)	\$6,524,623	\$746,771	\$3,900,000	\$11,171,394			

LEAD /	LEAD AGENCY		Т						
PROJEC	PROJECT NAME		OR99E Over UPRR at Baldwin Street Bridge						
Proje	ect IDs		Projec	t Description			Project Type		
ODOT KEY	20487	Addres	ss safety issues. Perform bridge	Roadway and					
MTIP ID	70978		bridge						
RTP ID	12092								
Ph	nase	Year	Fund Type	Federal	Minimum	Other	Total Amount		
				Amount	Local Match	Amount			
Constructio	n	2021	STBG - STATE	\$3,663,863	\$419,346	\$0	\$4,083,209		
			FY 21-26 Totals	\$3,663,863	\$419,346	\$0	\$4,083,209		
			Prior Years' Totals	\$1,044,613	\$119,560	\$0	\$1,164,173		
	Estimated Project Cost (YOE\$) \$4,708,476 \$538,906								



LEAD AGENCY		ODO.	Т							
PROJEC	CT NAME	OR99	OR99E: Clackamas River(McLoughlin) Bridge							
Proje	ect IDs		Project Description							
ODOT KEY	20472	Design	for a future project to repaint t	he bridge. The	paint is require	d to protect	Roadway and			
MTIP ID	71000	this ste	s steel structure from corrosion. bridge							
RTP ID										
Ph	nase	Year	Fund Type	Total Amount						
				Amount	Local Match	Amount				
Preliminary	engineering	2021	NHPP (Z001)	\$224,325	\$25,675	\$0	\$250,000			
			FY 21-26 Totals	\$224,325	\$25,675	\$0	\$250,000			
		E	Stimated Project Cost (YOE\$)	\$224,325	\$25,675	\$0	\$250,000			

LEAD	LEAD AGENCY		Г							
PROJEC	PROJECT NAME		OR99W (Barbur Blvd) at SW Capitol Hwy							
Proje	ect IDs		Projec	t Description			Project Type			
ODOT KEY	20438		t NB left turns from OR99W on	-	Roadway and					
MTIP ID	70991		g handle; Install EB right turn lane and new signal at Taylors Ferry; Address bridge edian gaps and striping; Add/improve signage; Install reflectorized backplates							
RTP ID	12095									
Pł	nase	Year	Fund Type	Federal	Minimum	Other	Total Amount			
				Amount	Local Match	Amount				
Constructio	n	2021	NHPP (Z001)	\$8,973	\$1,027	\$0	\$10,000			
Constructio	n	2021	HSIP (100%)	\$2,116,600	\$0	\$0	\$2,116,600			
			FY 21-26 Totals	\$2,125,573	\$1,027	\$0	\$2,126,600			
			Prior Years' Totals	\$800,100	\$0	\$0	\$800,100			
		E	stimated Project Cost (YOE\$)	\$2,925,673	\$1,027	\$0	\$2,926,700			

LEAD	AGENCY	OD0	Г							
PROJEC		OR99	OR99W: I-5 - McDonald St							
Proje	ect IDs		Projec	ct Description			Project Type			
ODOT KEY	20435	-	epave roadway sidewalk/bicycle gap fill-ins construct ADA ramps and access Roadway and							
MTIP ID	70988	-	anagement upgrades provide drainage upgrades add water quality facility full bridge gnal upgrade at Johnson/Main repair rutting and surface damage allowing safer							
RTP ID	12095	travel.								
Pł	nase	Year	Fund Type	Federal	Minimum	Other	Total Amount			
				Amount	Local Match	Amount				
Constructio	n	2022	HSIP (92.22)	\$18,444	\$1,556	\$0	\$20,000			
Constructio	n	2022	BIKEWAYS	\$0	\$0	\$3,000,000	\$3,000,000			
Constructio	n	2022	AC-NHPP (89.73%)	\$13,233,905	\$1,514,680	\$0	\$14,748,585			
			FY 21-26 Totals	\$13,252,349	\$1,516,236	\$3,000,000	\$17,768,585			
			Prior Years' Totals	\$7,837,360	\$896,882	\$82,641	\$8,816,883			
		\$3,082,641	\$26,585,468							



LEAD	LEAD AGENCY		Т						
PROJEC	CT NAME	OR99	OR99W:N Schmeer Rd-SW Meinecke Pkwy & US30B: Kerby-165th						
Proje	ect IDs		Project Description						
ODOT KEY	21616		le signals replace or modify sign			hting and bike	Roadway and		
MTIP ID	71170	lane co	ne conflict markings to improve safety on this section. bridg						
RTP ID	12095								
Phase		Year	Fund Type	Federal	Minimum	Other	Total Amount		
				Amount	Local Match	Amount			
Preliminary	engineering	2021	HSIP (92.22)	\$429,860	\$36,264	\$0	\$466,124		
Purchase rig	ght of way	2022	HSIP (92.22)	\$69 <i>,</i> 856	\$5,893	\$0	\$75,749		
Other		2023	HSIP (92.22)	\$11,685	\$986	\$0	\$12,671		
Constructio	n	2023	HSIP (92.22)	\$1,767,169	\$149,085	\$0	\$1,916,254		
			FY 21-26 Totals	\$2,278,570	\$192,228	\$0	\$2,470,798		
		E	stimated Project Cost (YOE\$)	\$2,278,570	\$192,228	\$0	\$2,470,798		

LEAD AGENCY		ODOT								
PROJEC	CT NAME	Oregon 1	Oregon Transportation Network -ITriMet FFY22							
Proje	ect IDs		Project Description							
ODOT KEY	22321		banized public transit capital funding for Federal fiscal year 2022. Funds will be							
MTIP ID	71227		ransferred to FTA for delivery. Projects and programs to be determined based on unding requirements.							
RTP ID		Ū								
Pł	nase	Year	Fund Type	Federal Amount	Minimum Local Match	Other Amount	Total Amount			
Transit		2022	STBG - STATE	\$3,735,416	\$427,535	\$0	\$4,162,951			
			FY 21-26 Totals	\$3,735,416	\$427,535	\$0	\$4,162,951			
		Estir	mated Project Cost (YOE\$)	\$3,735,416	\$427,535	\$0	\$4,162,951			

LEAD /	LEAD AGENCY		Т							
PROJEC		Orego	Oregon Transportation Network - TriMet FFY23							
Proje	ect IDs		Projec	t Description			Project Type			
ODOT KEY	22322	Urbani	rbanized public transit capital funding for Federal fiscal year 2023. Funds will be							
MTIP ID	71228		ransferred to FTA for delivery. Projects and programs to be determined based on unding requirements.							
RTP ID										
Ph	nase	Year	Fund Type	Federal	Minimum	Other	Total Amount			
				Amount	Local Match	Amount				
Transit		2023	STBG - STATE	\$3,735,416	\$427,535	\$0	\$4,162,951			
			FY 21-26 Totals	\$3,735,416	\$427,535	\$0	\$4,162,951			
		E	stimated Project Cost (YOE\$)	\$3,735,416	\$427,535	\$0	\$4,162,951			



Project Type
Project Type
Total Amount
\$4,162,951
\$4,162,951
\$4,162,951

LEAD	LEAD AGENCY		Г							
PROJEC		Portla	Portland Metro & Surrounding Area Audible Crosswalk Signals							
Proje	ect IDs		Projec	t Description			Project Type			
ODOT KEY	21618		stall audible crosswalk signals to assist accessibility for pedestrians crossing at Roady							
MTIP ID	71172		rious locations throughout the ODOT Region 1 area located in Clackamas Hood bridge ver Multnomah and Washington Counties.							
RTP ID	12095									
Phase		Year	Fund Type	Federal Amount	Minimum Local Match	Other Amount	Total Amount			
Constructio	n	2022	STATE-GEN	\$0	\$0	\$200,000	\$200,000			
			FY 21-26 Totals	\$0	\$0	\$200,000	\$200,000			
		E	stimated Project Cost (YOE\$)	\$0	\$0	\$200,000	\$200,000			

LEAD AGENCY		OD0	Г							
PROJEC	CT NAME	Portla	Portland Metro and Surrounding Area Operations							
Proje	ect IDs		Projec		Project Type					
ODOT KEY	21611		•		at various locations to improve traffic flow					
MTIP ID	71165	-	oughout the ODOT Region 1 area located in Clackamas Hood River Multnomah I Washington Counties.							
RTP ID	12095									
Ph	nase	Year	Fund Type	Federal	Minimum	Other	Total Amount			
				Amount	Local Match	Amount				
Other		2024	STBG - STATE	\$508,908	\$58,247	\$0	\$567,155			
			FY 21-26 Totals	\$508,908	\$58,247	\$0	\$567,155			
		E	stimated Project Cost (YOE\$)	\$508,908	\$58,247	\$0	\$567,155			



LEAD AGENCY		ODO.	Т							
PROJEC	CT NAME	Portla	Portland Metro and Surrounding Areas Pavement Marking							
Proje	ect IDs		Project Description							
ODOT KEY	21604		ing and replacement of raised			-	Roadway and			
MTIP ID	71158		d ensure continued visibility throughout the ODOT Region 1 area located in bridge ckamas Hood River Multnomah and Washington Counties.							
RTP ID	12095									
Pł	nase	Year	Fund Type	Federal	Minimum	Other	Total Amount			
				Amount	Local Match	Amount				
Constructio	n	2022	STATE-GEN	\$0	\$0	\$200,000	\$200,000			
			FY 21-26 Totals	\$0	\$0	\$200,000	\$200,000			
		E	stimated Project Cost (YOE\$)	\$0	\$0	\$200,000	\$200,000			

LEAD AGENCY		OD01	Γ						
PROJEC		Portla	Portland Metro and Surrounding Areas Signal Detection						
Proje	ect IDs		Projec	t Description			Project Type		
ODOT KEY	21605	Signal o	detection upgrades and replace	Transportation					
MTIP ID	71159	0	hroughout the ODOT Region 1 area located in Clackamas Hood River Multnomah and Washington Counties. Mana Ope						
RTP ID	12095								
Pł	Phase		Fund Type	Federal Amount	Minimum Local Match	Other Amount	Total Amount		
Constructio	n	2022	STATE-GEN	\$0	\$0	\$200,000	\$200,000		
			FY 21-26 Totals	\$0	\$0	\$200,000	\$200,000		
		E	stimated Project Cost (YOE\$)	\$0	\$0	\$200,000	\$200,000		

LEAD AGENCY		ODO	Т						
PROJEC	CT NAME	Portla	Portland Metro and Surrounding Areas Traffic Monitoring Cameras						
Proje	ect IDs		Projec	t Description			Project Type		
ODOT KEY	21609		and replace damaged and obso		•		Transportation		
MTIP ID	71163	-	y conditions are continually mo esponse to incidents throughou			priate and	System Management		
RTP ID	12095						Operations		
Pł	nase	Year	Fund Type	Federal	Minimum	Other	Total Amount		
				Amount	Local Match	Amount			
Constructio	n	2022	STBG - STATE	\$578,759	\$66,242	\$0	\$645,001		
FY 21-26 Totals				\$578,759	\$66,242	\$0	\$645,001		
Estimated Project Cost (YOE\$)				\$578,759	\$66,242	\$0	\$645,001		



LEAD AGENCY		ODO.	Т						
PROJEC	CT NAME	Portla	Portland Metro and Surrounding Areas Traffic Signal Upgrades						
Proje	ect IDs		Projec	t Description			Project Type		
ODOT KEY	21603	Replac	e signal heads with Light Emitti	ng Diode (LED)	fittings to incre	ase safety by	Transportation		
MTIP ID	71157	enhanc	ing visibility throughout the OD	OT Region 1 ar	ea located in Cl	ackamas	System		
	/113/	Hood R	iver Multnomah and Washingto	on Counties.			Management		
RTP ID	12095						Operations		
Pł	nase	Year	Fund Type	Federal	Minimum	Other	Total Amount		
				Amount	Local Match	Amount			
Constructio	n	2022	STATE-GEN	\$0	\$0	\$200,000	\$200,000		
FY 21-26 Totals				\$0	\$0	\$200,000	\$200,000		
		E	Stimated Project Cost (YOE\$)	\$0	\$0	\$200,000	\$200,000		

LEAD	AGENCY	ODO.	ODOT						
PROJE	CT NAME	Portland Metro and Surrounding Areas Variable Message Signs							
Proj	ect IDs		Projec	t Description			Project Type		
ODOT KEY	21601		ement and installation of Varia			•	Transportation		
MTIP ID	71155		ons and provide real time trave ocated in Clackamas Hood Rive		0	0	System Management		
RTP ID	11104						Operations		
Pł	nase	Year	Fund Type	Federal	Minimum	Other	Total Amount		
				Amount	Local Match	Amount			
Preliminary	engineering	2022	STBG - STATE	\$294,707	\$33,731	\$0	\$328,438		
Constructio	'n	2024	STBG - STATE	\$1,179,128	\$134,956	\$0	\$1,314,084		
FY 21-26 Totals			\$1,473,835	\$168,687	\$0	\$1,642,522			
	Estimated Project Cost (YOE\$)				\$168,687	\$0	\$1,642,522		

LEAD /	AGENCY	ODO.	Т							
PROJEC	CT NAME	Portla	Portland Metro/Surrounding Area Traffic Monitoring & Control							
Proje	ect IDs		Projec	t Description			Project Type			
ODOT KEY	21600	Purcha	se traffic monitoring and control	cameras and	Transportation					
MTIP ID	71154		nication infrastructure to impro 1 area located in Clackamas Ho		-		System Management			
RTP ID		Countie				5	Operations			
Ph	nase	Year	Fund Type	Federal	Minimum	Other	Total Amount			
				Amount	Local Match	Amount				
Other		2022	STBG - STATE	\$628,110	\$71,890	\$0	\$700,000			
			FY 21-26 Totals	\$628,110	\$71,890	\$0	\$700,000			
		E	stimated Project Cost (YOE\$)	\$628,110	\$71,890	\$0	\$700,000			



LEAD	AGENCY	ODOT								
PROJEC		Region	Region 1 Bike Crossings							
Proje	ect IDs		Projec	t Description			Project Type			
ODOT KEY	20479		d pedestrian improvements at		•		Active			
MTIP ID	71005	-	nlin (OR-99E) and OR8 at Adair ks; tree trimming/removal; Al			-	Transportation			
RTP ID	12095	improve	ments.		-					
Ph	nase	Year	Fund Type	Federal	Minimum	Other	Total Amount			
				Amount	Local Match	Amount				
Constructio	n	2021	HSIP (100%)	\$654,599	\$0	\$0	\$654,599			
Constructio	n	2021	STBG - STATE	\$1,329,666	\$152,186	\$0	\$1,481,852			
FY 21-26 Totals			\$1,984,265	\$152,186	\$0	\$2,136,451				
Prior Years' Totals				\$1,272,442	\$64,158	\$0	\$1,336,600			
Estimated Project Cost (YOE\$)				\$3,256,707	\$216,344	\$0	\$3,473,051			

LEAD AGENCY		ODO.	Т							
PROJEC	CT NAME	Road	Road Safety Audit Implementation							
Proje	ect IDs		Project	t Description			Project Type			
ODOT KEY	20414		s unanticipated safety improve	ments as identi	fied. 2018 RTP	approved	Roadway and			
MTIP ID	70970	HSIP Sa	fety and Operations PGB				bridge			
RTP ID	12095									
Pł	nase	Year	Fund Type	Federal Amount	Minimum Local Match	Other Amount	Total Amount			
Other		2024	AC-HSIP (100%)	\$709,244	\$0	\$0	\$709,244			
FY 21-26 Totals				\$709,244	\$0	\$0	\$709,244			
		E	stimated Project Cost (YOE\$)	\$709,244	\$0	\$0	\$709,244			

LEAD	AGENCY	OD0	Г						
PROJEC		Seven	Seventies Neighborhood Greenway						
Proje	ect IDs		Projec	t Description			Project Type		
ODOT KEY	20333	Traffic	calming and way-finding eleme	ents on local stre	eets; some pavi	ing; crossing	Active		
MTIP ID	70948		ements; and multi-use path thr n-south bicycle and pedestrian	• ·		address a gap	Transportation		
RTP ID	12095								
Pł	nase	Year	Fund Type	Federal	Minimum	Other	Total Amount		
				Amount	Local Match	Amount			
Other		2021	OTHER - LOCAL	\$0	\$0	\$200,000	\$200,000		
Constructio	n	2022	STBG - STATE	\$1,625,866	\$186,088	\$2,261,877	\$4,073,831		
			FY 21-26 Totals	\$1,625,866	\$186,088	\$2,461,877	\$4,273,831		
			Prior Years' Totals	\$373,907	\$42,795	\$520,173	\$936,875		
Estimated Project Cost (YOE\$)				\$1,999,773	\$228,883	\$2,982,050	\$5,210,706		



LEAD	AGENCY	OD01	ODOT							
PROJEC	CT NAME	US26	US26 (Powell Blvd): SE 99th - East City Limits							
Proje	ect IDs		Projec	t Description			Project Type			
ODOT KEY	21178		6 (Powell Blvd) in SE Portland			•	Roadway and			
MTIP ID	71033		urn lane) with sidewalks and b Add enhanced pedestrian and		nes or other enh	anced bike	bridge			
RTP ID	11742			-						
Pł	nase	Year	Fund Type	Federal	Minimum	Other	Total Amount			
				Amount	Local Match	Amount				
Other		2023	AC-HB2017 (89.73%)	\$2,691,900	\$308,100	\$0	\$3,000,000			
Constructio	n	2023	AC-HB2017 (89.73%)	\$54,555,840	\$6,244,160	\$0	\$60,800,000			
FY 21-26 Totals				\$57,247,740	\$6,552,260	\$0	\$63,800,000			
			Prior Years' Totals	\$36,238,358	\$4,147,642	\$874,000	\$41,260,000			
Estimated Project Cost (YOE\$)				\$93,486,098	\$10,699,902	\$874,000	\$105,060,000			

LEAD AGENCY		OD0	Г						
PROJEC		US26/	US26/OR213 Curb Ramps						
Proje	ect IDs		Projec	t Description			Project Type		
ODOT KEY	21255	-	and construct curb ramps and	Pedestrian					
MTIP ID	71051	America	ans with Disabilities Act (ADA) s	tandards at mu	Itiple locations				
RTP ID	12095								
Pł	nase	Year	Fund Type	Federal	Minimum	Other	Total Amount		
				Amount	Local Match	Amount			
Purchase rig	ght of way	2023	STBG - STATE	\$94,216	\$10,783	\$0	\$104,999		
Other		2023	STBG - STATE	\$8,973	\$1,027	\$0	\$10,000		
Constructio	n	2024	STBG - STATE	\$1,000,489	\$114,510	\$0	\$1,114,999		
FY 21-26			FY 21-26 Totals	\$1,103,678	\$126,320	\$0	\$1,229,998		
			Prior Years' Totals	\$542,952	\$62,144	\$0	\$605,096		
Estimated Project Cost (YO				\$1,646,630	\$188,464	\$0	\$1,835,094		

LEAD	AGENCY	ODO.	Т							
PROJE	PROJECT NAME		US26: Glencoe Rd - Cornelius Pass Rd							
Proj	ect IDs		Projec	ct Description			Project Type			
ODOT KEY	OT KEY 21597 Pavement resurfacing and bridge work to repair rutting and wear in order to keep					order to keep	Roadway and			
MTIP ID	71152	this sec	tion of roadway safe for travel				bridge			
RTP ID	12094									
Pł	nase	Year	Fund Type	Federal	Minimum	Other	Total Amount			
				Amount	Local Match	Amount				
Preliminary	engineering	2022	AC-NHPP (89.73%)	\$1,627,675	\$186,295	\$0	\$1,813,970			
Constructio	n	2024	NHPP (Z001)	\$9,857,047	\$1,128,183	\$0	\$10,985,230			
FY 21-26 Totals				\$11,484,722	\$1,314,478	\$0	\$12,799,200			
Estimated Project Cost (YOE\$)				\$11,484,722	\$1,314,478	\$0	\$12,799,200			



LEAD	AGENCY	ODOT	Г							
PROJEC	CT NAME	US26:	US26: SE 8th Ave - SE 87th Ave							
Proje	ect IDs		Projec	t Description			Project Type			
ODOT KEY	21614		e signals and improve intersection	on warning sigr	hage to improve	e safety on	Roadway and			
MTIP ID	71168	this sec	section of highway.							
RTP ID	12095									
Pł	nase	Year	Fund Type	Federal	Minimum	Other	Total Amount			
				Amount	Local Match	Amount				
Preliminary	engineering	2021	STATE-GEN	\$0	\$0	\$22,626	\$22,626			
Constructio	n	2022	STATE-GEN	\$0	\$0	\$74,759	\$74,759			
	FY 21-26 Totals			\$0	\$0	\$97,385	\$97,385			
		E	stimated Project Cost (YOE\$)	\$0	\$0	\$97,385	\$97,385			

LEAD	AGENCY	ODO.	Т							
PROJEC	CT NAME	US26	US26: SE Powell Blvd & SE 36th Ave							
Proje	ect IDs		Projec	t Description			Project Type			
ODOT KEY	22551	-	and construct a Rectangular Ra	Roadway and						
MTIP ID	71266		e pedestrian safety. This locatio Audit determining location will				bridge			
RTP ID	12095		-		_					
Pł	nase	Year	Fund Type	Federal	Minimum	Other	Total Amount			
				Amount	Local Match	Amount				
Purchase rig	ght of way	2022	STATE-GEN	\$0	\$0	\$90,000	\$90,000			
Preliminary	engineering	2022	STATE-GEN	\$0	\$0	\$175,000	\$175,000			
Constructio	n	2023	STATE-GEN	\$0	\$0	\$485,000	\$485,000			
			FY 21-26 Totals	\$0	\$0	\$750,000	\$750,000			
		E	stimated Project Cost (YOE\$)	\$0	\$0	\$750,000	\$750,000			

LEAD /	AGENCY	OD0	Γ							
PROJEC	CT NAME	US30	at Bridge Ave Ramps							
Project IDs			Projec	t Description			Project Type			
ODOT KEY	20522	Design	for tree hazard removal and pi		Roadway and					
MTIP ID	70983		bridge							
RTP ID										
Ph	nase	Year	Fund Type	Federal	Minimum	Other	Total Amount			
				Amount	Local Match	Amount				
Constructio	n	2024	STBG - STATE	\$2,518,003	\$288,197	\$0	\$2,806,200			
			FY 21-26 Totals	\$2,518,003	\$288,197	\$0	\$2,806,200			
			Prior Years' Totals	\$589,978	\$67,526	\$0	\$657,504			
		E	stimated Project Cost (YOE\$)	\$3,107,981	\$355,723	\$0	\$3,463,704			



LEAD AGENCY		ODO.	Т							
PROJE	CT NAME	US30:	US30: Bridal Veil Falls Bridge							
Proj	ect IDs		Projec	t Description			Project Type			
ODOT KEY	21706	Bridge	deck strengthening repairs to c	Roadway and						
MTIP ID	71246	the em	bankment to extend the life of t	this 100 year ol	d structure.		bridge			
RTP ID	12092									
Pł	hase	Year	Fund Type	Federal	Minimum	Other	Total Amount			
				Amount	Local Match	Amount				
Preliminary	engineering	2022	STBG - STATE	\$148,228	\$16,965	\$0	\$165,193			
Constructio	n	2024	STBG - STATE	\$835,173	\$95,589	\$0	\$930,762			
FY 21-26 Totals			\$983,401	\$112,554	\$0	\$1,095,955				
		E	stimated Project Cost (YOE\$)	\$983,401	\$112,554	\$0	\$1,095,955			

LEAD AGENCY		ODO.	Г							
PROJEC		US30:	US30: NW Kittridge Ave - NW Bridge Ave							
Proje	ect IDs		Projec	t Description			Project Type			
ODOT KEY	20208		e roadway; upgrade ADA ramps	Roadway and						
MTIP ID	70938	manage lanes.	ement; and address drainage as	s needed. Wider	n and pave exis	ting bike	bridge			
RTP ID	12095									
Pł	nase	Year	Fund Type	Federal	Minimum	Other	Total Amount			
				Amount	Local Match	Amount				
Other		2022	NHPP (Z001)	\$179,460	\$20,540	\$0	\$200,000			
Constructio	n	2022	NHPP (Z001)	\$6,949,397	\$795,390	\$1,000,000	\$8,744,787			
FY 21-26 Totals				\$7,128,857	\$815,930	\$1,000,000	\$8,944,787			
			Prior Years' Totals	\$2,350,852	\$269,065	\$21,000	\$2,640,917			
		E	stimated Project Cost (YOE\$)	\$9,479,709	\$1,084,995	\$1,021,000	\$11,585,704			

LEAD	AGENCY	ODO.	Т						
PROJEC	CT NAME	US30: Sandy River - OR35							
Proje	ect IDs		Projec	t Description			Project Type		
ODOT KEY	21613		e and signal improvements to ir	ncrease the visi	bility of intersed	ctions and	Roadway and		
MTIP ID	71167	Improv	e safety along this highway.				bridge		
RTP ID	12095								
Ph	nase	Year	Fund Type	Federal	Minimum	Other	Total Amount		
				Amount	Local Match	Amount			
Preliminary	engineering	2022	HSIP (92.22)	\$112,478	\$9,489	\$0	\$121,967		
Purchase rig	ght of way	2023	HSIP (92.22)	\$6,541	\$552	\$0	\$7,093		
Other		2024	HSIP (92.22)	\$7,326	\$618	\$0	\$7,944		
Constructio	n	2024	HSIP (92.22)	\$342,256	\$28,874	\$0	\$371,130		
			FY 21-26 Totals	\$468,601	\$39,533	\$0	\$508,134		
				¢460.604	ć20 522	ćo	ĆE00 124		
		E	stimated Project Cost (YOE\$)	\$468,601	\$39,533	\$0	\$508,134		



LEAD AGENCY		ODO.	Т							
PROJEC	CT NAME	US30:	US30: Troutdale (Sandy River) Bridge							
Proje	ect IDs		Projec	t Description			Project Type			
ODOT KEY	21710		significant bridge footing erosion	on to protect th	e structure from	n further	Roadway and			
MTIP ID	71196	damage	2.				bridge			
RTP ID	12092									
Ph	nase	Year	Fund Type	Federal	Minimum	Other	Total Amount			
				Amount	Local Match	Amount				
Purchase rig	ght of way	2022	STBG - STATE	\$35,267	\$4,036	\$0	\$39,303			
Other		2023	STBG - STATE	\$103,460	\$11,841	\$0	\$115,301			
Constructio	n	2023	STBG - STATE	\$3,717,578	\$425,493	\$0	\$4,143,071			
			FY 21-26 Totals	\$3,856,305	\$441,370	\$0	\$4,297,675			
			Prior Years' Totals	\$512,697	\$58,680	\$0	\$571,377			
		E	stimated Project Cost (YOE\$)	\$4,369,002	\$500,050	\$0	\$4,869,052			

LEAD /	AGENCY	ODO.	Т							
PROJEC	PROJECT NAME		US30: Watson Rd - Hoge Ave							
Proje	ect IDs		Projec	t Description			Project Type			
ODOT KEY	21128		e or repair culverts in critical or		-		Roadway and			
MTIP ID	71024	-	event further damage and possible collapse and help provide additional bridge adway safety to motorists.							
RTP ID	12093									
Ph	nase	Year	Fund Type	Federal	Minimum	Other	Total Amount			
				Amount	Local Match	Amount				
Constructio	n	2023	NHPP (Z001)	\$957,240	\$109,560	\$0	\$1,066,800			
FY 21-26 Totals			\$957,240	\$109,560	\$0	\$1,066,800				
			Prior Years' Totals	\$586,117	\$67,083	\$0	\$653,200			
		E	Estimated Project Cost (YOE\$) \$1,543,357 \$176,643 \$0				\$1,720,000			

LEAD AGENCY		ODO.	Т						
PROJEC	CT NAME	US30	US30B: Bridge Over Private Driveway						
Proje	ect IDs		Projec	t Description			Project Type		
ODOT KEY	21704		s to prevent concrete fragment	-	-		Roadway and		
MTIP ID	71193	and deo the stru	ck pavement repair to restore t ucture.	he traveling sur	face and extend	d the life of	bridge		
RTP ID	12092								
Pł	nase	Year	Fund Type	Federal	Minimum	Other	Total Amount		
				Amount	Local Match	Amount			
Preliminary	engineering	2022	STBG - STATE	\$238,143	\$27,257	\$0	\$265,400		
Purchase rig	ght of way	2023	STBG - STATE	\$12,008	\$1,374	\$0	\$13,382		
Constructio	n	2024	STBG - STATE	\$1,494,233	\$171,022	\$0	\$1,665,255		
			FY 21-26 Totals	\$1,744,384	\$199,653	\$0	\$1,944,037		
		E	Estimated Project Cost (YOE\$)	\$1,744,384	\$199,653	\$0	\$1,944,037		



LEAD A	AGENCY	ODO.	Т							
PROJEC	CT NAME	US30	B: St. Johns (Willamette River)	Bridge						
Proje	ect IDs		Projec	ct Description			Project Type			
ODOT KEY	21707		s of the columns and arched co				Roadway and			
MTIP ID	71194	-	t concrete fragments breaking will increase safety for those b	-			bridge			
RTP ID	12092									
Ph	lase	Year	Fund Type	Federal	Minimum	Other	Total Amount			
				Amount	Local Match	Amount				
Construction	n	2022	STBG - STATE	\$10,225,975	\$1,170,409	\$0	\$11,396,384			
			FY 21-26 Totals	\$10,225,975	\$1,170,409	\$0	\$11,396,384			
			Prior Years' Totals	\$1,471,587	\$168,430	\$0	\$1,640,017			
		E	stimated Project Cost (YOE\$)	\$11,697,562	\$1,338,839	\$0	\$13,036,401			

LEAD AGENCY		ODOT	ODOT						
PROJEC		US30E	US30BY & OR99E Curb Ramps (Portland)						
Proje	ect IDs		Projec	t Description			Project Type		
ODOT KEY	22469		ict to American Disabilities Act			•	Roadway and		
MTIP ID	71259		e locations along OR99E and US ghways more accessible to disa		e mobility barrie	ers and make	bridge		
RTP ID	12095								
Pł	nase	Year	Fund Type	Federal	Minimum	Other	Total Amount		
				Amount	Local Match	Amount			
Purchase rig	ght of way	2022	AC-STBGS	\$269,190	\$30,810	\$0	\$300,000		
Other		2022	AC-STBGS	\$43,968	\$5,032	\$0	\$49,000		
Constructio	n	2022	AC-STBGS	\$897,300	\$102,700	\$0	\$1,000,000		
FY 21-26 Totals				\$1,210,458	\$138,542	\$0	\$1,349,000		
		E	stimated Project Cost (YOE\$)	\$1,210,458	\$138,542	\$0	\$1,349,000		

LEAD	AGENCY	ODO.	Т	ODOT						
PROJEC	CT NAME	US30BY Curb Ramps								
Proje	ect IDs		Projec	ct Description			Project Type			
ODOT KEY	22432		ous location on US30 Bypass in	the NE Portland	d area construc	t ADA	Roadway and			
MTIP ID	71248	complia	ant curbs and ramps.				bridge			
RTP ID	12095	-								
Pł	nase	Year	Fund Type	Federal	Minimum	Other	Total Amount			
				Amount	Local Match	Amount				
Preliminary	engineering	2021	STBG - STATE	\$5,361,060	\$613,597	\$0	\$5,974,657			
Purchase rig	ght of way	2023	AC-STBGS	\$1,886,370	\$215,903	\$0	\$2,102,273			
Constructio	n	2023	AC-STBGS	\$8,207,099	\$939,339	\$0	\$9,146,438			
			FY 21-26 Totals	\$15,454,529	\$1,768,839	\$0	\$17,223,368			
		E	stimated Project Cost (YOE\$)	\$15,454,529	\$1,768,839	\$0	\$17,223,368			



LEAD AGENCY		OD0	Т							
PROJEC	CT NAME	Wash	Washington County Safety Bike and Pedestrian Improvements							
Proje	ect IDs		Projec	t Description			Project Type			
ODOT KEY	21615		de street lighting signals signs st		Roadway and					
MTIP ID	71169	warning locatio	arning system install bike lanes and flashing lights to increase safety at various cations.							
RTP ID	12095									
Pł	nase	Year	Fund Type	Federal	Minimum	Other	Total Amount			
				Amount	Local Match	Amount				
Preliminary	engineering	2021	AC-HSIP (92.22%)	\$917,421	\$77,397	\$0	\$994,818			
Purchase rig	ght of way	2022	AC-HSIP (92.22%)	\$52,327	\$4,414	\$0	\$56,741			
Purchase rig	ght of way	2022	HSIP (92.22)	\$34,928	\$2,947	\$0	\$37,875			
Other		2023	HSIP (92.22)	\$51,349	\$4,332	\$0	\$55,681			
Other		2023	AC-HSIP (92.22%)	\$13,913	\$1,174	\$0	\$15,087			
Constructio	n	2023	HSIP (92.22)	\$1,803,060	\$152,112	\$0	\$1,955,172			
Construction		2023	AC-HSIP (92.22%)	\$514,179	\$43,378	\$0	\$557,557			
FY 21-26 Totals		\$3,387,177	\$285,754	\$0	\$3,672,931					
		E	stimated Project Cost (YOE\$)	\$3,387,177	\$285,754	\$0	\$3,672,931			

LEAD	AGENCY	ODO.	ODOT							
PROJEC		West	West Systemic Signals and Illumination (ODOT)							
Proje	ect IDs		Projec	t Description			Project Type			
ODOT KEY	20376		nprovements at various intersections in Washiington Multnomah and Clackamas Roadway and							
MTIP ID	70958		s including signals lighting signi PGB ARTS)	ng and traffic m	iedian upgrade	s to improve	bridge			
RTP ID	12095	, ,	,							
Ph	nase	Year	Fund Type	Federal	Minimum	Other	Total Amount			
				Amount	Local Match	Amount				
Purchase rig	ght of way	2021	AC-HSIP (92.22%)	\$56,808	\$4,793	\$0	\$61,601			
Constructio	n	2022	AC-HSIP (92.22%)	\$5,779,273	\$487,560	\$0	\$6,266,833			
			FY 21-26 Totals	\$5,836,081	\$492,353	\$0	\$6,328,434			
			Prior Years' Totals	\$1,516,419	\$127,930	\$0	\$1,644,349			
		E	stimated Project Cost (YOE\$)	\$7,352,500	\$620,283	\$0	\$7,972,783			

LEAD AGENCY		ODO	Т							
PROJEC	CT NAME	West	Westside Corridor Multimodal Improvements Study							
Proje	ect IDs		Projec	t Description			Project Type			
ODOT KEY 22411 US 26 (Sunset Highway) corridor study to identify the multimodal (aviation tran							System/corridor planning			
MTIP ID	71242	freight	ght auto etc.) needs challenges and opportunities in the corridor.							
RTP ID	11664									
Ph	nase	Year	Fund Type	Federal Amount	Minimum Local Match	Other Amount	Total Amount			
Planning		2021	STBG - STATE	\$863,636	\$98,847	\$37,517	\$1,000,000			
FY 21-26 Totals				\$863,636	\$98,847	\$37,517	\$1,000,000			
		E	Estimated Project Cost (YOE\$)	\$863,636	\$98,847	\$37,517	\$1,000,000			



LEAD	AGENCY	ODOT	Г								
PROJEC	CT NAME	Willar	Willamette River: Stormwater Source Control Improvements								
Proje	ect IDs		Projec	t Description			Project Type				
ODOT KEY	to improve stormwater quality with						Other				
MTIP ID	MTIP ID 71265 to improve stormwater quality within the Portland Harbor from Fremont Bridge and St. Johns Bridge including surrounding areas										
RTP ID	12092										
Ph	nase	Year	Fund Type	Federal	Minimum	Other	Total Amount				
				Amount	Local Match	Amount					
Preliminary	engineering	2022	AC-STBGS	\$2,153,520	\$246 <i>,</i> 480	\$0	\$2,400,000				
Purchase rig	ght of way	2023	AC-STBGS	\$1,794,600	\$205,400	\$0	\$2,000,000				
FY 21			FY 21-26 Totals	\$3,948,120	\$451,880	\$0	\$4,400,000				
Estimated Project Cost (YOE\$)				\$3,948,120	\$451,880	\$0	\$4,400,000				

LEAD AGENCY		Oreg	Oregon City							
PROJE	CT NAME	Beave	Beavercreek Rd: Molalla Ave - S Maplelane Rd (Oregon City)							
Proj	ect IDs		Projec	t Description			Project Type			
ODOT KEY	21619		ements including signals signs		nd signal conne	ectivity	Roadway and			
MTIP ID	71173	improve	ements to increase safety on th	is road.			bridge			
RTP ID	12095									
Pł	nase	Year	Fund Type	Federal Amount	Minimum Local Match	Other Amount	Total Amount			
Constructio	n	2021	SFLP	\$922,200	\$0	\$77,800	\$1,000,000			
FY 21-26 Totals			\$922,200	\$0	\$77,800	\$1,000,000				
		E	stimated Project Cost (YOE\$)	\$922,200	\$0	\$77,800	\$1,000,000			

LEAD /	AGENCY	Oreg	on City						
PROJEC		Willa	Willamette Falls Path/OR 99E Enhance: 10th St - Railroad Ave						
Proje	ect IDs		Projec	t Description			Project Type		
ODOT KEY 22142 Complete project development activities to develop future Willamette Falls						te Falls	Active		
MTIP ID	71088		Use Path and OR99E (McLough ements between 10th Street ar	· ·	•	d streetscape	Transportation		
RTP ID	10123								
Ph	nase	Year	Fund Type	Federal	Minimum	Other	Total Amount		
				Amount	Local Match	Amount			
Planning		2022	STBG-URBAN	\$673,000	\$77,028	\$0	\$750,028		
FY 21-26 Tota				\$673,000	\$77,028	\$0	\$750,028		
		E	stimated Project Cost (YOE\$)	\$673,000	\$77,028	\$0	\$750,028		



LEAD /	LEAD AGENCY		Port of Portland						
PROJEC		40 Mi	40 Mile Loop: Blue Lake Park - Sundial & Harlow Rd						
Proje	ect IDs		Projec	t Description			Project Type		
ODOT KEY	17270		pject consists of two approved	• • • •			Throughways		
MTIP ID	70007		7 miles of mixed-trail improve at 1 and includes 1900 ft runnin						
RTP ID	10408	(2010-1	3 RFFA Award)	-					
Ph	nase	Year	Fund Type	Federal	Minimum	Other	Total Amount		
				Amount	Local Match	Amount			
Constructio	n	2023	STP - Urban	\$2,004,083	\$229,376	\$0	\$2,233,459		
FY 21-26 Totals				\$2,004,083	\$229,376	\$0	\$2,233,459		
			Prior Years' Totals	\$1,068,338	\$122,276	\$15,462	\$1,206,076		
		E	stimated Project Cost (YOE\$)	\$3,072,421	\$351,652	\$15,462	\$3,439,535		

LEAD	AGENCY	Portl	and	Portland							
PROJEC	CT NAME	82nd	82nd Ave: NE Killingsworth St - I Clatsop St (Portland)								
Proje	ect IDs		Projec	t Description			Project Type				
ODOT KEY	22563		ete safety upgrades including ei	-			Roadway and				
MTIP ID	71263		cket timing and signal TSMO up ance upgrades and pavement re	bridge							
RTP ID	11844	pedestr	edestrian/cyclist increased safety								
Pł	nase	Year	Fund Type	Federal Amount	Minimum Local Match	Other Amount	Total Amount				
Other		2022	OTHER - LOCAL	\$0	\$0	\$80,000,000	\$80,000,000				
FY 21-26 Totals				\$0	\$0	\$80,000,000	\$80,000,000				
		E	stimated Project Cost (YOE\$)	\$0	\$0	\$80,000,000	\$80,000,000				

LEAD AGENCY		Portl	Portland						
PROJEC	CT NAME	Brent	Brentwood Darlington Bike/Ped Improvements						
Proje	ect IDs		Projec	t Description			Project Type		
ODOT KEY	20812		ct to parks community gardens		•	• •	Active		
MTIP ID	70877		k. Greenway provides connecti r(2019-21 RFFA Award)	ons between bil	keways in Sprir	ngwater	Transportation		
RTP ID	11193								
Pł	nase	Year	Fund Type	Federal	Minimum	Other	Total Amount		
				Amount	Local Match	Amount			
Purchase rig	ght of way	2023	TA - URBAN	\$153,025	\$17,514	\$135,511	\$306,050		
Other		2023	TA - URBAN	\$44,865	\$5,135	\$0	\$50,000		
Constructio	n	2023	TA - URBAN	\$1,043,610	\$119,446	\$2,850,316	\$4,013,372		
			FY 21-26 Totals	\$1,241,500	\$142,095	\$2,985,827	\$4,369,422		
			Prior Years' Totals	\$918,500	\$105,126	\$813,374	\$1,837,000		
	Estimated Project Cost (YOE\$) \$2,160,000 \$247,221 \$3,799,201						\$6,206,422		



LEAD .	AGENCY	Portla	and							
PROJE	CT NAME	Centr	Central City in Motion							
Proj	ect IDs		Projec	t Description			Project Type			
ODOT KEY	19299	The pro	pject will develop a strategy that	it identifies mu	ltimodal safety	projects and	Bike			
MTIP ID	70677	prioritiz	es investments in the Portland							
RTP ID	10232									
Pł	nase	Year	Fund Type	Federal	Minimum	Other	Total Amount			
				Amount	Local Match	Amount				
Constructio	n	2021	LOCAL	\$0	\$0	\$4,346,372	\$4,346,372			
Purchase rig	ght of way	2022	LOCAL	\$0	\$0	\$111,445	\$111,445			
FY 21-26 Totals				\$0	\$0	\$4,457,817	\$4,457,817			
Prior Ye			Prior Years' Totals	\$852,000	\$97,515	\$722,166	\$1,671,681			
			stimated Project Cost (YOE\$)	\$852,000	\$97,515	\$5,179,983	\$6,129,498			

LEAD /	AGENCY	Portl	and				Portland						
PROJEC		Centr	Central Systemic Signal and Illumination (Portland)										
Proje	ect IDs		Projec	t Description			Project Type						
ODOT KEY	20334 Illumination; intersection work; bike and pedestrian improvements; ADA						Roadway and						
MTIP ID	70949		rades; signal work; signs; warnings; striping; medians; utility relocation; and brer safety improvements.										
RTP ID	12095		, ,										
Ph	nase	Year	Fund Type	Federal	Minimum	Other	Total Amount						
				Amount	Local Match	Amount							
Purchase rig	ght of way	2021	AC-HSIP (92.22%)	\$57,315	\$4,835	\$0	\$62,150						
FY 21-26 Totals				\$57,315	\$4,835	\$0	\$62,150						
			Prior Years' Totals	\$921,088	\$77,706	\$0	\$998,794						
		E	stimated Project Cost (YOE\$)	\$978,403	\$82,541	\$0	\$1,060,944						

LEAD	AGENCY	Portla	and						
PROJEC		City of	City of Portland Safety Project						
Proje	ect IDs		Projec	t Description			Project Type		
ODOT KEY	20304		nay include intersection improv				Roadway and		
MTIP ID	70944		ork; medians; traffic seperator nprovements. (ARTS PGB)	s; striping; signi	ing; warnings a	nd other	bridge		
RTP ID			r · · · · · · · · · · · · · · · · ·						
Ph	nase	Year	Fund Type	Federal	Minimum	Other	Total Amount		
				Amount	Local Match	Amount			
Purchase rig	ght of way	2022	HSIP	\$111,586	\$9,414	\$0	\$121,000		
Other		2023	HSIP	\$57,176	\$4,824	\$0	\$62,000		
Constructio	n	2023	HSIP	\$5,311,273	\$448,077	\$0	\$5,759,350		
			FY 21-26 Totals	\$5,480,035	\$462,315	\$0	\$5,942,350		
			Prior Years' Totals	\$1,239,806	\$104,594	\$0	\$1,344,400		
Estimated Project Cost (YOE\$)				\$6,719,841	\$566,909	\$0	\$7,286,750		



LEAD	AGENCY	Portla	and							
PROJEC		I-205	I-205 Overcrossing (Sullivans Gulch)							
Proje	ect IDs		Projec	t Description			Project Type			
ODOT KEY	20332		e safe access across I-205 for bi			-	Active			
MTIP ID	70947		orridors on the west side of I-2 destrian overcrossing.	05 and construc	cting an east-w	est bicycle	Transportation			
RTP ID	11647		U							
Pł	nase	Year	Fund Type	Federal	Minimum	Other	Total Amount			
				Amount	Local Match	Amount				
Purchase rig	ght of way	2023	OTHER - LOCAL	\$0	\$0	\$107,900	\$107,900			
Constructio	n	2023	AC-TAS	\$1,682,468	\$192,566	\$645,947	\$2,520,981			
FY 21-26 Totals				\$1,682,468	\$192,566	\$753 <i>,</i> 847	\$2,628,881			
			Prior Years' Totals	\$0	\$0	\$962,209	\$962,209			
		E	stimated Project Cost (YOE\$)	\$1,682,468	\$192,566	\$1,716,056	\$3,591,090			

LEAD AGENCY		Portla	Portland						
PROJE		Jade a	Jade and Montavilla Multi-modal Improvements						
Proj	ect IDs		Projec	t Description			Project Type		
ODOT KEY	20814		uct multi-modal improvements		•		Active		
MTIP ID	70884	and con RFFA Av	necting to the Jade District and vard)	l Montavilla Ne	ighborhood Ce	nters. (19-21	Transportation		
RTP ID	11572								
Pł	nase	Year	Fund Type	Federal	Minimum	Other	Total Amount		
				Amount	Local Match	Amount			
Purchase rig	ght of way	2023	TA - URBAN	\$193,075	\$22,098	\$170,977	\$386,150		
Other		2023	OTHER - LOCAL	\$0	\$0	\$50,000	\$50,000		
Constructio	n	2023	STBG-URBAN	\$1,768,475	\$202,410	\$3,069,907	\$5,040,792		
FY 21-26 Total				\$1,961,550	\$224,508	\$3,290,884	\$5,476,942		
			Prior Years' Totals	\$1,158,450	\$132,590	\$1,025,859	\$2,316,899		
		E	stimated Project Cost (YOE\$)	\$3,120,000	\$357,098	\$4,316,743	\$7,793,841		

LEAD /	AGENCY	Portl	and						
PROJEC	CT NAME	Local	Local Traffic Signal Controller Replacement						
Proje	ect IDs		Projec	t Description			Project Type		
ODOT KEY	22448	Purcha	se Advanced Transportation Co	ontrollers (ATCs	hardware and	software) and	Transportation		
MTIP ID	71243	convert Portlan	ing the existing traffic signal tir d.	ning at 141 traf	fic signals throu	ıghout	System Management		
RTP ID	11103						Operations		
Ph	nase	Year	Fund Type	Federal	Minimum	Other	Total Amount		
				Amount	Local Match	Amount			
Other		2022	STBG-URBAN	\$840,435	\$96,192	\$0	\$936,627		
FY 21-26 Totals				\$840,435	\$96,192	\$0	\$936,627		
Estimated Project Cost (YOE\$)				\$840,435	\$96,192	\$0	\$936,627		



LEAD	AGENCY	Portl	and						
PROJEC	CT NAME	N Willamette Blvd ATC: N Rosa Parks Ave - N Richmond Ave							
Proje	ect IDs		Projec	t Description			Project Type		
ODOT KEY 22133 Construct/Enhance existing bike lan				along Willame	tte Blvd from R	osa Parks to	Active		
MTIP ID	71127		extend bike lanes from Ida to le pedestrian safety and transit		•	ements to	Transportation		
RTP ID	11842								
Ph	nase	Year	Fund Type	Federal	Minimum	Other	Total Amount		
				Amount	Local Match	Amount			
Preliminary	engineering	2022	STBG-URBAN	\$1,185,333	\$135,667	\$0	\$1,321,000		
Purchase rig	ght of way	2024	STBG-URBAN	\$44,865	\$5,135	\$0	\$50,000		
Other		2024	STBG-URBAN	\$44,865	\$5,135	\$0	\$50,000		
Constructio	n	2026	STBG-URBAN	\$3,180,937	\$364,072	\$1,139,991	\$4,685,000		
FY 21-26 Totals				\$4,456,000	\$510,009	\$1,139,991	\$6,106,000		
		E	stimated Project Cost (YOE\$)	\$4,456,000	\$510,009	\$1,139,991	\$6,106,000		

LEAD	AGENCY	Portla	and						
PROJEC	CT NAME	NE 122nd Ave Safety & Access: Beech - Wasco							
Proje	ect IDs		Project Description						
ODOT KEY	22134		uct new enhanced and marked	•			Active		
MTIP ID	71098		NE Failing Street NE Sacrament k Street and NE Wasco St/NE N	Transportation					
RTP ID	11868	accessit	pility.						
Pł	nase	Year	Fund Type	Federal	Minimum	Other	Total Amount		
				Amount	Local Match	Amount			
Preliminary	engineering	2022	STBG-URBAN	\$854,902	\$97,847	\$713,627	\$1,666,376		
Purchase rig	ght of way	2024	STBG-URBAN	\$143,568	\$16,432	\$0	\$160,000		
Other		2024	STBG-URBAN	\$89,730	\$10,270	\$0	\$100,000		
Constructio	n	2026	STBG-URBAN	\$3,545,230	\$405,767	\$553,343	\$4,504,340		
			FY 21-26 Totals	\$4,633,430	\$530,316	\$1,266,970	\$6,430,716		
		E	stimated Project Cost (YOE\$)	\$4,633,430	\$530,316	\$1,266,970	\$6,430,716		

LEAD AGENCY		Portl	Portland						
PROJEC	CT NAME	NE 12	NE 12th Ave Over I-84 & Union Pacific RR Bridge (Portland)						
Proje	ect IDs		Projec	t Description			Project Type		
ODOT KEY	21283	On NE	12th Ave over I-84 construct pr	otective fencing	g for the 12th A	ve bridge to	Roadway and		
MTIP ID	71054		e safety to the traveling motoris d by HB2017.	t and to meet c	urrect safety st	andards as	bridge		
RTP ID] '							
Ph	nase	Year	Fund Type	Federal	Minimum	Other	Total Amount		
				Amount	Local Match	Amount			
Constructio	n	2023	STBG - STATE	\$1,589,049	\$181,874	\$0	\$1,770,923		
FY 21-26 Totals				\$1,589,049	\$181,874	\$0	\$1,770,923		
			Prior Years' Totals	\$368,181	\$42,140	\$0	\$410,321		
Estimated Project Cost (YOE				\$1,957,230	\$224,014	\$0	\$2,181,244		



LEAD AGENCY		Portl	and						
PROJEC		NE Co	NE Columbia Blvd: Cully Blvd and Alderwood Rd						
Proje	ect IDs		Projec	t Description			Project Type		
ODOT KEY	18837		ne Keys 18837 and 22132 that w	-	Roadway and				
MTIP ID	70778		ew right turn lane add sidewall ia/Cully intersection plus inters	-	-	at the	bridge		
RTP ID	10336			-	-				
Ph	nase	Year	Fund Type	Federal	Minimum	Other	Total Amount		
				Amount	Local Match	Amount			
Purchase rig	ght of way	2022	STBG - STATE	\$1,237,904	\$141,684	\$0	\$1,379,588		
Purchase rig	ght of way	2022	STBG-URBAN	\$193,304	\$22,125	\$0	\$215,429		
Constructio	n	2024	STBG - STATE	\$2,585,775	\$295,954	\$0	\$2,881,729		
Constructio	n	2024	STBG-URBAN	\$2,179,847	\$249,493	\$20,000	\$2,449,340		
FY 21-26 Totals				\$6,196,830	\$709,256	\$20,000	\$6,926,086		
Prior Years' Totals				\$1,776,218	\$203,296	\$0	\$1,979,514		
	Estimated Project Cost (YOE\$				\$912,552	\$20,000	\$8,905,600		

LEAD	LEAD AGENCY		and						
PROJEC		NE Fr	NE Fremont St: 102nd Ave - 122nd Ave (Portland)						
Proje	ect IDs		Projec	t Description			Project Type		
ODOT KEY21631Install speed bumps to reduce vehicle speeds to 30 MPH to improve s					safety on this	Roadway and			
MTIP ID	71185	section	tion. bridge						
RTP ID	12095								
Pł	nase	Year	Fund Type	Federal Amount	Minimum Local Match	Other Amount	Total Amount		
Constructio	n	2022	SFLP	\$166,384	\$0	\$14,037	\$180,421		
FY 21-26 Totals			FY 21-26 Totals	\$166,384	\$0	\$14,037	\$180,421		
		E	stimated Project Cost (YOE\$)	\$166,384	\$0	\$14,037	\$180,421		

LEAD	AGENCY	Portl	and						
PROJEC	CT NAME	NE Ha	NE Halsey Street Bike/Ped/Transit Improvements						
Proje	ect IDs		Projec	t Description			Project Type		
ODOT KEY	DDOT KEY 20813 Signal improvements intersection redesigns bus stop improvements and high-						Roadway and		
MTIP ID	70880		crossings on NE Halsey betwee ath from the 82nd Ave. MAX sta		•	n 65th to	bridge		
RTP ID	11559								
Pł	nase	Year	Fund Type	Federal	Minimum	Other	Total Amount		
				Amount	Local Match	Amount			
Purchase rig	ght of way	2022	STBG-URBAN	\$147,320	\$16,861	\$190,631	\$354,812		
Other		2022	STBG-URBAN	\$44,865	\$5,135	\$0	\$50,000		
Constructio	n	2023	STBG-URBAN	\$1,071,762	\$122,668	\$2,485,309	\$3,679,739		
Construction 2023 TA - URBAN			TA - URBAN	\$250,598	\$28,682	\$0	\$279,280		
FY 21-26 Totals				\$1,514,545	\$173,346	\$2,675,940	\$4,363,831		
			Prior Years' Totals	\$839,055	\$96,034	\$0	\$935,089		
	Estimated Project Cost (YOE\$)				\$269,380	\$2,675,940	\$5,298,920		



LEAD /	AGENCY	Portl	Portland						
PROJEC	CT NAME	NE Ki	NE Killingsworth St: MLK Jr Blvd - 33rd Ave (Portland)						
Proje	ect IDs		Projec	t Description			Project Type		
ODOT KEY	21626		pedestrian crossing islands to ir	•		•	Roadway and		
MTIP ID	71180		owing pedestrians to cross one e pedestrian signals to increase			ne. Install	bridge		
RTP ID	11846								
Ph	lase	Year	Fund Type	Federal	Minimum	Other	Total Amount		
				Amount	Local Match	Amount			
Constructio	n	2022	SFLP	\$379,828	\$0	\$32,043	\$411,871		
FY 21-26 Totals				\$379,828	\$0	\$32,043	\$411,871		
	Estimated Project Cost (YOE\$)				\$0	\$32,043	\$411,871		

LEAD	AGENCY	Portl	and						
PROJE	CT NAME	NE MLK Blvd Safety & Access to Transit: Cook-Bighland							
Proj	ect IDs		Projec	t Description			Project Type		
ODOT KEY	22135	Constr	uct pedestrian crossing and inte	ersection chann	elization impro	ovements on	Active		
MTIP ID	71090		K Blvd at various locations betw upgrades at NE Fremont and NE		-		Transportation		
RTP ID	10302	at both	intersection	-	-				
Pł	nase	Year	Fund Type	Federal Amount	Minimum Local Match	Other Amount	Total Amount		
Preliminary	engineering	2022	STBG-URBAN	\$987,030	\$112,970	\$0	\$1,100,000		
Purchase rig	ght of way	2024	STBG-URBAN	\$78,065	\$8,935	\$0	\$87,000		
Other		2024	STBG-URBAN	\$44,865	\$5,135	\$0	\$50,000		
Constructio	n	2026	STBG-URBAN	\$1,513,040	\$173,174	\$1,799,786	\$3,486,000		
			FY 21-26 Totals	\$2,623,000	\$300,214	\$1,799,786	\$4,723,000		
		E	Estimated Project Cost (YOE\$)	\$2,623,000	\$300,214	\$1,799,786	\$4,723,000		

LEAD /	AGENCY	Portla	and				
PROJECT NAME		NW T	hurman St Over Macleay Park				
Proje	ect IDs		Projec	t Description			Project Type
ODOT KEY 20384 Paint the bridge to extend the life of the				he structure.			Roadway and
MTIP ID	70960	_					bridge
RTP ID							
Ph	nase	Year	Fund Type	Federal	Minimum	Other	Total Amount
				Amount	Local Match	Amount	
Constructio	n	2023	STBG - STATE	\$3,907,149	\$447,191	\$0	\$4,354,340
FY 21-26 Totals				\$3,907,149	\$447,191	\$0	\$4,354,340
			Prior Years' Totals	\$476,421	\$54,529	\$0	\$530,950
		E	stimated Project Cost (YOE\$)	\$4,383,570	\$501,720	\$0	\$4,885,290



LEAD AGENCY		Portl	and	Portland						
PROJEC	T NAME	OR99	OR99W/Barbur Blvd Area: Sidewalk Infill Projects							
Proje	ect IDs		Projec	t Description			Project Type			
ODOT KEY 21407 Complete sidewalk projects at						•	Pedestrian			
MTIP ID	71060		Blvd) install flashing lights at th St to create a safer environmen							
RTP ID	11564	transpo	ortation corridor		-					
Ph	lase	Year	Fund Type	Federal	Minimum	Other	Total Amount			
				Amount	Local Match	Amount				
Construction	n	2022	STBG-URBAN	\$1,316,776	\$150,711	\$0	\$1,467,487			
FY 21-26 Totals				\$1,316,776	\$150,711	\$0	\$1,467,487			
Prior Years'			Prior Years' Totals	\$422,628	\$48,372	\$0	\$471,000			
		E	stimated Project Cost (YOE\$)	\$1,739,404	\$199,083	\$0	\$1,938,487			

LEAD	AGENCY	Portla	and							
PROJEC		Portla	Portland Traffic Signal Performance Measures Development & Eval							
Proje	ect IDs		Projec	t Description			Project Type			
ODOT KEY 22531 Across Portland develop and validat				new required A	utomated Traff	ic Signal	Transportation			
MTIP ID	ATIP ID 71254 Performance Measures (ATSPM) supporting traffic signal controllers to evaluate signal performance providing motorists improved mobility efficiency and safety.						System Management			
RTP ID	11104					-	Operations			
Pł	nase	Year	Fund Type	Federal Amount	Minimum Local Match	Other Amount	Total Amount			
Other		2023	STBG-URBAN	\$619,137	\$70,863	\$0	\$690,000			
FY 21-26 Totals				\$619,137	\$70,863	\$0	\$690,000			
		E	stimated Project Cost (YOE\$)	\$619,137	\$70,863	\$0	\$690,000			

LEAD	LEAD AGENCY		and						
PROJEC	CT NAME	Red E	Red Electric Trail: SW Bertha - SW Capitol Hwy						
Proje	ect IDs		Projec	t Description			Project Type		
ODOT KEY	17268		e east-west route for pedestria	•		with an off-	Trail		
MTIP ID	70005	street t	rail and relocate water line as p	part of project s	cope.				
RTP ID	10354	_							
Pł	nase	Year	Fund Type	Federal	Minimum	Other	Total Amount		
				Amount	Local Match	Amount			
Constructio	n	2021	STP - Urban	\$196,160	\$22,451	\$0	\$218,611		
Constructio	n	2021	OTHER	\$0	\$0	\$1,727,616	\$1,727,616		
Constructio	n	2021	CMAQ	\$1,359,410	\$155,591	\$0	\$1,515,001		
			FY 21-26 Totals	\$1,555,570	\$178,042	\$1,727,616	\$3,461,228		
			Prior Years' Totals	\$576,644	\$65,999	\$428,271	\$1,070,914		
Estimated Pro			stimated Project Cost (YOE\$)	\$2,132,214	\$244,041	\$2,155,887	\$4,532,142		



LEAD /	LEAD AGENCY		and						
PROJEC	CT NAME	SE Be	SE Belmont St: 7th Ave - 34th Ave (Portland)						
Proje	ect IDs		Projec	t Description			Project Type		
ODOT KEY 21627 Install lighting at 21 intersections to improve visibility and safety.						Roadway and			
MTIP ID	71181						bridge		
RTP ID	12095								
Ph	lase	Year	Fund Type	Federal	Minimum	Other	Total Amount		
				Amount	Local Match	Amount			
Constructio	n	2022	SFLP	\$263,369	\$0	\$22,219	\$285 <i>,</i> 588		
FY 21-26 Totals			\$263,369	\$0	\$22,219	\$285,588			
	Estimated Project Cost (YOE\$)				\$0	\$22,219	\$285,588		

LEAD .	AGENCY	Portl	and				
PROJE	CT NAME	SE Div	vision St: 148th Ave - 174th Ave	e (Portland)			
Proj	Project IDs		Projec	t Description			Project Type
ODOT KEY	21629		t existing two-way left turn lan	e to a raised me	edian to improv	e safety on	Roadway and
MTIP ID 71183 this section.							bridge
RTP ID	12095						
Pł	nase	Year	Fund Type	Federal	Minimum	Other	Total Amount
				Amount	Local Match	Amount	
Preliminary	engineering	2023	HSIP (92.22)	\$444,883	\$37,532	\$0	\$482,415
Constructio	n	2023	HSIP (92.22)	\$1,949,044	\$164,428	\$0	\$2,113,472
FY 21-26 Totals			\$2,393,927	\$201,960	\$0	\$2,595,887	
Estimated Project Cost (YOE\$)				\$2,393,927	\$201,960	\$0	\$2,595,887

LEAD	AGENCY	Portlar	nd							
PROJE	PROJECT NAME		SE Flavel St at 72nd Ave (Portland)							
Proj	ect IDs		Projec	t Description			Project Type			
ODOT KEY 21635 Rebuild the traffic signal adding left				rn capability ar	nd add lighting t	to improve	Roadway and			
MTIP ID	71189	safety at	this intersection.		bridge					
RTP ID	12095									
Pł	nase	Year	Fund Type	Federal	Minimum	Other	Total Amount			
				Amount	Local Match	Amount				
Preliminary	engineering	2022	HSIP (92.22)	\$164,154	\$13,849	\$0	\$178,003			
Constructio	n	2023	HSIP (92.22)	\$776,826	\$65,536	\$0	\$842,362			
FY 21-26 Totals			\$940,980	\$79,385	\$0	\$1,020,365				
		Es	timated Project Cost (YOE\$)	\$940,980	\$79,385	\$0	\$1,020,365			



LEAD AGENCY		Portla	Portland						
PROJEC	CT NAME	SE Fo	SE Foster Rd: Barbara Welch Rd - Jenne Rd (Portland)						
Proje	ect IDs		Projec	t Description			Project Type		
ODOT KEY 21622 Install rumble strips on this section of				road to improv	e safety on this	section	Roadway and		
MTIP ID	71176						bridge		
RTP ID	11860								
Ph	nase	Year	Fund Type	Federal	Minimum	Other	Total Amount		
				Amount	Local Match	Amount			
Constructio	n	2022	SFLP	\$157,183	\$0	\$13,260	\$170,443		
FY 21-26 Totals			FY 21-26 Totals	\$157,183	\$0	\$13,260	\$170,443		
Estimated Project Cost				\$157,183	\$0	\$13,260	\$170,443		

LEAD	AGENCY	Portl	Portland							
PROJE	CT NAME	SE Gla	SE Gladstone St at Cesar Chavez Blvd (Portland)							
Project IDs			Project	t Description			Project Type			
ODOT KEY	21634		left turn lanes and upgrade the	ackplates to	Roadway and					
MTIP ID	71188	improv	e safety at this intersection.				bridge			
RTP ID	12095	_								
Pł	nase	Year	Fund Type	Federal Amount	Minimum Local Match	Other Amount	Total Amount			
Constructio	n	2022	SFLP	\$901,849	\$0	\$76,083	\$977,932			
FY 21-26 Totals			\$901,849	\$0	\$76,083	\$977,932				
		E	stimated Project Cost (YOE\$)	\$901,849	\$0	\$76,083	\$977,932			

LEAD /	LEAD AGENCY		and	Portland						
PROJEC	CT NAME	SE MI	SE Mt Scott Blvd: 101st Ave - 104th Ave (Portland)							
Proje	ect IDs		Projec	t Description			Project Type			
ODOT KEY 21620 Install guardrail and reflective delineators. Improve curve signage to incre						increase	Roadway and			
MTIP ID	71174	safety o	on this section.				bridge			
RTP ID	12095									
Ph	nase	Year	Fund Type	Federal	Minimum	Other	Total Amount			
				Amount	Local Match	Amount				
Constructio	n	2022	SFLP	\$90,321	\$0	\$7,620	\$97,941			
FY 21-26 Totals				\$90,321	\$0	\$7,620	\$97,941			
		E	Estimated Project Cost (YOE\$)	\$90,321	\$0	\$7,620	\$97,941			



LEAD .	AGENCY	Portla	and			Portland						
PROJE	CT NAME	SE Sta	SE Stark St: 148th Ave - 162nd Ave (Portland)									
Proj	ect IDs		Projec	t Description			Project Type					
ODOT KEY	ODOT KEY 21630 Convert existing two-way left turn la				edian to improv	e safety on	Roadway and					
MTIP ID	71184	this sec	tion.	bridge								
RTP ID	12095											
Pł	nase	Year	Fund Type	Federal	Minimum	Other	Total Amount					
				Amount	Local Match	Amount						
Preliminary	engineering	2023	HSIP (92.22)	\$241,415	\$20,367	\$0	\$261,782					
Constructio	'n	2023	HSIP (92.22)	\$1,057,646	\$89,227	\$0	\$1,146,873					
FY 21-26 Totals			\$1,299,061	\$109,594	\$0	\$1,408,655						
Estimated Project Co			stimated Project Cost (YOE\$)	\$1,299,061	\$109,594	\$0	\$1,408,655					

LEAD AGENCY		Portl	and					
PROJEC		Stark & Washington Safety: SE 92nd Ave - SE 109th Ave						
Proje	ect IDs		Projec	t Description			Project Type	
ODOT KEY	22138		uct protected bike lanes protec	• .	• •		Active	
MTIP ID	71091		to improve transit operations a e and signal controllerupgrades			-	Transportation	
RTP ID	10319							
Pł	nase	Year	Fund Type	Federal Amount	Minimum Local Match	Other Amount	Total Amount	
Preliminary	engineering	2022	STBG-URBAN	\$585,040	\$66,960	\$0	\$652,000	
Purchase rig	ght of way	2024	STBG-URBAN	\$404,682	\$46,318	\$0	\$451,000	
Other		2024	STBG-URBAN	\$44,865	\$5,135	\$0	\$50,000	
Constructio	n	2026	STBG-URBAN	\$4,297,413	\$491,858	\$589,729	\$5,379,000	
			FY 21-26 Totals	\$5,332,000	\$610,271	\$589,729	\$6,532,000	
		E	Estimated Project Cost (YOE\$)	\$5,332,000	\$610,271	\$589,729	\$6,532,000	

LEAD A	AGENCY	Portl	and						
PROJEC		SW B	SW Barbur Blvd: SW Caruthers St - SW Capitol Hwy						
Proje	ect IDs		Projec	t Description			Project Type		
ODOT KEY	18316		e preliminary and final PS&E for		. ,		Transportation		
MTIP ID	70653	-	one (1) CCTV camera to a diffe able in order to solve a data bot		-		System Management		
RTP ID	11104	limits.					Operations		
Ph	lase	Year	Fund Type	Federal	Minimum	Other	Total Amount		
				Amount	Local Match	Amount			
Construction	n	2023	STBG-URBAN	\$536,974	\$61,459	\$44,949	\$643,382		
FY 21-26 Totals \$53					\$61,459	\$44,949	\$643,382		
			Prior Years' Totals	\$193,025	\$22,093	\$0	\$215,118		
		E	Estimated Project Cost (YOE\$)	\$729,999	\$83,552	\$44,949	\$858,500		



LEAD	AGENCY	Portla	and						
PROJEC	CT NAME	SW Shattuck Rd at OR10 (Portland)							
Proje	ect IDs		Projec	t Description			Project Type		
ODOT KEY	21633		traffic signal to increase visibi	•		signal heads	Roadway and		
MTIP ID	71187	and pha	ases on Shattuck Road to impro	ve safety at thi	s intersection.		bridge		
RTP ID	12095								
Pł	nase	Year	Fund Type	Federal	Minimum	Other	Total Amount		
				Amount	Local Match	Amount			
Preliminary	engineering	2022	HSIP (92.22)	\$180,655	\$15,241	\$0	\$195,896		
Purchase rig	ght of way	2023	HSIP (92.22)	\$33,764	\$2,848	\$0	\$36,612		
Constructio	n	2024	HSIP (92.22)	\$833,893	\$70,350	\$0	\$904,243		
FY 21-26 Totals			\$1,048,312	\$88,439	\$0	\$1,136,751			
	Estimated Project Cost (YOE\$)				\$88,439	\$0	\$1,136,751		

LEAD AGENCY		Portla	Portland						
PROJEC	CT NAME	Traffi	Traffic Signal Communications Improvements: Holgate Blvd & 92nd Ave						
Proje	ect IDs		Projec	t Description			Project Type		
ODOT KEY	22530		traffic signal controller commur	•		•	Transportation		
MTIP ID	71253	motoris	ns on SE Holgate Blvd and 92nd sts.	Ave for increas	ed safety and s	ervice to	System Management		
RTP ID	11104						Operations		
Pł	nase	Year	Fund Type	Federal Amount	Minimum Local Match	Other Amount	Total Amount		
Other		2023	STBG-URBAN	\$227,196	\$26,004	\$0	\$253,200		
FY 21-26 Totals			\$227,196	\$26,004	\$0	\$253,200			
Estimated Project Cost				\$227,196	\$26,004	\$0	\$253,200		

LEAD AGENCY		Portla	Portland						
PROJECT NAME		West	West Burnside/NW 22nd Vicinity Pedestrian Signal						
Proje	ect IDs		Projec	t Description			Project Type		
ODOT KEY	21624	Install a	a pedestrian hybrid beacon to i	ncrease pedest	rian crossing sa	fety.	Roadway and		
MTIP ID	71178	-	bridge						
RTP ID	10250								
Pł	nase	Year	Fund Type	Federal	Minimum	Other	Total Amount		
				Amount	Local Match	Amount			
Preliminary	engineering	2022	AC-HSIP (92.22%)	\$105,712	\$8,918	\$0	\$114,630		
Constructio	n	2023	HSIP (92.22)	\$463,176	\$39,075	\$0	\$502,251		
			FY 21-26 Totals	\$568,888	\$47,993	\$0	\$616,881		
		E	stimated Project Cost (YOE\$)	\$568,888	\$47,993	\$0	\$616,881		



LEAD AGENCY		Sher	wood						
PROJEC	T NAME	Ceda	Cedar Creek/Tonquin Trail: OR99W - SW Pine St						
Proje	ect IDs		Projec	t Description			Project Type		
ODOT KEY	18026		uct a multi-modal travel corrido	or within Sherw	ood between C	R99W and	Trail		
MTIP ID	70480	SW Pin	V Pine Street.						
RTP ID	10701								
Ph	lase	Year	Fund Type	Federal	Minimum	Other	Total Amount		
				Amount	Local Match	Amount			
Construction	n	2021	CMAQ	\$3,750,893	\$429,306	\$0	\$4,180,199		
			FY 21-26 Totals	\$3,750,893	\$429,306	\$0	\$4,180,199		
			Prior Years' Totals	\$1,208,501	\$138,318	\$0	\$1,346,819		
		E	Estimated Project Cost (YOE\$)	\$4,959,394	\$567,624	\$0	\$5,527,018		

LEAD AGENCY		SMA	RT						
PROJECT NAME		SMA	SMART Bus and Bus Facilities (Capital) 2019						
Proje	ect IDs		Project	Description			Project Type		
ODOT KEY	20869		rs 5339 program supports the re	•					
MTIP ID	70899		uses and related equipment and to construct bus related facilities such as MARTs schedule scheduling software procurement upgrades to bus stop						
RTP ID	12097	amenit	amenities vehicle replacement						
Pł	nase	Year	Fund Type	Federal Amount	Minimum Local Match	Other Amount	Total Amount		
				Amount		Amount			
Transit		2022	5339 FTA Bus & Bus Facilities	\$70,000	\$17,500	\$0	\$87,500		
			FY 21-26 Totals	\$70,000	\$17,500	\$0	\$87,500		
Estimated Project Cost (YOE\$)				\$70,000	\$17,500	\$0	\$87,500		

LEAD AGENCY		SMA	RT						
PROJEC	CT NAME	SMA	SMART Bus and Bus Facilities (Capital) 2020						
Proje	ect IDs		Project	t Description			Project Type		
ODOT KEY	20870		rts replacement/rehab of buses						
MTIP ID	70900		ated facilities such as SMARTs schedule scheduling software procurement grades to bus stop amenities such as bus shelters and signs and bus/support						
RTP ID	12097	vehicle	rehicle replacement needs.						
Pł	nase	Year	Fund Type	Federal	Minimum	Other	Total Amount		
				Amount	Local Match	Amount			
Transit		2022	5339 FTA Bus & Bus Facilities	\$76,800	\$19,200	\$0	\$96,000		
			FY 21-26 Totals	\$76,800	\$19,200	\$0	\$96,000		
Estimated Project Cost (YOE\$)				\$76,800	\$19,200	\$0	\$96,000		



LEAD AGENCY		SMA	SMART						
PROJECT NAME		SMA	SMART Bus and Bus Facilities (Capital) 2021						
Proje	ect IDs		Project	t Description			Project Type		
ODOT KEY	20871	Bus an	d Bus Facility Upgrades				Transit		
MTIP ID	70901								
RTP ID									
Ph	ase	Year	Fund Type	Federal	Minimum	Other	Total Amount		
				Amount	Local Match	Amount			
Transit		2023	5339 FTA Bus & Bus Facilities	\$80,000	\$20,000	\$0	\$100,000		
	FY 21-26 Totals \$80,000 \$20,000 \$0								
		E	Estimated Project Cost (YOE\$)	\$80,000	\$20,000	\$0	\$100,000		

LEAD AGENCY		SMA	RT						
PROJECT NAME		SMA	SMART Bus and Bus Facilities (Capital) 2022						
Proje	ect IDs		Project	Description			Project Type		
ODOT KEY	22191	Bus an	d Bus Facility Upgrades				Transit		
MTIP ID	71139								
RTP ID									
Ph	nase	Year	Fund Type	Federal	Minimum	Other	Total Amount		
				Amount	Local Match	Amount			
Transit		2023	5339 FTA Bus & Bus Facilities	\$80,000	\$20,000	\$0	\$100,000		
			FY 21-26 Totals	\$80,000	\$20,000	\$0	\$100,000		
		E	Estimated Project Cost (YOE\$)	\$80,000	\$20,000	\$0	\$100,000		

LEAD AGENCY		SMA	SMART						
PROJEC	CT NAME	SMA	SMART Bus and Bus Facilities (Capital) 2023						
Proje	ect IDs		Projec	t Description			Project Type		
ODOT KEY	22194	Bus an	d Bus Facility Upgrades				Transit		
MTIP ID	71140								
RTP ID		-							
Pł	nase	Year	Fund Type	Federal Amount	Minimum Local Match	Other Amount	Total Amount		
Transit		2023	5339 FTA Bus & Bus Facilities	\$80,000	\$20,000	\$0	\$100,000		
			FY 21-26 Totals	\$80,000	\$20,000	\$0	\$100,000		
		E	Estimated Project Cost (YOE\$)	\$80,000	\$20,000	\$0	\$100,000		



LEAD AGENCY		SMA	RT						
PROJEC	CT NAME	SMA	SMART Bus and Bus Facilities (Capital) 2024						
Proje	ect IDs		Project	t Description			Project Type		
ODOT KEY	22197	Bus an	d Bus Facility Upgrades				Transit		
MTIP ID	71141								
RTP ID									
Pł	nase	Year	Fund Type	Federal	Minimum	Other	Total Amount		
				Amount	Local Match	Amount			
Transit		2024	5339 FTA Bus & Bus Facilities	\$80,000	\$20,000	\$0	\$100,000		
			FY 21-26 Totals	\$80,000	\$20,000	\$0	\$100,000		
	Estimated Project Cost (YOE\$)				\$20,000	\$0	\$100,000		

LEAD AGENCY		SMA	RT						
PROJECT NAME		SMAF	SMART Bus Purchase/PM/Amenities and Technology 2020						
Proje	ect IDs		Project	t Description			Project Type		
ODOT KEY	20873	Mainte	Naintenance and Bus Fleet Replacement and Software						
MTIP ID	70903								
RTP ID	11109								
Pł	nase	Year	Fund Type	Federal	Minimum	Other	Total Amount		
				Amount	Local Match	Amount			
Transit		2023	5307	\$417,404	\$104,351	\$0	\$521,755		
			FY 21-26 Totals	\$417,404	\$104,351	\$0	\$521,755		
		E	Estimated Project Cost (YOE\$)	\$417,404	\$104,351	\$0	\$521,755		

LEAD AGENCY		SMA	SMART							
PROJEC	CT NAME	SMAF	SMART Bus Purchase/PM/Amenities and Technology 2021							
Proje	ect IDs		Projec	t Description			Project Type			
ODOT KEY	20874	Mainte	enance and Bus Fleet Replacement	ent and Softwa	re		Transit			
MTIP ID	70904									
RTP ID										
Ph	nase	Year	Fund Type	Federal	Minimum	Other	Total Amount			
				Amount	Local Match	Amount				
Transit		2023	5307	\$298,758	\$74,690	\$0	\$373,448			
			FY 21-26 Totals	\$298,758	\$74,690	\$0	\$373,448			
		E	Estimated Project Cost (YOE\$)	\$298,758	\$74,690	\$0	\$373,448			



LEAD /	LEAD AGENCY		SMART							
PROJEC	CT NAME	SMAF	SMART Bus Purchase/PM/Amenities and Technology 2022							
Proje	ect IDs		Project	t Description			Project Type			
ODOT KEY 22192 Maintenance and Bus Fleet Replacement and Software							Transit			
MTIP ID	71144									
RTP ID										
Ph	nase	Year	Fund Type	Federal	Minimum	Other	Total Amount			
				Amount	Local Match	Amount				
Transit		2023	5307 (FF91 - 80/20)	\$298,758	\$74,690	\$0	\$373,448			
FY 21-26 Totals				\$298,758	\$74,690	\$0	\$373,448			
		E	stimated Project Cost (YOE\$)	\$298,758	\$74,690	\$0	\$373,448			

LEAD	AGENCY	SMA	RT								
PROJE	CT NAME	SMAF	SMART Bus Purchase/PM/Amenities and Technology 2023								
Proj	ect IDs		Projec	t Description			Project Type				
ODOT KEY	22195	Mainte	enance and Bus Fleet Replacement	Transit							
MTIP ID	71145										
RTP ID											
Pł	nase	Year	Fund Type	Federal Amount	Minimum Local Match	Other Amount	Total Amount				
Transit		2023	5307 (FF91 - 80/20)	\$298,758	\$74,690	\$0	\$373,448				
FY 21-26 Totals				\$298,758	\$74,690	\$0	\$373,448				
		E	stimated Project Cost (YOE\$)	\$298,758	\$74,690	\$0	\$373,448				

LEAD	LEAD AGENCY		RT							
PROJEC	CT NAME	SMAF	SMART Bus Purchase/PM/Amenities and Technology 2024							
Proje	ect IDs		Projec	t Description			Project Type			
ODOT KEY	22198	Mainte	Transit							
MTIP ID	71146	-								
RTP ID										
Ph	nase	Year	Fund Type	Federal	Minimum	Other	Total Amount			
				Amount	Local Match	Amount				
Transit		2024	5307 (FF91 - 80/20)	\$298,758	\$74,690	\$0	\$373,448			
FY 21-26 Totals				\$298,758	\$74,690	\$0	\$373,448			
Estimated Project Cost (YOE\$)				\$298,758	\$74,690	\$0	\$373,448			



LEAD	AGENCY	SMA	SMART						
PROJEC	CT NAME	SMAF	SMART Senior and Disabled Program (2019)						
Proje	ect IDs		Projec	t Description			Project Type		
ODOT KEY 20866 Provide ADA paratransit services to improve mobility for seniors and individuals									
MTIP ID	70896		sabilities such as Dial A Ride ser ride service for disabled people		0				
RTP ID	11327			-					
Pł	nase	Year	Fund Type	Federal	Minimum	Other	Total Amount		
				Amount	Local Match	Amount			
Transit		2022	5310 (80/20)	\$41,000	\$10,250	\$0	\$51,250		
FY 21-26 Totals				\$41,000	\$10,250	\$0	\$51,250		
		E	stimated Project Cost (YOE\$)	\$41,000	\$10,250	\$0	\$51,250		

LEAD	AGENCY	SMA	RT							
PROJEC	PROJECT NAME		SMART Senior and Disabled Program (2020)							
Proje	ect IDs		Project Description							
ODOT KEY	20867		e ADA paratransit services to im							
MTIP ID	70897		sabilities such as Dial A Ride ser ride service for disabled people		0					
RTP ID	11327									
Ph	nase	Year	Fund Type	Federal Amount	Minimum Local Match	Other Amount	Total Amount			
Transit		2022	5310 (80/20)	\$41,000	\$10,250	\$0	\$51,250			
FY 21-26 Totals				\$41,000	\$10,250	\$0	\$51,250			
		E	stimated Project Cost (YOE\$)	\$41,000	\$10,250	\$0	\$51,250			

LEAD AGENCY		SMA	RT						
PROJEC	CT NAME	SMAF	SMART Senior and Disabled Program (2021)						
Proje	ect IDs		Projec	t Description			Project Type		
ODOT KEY	20868	Service	s and Facility Improvements for	Transit					
MTIP ID	70898								
RTP ID		-							
Pł	nase	Year	Fund Type	Federal	Minimum	Other	Total Amount		
				Amount	Local Match	Amount			
Transit		2022	5310 (80/20)	\$41,000	\$10,250	\$0	\$51,250		
FY 21-26 Totals				\$41,000	\$10,250	\$0	\$51,250		
			stimated Project Cost (YOE\$)	\$41,000	\$10,250	\$0	\$51,250		



LEAD AGENCY		SMAF	RT						
PROJEC	CT NAME	SMAR	SMART Senior and Disabled Program (2022)						
Proje	ect IDs		Projec	t Description			Project Type		
ODOT KEY	22190	Service	s and Facility Improvements for	r Elderly and Di	sabled Custome	ers	Transit		
MTIP ID	71134	_							
RTP ID									
Ph	lase	Year	Fund Type	Federal	Minimum	Other	Total Amount		
				Amount	Local Match	Amount			
Transit		2022	5310 (80/20)	\$41,000	\$10,250	\$0	\$51,250		
			FY 21-26 Totals	\$41,000	\$10,250	\$0	\$51,250		
		E	stimated Project Cost (YOE\$)	\$41,000	\$10,250	\$0	\$51,250		

LEAD	AGENCY	SMA	RT							
PROJE	CT NAME	SMAF	SMART Senior and Disabled Program (2023)							
Proj	ect IDs		Projec	t Description			Project Type			
ODOT KEY	22193	Service	es and Facility Improvements for	Transit						
MTIP ID	71135									
RTP ID										
Pł	nase	Year	Fund Type	Federal Amount	Minimum Local Match	Other Amount	Total Amount			
Transit		2023	5310 (80/20)	\$41,000	\$10,250	\$0	\$51,250			
FY 21-26 Totals				\$41,000	\$10,250	\$0	\$51,250			
		E	stimated Project Cost (YOE\$)	\$41,000	\$10,250	\$0	\$51,250			

LEAD AGENCY		SMA	RT						
PROJEC	CT NAME	SMAF	SMART Senior and Disabled Program (2024)						
Proje	ect IDs		Projec	t Description			Project Type		
ODOT KEY	22196	Service	s and Facility Improvements fo	r Elderly and Di	sabled Custome	ers	Transit		
MTIP ID	71136	-							
RTP ID									
Ph	nase	Year	Fund Type	Federal	Minimum	Other	Total Amount		
				Amount	Local Match	Amount			
Transit		2024	5310 (80/20)	\$41,000	\$10,250	\$0	\$51,250		
			FY 21-26 Totals	\$41,000	\$10,250	\$0	\$51,250		
		E	stimated Project Cost (YOE\$)	\$41,000	\$10,250	\$0	\$51,250		



LEAD /	AGENCY	Tigar	d						
PROJEC	CT NAME	Fanno	Fanno Crk Trail: Woodard Pk to Bonita Rd/85th Ave - Tualatin BR						
Proje	ect IDs		Projec	t Description			Project Type		
ODOT KEY	19327		oject will construct four sectior				Trail		
MTIP ID	70690	Park to	Bonita Road and 85th Avenue	to Tualatin Rive	r Bridge in Tiga	rd.			
RTP ID	10766								
Ph	lase	Year	Fund Type	Federal	Minimum	Other	Total Amount		
				Amount	Local Match	Amount			
Constructio	n	2023	CMAQ - URBAN	\$3,042,724	\$348,253	\$2,589,023	\$5,980,000		
FY 21-26 Totals				\$3,042,724	\$348,253	\$2,589,023	\$5,980,000		
	Prior Years' Totals				\$155,488	\$622,000	\$2,136,000		
Estimated Project Cost (Ye				\$4,401,236	\$503,741	\$3,211,023	\$8,116,000		

LEAD	AGENCY	Tigar	d						
PROJEC		North	North Dakota Street: Fanno Creek Bridge						
Project IDs			Projec	t Description			Project Type		
ODOT KEY 20488 Construct a new single span bridge on the same							Roadway and		
MTIP ID	70979	grade li	ne to improve site distance app	proaching the ra	ilroad crossing		bridge		
RTP ID	12092								
Pł	nase	Year	Fund Type	Federal	Minimum	Other	Total Amount		
				Amount	Local Match	Amount			
Purchase rig	ght of way	2023	AC-STBGS	\$385,839	\$44,161	\$0	\$430,000		
Constructio	n	2023	AC-STBGS	\$2,170,524	\$248,426	\$907,940	\$3,326,890		
FY 21-26 Totals			\$2,556,363	\$292,587	\$907,940	\$3,756,890			
Prior Years' Totals			\$1,435,680	\$164,320	\$0	\$1,600,000			
Estimated Project Cost (YOE\$)				\$3,992,043	\$456,907	\$907,940	\$5,356,890		

LEAD	AGENCY	Tigar	d						
PROJEC		Red F	Red Rock Creek Tr Alignment Study: Fanno Ck Tr-SW 64th						
Proje	ect IDs		Projec	t Description			Project Type		
ODOT KEY	22136		nent the Red Rock Trail alignme		Active				
MTIP ID	71100		54th Street (approximately 2 mi ents easement requirements de			•	Transportation		
RTP ID	12008		·						
Pł	nase	Year	Fund Type	Federal	Minimum	Other	Total Amount		
				Amount	Local Match	Amount			
Planning		2022	STBG-URBAN	\$314,055	\$35,945	\$0	\$350,000		
FY 21-26 Totals			FY 21-26 Totals	\$314,055	\$35,945	\$0	\$350,000		
Estimated Project Cost (YOE				\$314,055	\$35,945	\$0	\$350,000		



LEAD A	AGENCY	TriMet	t							
PROJEC	T NAME	Bus and	Bus and Rail Preventive Maintenance (RFFA-2021)							
Proje	ect IDs		Projec	t Description			Project Type			
ODOT KEY	20842	Capital N	Maintenance For Bus and Rail	ion Fund	Transit					
MTIP ID	70928	Exchange	e)							
RTP ID										
Ph	lase	Year	Fund Type	Federal	Minimum	Other	Total Amount			
				Amount	Local Match	Amount				
Transit		2021	STBG-URBAN	\$2,506,749	\$286,909	\$0	\$2,793,658			
			FY 21-26 Totals	\$2,506,749	\$286,909	\$0	\$2,793,658			
		Es	timated Project Cost (YOE\$)	\$2,506,749	\$286,909	\$0	\$2,793,658			

LEAD	AGENCY	TriM	et				TriMet						
PROJEC		Divisi	Division Transit Project: Portland to Gresham Transit Center										
Proje	ect IDs		Projec	t Description			Project Type						
ODOT KEY	22489		pid Transit includes buses shelt	Transit									
MTIP ID	71252		ity transit priority transit access to increase ridership and improve transit d and reliability including ARPA fund procurement of 31 sixty foot diesel										
RTP ID	11590	buses.											
Pł	nase	Year	Fund Type	Federal Amount	Minimum Local Match	Other Amount	Total Amount						
Other		2021	5309 (100%)	\$12,963,076	\$0	\$0	\$12,963,076						
FY 21-26 Totals				\$12,963,076	\$0	\$0	\$12,963,076						
		E	stimated Project Cost (YOE\$)	\$12,963,076	\$0	\$0	\$12,963,076						

LEAD /	AGENCY	TriM	et							
PROJEC	CT NAME	Enhai	Enhanced Seniors Mobility/Individuals w/Disabilities (2022) 5310							
Proje	ect IDs		Projec	t Description			Project Type			
ODOT KEY	22183		rts mobility management activity	•	Transit					
MTIP ID	71212	-	tative maintenance on vehicles s with disabilities within the Po			lerly and				
RTP ID	11334									
Ph	nase	Year	Fund Type	Federal	Minimum	Other	Total Amount			
				Amount	Local Match	Amount				
Transit		2022	5310 (80/20)	\$1,343,821	\$335,955	\$453,540	\$2,133,316			
FY 21-26 Totals \$1,343,821 \$335,955 \$					\$453,540	\$2,133,316				
Estimated Project Cost (YOE\$) \$1,343,82					\$335,955	\$453,540	\$2,133,316			



LEAD /	AGENCY	TriM	TriMet						
PROJEC	CT NAME	Enhar	Enhanced Seniors Mobility/Individuals w/Disabilities (2023) 5310						
Proje	ect IDs		Projec	t Description			Project Type		
ODOT KEY	22184		rts mobility management activi			•	Transit		
MTIP ID	71213		tative maintenance on vehicles s with disabilities within the Po			lerly and			
RTP ID	11334								
Ph	lase	Year	Fund Type	Federal	Minimum	Other	Total Amount		
				Amount	Local Match	Amount			
Transit		2023	5310 (80/20)	\$1,405,437	\$351,359	\$0	\$1,756,796		
FY 21-26 Totals				\$1,405,437	\$351,359	\$0	\$1,756,796		
		E	stimated Project Cost (YOE\$)	\$1,405,437	\$351,359	\$0	\$1,756,796		

LEAD	AGENCY	TriMe	et							
PROJEC		Enhar	Enhanced Seniors Mobility/Individuals w/Disabilities (2024) 5310							
Proje	ect IDs		Projec	t Description			Project Type			
ODOT KEY	22185		ts mobility management activity	•	Transit					
MTIP ID	71214		ntative maintenance on vehicles for services focused on the elderly and ns with disabilities within the Portland Urbanized Area							
RTP ID	11334	ľ								
Pł	nase	Year	Fund Type	Federal Amount	Minimum Local Match	Other Amount	Total Amount			
Transit		2024	5310 (80/20)	\$1,433,546	\$358,387	\$0	\$1,791,933			
FY 21-26 Totals			\$1,433,546	\$358,387	\$0	\$1,791,933				
		E	stimated Project Cost (YOE\$)	\$1,433,546	\$358,387	\$0	\$1,791,933			

LEAD	AGENCY	TriMet						
PROJEC	CT NAME	HCT and	l Project Development Bond	Payment (FFY	2021)			
Proje	ect IDs		Projec	t Description			Project Type	
ODOT KEY	20834		payment for 2020. Amount				Transit	
MTIP ID	70921		า 08-3942 and 10-4185 17-48 000 for 2021.	300 17-4848 wh	ich provide the	federal total		
RTP ID								
Ph	nase	Year	Fund Type	Federal	Minimum	Other	Total Amount	
				Amount	Local Match	Amount		
Transit		2021	CMAQ - URBAN	\$11,000,000	\$1,258,999	\$0	\$12,258,999	
Transit		2021	STBG-URBAN	\$10,390,000	\$1,189,182	\$0	\$11,579,182	
			FY 21-26 Totals	\$21,390,000	\$2,448,181	\$0	\$23,838,181	
	Estimated Project Cost (YOE\$) \$21,390,000 \$2,448,181 \$0						\$23,838,181	



LEAD	AGENCY	TriMet	TriMet							
PROJE	CT NAME	HCT and	HCT and Project Development Bond Payment (FFY 2022)							
Proj	ect IDs		Projec	ct Description			Project Type			
ODOT KEY	22148	Payment to a high capacity transit (HCT) and project development bond					Transit			
MTIP ID	71121	administe	ered by TriMet.							
RTP ID	11335	_								
P	hase	Year	Fund Type	Federal	Minimum	Other	Total Amount			
				Amount	Local Match	Amount				
Other		2022	STBG-URBAN	\$10,840,000	\$1,240,687	\$0	\$12,080,687			
Other		2022	CMAQ - URBAN	\$11,000,000	\$1,258,999	\$0	\$12,258,999			
FY 21-26 Totals				\$21,840,000	\$2,499,686	\$0	\$24,339,686			
		Est	timated Project Cost (YOE\$)	\$21,840,000	\$2,499,686	\$0	\$24,339,686			

LEAD AGENCY		TriMe	TriMet							
PROJEC	CT NAME	HCT and Project Development Bond Payment (FFY 2023)								
Proje	ect IDs		Projec	ct Description			Project Type			
ODOT KEY	22149		nt to a high capacity transit (H	CT) and project	development b	ond	Transit			
MTIP ID	71122	adminis	tered by TriMet.							
RTP ID	11335									
Pł	nase	Year	Fund Type	Federal Amount	Minimum Local Match	Other Amount	Total Amount			
Other		2023	CMAQ - URBAN	\$11,000,000	\$1,258,999	\$0	\$12,258,999			
Other		2023	STBG-URBAN	\$10,830,000	\$1,239,542	\$0	\$12,069,542			
FY 21-26 Totals				\$21,830,000	\$2,498,541	\$0	\$24,328,541			
		E	stimated Project Cost (YOE\$)	\$21,830,000	\$2,498,541	\$0	\$24,328,541			

LEAD	AGENCY	TriMe	TriMet							
PROJE	CT NAME	HCT and Project Development Bond Payment (FFY 2024)								
Proj	ect IDs		Projec	ct Description			Project Type			
ODOT KEY	22150		nt to a high capacity transit (H	ond	Transit					
MTIP ID	71123	adminis	tered by TriMet.							
RTP ID										
Pł	nase	Year	Fund Type	Federal	Minimum	Other	Total Amount			
				Amount	Local Match	Amount				
Other		2024	STBG-URBAN	\$10,800,000	\$1,236,108	\$0	\$12,036,108			
Other		2024	CMAQ - URBAN	\$11,000,000	\$1,258,999	\$0	\$12,258,999			
FY 21-26 Totals				\$21,800,000	\$2,495,107	\$0	\$24,295,107			
		E	stimated Project Cost (YOE\$)	\$21,800,000	\$2,495,107	\$0	\$24,295,107			



LEAD	AGENCY	TriM	et						
PROJEC	CT NAME	MAX Red Line Extension & Reliability Improvements							
Proje	ect IDs		Proje	ct Description			Project Type		
ODOT KEY	20849		MAX Red Line from Beavertor			•	Transit		
MTIP ID	71230		ngle track sections near Gatew gured station plus construct ne	• •					
RTP ID	10922	Gatewa	iy.	_	-				
Pł	nase	Year	Fund Type	Federal	Minimum	Other	Total Amount		
				Amount	Local Match	Amount			
Purchase rig	ght of way	2021	5309 (50/50)	\$2,608,462	\$2,608,462	\$0	\$5,216,924		
Preliminary	engineering	2021	STBG-URBAN	\$4,000,000	\$457,818	\$13,726,182	\$18,184,000		
Constructio	n	2021	5309 (53.27%)	\$97,391,538	\$0	\$62,474,221	\$159,865,759		
Constructio	n	2021	CMAQ - URBAN	\$4,946,372	\$566,134	\$0	\$5,512,506		
Constructio	n	2021	FTA Other	\$15,721,739	\$0	\$0	\$15,721,739		
	FY 21-26 Totals \$124,668,111 \$3,632,414 \$76,200,403								
			Prior Years' Totals	\$0	\$0	\$10,499,072	\$10,499,072		
	Estimated Project Cost (YOE\$) \$124,668,111 \$3,632,414 \$86,699,475								

LEAD /	AGENCY	TriM	et						
PROJEC	CT NAME	Portla	Portland Milwaukie Light Rail						
Proje	ect IDs		Projec	t Description			Project Type		
ODOT KEY	22187		ning funding for the 7.3 miles o	f double tracke	d light rail align	ment; per	Transit		
MTIP ID	71216	FFGA.							
RTP ID									
Ph	lase	Year	Fund Type	Federal Amount	Minimum Local Match	Other Amount	Total Amount		
Transit		2021	5309 (55.88%)	\$20,464,288	\$16,157,559	\$0	\$36,621,847		
			FY 21-26 Totals	\$20,464,288	\$16,157,559	\$0	\$36,621,847		
		E	Estimated Project Cost (YOE\$)	\$20,464,288	\$16,157,559	\$0	\$36,621,847		

LEAD /	AGENCY	TriM	et						
PROJEC	CT NAME	Preve	Preventive Maintenance (2019 HIP Fund Exchange)						
Proje	ect IDs		Projec	t Description			Project Type		
ODOT KEY	22329		2019 HIP fund exchange with T	-			Transit		
MTIP ID	71236		36755) MAX system track main nance Bus facility and MAX stat			•			
RTP ID	11335	facility	maintenance expenses.	-					
Ph	lase	Year	Fund Type	Federal Amount	Minimum Local Match	Other Amount	Total Amount		
Transit		2021	STBG-URBAN	\$3,305,682	\$378,350	\$0	\$3,684,032		
FY 21-26 Totals \$3,305,68					\$378,350	\$0	\$3,684,032		
		E	Estimated Project Cost (YOE\$)	\$3,305,682	\$378,350	\$0	\$3,684,032		



AGENCY	TriMe	et							
T NAME	Risk R	anking and Data Validation fo	r Grade Crossin	g					
ect IDs		Projec	t Description			Project Type			
22357	-	0	-			Transit			
71238		e crossings on							
ase	Year	Fund Type	Federal	Minimum	Other	Total Amount			
			Amount	Local Match	Amount				
	2021	5312 (80%)	\$825,506	\$206,377	\$43,623	\$1,075,506			
		FY 21-26 Totals	\$825,506	\$206,377	\$43,623	\$1,075,506			
	E	stimated Project Cost (YOE\$)	\$825,506	\$206,377	\$43,623	\$1,075,506			
	T NAME ect IDs 22357 71238	T NAMERisk Rect IDsDesign22357Design71238includinaseYear2021	T NAMERisk Ranking and Data Validation for Project22357Design a risk ranking evaluation tool for including upgrading cameras to docum its MAX light rail system.aseYearFund Type20215312 (80%)	T NAME Risk Ranking and Data Validation for Grade Crossin act IDs Project Description 22357 Design a risk ranking evaluation tool for rail crossing sincluding upgrading cameras to document risks and ir its MAX light rail system. ase Year Fund Type Federal Amount 2021 5312 (80%) \$825,506 FY 21-26 Totals	T NAME Risk Ranking and Data Validation for Grade Crossing Project Description Project Description 22357 Design a risk ranking evaluation tool for rail crossing safety improver including upgrading cameras to document risks and incidents at grad its MAX light rail system. ase Year Fund Type Year Fund Type Federal Amount Local Match 2021 5312 (80%) \$825,506 FY 21-26 Totals \$825,506 \$206,377	T NAME Risk Ranking and Data Validation for Grade Crossing Project Description Project Description 22357 Design a risk ranking evaluation tool for rail crossing safety improvements including upgrading cameras to document risks and incidents at grade crossings on its MAX light rail system. ase Year Fund Type Federal Amount Minimum Local Match Amount 2021 5312 (80%) \$825,506 \$206,377 \$43,623 FY 21-26 Totals			

LEAD	AGENCY	TriM	et						
PROJEC	CT NAME	TriMe	TriMet Bus and Rail Preventive Maintenance (2021)						
Proje	ect IDs		Projec	t Description			Project Type		
ODOT KEY	20823	Capital	Maintenance For Bus And Rail				Transit		
MTIP ID	70910								
RTP ID		-							
Pł	nase	Year	Fund Type	Federal Amount	Minimum Local Match	Other Amount	Total Amount		
Transit		2021	5307 (FF91 - 80/20)	\$41,348,348	\$10,337,087	\$0	\$51,685,435		
			FY 21-26 Totals	\$41,348,348	\$10,337,087	\$0	\$51,685,435		
Estimated Project Cost (YOE\$) \$41,348,348 \$10,337,087 \$0							\$51,685,435		

LEAD	AGENCY	TriM	et							
PROJEC	CT NAME	TriMe	TriMet Bus and Rail Preventive Maintenance (2021)							
Proje	ect IDs		Projec	ct Description			Project Type			
ODOT KEY	20829	Capital	Maintenance For Bus And Rail				Transit			
MTIP ID	70916	-								
RTP ID		-								
Pł	nase	Year	Fund Type	Federal	Minimum	Other	Total Amount			
				Amount	Local Match	Amount				
Transit		2021	5337	\$25,333,200	\$6,333,300	\$0	\$31,666,500			
			FY 21-26 Totals	\$25,333,200	\$6,333,300	\$0	\$31,666,500			
		E	Estimated Project Cost (YOE\$)	\$25,333,200	\$6,333,300	\$0	\$31,666,500			



LEAD /	AGENCY	TriMe	et						
PROJEC	CT NAME	TriMe	TriMet Bus and Rail Preventive Maintenance (2022)						
Proje	ect IDs		Projec	t Description			Project Type		
ODOT KEY	22177	Capital	Maintenance For Bus And Rail				Transit		
MTIP ID	71206	_							
RTP ID									
Ph	lase	Year	Fund Type	Federal	Minimum	Other	Total Amount		
				Amount	Local Match	Amount			
Transit		2022	5307 (FF91 - 80/20)	\$42,175,315	\$10,543,829	\$0	\$52,719,144		
			FY 21-26 Totals	\$42,175,315	\$10,543,829	\$0	\$52,719,144		
		E	stimated Project Cost (YOE\$)	\$42,175,315	\$10,543,829	\$0	\$52,719,144		

LEAD /	AGENCY	TriM	et				
PROJEC		TriMe	et Bus and Rail Preventive Mai	ntenance (2022	.)		
Proje	ect IDs		Projec	ct Description			Project Type
ODOT KEY	22180	Capita	Maintenance For Bus And Rail				Transit
MTIP ID	71209	-					
RTP ID		_					
Ph	nase	Year	Fund Type	Federal Amount	Minimum Local Match	Other Amount	Total Amount
Transit		2022	5337	\$25,839,864	\$6,459,966	\$0	\$32,299,830
		÷	FY 21-26 Totals	\$25,839,864	\$6,459,966	\$0	\$32,299,830
		E	Estimated Project Cost (YOE\$)	\$25,839,864	\$6,459,966	\$0	\$32,299,830



LEAD /	AGENCY	TriM	et				
PROJEC	CT NAME	TriMe	et Bus and Rail Preventive Mai	ntenance (2023	3)		
Proje	ect IDs		Projec	ct Description			Project Type
ODOT KEY	22178	Capital	Maintenance For Bus And Rail	l			Transit
MTIP ID	71207	-					
RTP ID							
Ph	lase	Year	Fund Type	Federal	Minimum	Other	Total Amount
				Amount	Local Match	Amount	
Transit		2023	5307 (FF91 - 80/20)	\$43,018,821	\$10,754,705	\$0	\$53,773,526
			FY 21-26 Totals	\$43,018,821	\$10,754,705	\$0	\$53,773,526
		E	Stimated Project Cost (YOE\$)	\$43,018,821	\$10,754,705	\$0	\$53,773,526

LEAD /	AGENCY	TriM	et						
PROJEC	T NAME	TriMe	TriMet Bus and Rail Preventive Maintenance (2023)						
Proje	ect IDs		Projec	ct Description			Project Type		
ODOT KEY	22181	Capital	Maintenance For Bus And Rail				Transit		
MTIP ID	71210	-							
RTP ID									
Ph	lase	Year	Fund Type	Federal Amount	Minimum Local Match	Other Amount	Total Amount		
Transit		2023	5337	\$26,356,662	\$6,589,166	\$0	\$32,945,828		
			FY 21-26 Totals	\$26,356,662	\$6,589,166	\$0	\$32,945,828		
		E	stimated Project Cost (YOE\$)	\$26,356,662	\$6,589,166	\$0	\$32,945,828		



LEAD A	AGENCY	TriM	et				
PROJEC	CT NAME	TriMe	et Bus and Rail Preventive Mai	ntenance (2024	1)		
Proje	ect IDs		Projec	t Description			Project Type
ODOT KEY	22179	Capital	Maintenance For Bus And Rail				Transit
MTIP ID	71208						
RTP ID							
Ph	lase	Year	Fund Type	Federal	Minimum	Other	Total Amount
				Amount	Local Match	Amount	
Transit		2024	5307 (FF91 - 80/20)	\$43,879,198	\$10,969,800	\$0	\$54,848,998
			FY 21-26 Totals	\$43,879,198	\$10,969,800	\$0	\$54,848,998
		E	stimated Project Cost (YOE\$)	\$43,879,198	\$10,969,800	\$0	\$54,848,998

AGENCY	TriM	et						
CT NAME	TriMe	TriMet Bus and Rail Preventive Maintenance (2024)						
ect IDs		Projec	ct Description			Project Type		
22182	Capita	Maintenance For Bus And Rail	l			Transit		
71211								
lase	Year	Fund Type	Federal Amount	Minimum Local Match	Other Amount	Total Amount		
	2024	5337	\$26,883,795	\$6,720,949	\$0	\$33,604,744		
		FY 21-26 Totals	\$26,883,795	\$6,720,949	\$0	\$33,604,744		
	F	Estimated Project Cost (YOES)	\$26 883 795	\$6 720 949	ŚŊ	\$33,604,744		
	T NAME ect IDs 22182 71211	T NAME TriMe ect IDs Capital 22182 Capital 71211 Year pase Year 2024	TriMet Bus and Rail Preventive Mai TriMet Bus and Rail Preventive Mai Project 22182 71211 Project Project <th< td=""><td>TriMet Bus and Rail Preventive Maintenance (2024 Project Description 22182 Capital Maintenance For Bus And Rail 71211 Federal Amount asse Year Fund Type 2024 5337 \$26,883,795 FY 21-26 Totals \$26,883,795</td><td>TriMet Bus and Rail Preventive Maintenance (2024) Project Description 22182 Capital Maintenance For Bus And Rail 71211 Federal Minimum Mase Year Fund Type Federal Minimum 2024 5337 \$26,883,795 \$6,720,949 FY 21-26 Totals \$26,883,795 \$6,720,949</td><td>TriMet Bus and Rail Preventive Maintenance (2024) Project Description 22182 Capital Maintenance For Bus And Rail 71211 asse Year Fund Type Federal Amount Minimum Local Match Other Amount 2024 5337 \$26,883,795 \$6,720,949 \$0 FY 21-26 Totals \$26,883,795 \$6,720,949 \$0</td></th<>	TriMet Bus and Rail Preventive Maintenance (2024 Project Description 22182 Capital Maintenance For Bus And Rail 71211 Federal Amount asse Year Fund Type 2024 5337 \$26,883,795 FY 21-26 Totals \$26,883,795	TriMet Bus and Rail Preventive Maintenance (2024) Project Description 22182 Capital Maintenance For Bus And Rail 71211 Federal Minimum Mase Year Fund Type Federal Minimum 2024 5337 \$26,883,795 \$6,720,949 FY 21-26 Totals \$26,883,795 \$6,720,949	TriMet Bus and Rail Preventive Maintenance (2024) Project Description 22182 Capital Maintenance For Bus And Rail 71211 asse Year Fund Type Federal Amount Minimum Local Match Other Amount 2024 5337 \$26,883,795 \$6,720,949 \$0 FY 21-26 Totals \$26,883,795 \$6,720,949 \$0		

LEAD /	AGENCY	TriM	et						
PROJEC	CT NAME	TriMe	TriMet Bus Purchase (2021)						
Proje	ect IDs		Projec	t Description			Project Type		
ODOT KEY	20820	Bus Pu	rchase				Transit		
MTIP ID	70907								
RTP ID									
Pł	lase	Year	Fund Type	Federal Amount	Minimum Local Match	Other Amount	Total Amount		
Transit		2022	5339 FTA Bus & Bus Facilities	\$3,433,101	\$858,275	\$0	\$4,291,376		
			FY 21-26 Totals	\$3,433,101	\$858,275	\$0	\$4,291,376		
		E	Estimated Project Cost (YOE\$)	\$3,433,101	\$858,275	\$0	\$4,291,376		



LEAD	LEAD AGENCY		et						
PROJEC	CT NAME	TriMe	TriMet Bus Purchase (2023)						
Proje	ect IDs		Project	Description			Project Type		
ODOT KEY	22175	Bus Pu	rchase				Transit		
MTIP ID	71204								
RTP ID									
Pł	nase	Year	Fund Type	Federal	Minimum	Other	Total Amount		
				Amount	Local Match	Amount			
Transit		2023	5339 FTA Bus & Bus Facilities	\$3,433,101	\$858,275	\$0	\$4,291,376		
FY 21-26 Totals				\$3,433,101	\$858,275	\$0	\$4,291,376		
		E	Estimated Project Cost (YOE\$)	\$3,433,101	\$858,275	\$0	\$4,291,376		

LEAD	AGENCY	TriM	et						
PROJEC	CT NAME	TriMe	TriMet Bus Purchase (2024)						
Proje	ect IDs		Project	t Description			Project Type		
ODOT KEY	22176	Bus Pu	rchase				Transit		
MTIP ID	71205								
RTP ID									
Pł	nase	Year	Fund Type	Federal	Minimum	Other	Total Amount		
				Amount	Local Match	Amount			
Transit		2024	5339 FTA Bus & Bus Facilities	\$3,433,101	\$858,275	\$0	\$4,291,376		
			FY 21-26 Totals	\$3,433,101	\$858,275	\$0	\$4,291,376		
		E	Estimated Project Cost (YOE\$)	\$3,433,101	\$858,275	\$0	\$4,291,376		

LEAD /	AGENCY	TriM	et	TriMet							
PROJEC	CT NAME	TriMe	TriMet Elderly and Disabled Program (2021)								
Proje	ect IDs		Projec	t Description			Project Type				
ODOT KEY	20838	Service	es And Facility Improvements In	Excess Of ADA	Requirements		Transit				
MTIP ID	70925	-									
RTP ID											
Ph	nase	Year	Fund Type	Federal	Minimum	Other	Total Amount				
				Amount	Local Match	Amount					
Transit		2021	5310 (80/20)	\$1,350,863	\$337,716	\$0	\$1,688,579				
			FY 21-26 Totals	\$1,350,863	\$337,716	\$0	\$1,688,579				
		E	Estimated Project Cost (YOE\$)	\$1,350,863	\$337,716	\$0	\$1,688,579				



LEAD	AGENCY	TriM	TriMet							
PROJEC	CT NAME	TriMe	TriMet Operator Safety & Rider Awareness							
Proje	ect IDs		Projec	t Description			Project Type			
ODOT KEY	22207		elop and disseminate educatior				Transit			
MTIP ID	MTIP ID 71215 report potential risks to riders and operators and install digital displays at key transit centers to share information on safety related topics.									
RTP ID	11016									
Pł	nase	Year	Fund Type	Federal Amount	Minimum Local Match	Other Amount	Total Amount			
Transit		2021	5312 (72.34%)	\$151,052	\$57,756	\$0	\$208,808			
FY 21-26 Totals				\$151,052	\$57,756	\$0	\$208,808			
Estimated Project Cost (YOE\$) \$151,052 \$57,756						\$0	\$208,808			

LEAD	LEAD AGENCY		et				TriMet							
PROJEC		TriMe	TriMet Preventive Maintenance (TOD) 2021											
Proje	ect IDs		Projec	t Description			Project Type							
ODOT KEY 21267 The federal fund portion to the ann				l Metro-TriMet	Transit Oriente	ed 🛛	Transit							
MTIP ID	ID 71047 Development (TOD) STP and Local funds exchange. The Metro STP supports TriMet's Preventive Maint 2021 program. 2019-21 RFFA TOD Allocation)													
RTP ID			1 0											
Pł	nase	Year	Fund Type	Federal Amount	Minimum Local Match	Other Amount	Total Amount							
Other		2021	STBG-URBAN	\$3,393,696	\$388,424	\$0	\$3,782,120							
FY 21-26 Totals				\$3,393,696	\$388,424	\$0	\$3,782,120							
		E	stimated Project Cost (YOE\$)	\$3,393,696	\$388,424	\$0	\$3,782,120							

LEAD	LEAD AGENCY		et							
PROJEC	CT NAME	TriMe	TriMet Replacement Electric Bus Purchase (2021) ODOT							
Proje	ect IDs		Projec	t Description			Project Type			
ODOT KEY	22363		OOT Funds will support the pure				Transit			
MTIP ID	71232		ment buses planned for FFY202 s 3 county service region.	24 to be used or	n existing fixed	routes across				
RTP ID	10928		, 0							
Pł	nase	Year	Fund Type	Federal	Minimum	Other	Total Amount			
				Amount	Local Match	Amount				
Transit		2022	STBG - STATE	\$1,564,939	\$179,114	\$0	\$1,744,053			
FY 21-26 Totals				\$1,564,939	\$179,114	\$0	\$1,744,053			
		E	Estimated Project Cost (YOE\$)	\$1,564,939	\$179,114	\$0	\$1,744,053			



GENCY	TriM	TriMet						
T NAME	TriMe	TriMet Replacement Electric Bus Purchase (2022) 5339						
ct IDs		Projec	t Description			Project Type		
22174		• • • • •				Transit		
PID 10928								
ase	Year	Fund Type	Federal	Minimum	Other	Total Amount		
			Amount	Local Match	Amount			
	2022	5339 FTA Bus & Bus Facilities	\$3,433,101	\$858,275	\$0	\$4,291,376		
FY 21-26 Totals				\$858,275	\$0	\$4,291,376		
	E	Estimated Project Cost (YOE\$)	\$3,433,101	\$858,275	\$0	\$4,291,376		
	NAME tt IDs 22174 71203 10928	NAMETriMe22174Fundir replace TriMet71203TriMet10928Year2022	NAMETriMet Replacement Electric Bus Pure Project22174Funding to support the purchase of up replacement buses planned for FFY202 TriMet's 3 county service region.10928Year	NAME TriMet Replacement Electric Bus Purchase (2022) 5 2174 Project Description 22174 Funding to support the purchase of up to 24 full‮iz 71203 replacement buses planned for FFY2024 to be used on 71203 TriMet's 3 county service region. 10928 Year Fund Type 2022 5339 FTA Bus & Bus Facilities \$3,433,101 FY 21-26 Totals	NAME TriMet Replacement Electric Bus Purchase (2022) 5339 2174 Project Description 22174 Funding to support the purchase of up to 24 full‮ized 40 foot elect replacement buses planned for FFY2024 to be used on existing fixed in TriMet's 3 county service region. 10928 Year Fund Type Year Fund Type Federal Amount 2022 5339 FTA Bus & Bus Facilities \$3,433,101 \$858,275 FY 21-26 Totals \$3,433,101 \$858,275	NAME TriMet Replacement Electric Bus Purchase (2022) 5339 22174 Project Description 22174 Funding to support the purchase of up to 24 full‮ized 40 foot electric replacement buses planned for FFY2024 to be used on existing fixed routes across TriMet's 3 county service region. 10928 Year Fund Type Year Fund Type Federal Amount 2022 5339 FTA Bus & Bus Facilities \$3,433,101 FY 21-26 Totals \$3,433,101 \$858,275		

LEAD	AGENCY	TriM	TriMet							
PROJEC	CT NAME	TriMe	TriMet TOD Planning for the MAX Red Line Light Rail							
Proje	ect IDs		Projec	t Description			Project Type			
ODOT KEY	22328	Transit	Oriented Development (TOD) p	olan developme	ent supporting t	he proposed	System/corridor			
MTIP ID	ATIP ID 71231 7.8 mile 10 station west extension of the existing MAX Red Line light rail project and the east portion of the same Red Line corridor.						planning			
RTP ID	10855									
Pł	nase	Year	Fund Type	Federal Amount	Minimum Local Match	Other Amount	Total Amount			
Planning		2021	TOD Pilot-20005(b)	\$700,000	\$175,000	\$175,000	\$1,050,000			
FY 21-26 Totals				\$700,000	\$175,000	\$175,000	\$1,050,000			
		E	stimated Project Cost (YOE\$)	\$700,000	\$175,000	\$175,000	\$1,050,000			

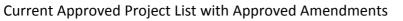
LEAD /	AGENCY	Trout	tdale							
PROJEC	CT NAME	North	North Beavercreek Bridge Replacement							
Proje	ect IDs		Projec	t Description			Project Type			
ODOT KEY	22543		ement of a failed timber pedest	rian bridge acro	oss Beaver Cree	k in the City	Roadway and			
MTIP ID	71268	of Trou	tdale.	bridge						
RTP ID										
Ph	nase	Year	Fund Type	Federal	Minimum	Other	Total Amount			
				Amount	Local Match	Amount				
Other		2022	Recreation Trails (80/20)	\$150,000	\$37,500	\$509,860	\$697,360			
			FY 21-26 Totals	\$150,000	\$37,500	\$509 <i>,</i> 860	\$697,360			
		E	stimated Project Cost (YOE\$)	\$150,000	\$37,500	\$509,860	\$697,360			



LEAD	AGENCY	Tuala	tin Hills PRD							
PROJECT NAME		Beave	Beaverton Creek Trail: Westside Trail - SW Hocken Ave							
Proj	ect IDs		Projec	t Description			Project Type			
ODOT KEY	19357		uct a 1.5-mile long 12-foot wide	-		-	Trail			
MTIP ID	70689	-	/boardwalks lighting road right on and bicycle/pedestrian ame			mental				
RTP ID	10811				-					
Pł	hase	Year	Fund Type	Federal	Minimum	Other	Total Amount			
				Amount	Local Match	Amount				
Preliminary	engineering	2023	STBG-URBAN	\$589,309	\$67,449	\$0	\$656,758			
Constructio	n	2026	STBG-URBAN	\$3,103,903	\$355,256	\$827,115	\$4,286,274			
FY 21-26			FY 21-26 Totals	\$3,693,212	\$422,705	\$827,115	\$4,943,032			
			Prior Years' Totals \$800,000			\$0	\$891,564			
		E	stimated Project Cost (YOE\$)	\$4,493,212	\$514,269	\$827,115	\$5,834,596			

LEAD	AGENCY	Tuala	itin Hills PRD							
PROJEC		West	Westside Trail Project Refinement							
Proje	ect IDs		Projec	t Description			Project Type			
ODOT KEY	22475	-	refinement study to lay the fo		-	• •	Trail			
MTIP ID	71256		stside Tr (SW Walker Rd and N\ /ill identify the preferred alignm		•					
RTP ID	10810	trail.								
Pł	nase	Year	Fund Type	Federal Amount	Minimum Local Match	Other Amount	Total Amount			
Planning		2022	AC-TAS	\$572 <i>,</i> 477	\$65,523	\$0	\$638,000			
FY 21-26 Totals				\$572,477	\$65,523	\$0	\$638,000			
		E	stimated Project Cost (YOE\$)	\$572,477	\$65,523	\$0	\$638,000			

LEAD	AGENCY	Was	nington County							
PROJE	CT NAME	Aloha	Aloha Access Improvements: SW 174th Ave-SW 187th Ave							
Proj	ect IDs		Projec	t Description			Project Type			
ODOT KEY	22128	-	and implement various access	•	hancements in	the Aloha	Active			
MTIP ID	71095	Town C	enter area to improve pedestri	an safety.			Transportation			
RTP ID	10608									
Pl	nase	Year	Fund Type	Federal	Minimum	Other	Total Amount			
				Amount	Local Match	Amount				
Planning		2023	STBG-URBAN	\$358,920	\$41,080	\$0	\$400,000			
Preliminary	engineering	2024	STBG-URBAN	\$1,512,848	\$173,152	\$0	\$1,686,000			
Purchase rig	ght of way	2025	STBG-URBAN	\$323,028	\$36,972	\$0	\$360,000			
Other		2025	STBG-URBAN	\$44,865	\$5,135	\$0	\$50,000			
Construction 2026 STB		STBG-URBAN	\$1,587,898	\$181,742	\$1,522,845	\$3,292,485				
FY 21-26 Totals				\$3,827,559	\$438,081	\$1,522,845	\$5,788,485			
		E	Estimated Project Cost (YOE\$)	\$3,827,559	\$438,081	\$1,522,845	\$5,788,485			





LEAD AGENCY		Wash	Washington County							
PROJEC		Basal	Basalt Creek Ext: Grahams Ferry Rd - Boones Ferry Rd.							
Proje	ect IDs		Projec	t Description			Project Type			
ODOT KEY	19358		the new east-west arterial from		•		Roadway and			
MTIP ID	70789	and pro	vide access between I-5 and th	e Basalt Creek i	ndustrial area.		bridge			
RTP ID	11470									
Ph	nase	Year	Fund Type	Federal	Minimum	Other	Total Amount			
				Amount	Local Match	Amount				
Purchase rig	ght of way	2024	Local (Wash Co)	\$0	\$0	\$4,001,000	\$4,001,000			
Constructio	n	2026	Local (Wash Co)	\$0	\$0	\$28,173,000	\$28,173,000			
			FY 21-26 Totals	\$0	\$0	\$32,174,000	\$32,174,000			
			Prior Years' Totals	\$5,562,879	\$636,696	\$0	\$6,199,575			
		E	Estimated Project Cost (YOE\$) \$5,562,879 \$636,696 \$32,174,000							

LEAD AGENCY		Wash	ington County							
PROJECT NAME		Durha	Durham Rd/Upper Boones Ferry Rd. OR99W - I-5							
Proje	ect IDs		Projec	t Description			Project Type			
ODOT KEY	18311	Traffic s	signal upgrades and communic	ation infrastruc	ture at the inte	rsections of	Transportation			
MTIP ID	70647		Rd and Upper Boones Ferry Ro regional traffic signal manager		-	-	System Management			
RTP ID		changes	• • •			0	Operations			
Pł	nase	Year	Fund Type	Federal	Minimum	Other	Total Amount			
				Amount	Local Match	Amount				
Constructio	n	2021	STP - Urban	\$206,938	\$23,685	\$719,377	\$950,000			
FY 21-26 Totals					\$23,685	\$719,377	\$950,000			
			Prior Years' Totals	\$793,062	\$90,770	\$31,183	\$915,015			
		E	Estimated Project Cost (YOE\$) \$1,000,000 \$114,455 \$750,560							

LEAD AGENCY		Washington County							
PROJECT NAME		NW V	NW West Union Rd at Neakahnie Ave (Washington County)						
Project IDs			Project Type						
ODOT KEY	21632	Widen	Widen West Union at Neakahnie and install a left turn lane to allow through Roadway an						
MTIP ID	71186		traffic to keep moving and give turning vehicle drivers more time to evaluate turns bridge thereby improving safety at this location.						
RTP ID	12095	- ·							
Phase		Year	Fund Type	Federal	Minimum	Other	Total Amount		
				Amount	Local Match	Amount			
Construction		2022	SFLP	\$922,200	\$0	\$77,800	\$1,000,000		
			FY 21-26 Totals	\$922,200	\$0	\$77,800	\$1,000,000		
Estimated Project Cost (YOE\$)				\$922,200	\$0	\$77,800	\$1,000,000		



LEAD AGENCY		Washington County								
PROJECT NAME		US26 at Cornelius Pass Rd: Bike/Ped Xing								
Project IDs			Project Type							
ODOT KEY	22140	On US	On US 26 just east of Cornelius Pass Rd IC complete pre NEPA project							
MTIP ID	71099	develop US26.	levelopment feasibility study for a future bike/ped bridge grade separation across Transportation JS26.							
RTP ID	11913	_								
Ph	Phase		Fund Type	Federal	Minimum	Other	Total Amount			
				Amount	Local Match	Amount				
Planning		2022	STBG-URBAN	\$628,110	\$71,890	\$0	\$700,000			
FY 21-26 Totals				\$628,110	\$71,890	\$0	\$700,000			
Estimated Project Cost (YOE\$)				\$628,110	\$71,890	\$0	\$700,000			

LEAD AGENCY		Washington County								
PROJECT NAME		Wash	Washington County Regional ATC Controller Project							
Project IDs			Project Type							
ODOT KEY	22407	Replace	Replace one hundred and sixty three (163) older model 170/2070 traffic signal							
MTIP ID	71241		controllers to the latest Advanced Traffic Controllers (ATC) and include local System software and central signal system upgrades. Managemen							
RTP ID	12074		Operations							
Phase		Year	Fund Type	Federal	Minimum	Other	Total Amount			
				Amount	Local Match	Amount				
Other		2022	AC-STBGU	\$896,682	\$102,629	\$0	\$999,311			
			FY 21-26 Totals	\$896,682	\$102,629	\$0	\$999,311			
Estimated Project Cost (YOE\$)				\$896,682	\$102,629	\$0	\$999,311			

LEAD AGENCY		West Linn							
PROJECT NAME		OR43: Marylhurst Dr - Hidden Springs Rd (West Linn)							
Project IDs			Project Type						
ODOT KEY	20329		Construct a new cycle track and sidewalk along OR-43 from Cedar Oaks to HiddenRoadway andSprings Rd. Install a new traffic signal at OR43 and Hidden Springs Rd.bridge						
MTIP ID	70882	Springs							
RTP ID	10127								
Phase		Year	Fund Type	Federal	Minimum	Other	Total Amount		
				Amount	Local Match	Amount			
Purchase right of way		2021	CMAQ - URBAN	\$116,649	\$13,351	\$0	\$130,000		
Purchase right of way		2021	TA - STATE	\$294,696	\$33,729	\$386,354	\$714,779		
Other		2023	CMAQ - URBAN	\$22,145	\$2,535	\$25,320	\$50,000		
Construction		2023	CMAQ - URBAN	\$2,570,792	\$294,239	\$1,070,190	\$3,935,221		
			FY 21-26 Totals	\$3,004,282	\$343,854	\$1,481,864	\$4,830,000		
Prior Years' Totals				\$1,095,718	\$125,410	\$987,075	\$2,208,203		
	Estimated Project Cost (YOE\$)				\$469,264	\$2,468,939	\$7,038,203		

If you picnic at Blue Lake or take your kids to the Oregon Zoo, enjoy symphonies at the Schnitz or auto shows at the convention center, put out your trash or drive your car – we've already crossed paths.

So, hello. We're Metro – nice to meet you.

In a metropolitan area as big as Portland, we can do a lot of things better together. Join us to help the region prepare for a happy, healthy future.

Stay in touch with news, stories and things to do.

oregonmetro.gov/news

Follow oregonmetro



Metro Council President Lynn Peterson

Metro Councilors Shirley Craddick, District 1 Christine Lewis, District 2 Gerritt Rosenthal, District 3 Juan Carlos González, District 4 Mary Nolan, District 5 Duncan Hwang, District 6

Auditor

Brian Evans

600 NE Grand Ave. Portland, OR 97232-2736 503-797-1700