

2021-24 Metropolitan Transportation Improvement Program

Amended as of May 31, 2020

oregonmetro.gov

Metro 600 NE Grand Ave. Portland, OR 97232-2736 503-797-1700 As the metropolitan planning organization for the Portland region, Metro is required to prepare the MTIP, documenting funded projects scheduled for the next four years.

The MTIP is incorporated without change into the <u>State Transportation Improvement Program</u>, Oregon's statewide four-year transportation capital improvement program. Like the MTIP, Oregon's STIP covers a four-year construction period, and is updated every two to three years.

The MTIP (and STIP) are "living" documents, subject to updates through an amendment process. The project programming tables in this report have been updated to include the MTIP amendments approved and processed prior to the date of this report. The adopted version of the 2021-24 MTIP can be found in its entirety here: <u>2021-24 MTIP</u>

MTIP Content and Timeline

The 2021-24 MTIP represents an overall capital expenditure program for the regional transportation system in a four-year timeframe. The transportation investments identified in the MTIP serves as a snapshot of the transportation expenditures for the Portland urbanized area during the four-year period beginning October 1, 2021 and ending September 30, 2024 (federal fiscal years 2021 through 2024). Context within the MTIP includes: the amount and type of federal funding being allocated to a specific transportation project, the amount of local dollars provided as match, and how much is estimated to be spent in each year. All transportation investments (i.e. projects) in the MTIP must address federally funded highway, public transit, and state or locally funded projects which have measurable affects to the region's air quality. The most detailed information is required for federally funded projects. For federal projects, the MTIP must:

- describe the projects sufficiently to determine their air quality effects;
- identify the type of federal funding that will be used, and the amount of local matching funds;
- schedule the anticipated year in which money will be committed to a particular project; and specify the phases of work to be supported by identified funds (e.g., construction, right-of-way acquisition or design);
- include total project cost; and
- show prior allocations.

MTIP Programming

Programming of funds refers to the assignment of transportation investments by phase (planning, project development, preliminary engineering, final design, right-of-way and construction) to the types of federal funds and expected years of expenditure. Metro works in cooperation with all of the region's local agencies, the regional transportation agencies, and ODOT to incorporate all the federally funded and regionally significant projects into the MTIP. Metro staff coordinates with sponsoring agencies to determine the expected timing of project phases and seeks to schedule expected revenue to planned work phases in each year of the program. The goal is to assure that all regionally funded projects are able to advance in a timely, logical fashion. Typically, this involves transportation funding being split into different fiscal years with preliminary engineering in year one, right-of-way acquisition in year two and construction in year three. It is very rare that a project can execute more than one phase of work in a single year.

MTIP Amendments

Background: The Need for MTIP Amendments

23 CFR 450.324 identifies MTIP requirements when the MTIP updated. In between MTIP Updates, US DOT authorizes modifications to the MTIP that do not result or contribute to increases mobile emissions and negatively regional air conformity, or negatively impact the fiscal constraint to the degree that the MTIP fiscal constraint finding would be invalidated. From initial federal award/allocation through programming and fund obligation to implementation and final project delivery, the federal transportation process could be described as living and ever changing. 23 CFR 450.326 acknowledges that periodic project modifications in scope, funding, work elements, etc.

will need to occur and modifications to projects programmed in the MTIP via amendments will have to be completed.

Projects programmed in the MTIP are to be maintained as accurately as currently approved. Therefore, if a required change to a project emerges during project development, or other implementation phases, the project in the MTIP also needs to be amended to reflect the change. However, USDOT has placed limits on the degree and types of changes allowed through an MTIP amendment process. Generally, the MTIP amendment process is governed under the following basic rules for project changes:

- Any and all changes must result in the project still being consistent with the original approved project in the RTP.
- The changes result in a project that still supports the goals and strategies of the RTP.
- The impact of the changes does not negatively result in higher emissions or negatively impact air conformity.
- The changes do not negatively impact the fiscal constraint finding for the RTP and/or MTIP.
- The changes will be made in a transparent and open process allowing necessary public review/and comment for major and significant project changes that are allowed through an MTIP amendment.
- The changes are necessary to ensure the MTIP and the draft environmental document match.

Objectives of the MTIP Amendment Process

Developing, implementing, and managing MTIP amendments must adhere to the above basic rules and meet seven key objectives. The objectives are:

- 1. Ensure that federal requirements are properly met for use of available federal funds, including the requirement that projects using federal funds, and all projects of regional significance are included in the TIP and that the projects are consistent with the financially constrained element of the RTP.
- 2. Ensure regional consideration of proposed amendments having an impact on the priority for use of limited available resources or having an effect on other parts of the transportation system, other modes of transportation or other jurisdictions.
- 3. Ensure that the responsibilities for project management and cost control remain with the agency sponsoring the project.
- 4. Authorize routine amendments to the MTIP to proceed expeditiously to avoid unnecessary delays and committee activity.
- 5. Provide for dealing with emergency situations.
- 6. Ensure projects are progressing to fully obligate annual funding in order to avoid a lapse of funds.
- 7. The changes required through the amendment do not violate any of the six core amendment rules stated on the previous page.

Frequently Used Terms in the MTIP Programming Table

ODOT Key	This is a unique identification number assigned to a program or a project
	by the ODOT to organize all transportation projects within the State
	Transportation Improvement Program (STIP).
MTIP ID	This is a unique identification number assigned to a program or project by
	the MPO (Metro) to organize all transportation projects within the
	Metropolitan Transportation Improvement Program (MTIP).
RTP ID	This is a unique identification number assigned to a program or project by
	the MPO (Metro) to organize all transportation projects within the long
	range Regional Transportation Plan.
Project Type	This is the primary mode for the project.
Lead Agency	The agency that is contractually responsible for managing and delivering
	the project.
Phase	The type of work being completed on the project with funds programmed
	for the fiscal year identified. Includes:
	Planning: activities associated with preparing for projects for
	implementation, from broad systems planning to project development
	activities.
	Preliminary engineering: work to create construction and
	environmental documents.
	Right of way: activities associated with investigating needs for use of land
	for the construction or operation of a project.
	Construction: activities associated with the physical construction of a
	project.
	Other: Activities for programs or projects not defined by one of the other
Year	phase activities defined above. The programming year is the federal fiscal year funds are expected to be
Ital	available for the project. The federal fiscal year begins October 1st of the
	year prior to the identified year (FFY 2021 is October 1, 2020 through
	September 30, 2021).
Fund Type	Description of the federal, state or local funds assigned to a project phase
Federal	Federal funding authority made available to a project to reimburse eligible
Amount	project related expenses.
Minimum	Funding required to be provided by the lead agency to qualify for the
Local Match	federal funding authority programmed to the project.
Other	Additional funding from non-federal sources identified as available to the
Amount	project.
Total Amount	The amount of funding programmed as available to the project within the
	timeframe of the 2021-2024 Metropolitan Transportation Improvement
	Program.
Estimated	This includes cost of the project spent prior to 2021 and costs that may be
Total Project	necessary to complete the project after 2024.
Cost	
YOE\$	All funds programmed in the EV21-24 MTID are represented in year of
тоба	All funds programmed in the FY21-24 MTIP are represented in year of expenditure (YOE) dollars.

List of Acronyms

AC Advance Construct (State Fund Type) **ADA** Americans with Disabilities Act **AQMA** Air Quality Maintenance Area **ARTS** All Roads Transportation Safety **ATMS** Advanced Traffic Management System CAAA Clean Air Act Amendments of 1990 (Federal) **CMAQ** Congestion Mitigation and Air Quality (Federal Program/Fund Type) **CONS** Construction (Project Phase) **DEIS** Draft Environmental Impact Statement **DEQ** Department of Environmental Quality (State) **DOA** Design Option Alternatives (Project Phase) **EPA** Environmental Protection Agency FAST Fixing America's Surface Transportation (Federal Authorization Bill) FDE Final Design and Engineering (Project Phase) **FEIS** Final Environmental Impact Statement **FFO** Full Federal Oversight FHWA Federal Highway Administration FTA Federal Transit Administration HCT High-Capacity Transit **HOV** High-Occupancy Vehicle HSIP Highway Safety Improvement Program (Federal Program/Fund Type) **IOF** Immediate Opportunity Fund (State Fund Type) **ISTEA** Intermodal Surface Transportation Efficiency Act of 1991 (Federal Authorization Bill) **ITS** Intelligent Transportation System JPACT Joint Policy Advisory Committee on Transportation JTA Jobs and Transportation Act (State Program and Fund Type) LCDC Land Conservation and Development Commission (State) LOS Level of Service LRT Light Rail Transit (MAX) MAP-21 Moving Ahead Towards Progress in the 21st Century (Federal Authorization Bill) MAX Metropolitan Area Express (TriMet's Light Rail System)

MIS Major Investment Study **MPO** Metropolitan Planning Organization (Metro) **MSTIP** Major Streets Improvement Program **MTIP** Metropolitan Transportation Improvement Program NAAQS National Ambient Air Quality Standards (Federal) **NEPA** National Environmental Protection Act (Federal) **NHFP** National Highway Freight Program (Federal Program/Fund Type) **NHPP** National Highway Performance Program (Federal Program/Fund Type) **NHS** National Highway System **OAR** Oregon Administrative Rules **ODOT** Oregon Department of Transportation (State) **ORS** Oregon Revised Statutes (State) **OTC** Oregon Transportation Commission (State) **PD** Project Development (Project Phase) **PE** Preliminary Engineering (Project Phase) **PERC** Public Engagement Review Committee **RFP** Regional Framework Plan (Metro) **ROW** Right-of-Way (Project Phase) **RTC** Regional Transportation Council (MPO for Southwest Washington) **RTO** Regional Travel Options (Metro Program) **RTP** Regional Transportation Plan (Metro) **RUGGO** Regional Urban Growth Goals and **Objectives** (Metro) SIP Oregon State (Air Quality) Implementation Plan **SMART** South Metro Area Regional Transit (Wilsonville) **SOV** Single-Occupancy Vehicle SPR State Planning and Research (Federal Program/Fund Type) **STBG** Surface Transportation Block Grant (Federal Program/Fund Type) **STIP** Statewide Transportation Improvement Program **STP** Surface Transportation Program (Federal Fund Type)

- TA Transportation Alternatives (Federal Program/Fund Type) TAZ Transportation Analysis Zones TCM Transportation Control Measures TDM Transportation Demand Management TMA Transportation Management Area (Federal) TMA Transportation Management Association (Local) TOD Transit-Oriented Development TPAC Transportation Policy Alternatives Committee (Regional) TPR Transportation Planning Rule (State)
- TRILOC TriMet Local Funds TriMet Tri-County Metropolitan Transportation District TSM Transportation System Management TSMO Transportation System Management and Operations (Metro Program) USDOT United States Department of Transportation VMT Vehicle Miles Traveled WSDOT Washington State Department of Transportation YOE Year of Expenditure (dollars)



LEAD /	AGENCY	Beave	erton				
PROJEC	CT NAME	OR21	0: SW Scholls Ferry Rd to SW H	all ITS			
Proje	ect IDs		Projec	t Description			Project Type
ODOT KEY	21121	Implem	nent Adaptive Signal Control Te	chnologies (ASC	CT) to adjust tra	iffic signal to	Transportation
MTIP ID	71018		onditions. ASCT continuously d	-	• ·	itably to all	System Management
RTP ID					Operations		
Ph	nase	Year	Fund Type	Federal	Minimum	Other	Total Amount
				Amount	Local Match	Amount	
Preliminary	engineering	2022	STP	\$134,595	\$15,405	\$0	\$150,000
Constructio	n	2023	STP	\$304,939	\$34,902	\$0	\$339,841
			FY 21-26 Totals	\$439,534	\$50,307	\$0	\$489,841
			Prior Years' Totals	\$310,466	\$35,534	\$0	\$346,000
		E	stimated Project Cost (YOE\$)	\$750,000	\$85,841	\$0	\$835,841

LEAD AGENCY		Beav	erton						
PROJECT NAME		Pedes	Pedestrian & Bike improvements (Beaverton)						
Proje	ect IDs		Projec	t Description			Project Type		
ODOT KEY	21625		lighting pedestrian signal modif		Roadway and				
MTIP ID	71179	advance	vance warning signs to improve safety for pedestrians and bicycle riders. bridge						
RTP ID	12095								
Pł	nase	Year	Fund Type	Federal Amount	Minimum Local Match	Other Amount	Total Amount		
Preliminary	engineering	2022	HSIP (92.22)	\$67,927	\$5,731	\$0	\$73,658		
Constructio	n	2023	HSIP (92.22)	\$623,868	\$52,632	\$0	\$676,500		
		<u>.</u>	FY 21-26 Totals	\$691,795	\$58,363	\$0	\$750,158		
		E	stimated Project Cost (YOE\$)	\$691,795	\$58,363	\$0	\$750,158		

LEAD	AGENCY	Beave	erton					
PROJEC	CT NAME	West	Systemic Signals and Illuminat	ion (Beaverton)			
Proje	ect IDs		Projec	t Description			Project Type	
ODOT KEY	20374	Improv	ements at various intersections	Roadway and				
MTIP ID	70956	lighting	signing and curb ramp upgrade	es to improve sa	afety.		bridge	
RTP ID								
Pł	nase	Year	Fund Type	Federal	Minimum	Other	Total Amount	
				Amount	Local Match	Amount		
Purchase rig	ght of way	2021	HSIP (92.22)	\$87,027	\$7,342	\$0	\$94,369	
Other		2021	HSIP (92.22)	\$225,939	\$19,061	\$0	\$245,000	
Constructio	n	2021	HSIP (92.22)	\$970,599	\$81,883	\$0	\$1,052,482	
			FY 21-26 Totals	\$1,283,565	\$108,286	\$0	\$1,391,851	
Prior Years' Totals \$626,865 \$52,88						\$0	\$679,750	
	Estimated Project Cost (YOE\$) \$1,910,430 \$161,171 \$0							



LEAD A	AGENCY	Clackan	nas County					
PROJEC	CT NAME	Clackam	Clackamas County Regional ATC Controller & Signal Optimization					
Proje	ect IDs		Projec	t Description			Project Type	
ODOT KEY	22367	Througho	out Clackamas County replace	e up to ninety-n	ine (99) older n	nodel	Transportation	
MTIP ID	71239		traffic signal controllers and				System	
	, 1235	Controller	rs (ATC) national and state sta	andards. Contro	oller software a	nd system	Management	
RTP ID		upgrades	with timing.				Operations	
Ph	lase	Year	Fund Type	Federal	Minimum	Other	Total Amount	
				Amount	Local Match	Amount		
Other		2022	STBG-URBAN	\$735,878	\$84,225	\$0	\$820,103	
			FY 21-26 Totals	\$735,878	\$84,225	\$0	\$820,103	
		Est	imated Project Cost (YOE\$)	\$735,878	\$84,225	\$0	\$820,103	

LEAD	AGENCY	LEAD AGENCY Clackamas County					
PROJEC	CT NAME	Clacka	amas County Regional Freight	ITS - Phase 2B			
Proje	ect IDs		Projec	t Description			Project Type
ODOT KEY	22129		ete Freight ITS Action Plan impr		•		Transportation
MTIP ID	71101		riorities signal UPS battery back tations travel time measurement	•		•	System Management
RTP ID		monitor	ring trailer				Operations
Pł	nase	Year	Fund Type	Federal	Minimum	Other	Total Amount
				Amount	Local Match	Amount	
Preliminary	engineering	2022	STBG-URBAN	\$200,000	\$22,891	\$0	\$222,891
Constructio	n	2024	STBG-URBAN	\$1,019,815	\$116,722	\$610,972	\$1,747,509
		<u> </u>	FY 21-26 Totals	\$1,219,815	\$139,613	\$610,972	\$1,970,400
		E	stimated Project Cost (YOE\$)	\$1,219,815	\$139,613	\$610,972	\$1,970,400

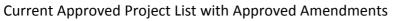
LEAD A	AGENCY	Clack	amas County						
PROJEC	T NAME	Clack	amas County Regional Freight	ITS Project					
Proje	ect IDs		Projec	t Description			Project Type		
ODOT KEY	18001	-	ves the reliability of the regiona	Roadway and					
MTIP ID	70478	delay ir	elay in known congested areas though a variety of ITS system enhancements. bridge						
RTP ID	10020								
Ph	ase	Year	Fund Type	Federal	Minimum	Other	Total Amount		
				Amount	Local Match	Amount			
Construction	n	2023	STP	\$1,424,508	\$163,041	\$0	\$1,587,549		
			FY 21-26 Totals	\$1,424,508	\$163,041	\$0	\$1,587,549		
			Prior Years' Totals	\$650,492	\$74,452	\$0	\$724,944		
		E	Estimated Project Cost (YOE\$)	\$2,075,000	\$237,493	\$0	\$2,312,493		



LEAD AGENCY		Clack	amas County						
PROJEC	CT NAME	Court	Courtney Ave Complete Street: River Rd - OR99E						
Proje	ect IDs		Projec	t Description			Project Type		
ODOT KEY	22131	On Cou	urtney Ave from River Rd to OR	alks bike	Active				
MTIP ID	71097		corm water management rain g ements.	ardens ADA imp	provements and	l crosswalk	Transportation		
RTP ID	11525								
Pł	nase	Year	Fund Type	Federal	Minimum	Other	Total Amount		
				Amount	Local Match	Amount			
Preliminary	engineering	2022	CMAQ - URBAN	\$921,814	\$105,506	\$0	\$1,027,320		
Purchase rig	ght of way	2024	CMAQ - URBAN	\$608,818	\$69,682	\$0	\$678,500		
Other		2024	CMAQ - URBAN	\$89,730	\$10,270	\$0	\$100,000		
Constructio	n	2026	CMAQ - URBAN	\$3,459,630	\$395,970	\$0	\$3,855,600		
			FY 21-26 Totals	\$5,079,992	\$581,428	\$0	\$5,661,420		
		E	Estimated Project Cost (YOE\$)	\$5,079,992	\$581,428	\$0	\$5,661,420		

LEAD	AGENCY	Clack	amas County						
PROJEC	CT NAME	Jennir	Jennings Ave: OR 99E to Oatfield Rd						
Proje	ect IDs		Projec	t Description			Project Type		
ODOT KEY	19276		uct sidewalk on the north side of				Pedestrian		
MTIP ID	70674		d to provide safe bicycle and pe arby schools businesses and tra			ocal residents			
RTP ID	11503		-						
Pł	nase	Year	Fund Type	Federal	Minimum	Other	Total Amount		
				Amount	Local Match	Amount			
Purchase rig	ght of way	2021	STP	\$897,322	\$102,703	\$0	\$1,000,025		
Constructio	n	2022	STP	\$1,749,994	\$200,295	\$1,237,694	\$3,187,983		
			FY 21-26 Totals	\$2,647,316	\$302,998	\$1,237,694	\$4,188,008		
Prior Years' Totals				\$977,967	\$111,933	\$0	\$1,089,900		
	Estimated Project Cost (YOE\$) \$3,625,283 \$414,931 \$1,237,694								

LEAD	AGENCY	Clack	amas County						
PROJE	CT NAME	S Red	S Redland Rd: OR213 - Springwater Rd (Clackamas County)						
Proj	ect IDs		Projec	t Description			Project Type		
ODOT KEY	21621	Install	high friction surface treatment	(HFST) signs and	d edgeline/fog l	ine markings	Roadway and		
MTIP ID	71175	on curv	es to improve driver control in	bridge					
RTP ID	12095								
Pl	nase	Year	Fund Type	Federal	Minimum	Other	Total Amount		
				Amount	Local Match	Amount			
Preliminary	engineering	2022	HSIP (92.22)	\$35,117	\$2,963	\$0	\$38,080		
Constructio	n	2023	HSIP (92.22)	\$273,228	\$23,050	\$0	\$296,278		
			FY 21-26 Totals	\$308,345	\$26,013	\$0	\$334,358		
		\$0	\$334,358						





LEAD	AGENCY	Clack	amas County							
PROJE	CT NAME	SE Joł	SE Johnson Creek Blvd: 79th PI - 82nd Ave (Clackamas County)							
Proj	ect IDs		Project Type							
ODOT KEY	21636		a signal at 79th Ave. Allow only	t 80th Ave	Roadway and					
MTIP ID	71190	and the	Fred Meyer driveway to increa	bridge						
RTP ID	11763	_								
Pł	nase	Year	Fund Type	Federal	Minimum	Other	Total Amount			
				Amount	Local Match	Amount				
Preliminary	engineering	2021	HSIP (92.22)	\$511,821	\$43,179	\$0	\$555,000			
Purchase rig	ght of way	2022	HSIP (92.22)	\$582,192	\$49,116	\$0	\$631,308			
Constructio	n	2024	HSIP (92.22)	\$396,423	\$33,444	\$879,205	\$1,309,072			
			FY 21-26 Totals	\$1,490,436	\$125,739	\$879,205	\$2,495,380			
		E	stimated Project Cost (YOE\$)	\$1,490,436	\$125,739	\$879,205	\$2,495,380			

LEAD AGENCY		Clack	amas County					
PROJEC		Syste	Systemic Signals and Illumination (Clackamas)					
Proje	ect IDs		Projec	t Description			Project Type	
ODOT KEY	20336	-	projects at various locations. W		Roadway and			
MTIP ID	70951	-	ike and pedestrian improvements; striping; medians; utility relo				bridge	
RTP ID	12095			·	, .			
Ph	lase	Year	Fund Type	Federal Amount	Minimum Local Match	Other Amount	Total Amount	
Construction	n	2021	ACP0 (92.22%)	\$687,961	\$58,039	\$154,900	\$900,900	
			FY 21-26 Totals	\$687,961	\$58,039	\$154,900	\$900,900	
			Prior Years' Totals	\$325,444	\$13,888	\$13,568	\$352,900	
		E	stimated Project Cost (YOE\$)	\$1,013,405	\$71,927	\$168,468	\$1,253,800	

LEAD A	AGENCY	Clack	amas County						
PROJEC	PROJECT NAME		Trolley Tr Bridge: Portland Ave-Elack River Greenway Tr						
Proje	ect IDs		Projec	t Description			Project Type		
ODOT KEY	22139	Comple	ete project development NEPA	environmental	engineering pla	ans	Active		
MTIP ID	71089		ations and cost estimates to co nas River	nstruct a new T	rolley Trail Bric	ge across the	Transportation		
RTP ID	10151								
Ph	lase	Year	Fund Type	Federal	Minimum	Other	Total Amount		
				Amount	Local Match	Amount			
Planning		2022	STBG-URBAN	\$1,228,800	\$140,642	\$0	\$1,369,442		
			FY 21-26 Totals	\$1,228,800	\$140,642	\$0	\$1,369,442		
		E	stimated Project Cost (YOE\$)	\$1,228,800	\$140,642	\$0	\$1,369,442		



LEAD /	AGENCY	Fores	t Grove						
PROJEC	CT NAME	Counc	Council Creek Tr: Douglas St-Hatfield Govt Ctr						
Proje	ect IDs		Projec	t Description			Project Type		
ODOT KEY	ODOT KEY 22130 Complete Project activities to const				mile Council Cre	eek Trail along	Active		
MTIP ID	71096		VR corridor from Douglas St in ment Center Max	Forest Grove ea	ast to Hillsboro	Hatfield	Transportation		
RTP ID	10806								
Ph	nase	Year	Fund Type	Federal	Minimum	Other	Total Amount		
				Amount	Local Match	Amount			
Planning		2022	STBG-URBAN	\$1,345,950	\$154,050	\$0	\$1,500,000		
FY 21-26 Totals				\$1,345,950	\$154,050	\$0	\$1,500,000		
		E	stimated Project Cost (YOE\$)	\$1,345,950	\$154,050	\$0	\$1,500,000		

LEAD	LEAD AGENCY		Gresham							
PROJEC		Lighting and Rectangular Rapid Flash Beacons (Gresham)								
Proje	Project IDs		Projec	t Description			Project Type			
ODOT KEY	21628		ghting and rectangular rapid fl	•	RFBs) with warr	ning signs to	Roadway and			
MTIP ID	71182	increase	e visibility and improve safety for	or pedestrians			bridge			
RTP ID		=								
Pł	nase	Year	Fund Type	Federal	Minimum	Other	Total Amount			
				Amount	Local Match	Amount				
Preliminary	engineering	2021	HSIP (92.22)	\$62,095	\$5,239	\$0	\$67,334			
Purchase rig	ght of way	2022	HSIP (92.22)	\$5,821	\$491	\$0	\$6,312			
Constructio	n	2023	HSIP (92.22)	\$511,070	\$43,116	\$0	\$554,186			
			FY 21-26 Totals	\$578,986	\$48,846	\$0	\$627,832			
		Es	stimated Project Cost (YOE\$)	\$578,986	\$48,846	\$0	\$627,832			

LEAD	AGENCY	Gresh	Gresham							
PROJEC		NE Cle	NE Cleveland Ave.: SE Stark St - NE Burnside							
Proje	ect IDs		Projec	t Description			Project Type			
ODOT KEY	20808	Comple	te phase two of the project by	improving subs	standard section	n of Cleveland	Roadway and			
MTIP ID	70878		ween Stark and Burnside. Proje <s and="" curbs="" gutters="" improve<="" td="" to=""><td>• •</td><td></td><td>oike lanes</td><td>bridge</td></s>	• •		oike lanes	bridge			
RTP ID	11096		. .		·					
Pł	nase	Year	Fund Type	Federal	Minimum	Other	Total Amount			
				Amount	Local Match	Amount				
Purchase rig	ght of way	2022	CMAQ - URBAN	\$376,569	\$43,100	\$0	\$419,669			
Constructio	n	2022	CMAQ - URBAN	\$2,313,096	\$264,744	\$687,528	\$3,265,368			
FY 21-26 Totals				\$2,689,665	\$307,844	\$687,528	\$3,685,037			
			Prior Years' Totals	\$451,491	\$51,675	\$0	\$503,166			
		E	stimated Project Cost (YOE\$)	\$3,141,156	\$359,519	\$687,528	\$4,188,203			



LEAD	AGENCY	Gresh	าลm							
PROJEC	CT NAME	NW D	NW Division Complete St Phase I: Wallula Ave - Birdsdale Ave							
Proje	ect IDs		Projec	t Description			Project Type			
ODOT KEY	16986	Phase 1	1 (of 2 phases) to extend NW D	ivision St betwe	en NW Wallula	Ave and NW	Active			
MTIP ID	70542		le Ave with active transportation ements sidewalks (gap fills) cur	•		A	Transportation			
RTP ID] .								
Pł	nase	Year	Fund Type	Federal	Minimum	Other	Total Amount			
				Amount	Local Match	Amount				
Purchase rig	ght of way	2022	CMAQ - URBAN	\$1,076,760	\$123,240	\$0	\$1,200,000			
Other		2022	CMAQ - URBAN	\$89,730	\$10,270	\$0	\$100,000			
Constructio	n	2024	CMAQ - URBAN	\$3,361,733	\$384,765	\$720,172	\$4,466,670			
		<u>.</u>	FY 21-26 Totals	\$4,528,223	\$518,275	\$720,172	\$5,766,670			
			Prior Years' Totals	\$1,053,017	\$120,522	\$120,551	\$1,294,090			
		E	stimated Project Cost (YOE\$)	\$5,581,240	\$638,797	\$840,723	\$7,060,760			

LEAD AGENCY		Gresh	Gresham						
PROJEC	CT NAME	SE 242	SE 242nd/Hogan: NE Burnside - E. Powell (Gresham)						
Proje	ect IDs		Projec	t Description			Project Type		
ODOT KEY	19120	Operat	ional improvements signal upg	rades bicycle ar	nd pedestrian ir	mprovements	Roadway and		
MTIP ID	70799						bridge		
RTP ID	12095								
Pł	nase	Year	Fund Type	Federal Amount	Minimum Local Match	Other Amount	Total Amount		
Constructio	n	2021	AC-STBGS	\$1,025,001	\$117,316	\$1,407,683	\$2,550,000		
F			FY 21-26 Totals	\$1,025,001	\$117,316	\$1,407,683	\$2,550,000		
			Prior Years' Totals	\$475,000	\$54,366	\$1,101,022	\$1,630,388		
		E	stimated Project Cost (YOE\$)	\$1,500,001	\$171,682	\$2,508,705	\$4,180,388		

LEAD /	AGENCY	Нарр	y Valley							
PROJEC	CT NAME	SE 12	SE 129th Avenue - Bike Lane and Sidewalk Project							
Proje	ect IDs		Projec	t Description			Project Type			
ODOT KEY	19280	The pro	oject will build a sidewalk and a	dd bike lanes a	long SE 129th A	Avenue.	Active			
MTIP ID	70683						Transportation			
RTP ID	10081									
Ph	nase	Year	Fund Type	Federal	Minimum	Other	Total Amount			
				Amount	Local Match	Amount				
Constructio	n	2021	OTHER	\$0	\$0	\$1,015,372	\$1,015,372			
Constructio	n	2021	TAP Metro	\$318,740	\$36,481	\$0	\$355,221			
Constructio	n	2021	STP	\$1,738,727	\$199,005	\$0	\$1,937,732			
FY 21-26 Totals				\$2,057,467	\$235,486	\$1,015,372	\$3,308,325			
			Prior Years' Totals	\$1,048,173	\$119,969	\$0	\$1,168,142			
		E	stimated Project Cost (YOE\$)	\$3,105,640	\$355,455	\$1,015,372	\$4,476,467			



AGENCY	Hillsb	Hillsboro						
T NAME	NE Hu	Iffman St Improvement Projec	t (Hillsboro)					
ect IDs		Projec	t Description			Project Type		
22314						Roadway and		
71237				e intersection s	shoulders	bridge		
10821			-					
ase	Year	Fund Type	Federal	Minimum	Other	Total Amount		
			Amount	Local Match	Amount			
า	2021	IOF (S600)	\$1,000,000	\$0	\$1,000,000	\$2,000,000		
FY 21-26 Totals				\$0	\$1,000,000	\$2,000,000		
	E	stimated Project Cost (YOE\$)	\$1,000,000	\$0	\$1,000,000	\$2,000,000		
	T NAME ct IDs 22314 71237 10821 ase	T NAMENE Huct IDsConstruction22314Construction71237Blvd we mountation10821YearaseYear108212021	T NAMENE Huffman St Improvement Projectct IDsProject22314Construct/extend new 2 through lane71237Blvd west to NE 30th Ave and include 610821mountable curbs and stormwater manaseYearFund Type102021IOF (S600)	T NAME NE Huffman St Improvement Project (Hillsboro) ct IDs Project Description 22314 Construct/extend new 2 through lane arterial on NE I 71237 Blvd west to NE 30th Ave and include 650' on 30th Ave mountable curbs and stormwater management 10821 Year Fund Type ase Year Fund Type 2021 IOF (S600) \$1,000,000 FY 21-26 Totals	T NAME NE Huffman St Improvement Project (Hillsboro) ct IDs Project Description 22314 Construct/extend new 2 through lane arterial on NE Huffman St from Blvd west to NE 30th Ave and include 650' on 30th Ave intersection smountable curbs and stormwater management 71237 Blvd west to NE 30th Ave and include 650' on 30th Ave intersection smountable curbs and stormwater management 10821 Year Fund Type Federal Amount Minimum Local Match ase Year IOF (S600) \$1,000,000 \$0 FY 21-26 Totals	T NAME NE Huffman St Improvement Project (Hillsboro) ct IDs Project Description 22314 Construct/extend new 2 through lane arterial on NE Huffman St from NE Starr Blvd west to NE 30th Ave and include 650' on 30th Ave intersection shoulders mountable curbs and stormwater management 10821 Year Fund Type Federal Amount Local Match Amount 2021 IOF (S600) FY 21-26 Totals \$1,000,000 \$0 \$1,000,000		

LEAD	LEAD AGENCY		0							
PROJEC		Corrio	Corridor and Systems Planning (2020)							
Proje	ect IDs		Projec	t Description			Project Type			
ODOT KEY	20888		ors and Systems Planning Progra	•	-		System/corridor			
MTIP ID	70871		rs. Emphasizes the integration of I system needs functions desire				planning			
RTP ID	11103	investm	ient strategies.							
Pł	nase	Year	Fund Type	Federal Amount	Minimum Local Match	Other Amount	Total Amount			
Planning		2022	STBG-URBAN	\$392,059	\$44,873	\$0	\$436,932			
FY 21-26 Totals				\$392,059	\$44,873	\$0	\$436,932			
		E	stimated Project Cost (YOE\$)	\$392,059	\$44,873	\$0	\$436,932			

LEAD AGENCY		Metr	0						
PROJEC	CT NAME	Corrie	Corridor and Systems Planning (2021)						
Proje	ect IDs		Projec	t Description			Project Type		
ODOT KEY	20889	Corrido	ors and Systems Planning Progra	am conducts pla	anning level wo	ork in	System/corridor		
MTIP ID	70871		rs. Emphasizes the integration on I system needs functions desire				planning		
RTP ID		-	nent strategies.						
Pł	nase	Year	Fund Type	Federal	Minimum	Other	Total Amount		
				Amount	Local Match	Amount			
Planning		2022	STBG-URBAN	\$571,070	\$65,362	\$0	\$636,432		
FY 21-26 Totals				\$571,070	\$65,362	\$0	\$636,432		
		E	Estimated Project Cost (YOE\$)	\$571,070	\$65,362	\$0	\$636,432		



LEAD AGENCY		Metr	Metro						
PROJEC	T NAME	Freigh	Freight and Economic Development Planning (FFY 2022)						
Proje	ect IDs		Projec	t Description			Project Type		
ODOT KEY	22145	-	al planning to support freight s	ystems planning	g and economic	development	Freight		
MTIP ID	71118	plannin	g activities.						
RTP ID									
Ph	lase	Year	Fund Type	Federal	Minimum	Other	Total Amount		
				Amount	Local Match	Amount			
Planning		2022	STBG-URBAN	\$74,263	\$8,500	\$0	\$82,763		
			FY 21-26 Totals	\$74,263	\$8,500	\$0	\$82,763		
		E	stimated Project Cost (YOE\$)	\$74,263	\$8,500	\$0	\$82,763		

LEAD	AGENCY	Metr	0						
PROJEC	CT NAME	Freigh	Freight and Economic Development Planning (FFY 2023)						
Proje	ect IDs		Projec	t Description			Project Type		
ODOT KEY	22146	-	al planning to support freight s	ystems planning	g and economic	c development	Freight		
MTIP ID	71119	plannin	g activities.						
RTP ID									
Pł	nase	Year	Fund Type	Federal Amount	Minimum Local Match	Other Amount	Total Amount		
Planning		2023	STBG-URBAN	\$76,491	\$8,755	\$0	\$85,246		
FY 21-26 Totals				\$76,491	\$8,755	\$0	\$85,246		
		E	stimated Project Cost (YOE\$)	\$76,491	\$8,755	\$0	\$85,246		

LEAD A	AGENCY	Metr	0							
PROJEC	CT NAME	Freig	Freight and Economic Development Planning (FFY 2024)							
Proje	ect IDs		Projec	t Description			Project Type			
ODOT KEY22147 Regional planning to support freight				ystems planning	g and economic	c development	Freight			
MTIP ID	71120	plannin	g activities.							
RTP ID		-								
Ph	lase	Year	Fund Type	Federal	Minimum	Other	Total Amount			
				Amount	Local Match	Amount				
Planning		2024	STBG-URBAN	\$78,786	\$9,017	\$0	\$87,803			
			FY 21-26 Totals	\$78,786	\$9,017	\$0	\$87,803			
		E	Estimated Project Cost (YOE\$)	\$78,786	\$9,017	\$0	\$87,803			



LEAD	LEAD AGENCY		Metro							
PROJE	CT NAME	Metro Transportation Options (FFY 18-20)								
Proj	Project IDs		Projec	t Description			Project Type			
ODOT KEY	21312	Supplem	ental funding from ODOT sup	letro RTO						
MTIP ID	71055	program	(from ODOT Keys 20582 2058	3 & 20584)						
RTP ID										
PI	nase	Year	Fund Type	Federal	Minimum	Other	Total Amount			
				Amount	Local Match	Amount				
Other		2021	AC-STBGS	\$147,676	\$16,902	\$0	\$164,578			
Other		2021	STBG - STATE	\$574,732	\$65,781	\$0	\$640,513			
FY 21-26 Totals				\$722,408	\$82,683	\$0	\$805,091			
		Est	imated Project Cost (YOE\$)	\$722,408	\$82,683	\$0	\$805,091			

LEAD AGENCY		Metr	Metro							
PROJEC		Metro	Metro UPWP Regional Travel Options (SFY 2022)							
Proje	ect IDs		Projec	t Description			Project Type			
ODOT KEY 20879 The Regional Travel Options (RTO) program implements					nts strategies to	o help	Regional travel			
MTIP ID	70873	diversif	ersify trip choices reduce pollution and improve mobility. option							
RTP ID	11054									
Ph	nase	Year	Fund Type	Federal	Minimum	Other	Total Amount			
				Amount	Local Match	Amount				
Other		2021	STBG-URBAN	\$3,656,869	\$418,545	\$0	\$4,075,414			
FY 21-26 Totals				\$3,656,869	\$418,545	\$0	\$4,075,414			
		E	stimated Project Cost (YOE\$)	\$3,656,869	\$418,545	\$0	\$4,075,414			

LEAD AGENCY		Metr	0							
PROJEC	CT NAME	Next	Next Corridor Planning (FFY 2022)							
Project IDs			Projec	t Description			Project Type			
ODOT KEY	22154		to contribute toward developm				System/corridor			
MTIP ID	71111	improv	ements and funding strategy fo	r the region's n	ext priority cori	ridor.	planning			
RTP ID										
Ph	nase	Year	Fund Type	Federal	Minimum	Other	Total Amount			
				Amount	Local Match	Amount				
Planning		2022	STBG-URBAN	\$588,202	\$67,322	\$0	\$655,524			
FY 21-26				\$588,202	\$67,322	\$0	\$655,524			
		E	Stimated Project Cost (YOE\$)	\$588,202	\$67,322	\$0	\$655,524			



LEAD A	AGENCY	Metr	0							
PROJEC	T NAME	Next	Next Corridor Planning (FFY 2023)							
Proje	ect IDs		Projec	t Description			Project Type			
ODOT KEY	22155		to contribute toward developm		•		System/corridor			
MTIP ID	71112	improve	ements and funding strategy fo	r the region's n	ext priority cor	ridor.	planning			
RTP ID										
Ph	ase	Year	Fund Type	Federal	Minimum	Other	Total Amount			
				Amount	Local Match	Amount				
Planning		2023	STBG-URBAN	\$605,848	\$69,342	\$0	\$675,190			
FY 21-26 Totals				\$605,848	\$69,342	\$0	\$675,190			
		E	stimated Project Cost (YOE\$)	\$605,848	\$69,342	\$0	\$675,190			

LEAD /	AGENCY	Metr	0							
PROJEC	CT NAME	Next Corridor Planning (FFY 2024)								
Project IDs			Project	t Description			Project Type			
ODOT KEY	22156		o contribute toward developm				System/corridor			
MTIP ID	71113	improve	ements and funding strategy for	r the region's n	ext priority corr	idor.	planning			
RTP ID										
Pł	lase	Year	Fund Type	Federal Amount	Minimum Local Match	Other Amount	Total Amount			
Planning		2024	STBG-URBAN	\$624,024	\$71,422	\$0	\$695,446			
FY 21-26 Totals				\$624,024	\$71,422	\$0	\$695,446			
		E	stimated Project Cost (YOE\$)	\$624,024	\$71,422	\$0	\$695,446			

LEAD	AGENCY	Metr	0							
PROJEC	CT NAME	Portla	Portland Metro Planning SFY22							
Proje	ect IDs		Projec	t Description			Project Type			
ODOT KEY	20597	Comple	etion of the MPO's SFY 2022 red	Other						
MTIP ID	70986	•) activities supporting the categ r/Area Planning and Regional A	•		ng Regional				
RTP ID	11103									
Pł	nase	Year	Fund Type	Federal	Minimum	Other	Total Amount			
				Amount	Local Match	Amount				
Planning		2021	STBG-URBAN	\$1,205,597	\$137,986	\$0	\$1,343,583			
Planning		2021	STBG - STATE	\$201,892	\$23,107	\$0	\$224,999			
Planning		2021	Metro PL (5303)	\$1,903,393	\$217,852	\$0	\$2,121,245			
Planning 2021 Metro Planning (Z450)				\$2,708,986	\$310,056	\$2,128,326	\$5,147,368			
			FY 21-26 Totals	\$6,019,868	\$689,001	\$2,128,326	\$8,837,195			
		E	stimated Project Cost (YOE\$)	\$6,019,868	\$689,001	\$2,128,326	\$8,837,195			



LEAD AGENCY		Metro	Metro							
PROJE	CT NAME	Portla	Portland Metro Planning SFY23							
Project IDs			Projec	t Description			Project Type			
ODOT KEY					022). Projects v	vill be	Other			
MTIP ID	71224	selected	and support the annual Metro	o Unified Planni	ng Work Progra	am (UPWP).				
RTP ID	11103									
Pł	nase	Year	Fund Type	Federal	Minimum	Other	Total Amount			
				Amount	Local Match	Amount				
Planning		2022	Metro PL (5303)	\$608,621	\$69,659	\$0	\$678,280			
Planning		2022	Metro Planning (Z450)	\$2,108,492	\$241,326	\$0	\$2,349,818			
FY 21-26 Totals				\$2,717,113	\$310,985	\$0	\$3,028,098			
		Es	timated Project Cost (YOE\$)	\$2,717,113	\$310,985	\$0	\$3,028,098			

LEAD AGENCY		Metro	Metro							
PROJEC	CT NAME	Portla	Portland Metro Planning SFY24							
Project IDs			Projec	t Description			Project Type			
ODOT KEY	21849		d Metro MPO planning funds f	Other						
MTIP ID	71225	selected	and support the annual Metro	o Unified Planni	ing Work Progra	am (UPWP)				
RTP ID	11103			-						
Pł	nase	Year	Fund Type	Federal Amount	Minimum Local Match	Other Amount	Total Amount			
Planning		2023	Metro PL (5303)	\$620,694	\$71,041	\$0	\$691,735			
Planning		2023	Metro Planning (Z450)	\$2,107,855	\$241,253	\$0	\$2,349,108			
FY 21-26 Totals				\$2,728,549	\$312,294	\$0	\$3,040,843			
		E	Estimated Project Cost (YOE\$) \$2,728,549 \$312,294 \$0				\$3,040,843			

LEAD AGENCY		Metro	0							
PROJE	CT NAME	Portla	Portland Metro Planning SFY25							
Proj	ect IDs		Projec	t Description			Project Type			
ODOT KEY	21860	Portlan	d Metro MPO planning funds f	or SFY 25 (FFY 2	2024). Projects v	will be				
MTIP ID	71226	selected	d and support the annual Metro	o Unified Planni	ng Work Progra	am (UPWP)				
RTP ID										
Pł	nase	Year	Fund Type	Federal	Minimum	Other	Total Amount			
				Amount	Local Match	Amount				
Planning		2024	Metro PL (5303)	\$632,761	\$72,422	\$0	\$705,183			
Planning		2024	Metro Planning (Z450)	\$2,107,223	\$241,181	\$0	\$2,348,404			
FY 21-26 Totals				\$2,739,984	\$313,603	\$0	\$3,053,587			
		E	stimated Project Cost (YOE\$)	\$2,739,984	\$313,603	\$0	\$3,053,587			



LEAD A	AGENCY	Metr	0						
PROJEC	T NAME	Regio	Regional Freight Studies						
Proje	ect IDs		Projec	t Description			Project Type		
ODOT KEY	20897	Region	al freight and economic develo	pment planning	g projects and s	tudies.	Roadway and		
MTIP ID	70889						bridge		
RTP ID	11103								
Ph	lase	Year	Fund Type	Federal	Minimum	Other	Total Amount		
				Amount	Local Match	Amount			
Planning		2021	STBG-URBAN	\$200,000	\$22,891	\$0	\$222,891		
FY 21-26 Totals				\$200,000	\$22,891	\$0	\$222,891		
		E	Estimated Project Cost (YOE\$)	\$200,000	\$22,891	\$0	\$222,891		

LEAD /	AGENCY	Metr	0							
PROJEC	CT NAME	Regio	Regional MPO Planning (2021)							
Project IDs			Projec	t Description			Project Type			
ODOT KEY					ganization man	dates	Other			
MTIP ID	70872	establis	ablished through the federal regulations.							
RTP ID	11103									
Ph	lase	Year	Fund Type	Federal Amount	Minimum Local Match	Other Amount	Total Amount			
Planning		2025	STBG-URBAN	\$154,280	\$17,658	\$0	\$171,938			
FY 21-26 Totals			\$154,280	\$17,658	\$0	\$171,938				
		E	stimated Project Cost (YOE\$)	\$154,280	\$17,658	\$0	\$171,938			

LEAD AGENCY		Metr	0							
PROJEC	CT NAME	Regio	Regional MPO Planning (FFY 2022)							
Proje	ect IDs		Projec	t Description			Project Type			
ODOT KEY 22151 Funding to support transportation p				nning activities	and maintain o	compliance	Regional Program			
MTIP ID	71131	with fe	deral planning regulations.							
RTP ID										
Pł	nase	Year	Fund Type	Federal	Minimum	Other	Total Amount			
				Amount	Local Match	Amount				
Planning		2022	STBG-URBAN	\$1,400,673	\$160,313	\$0	\$1,560,986			
FY 21-26 Totals				\$1,400,673	\$160,313	\$0	\$1,560,986			
		E	Estimated Project Cost (YOE\$)	\$1,400,673	\$160,313	\$0	\$1,560,986			



LEAD AGENCY		Metr	Metro							
PROJECT NAME		Regio	Regional MPO Planning (FFY 2023)							
Proje	ect IDs		Projec	t Description			Project Type			
ODOT KEY	22152		g to support transportation pla	nning activities	and maintain c	ompliance	Regional Program			
MTIP ID	71132	with feo	deral planning regulations.							
RTP ID										
Ph	nase	Year	Fund Type	Federal	Minimum	Other	Total Amount			
				Amount	Local Match	Amount				
Planning		2023	STBG-URBAN	\$1,442,694	\$165,123	\$0	\$1,607,817			
FY 21-26 Totals				\$1,442,694	\$165,123	\$0	\$1,607,817			
		E	stimated Project Cost (YOE\$)	\$1,442,694	\$165,123	\$0	\$1,607,817			

LEAD AGENCY		Metr	Metro							
PROJEC	CT NAME	Regio	nal MPO Planning (FFY 2024)							
Proje	ect IDs		Projec	t Description			Project Type			
ODOT KEY	22153		g to support transportation pla	nning activities	and maintain c	ompliance	Regional Program			
MTIP ID	71133	with fee	deral planning regulations.							
RTP ID										
Ph	lase	Year	Fund Type	Federal Amount	Minimum Local Match	Other Amount	Total Amount			
Planning		2024	STBG-URBAN	\$1,485,975	\$170,076	\$0	\$1,656,051			
FY 21-26 Totals				\$1,485,975	\$170,076	\$0	\$1,656,051			
		E	stimated Project Cost (YOE\$)	\$1,485,975	\$170,076	\$0	\$1,656,051			

LEAD	LEAD AGENCY		0							
PROJEC	CT NAME	Regio	Regional Travel Options (2021)							
Proje	ect IDs		Projec	t Description			Project Type			
			gional Travel Options (RTO) pro	• •	-	o help	Regional travel			
MTIP ID	70873	diversit	y trip choices reduce pollution	and improve me	obility.		options			
RTP ID	11054									
Ph	nase	Year	Fund Type	Federal	Minimum	Other	Total Amount			
				Amount	Local Match	Amount				
Other		2025	STBG-URBAN	\$1,617,987	\$185,186	\$0	\$1,803,173			
FY 21-26 Totals				\$1,617,987	\$185,186	\$0	\$1,803,173			
		E	Estimated Project Cost (YOE\$)	\$1,617,987	\$185,186	\$0	\$1,803,173			



LEAD AGENCY		Metr	Metro							
PROJEC	T NAME	Regio	Regional Travel Options (RTO) program (FFY 2022)							
Proje	ect IDs		Projec	t Description			Project Type			
ODOT KEY	22157		gional Travel Options (RTO) pro		-	o help	Regional Program			
MTIP ID	71106	diversif	y trip choices reduce pollution	and improve m	obility.					
RTP ID										
Ph	ase	Year	Fund Type	Federal	Minimum	Other	Total Amount			
				Amount	Local Match	Amount				
Other		2022	STBG-URBAN	\$2,756,697	\$315,516	\$0	\$3,072,213			
FY 21-26 Totals				\$2,756,697	\$315,516	\$0	\$3,072,213			
		E	Estimated Project Cost (YOE\$) \$2,756,697 \$315,516			\$0	\$3,072,213			

LEAD AGENCY		Metr	Metro							
PROJEC		Regio	Regional Travel Options (RTO) program (FFY 2023)							
Proje	ect IDs		Projec	t Description			Project Type			
ODOT KEY	22158		gional Travel Options (RTO) pro	• •	•	o help	Regional Program			
MTIP ID	71107	diversif	y trip choices reduce pollution	and improve m	obility.					
RTP ID										
Ph	nase	Year	Fund Type	Federal Amount	Minimum Local Match	Other Amount	Total Amount			
Other		2023	STBG-URBAN	\$2,839,398	\$324,982	\$0	\$3,164,380			
FY 21-26 Totals				\$2,839,398	\$324,982	\$0	\$3,164,380			
Estimated Project Cost (YOE				\$2,839,398	\$324,982	\$0	\$3,164,380			

LEAD /	AGENCY	Metr	Metro								
PROJEC	CT NAME	Regional Travel Options (RTO) program (FFY 2024)									
Proje	ect IDs		Projec	t Description			Project Type				
ODOT KEY 22159 The Regional Trav			gional Travel Options (RTO) pro	•	•	help	Regional Program				
MTIP ID	71108	diversif	y trip choices reduce pollution	and improve m	obility.						
RTP ID		_									
Ph	nase	Year	Fund Type	Federal	Minimum	Other	Total Amount				
				Amount	Local Match	Amount					
Other		2024	STBG-URBAN	\$2,924,580	\$334,731	\$0	\$3,259,311				
			FY 21-26 Totals	\$2,924,580	\$334,731	\$0	\$3,259,311				
		E	stimated Project Cost (YOE\$)	\$2,924,580	\$334,731	\$0	\$3,259,311				



LEAD AGENCY		Metro	Metro							
PROJEC	CT NAME	Safe F	Safe Routes to Schools program (FFY 2022)							
Proje	ect IDs		Projec	t Description			Project Type			
ODOT KEY	22160		tes through planning funding a				Regional Program			
MTIP ID	71109	safely a	ffordably and efficiently access	school by walk	ing biking and t	ransit.				
RTP ID										
Ph	nase	Year	Fund Type	Federal Amount	Minimum Local Match	Other Amount	Total Amount			
Other		2022	STBG-URBAN	\$530,450	\$60,712	\$0	\$591,162			
FY 21-26 Total				\$530,450	\$60,712	\$0	\$591,162			
		E	Estimated Project Cost (YOE\$) \$530,450 \$60,712			\$0	\$591,162			

LEAD A	AGENCY	Metr	0							
PROJEC		Safe F	Safe Routes to Schools program (FFY 2023)							
Project IDs			Projec	t Description			Project Type			
ODOT KEY	22161		tes through planning funding ar		Regional Program					
MTIP ID	71114	safely a	ely affordably and efficiently access school by walking biking and transit.							
RTP ID		_								
Ph	lase	Year	Fund Type	Federal Amount	Minimum Local Match	Other Amount	Total Amount			
Other		2023	STBG-URBAN	\$546,364	\$62,534	\$0	\$608,898			
			FY 21-26 Totals	\$546,364	\$62,534	\$0	\$608,898			
				6546.264	¢62.524	ćo	¢			
		E	stimated Project Cost (YOE\$)	\$546,364	\$62,534	\$0	\$608,898			

LEAD /	LEAD AGENCY		0							
PROJEC	CT NAME	Safe F	Safe Routes to Schools program (FFY 2024)							
Proje	ect IDs		Projec	t Description			Project Type			
ODOT KEY 22162 Promotes through planning funding							Regional Program			
MTIP ID	71110	safely a	ffordably and efficiently access	school by walk	ing biking and t	ransit.				
RTP ID		-								
Ph	nase	Year	Fund Type	Federal	Minimum	Other	Total Amount			
				Amount	Local Match	Amount				
Other		2024	STBG-URBAN	\$562,754	\$64,410	\$0	\$627,164			
FY 21-26 Tot				\$562,754	\$64,410	\$0	\$627,164			
		E	Estimated Project Cost (YOE\$)	\$562,754	\$64,410	\$0	\$627,164			



LEAD AGENCY		Metro	0						
PROJEC	T NAME	State	Statewide Travel Survey						
Proje	ect IDs		Projec	t Description			Project Type		
ODOT KEY	22172	Contrib	oution to statewide travel surve	ey to inform trav	vel forecasting	models.	Other		
MTIP ID	71105								
RTP ID									
Ph	ase	Year	Fund Type	Federal	Minimum	Other	Total Amount		
				Amount	Local Match	Amount			
Other		2022	STBG-URBAN	\$350,000	\$40,059	\$0	\$390,059		
FY 21-26 Tota			FY 21-26 Totals	\$350,000	\$40,059	\$0	\$390,059		
		E	stimated Project Cost (YOE\$)	\$350,000	\$40,059	\$0	\$390,059		

LEAD	LEAD AGENCY						Metro						
PROJEC		Transit	Transit Oriented Development (TOD) program (FFY 2022)										
Proje	ect IDs		Projec	t Description			Project Type						
ODOT KEY	22163	Partner v	with developers and local juri	elopment	Transit oriented								
MTIP ID	71102		sit stations to reduce auto tri transit investments.	ps and improve	the cost-effect	iveness of	development						
RTP ID		0											
Pł	nase	Year	Fund Type	Federal Amount	Minimum Local Match	Other Amount	Total Amount						
Other		2022	STBG-URBAN	\$3,495,507	\$400,076	\$0	\$3,895,583						
			FY 21-26 Totals	\$3,495,507	\$400,076	\$0	\$3,895,583						
		Est	timated Project Cost (YOE\$)	\$3,495,507	\$400,076	\$0	\$3,895,583						

LEAD	AGENCY	Metr	0							
PROJEC	CT NAME	Transit Oriented Development (TOD) program (FFY 2023)								
Proje	ect IDs		Projec	t Description			Project Type			
ODOT KEY	22164		r with developers and local juri		-	•	Transit oriented			
MTIP ID	71103		ansit stations to reduce auto tri Il transit investments.	ps and improve	the cost-effect	iveness of	development			
RTP ID										
Pł	nase	Year	Fund Type	Federal	Minimum	Other	Total Amount			
				Amount	Local Match	Amount				
Other		2023	STBG-URBAN	\$3,600,373	\$412,079	\$0	\$4,012,452			
			FY 21-26 Totals	\$3,600,373	\$412,079	\$0	\$4,012,452			
		E	stimated Project Cost (YOE\$)	\$3,600,373	\$412,079	\$0	\$4,012,452			



LEAD /	AGENCY	Metro	Metro						
PROJEC	CT NAME	Transi	Transit Oriented Development (TOD) program (FFY 2024)						
Proje	ect IDs		Projec	t Description			Project Type		
ODOT KEY	22165	Partner	with developers and local juri	sdictions to attr	act private dev	elopment	Transit oriented		
MTIP ID	71104		nsit stations to reduce auto tri I transit investments.	ps and improve	the cost-effect	iveness of	development		
RTP ID		Ū							
Ph	nase	Year	Fund Type	Federal	Minimum	Other	Total Amount		
				Amount	Local Match	Amount			
Other		2024	STBG-URBAN	\$3,708,384	\$424,441	\$0	\$4,132,825		
			FY 21-26 Totals	\$3,708,384	\$424,441	\$0	\$4,132,825		
		Es	stimated Project Cost (YOE\$)	\$3,708,384	\$424,441	\$0	\$4,132,825		
		Es	stimated Project Cost (YOE\$)	\$3,708,384	\$424,441	\$0	\$4,132,82		

LEAD	AGENCY	Metr	0							
PROJEC		Trans	Transit Oriented Development Program (2020)							
Proje	ect IDs		Projec	t Description			Project Type			
ODOT KEY	20882		und portion Metro receives to t	Transit oriented						
MTIP ID	70874		xchange. The TOD program wor tions to create vibrant downtov				development			
RTP ID	10855	helping	to change land use			·				
Pł	nase	Year	Fund Type	Federal Amount	Minimum Local Match	Other Amount	Total Amount			
Other		2021	LOCAL	\$0	\$0	\$3,286,135	\$3,286,135			
FY 21-26 Totals				\$0	\$0	\$3,286,135	\$3,286,135			
		E	stimated Project Cost (YOE\$)	\$0	\$0	\$3,286,135	\$3,286,135			

LEAD	AGENCY	Metr	Metro							
PROJEC	CT NAME	Trans	Transit Oriented Development Program (2021)							
Proje	ect IDs		Projec	t Description			Project Type			
ODOT KEY	20883		D program works directly with				Transit oriented			
MTIP ID	70874		downtowns main streets and st s near transit.	tation areas by	helping to chai	nge land use	development			
RTP ID	10855									
Pł	nase	Year	Fund Type	Federal	Minimum	Other	Total Amount			
				Amount	Local Match	Amount				
Other		2021	LOCAL	\$0	\$0	\$3,393,696	\$3,393,696			
			FY 21-26 Totals	\$0	\$0	\$3,393,696	\$3,393,696			
		E	Estimated Project Cost (YOE\$)	\$0	\$0	\$3,393,696	\$3,393,696			



LEAD	AGENCY	Metro	Metro							
PROJEC		Transp	ortation Demand Manageme	nt (Metro)						
Proje	ect IDs		Projec	t Description			Project Type			
ODOT KEY	21593	-	the Metro RTO program Port				Transportation			
	71067		residents on available bike/pe 2019-21 RFFA Award) Keys 20	•		atives and	System Management			
RTP ID					1		Operations			
Pł	nase	Year	Fund Type	Federal Amount	Minimum Local Match	Other Amount	Total Amount			
Other		2022	STBG-URBAN	\$126,400	\$14,467	\$0	\$140,867			
Other		2022	TA - URBAN	\$40,000	\$4,578	\$0	\$44,578			
			FY 21-26 Totals	\$166,400	\$19,045	\$0	\$185,445			
		Est	timated Project Cost (YOE\$)	\$166,400	\$19,045	\$0	\$185,445			

LEAD AGENCY		Metro	Metro							
PROJE		Transp	Transportation System Mgmt Operations/ITS (2019)							
Proj	ect IDs		Projec	t Description			Project Type			
ODOT KEY 20884 Provide strategic and collaborative program management						coordination	Transportation			
MTIP ID	70875	of activi	of activities for TransPort TSMO committee;							
	VITIP ID 70875									
RTP ID	11104						Operations			
Pl	nase	Year	Fund Type	Federal	Minimum	Other	Total Amount			
				Amount	Local Match	Amount				
Other		2022	STBG-URBAN	\$5,760	\$659	\$0	\$6,419			
FY 21-26 Totals				\$5,760	\$659	\$0	\$6,419			
		Es	stimated Project Cost (YOE\$)	\$5,760	\$659	\$0	\$6,419			

LEAD	AGENCY	Metr	0							
PROJEC	CT NAME	Trans	Transportation System Mgmt Operations/ITS (2020)							
Project IDs			Projec	t Description			Project Type			
ODOT KEY 20885 Provide strategic and collaborative progra					ment including	coordination	Transportation			
MTIP ID	70875	of activ	ities for TransPort TSMO comm	ittee;			System Management			
RTP ID	11104						Operations			
Pł	nase	Year	Fund Type	Federal	Minimum	Other	Total Amount			
				Amount	Local Match	Amount				
Other		2022	STBG-URBAN	\$1,744,598	\$199,677	\$0	\$1,944,275			
FY 21-26 Totals				\$1,744,598	\$199,677	\$0	\$1,944,275			
		E	Stimated Project Cost (YOE\$)	\$1,744,598	\$199,677	\$0	\$1,944,275			



LEAD /	LEAD AGENCY		0				Metro							
PROJEC	CT NAME	Trans	Transportation System Mgmt Operations/ITS (2021)											
Proje	ect IDs		Projec	t Description			Project Type							
ODOT KEY	20886	Provide	e strategic and collaborative pro	ogram manager	ment including	coordination	Transportation							
MTIP ID	70875	of activ	ities for TransPort TSMO comm	ittee;			System							
	/00/5						Management							
RTP ID	11104						Operations							
Ph	lase	Year	Fund Type	Federal	Minimum	Other	Total Amount							
				Amount	Local Match	Amount								
Other		2022	STBG-URBAN	\$1,801,828	\$206,227	\$0	\$2,008,055							
FY 21-26 Totals				\$1,801,828	\$206,227	\$0	\$2,008,055							
		E	Estimated Project Cost (YOE\$)	\$1,801,828	\$206,227	\$0	\$2,008,055							

LEAD	AGENCY	Metro	Metro							
PROJEC		TSMO	TSMO Administration (FFY 2022)							
Proje	ect IDs		Projec	t Description			Project Type			
ODOT KEY	22169	Admini	stration of the regional TSMO p	program; provid	ling program st	rategy and	Transportation			
MTIP ID	71124	directio commit	n administration of grant alloca tee.	ations and staff	ing of the Trans	port	System Management			
RTP ID							Operations			
Pł	nase	Year	Fund Type	Federal Amount	Minimum Local Match	Other Amount	Total Amount			
Other		2022	STBG-URBAN	\$188,707	\$21,598	\$0	\$210,305			
		<u></u>	FY 21-26 Totals	\$188,707	\$21,598	\$0	\$210,305			
		E	stimated Project Cost (YOE\$)	\$188,707	\$21,598	\$0	\$210,305			

LEAD /	AGENCY	Metr	0							
PROJEC	CT NAME	TSMC	TSMO Administration (FFY 2023)							
Proje	ect IDs		Projec	t Description			Project Type			
ODOT KEY	22170		istration of the regional TSMO	• •		•.	Transportation			
MTIP ID	71125	directic commit	on administration of grant alloca ttee.	ations and staff	ing of the Trans	port	System Management			
RTP ID							Operations			
Ph	nase	Year	Fund Type	Federal	Minimum	Other	Total Amount			
				Amount	Local Match	Amount				
Other		2023	STBG-URBAN	\$194,369	\$22,246	\$0	\$216,615			
			FY 21-26 Totals	\$194,369	\$22,246	\$0	\$216,615			
		E	Estimated Project Cost (YOE\$)	\$194,369	\$22,246	\$0	\$216,615			



LEAD /	AGENCY	Metro							
PROJEC	CT NAME	TSMO /	TSMO Administration (FFY 2024)						
Proje	ect IDs		Projec	t Description			Project Type		
ODOT KEY	22171	Administ	tration of the regional TSMO p	program; provid	ling program st	rategy and	Transportation		
MTIP ID	71126	direction	administration of grant allocation	ations and staff	ing of the Trans	port	System		
	/1120	committe	ee.				Management		
RTP ID							Operations		
Ph	lase	Year	Fund Type	Federal	Minimum	Other	Total Amount		
				Amount	Local Match	Amount			
Other		2024	STBG-URBAN	\$200,200	\$22,914	\$0	\$223,114		
FY 21-26 Totals				\$200,200	\$22,914	\$0	\$223,114		
		Est	timated Project Cost (YOE\$)	\$200,200	\$22,914	\$0	\$223,114		

LEAD	AGENCY	Metr	0							
PROJEC	CT NAME	TSMC	TSMO Program Sub-allocation Funds (FFY 2022)							
Proje	ect IDs		Projec	t Description			Project Type			
ODOT KEY	22166	Region	al Transportation System Mana	agement & Ope	rations (TSMO)	program.	Transportation			
MTIP ID	71115	_					System Management			
RTP ID							Operations			
Pł	nase	Year	Fund Type	Federal	Minimum	Other	Total Amount			
				Amount	Local Match	Amount				
Other		2022	STBG-URBAN	\$1,667,158	\$190,814	\$0	\$1,857,972			
FY 21-26 Totals				\$1,667,158	\$190,814	\$0	\$1,857,972			
		E	stimated Project Cost (YOE\$)	\$1,667,158	\$190,814	\$0	\$1,857,972			

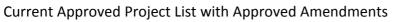
LEAD AGENCY		Metr	0	Metro							
PROJEC	CT NAME	TSMO Program Sub-allocation Funds (FFY 2023)									
Proje	ect IDs		Projec	t Description			Project Type				
ODOT KEY	22167	Region	al Transportation System Mana	gement & Ope	rations (TSMO)	program.	Transportation				
MTIP ID	71116	-					System				
	/1110						Management				
RTP ID							Operations				
Pł	nase	Year	Fund Type	Federal	Minimum	Other	Total Amount				
				Amount	Local Match	Amount					
Other		2023	STBG-URBAN	\$1,717,173	\$196,538	\$0	\$1,913,711				
			FY 21-26 Totals	\$1,717,173	\$196,538	\$0	\$1,913,711				
		E	stimated Project Cost (YOE\$)	\$1,717,173	\$196,538	\$0	\$1,913,711				



LEAD AGENCY		Metr	0	Metro						
PROJEC	CT NAME	TSMC	TSMO Program Sub-allocation Funds (FFY 2024)							
Proje	ect IDs		Projec	t Description			Project Type			
ODOT KEY	22168	Region	al Transportation System Mana	gement & Ope	rations progran	า.	Transportation			
MTIP ID	71117	-					System			
	/111/						Management			
RTP ID							Operations			
Ph	lase	Year	Fund Type	Federal	Minimum	Other	Total Amount			
				Amount	Local Match	Amount				
Other		2024	STBG-URBAN	\$1,768,688	\$202,434	\$0	\$1,971,122			
			FY 21-26 Totals	\$1,768,688	\$202,434	\$0	\$1,971,122			
		E	Estimated Project Cost (YOE\$)	\$1,768,688	\$202,434	\$0	\$1,971,122			

LEAD	AGENCY	Metro	0							
PROJECT NAME		Willar	Willamette Greenway Trail: Columbia Blvd Bridge							
Proj	ect IDs		Projec	t Description			Project Type			
ODOT KEY 18832 Construct a bicycle and pedestrian bridge over Co							Trail			
MTIP ID	70774		on of the Willamette Greenway termini in Chimney Park to the							
RTP ID		south C	olumbia Slough.		_					
Pł	nase	Year	Fund Type	Federal	Minimum	Other	Total Amount			
				Amount	Local Match	Amount				
Purchase rig	ght of way	2023	OTHER	\$0	\$0	\$20,000	\$20,000			
Constructio	'n	2024	State STP (M240)	\$1,131,861	\$129,547	\$830,973	\$2,092,381			
FY 21-26 Totals				\$1,131,861	\$129,547	\$850,973	\$2,112,381			
Prior Years' Totals				\$448,650	\$51,350	\$0	\$500,000			
		E	stimated Project Cost (YOE\$)	\$1,580,511	\$180,897	\$850,973	\$2,612,381			

LEAD	AGENCY	Milw	aukie				
PROJEC	CT NAME	Wash	ington/Monroe: SE Oak St - SE	Linwood Ave			
Proje	ect IDs		Projec	t Description			Project Type
ODOT KEY	22141	Constr	uct bicycle and pedestrian impr	ovements (segr	ments D and E)	on	Active
MTIP ID	71087		gton and Monroe from SE Oak nd then to Home Ave and on Ho			-	Transportation
RTP ID	10099	east to	Linwood Ave				
Pł	nase	Year	Fund Type	Federal	Minimum	Other	Total Amount
				Amount	Local Match	Amount	
Preliminary	engineering	2022	STBG-URBAN	\$712,387	\$81,536	\$861,233	\$1,655,156
Purchase rig	ght of way	2023	LOCAL	\$0	\$0	\$100,344	\$100,344
Other		2023	LOCAL	\$0	\$0	\$100,000	\$100,000
Constructio	n	2025	STBG-URBAN	\$3,148,401	\$360,349	\$0	\$3,508,750
			FY 21-26 Totals	\$3,860,788	\$441,885	\$1,061,577	\$5,364,250
		E	Stimated Project Cost (YOE\$)	\$3,860,788	\$441,885	\$1,061,577	\$5,364,250

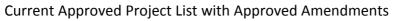




LEAD AGENCY		Multr	Multnomah County							
PROJEC	CT NAME	Hawthorne Bridge Ramps								
Proje	ect IDs		Projec	t Description			Project Type			
ODOT KEY	21882		e the bridge driving surface and	d repair the join	ts on the east a	nd west	Roadway and			
MTIP ID	71201	approad	ches to repair vehicle damage				bridge			
RTP ID	12092									
Pł	nase	Year	Fund Type	Federal Amount	Minimum Local Match	Other Amount	Total Amount			
Preliminary	engineering	2021	STBG - STATE	\$1,454,036	\$166,421	\$0	\$1,620,457			
Constructio	n	2022	STBG - STATE	\$7,118,759	\$814,774	\$0	\$7,933,533			
FY 21-26 Totals				\$8,572,795	\$981,195	\$0	\$9,553,990			
		E	stimated Project Cost (YOE\$)	\$8,572,795	\$981,195	\$0	\$9,553,990			

LEAD	LEAD AGENCY		Multnomah County							
PROJEC	PROJECT NAME		Morrison St.: Morrison (Willamette River) Bridge (Portland)							
Proje	ect IDs		Projec	t Description			Project Type			
ODOT KEY							Roadway and			
MTIP ID	71202	River to	avoid posting bridge for less the	ien legal loads.			bridge			
RTP ID	12092									
Pł	nase	Year	Fund Type	Federal Amount	Minimum Local Match	Other Amount	Total Amount			
Preliminary	engineering	2022	STBG - STATE	\$1,604,929	\$183,691	\$0	\$1,788,620			
Constructio	n	2024	STBG - STATE	\$6,477,527	\$741,382	\$0	\$7,218,909			
FY 21-26 Totals				\$8,082,456	\$925,073	\$0	\$9,007,529			
Estimated			stimated Project Cost (YOE\$)	\$8,082,456	\$925,073	\$0	\$9,007,529			

LEAD AGENCY		Mult	Multnomah County							
PROJEC	CT NAME	Sandy	Sandy Blvd: Gresham to 230th Ave							
Proje	ect IDs		Projec	t Description			Project Type			
ODOT KEY	22137		ete project development activit	-	• •	•	Active			
MTIP ID	71093		ruct Sandy Blvd to minor arteri e improvements to close an ea				Transportation			
RTP ID	10399		ortation network	01	0					
Ph	nase	Year	Fund Type	Federal	Minimum	Other	Total Amount			
				Amount	Local Match	Amount				
Planning		2023	STBG-URBAN	\$1,275,985	\$146,042	\$0	\$1,422,027			
FY 21-26 Totals				\$1,275,985	\$146,042	\$0	\$1,422,027			
		E	stimated Project Cost (YOE\$)	\$1,275,985	\$146,042	\$0	\$1,422,027			





LEAD AGENCY		Multn	Multnomah County							
PROJEC	CT NAME	SW 257th Dr at Sturges Dr/Cherry Park Rd (Multnomah County)								
Proje	ect IDs		Projec	t Description			Project Type			
ODOT KEY	21623	-	reen painted bike boxes at the		-		Roadway and			
MTIP ID	71177		ark Road to the intersection of for vulnerable road users.	1 SW 257th Driv	e to increase sa	nety and	bridge			
RTP ID	11684									
Ph	nase	Year	Fund Type	Federal	Minimum	Other	Total Amount			
				Amount	Local Match	Amount				
Preliminary	engineering	2022	HSIP (92.22)	\$3,763	\$317	\$0	\$4,080			
Constructio	n	2022	HSIP (92.22)	\$40,382	\$3,407	\$0	\$43,789			
			FY 21-26 Totals	\$44,145	\$3,724	\$0	\$47,869			
		Es	timated Project Cost (YOE\$)	\$44,145	\$3,724	\$0	\$47,869			

LEAD AGENCY		OD01	Г							
PROJEC		Centra	Central Systemic Signals and Illumination (ODOT)							
Proje	ect IDs		Projec	t Description			Project Type			
ODOT KEY	20335		ation; intersection work; bike a		•		Roadway and			
MTIP ID	70950		es; signal work; signs; warnings afety improvements at various			ation; and	bridge			
RTP ID	12095									
Pł	nase	Year	Fund Type	Federal	Minimum	Other	Total Amount			
				Amount	Local Match	Amount				
Purchase rig	ght of way	2021	AC-HSIP (92.22%)	\$88,716	\$7,484	\$0	\$96,200			
Other		2021	STATE-GEN	\$0	\$0	\$1,320	\$1,320			
Constructio	n	2021	HSIP (92.22)	\$2,606,590	\$219,901	\$0	\$2,826,491			
			FY 21-26 Totals	\$2,695,306	\$227,385	\$1,320	\$2,924,011			
			Prior Years' Totals	\$1,333,768	\$112,521	\$0	\$1,446,289			
		E	stimated Project Cost (YOE\$)	\$4,029,074	\$339,906	\$1,320	\$4,370,300			

LEAD	AGENCY	ODOT							
PROJEC	CT NAME	City o	City of Gresham Safety Project						
Proje	Project IDs		Projec	t Description			Project Type		
ODOT KEY	20303		ction improvements; upgrade t		-		Roadway and		
MTIP ID	70943	median: improve	s; traffic separators; striping; si ements.	gning; warnings	s; and other saf	ety	bridge		
RTP ID	12095								
Pł	nase	Year	Fund Type	Federal	Minimum	Other	Total Amount		
				Amount	Local Match	Amount			
Purchase rig	ght of way	2021	AC-HSIP (92.22%)	\$99,598	\$8,402	\$0	\$108,000		
Constructio	n	2021	HSIP (92.22)	\$997,083	\$84,117	\$0	\$1,081,200		
Constructio	Construction 20		ACP0 (92.22%)	\$9,222	\$778	\$0	\$10,000		
FY 21-26 Totals			\$1,105,903	\$93,297	\$0	\$1,199,200			
			Prior Years' Totals	\$365,929	\$30,871	\$0	\$396,800		
Estimated Project Cost (YO				\$1,471,832	\$124,168	\$0	\$1,596,000		



LEAD	AGENCY	ODO.	Г							
PROJEC	CT NAME	Colun	Columbia Bottomlands Mitigation/Conservation							
Proje	ect IDs		Projec	t Description			Project Type			
ODOT KEY	22075		p a long term mitigation/conse		Other					
MTIP ID	71150		hed that generates credits for a [•] of Endangered Species Act (ES	•		y the greatest				
RTP ID										
Pł	nase	Year	Fund Type	Federal	Minimum	Other	Total Amount			
				Amount	Local Match	Amount				
Purchase rig	ght of way	2021	STATE-GEN	\$0	\$0	\$1,000,000	\$1,000,000			
Constructio	n	2022	STATE-GEN	\$0	\$0	\$1,550,000	\$1,550,000			
FY 21-26 Totals				\$0	\$0	\$2,550,000	\$2,550,000			
			Prior Years' Totals	\$0	\$0	\$400,000	\$400,000			
		E	stimated Project Cost (YOE\$)	\$0	\$0	\$2,950,000	\$2,950,000			

LEAD	AGENCY	OD01	Г						
PROJEC		Corne	Cornelius Pass Road Arterial Corridor Management						
Proje	ect IDs		Projec	t Description			Project Type		
ODOT KEY	21500	Implem	nent a variety of ITS treatments	to enhance saf	ety and mobili	ty in rural and	Transportation		
MTIP ID	71078		an Washington County and Mu o OR8 TV Highway) (ATCMTD cl		y (Cornelius Pa	ss Road from	System Management		
RTP ID	11104						Operations		
Pł	nase	Year	Fund Type	Federal Amount	Minimum Local Match	Other Amount	Total Amount		
Other		2021	Local (Wash Co)	\$0	\$0	\$800,700	\$800,700		
Constructio	n	2021	ATCMTD (100%)	\$1,160,000	\$0	\$295,200	\$1,455,200		
FY 21-26 Totals				\$1,160,000	\$0	\$1,095,900	\$2,255,900		
			Prior Years' Totals	\$440,000	\$0	\$104,100	\$544,100		
		E	stimated Project Cost (YOE\$)	\$1,600,000	\$0	\$1,200,000	\$2,800,000		

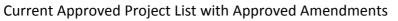
LEAD A	AGENCY	ODO.	Т						
PROJEC		East S	East Systemic Signals and Illumination (ODOT)						
Proje	ect IDs		Projec	t Description			Project Type		
ODOT KEY	20339	Project	s at locations in east jurisdictio	ns of Portland.	Work may inclu	ıde	Roadway and		
MTIP ID	70953		ation; intersection work; bike/p gs; striping; medians; utility relo	-	-	-	bridge		
RTP ID	12095	(ARTS		·	<i>,</i> .				
Ph	lase	Year	Fund Type	Federal	Minimum	Other	Total Amount		
				Amount	Local Match	Amount			
Construction	n	2021	AC-HSIP (92.22%)	\$2,388,567	\$201,508	\$0	\$2,590,075		
			FY 21-26 Totals	\$2,388,567	\$201,508	\$0	\$2,590,075		
			Prior Years' Totals	\$570,842	\$48,158	\$0	\$619,000		
		E	stimated Project Cost (YOE\$)	\$2,959,409	\$249,666	\$0	\$3,209,075		



LEAD /	AGENCY	ODOT					
PROJEC	CT NAME	I-205 E>	xit Ramps at SE Division St				
Proje	ect IDs		Projec	t Description			Project Type
ODOT KEY	20480		ments on northbound and so				Roadway and
MTIP ID	71006		/ork includes lane adjustment ion signing resurfacing and cu	•	0 /	0	bridge
RTP ID							
Ph	lase	Year	Fund Type	Federal	Minimum	Other	Total Amount
				Amount	Local Match	Amount	
Constructio	n	2021	ACP0 (100%)	\$364,459	\$0	\$1,541	\$366,000
Constructio	n	2021	HSIP (100%)	\$2,292,117	\$0	\$0	\$2,292,117
FY 21-26 Totals				\$2,656,576	\$0	\$1,541	\$2,658,117
Prior Years' Totals				\$1,056,142	\$0	\$13,705	\$1,069,847
Estimated Project Cost (YOE\$)				\$3,712,718	\$0	\$15,246	\$3,727,964

LEAD	AGENCY	ODOT	ODOT							
PROJEC		I-5 Brid	I-5 Bridges: Multnomah Blvd Capital Hwy Ramp Barbur Blvd							
Proje	ect IDs		Projec	t Description			Project Type			
ODOT KEY	20465		On Multnomah Blvd and Capital Highway ramp bridges place an overlay on the							
MTIP ID	70998	-	riving surface replace or repain rrent safety standards. On Bar	•••		-	bridge			
RTP ID	12092	parts.								
Pł	nase	Year	Fund Type	Federal Amount	Minimum Local Match	Other Amount	Total Amount			
Constructio	n	2021	AC-STBGS	\$787,715	\$90,158	\$0	\$877,873			
Constructio	n	2021	STBG - STATE	\$3,705,820	\$424,148	\$0	\$4,129,968			
FY 21-26 Totals			FY 21-26 Totals	\$4,493,535	\$514,306	\$0	\$5,007,841			
Prior Years' Totals			\$308,420	\$35,300	\$0	\$343,720				
Estimated Project Cost (YOE\$)				\$4,801,955	\$549,606	\$0	\$5,351,561			

LEAD	AGENCY	ODOT	Г							
PROJEC		I-5 Ov	I-5 Over 26th Avenue Bridge							
Proje	ect IDs		Projec	ct Description			Project Type			
ODOT KEY	20486		e the bridge to ensure connect	• •	•	• .	Roadway and			
MTIP ID	70977		vill evaluate the functions of th Il project value.	e project with t	he objective of	enhancing	bridge			
RTP ID										
Ph	nase	Year	Fund Type	Federal	Minimum	Other	Total Amount			
				Amount	Local Match	Amount				
Purchase rig	ght of way	2021	NHPP (92.22%)	\$230,550	\$19,450	\$0	\$250,000			
Constructio	n	2021	NHPP (92.22%)	\$26,793,259	\$2,260,373	\$0	\$29,053,632			
FY 21-26 Totals				\$27,023,809	\$2,279,823	\$0	\$29,303,632			
			Prior Years' Totals	\$4,654,684	\$392,685	\$0	\$5,047,369			
		E	stimated Project Cost (YOE\$)	\$31,678,493	\$2,672,508	\$0	\$34,351,001			





LEAD AGENCY		ODOT	ODOT							
PROJEC	CT NAME	I-5 Over NE Hassalo St and NE Holladay St (BR#08583)								
Proje	ect IDs		Projec	t Description			Project Type			
ODOT KEY	21219		over NE Hassalo St and NE Holls				Roadway and			
MTIP ID	71043	structur	al overlay (HB2017 Awarded P	roject \$500000	U Original Awar	a)	bridge			
RTP ID										
Ph	nase	Year	Fund Type	Federal	Minimum	Other	Total Amount			
				Amount	Local Match	Amount				
Preliminary	engineering	2021	NHPP (92.22%)	\$922,200	\$77,800	\$0	\$1,000,000			
Constructio	n	2024	AC-HB2017 (92.22%)	\$3,688,800	\$311,200	\$0	\$4,000,000			
FY 21-26 Totals			\$4,611,000	\$389,000	\$0	\$5,000,000				
Estimated Project Cost (YOE\$)				\$4,611,000	\$389,000	\$0	\$5,000,000			

LEAD /	AGENCY	ODO.	Т							
PROJEC	CT NAME	I-5: E	I-5: E Burnside St - Marquam Bridge							
Proje	Project IDs		Project	t Description			Project Type			
ODOT KEY 21799 Study to determine the construction metho					ture pavement	resurfacing	Roadway and			
MTIP ID	71199	project	to eliminate ruts and prevent for	uture failures.			bridge			
RTP ID	12094									
Ph	nase	Year	Fund Type	Federal Amount	Minimum Local Match	Other Amount	Total Amount			
Planning		2021	NHPP (92.22%)	\$645,540	\$54,460	\$0	\$700,000			
FY 21-26 Totals				\$645,540	\$54,460	\$0	\$700,000			
		E	Estimated Project Cost (YOE\$) \$645,540 \$54,4			\$0	\$700,000			

LEAD	AGENCY	OD01	Г							
PROJEC		I-5: I-2	I-5: I-205 Interchange - Boone (Willamette River) Bridge							
Proje	ect IDs		Projec	ct Description			Project Type			
ODOT KEY 20411 Remove and replace asphalt surface to repair pavement ruts and date NATIONE ZOOCO vehicles. This includes the driving surface of seven bridges. Upgardee					move and replace asphalt surface to repair pavement ruts and damage from					
MTIP ID	70968		to gain acceptable rail height :			rail on two	bridge			
RTP ID	12094			· · · · · · ·	/					
Pł	nase	Year	Fund Type	Federal	Minimum	Other	Total Amount			
				Amount	Local Match	Amount				
Constructio	n	2021	NHPP (92.22%)	\$7,626,850	\$643,428	\$0	\$8,270,278			
Constructio	n	2021	AC-NHPP (92.22%)	\$3,799,856	\$320,569	\$0	\$4,120,425			
FY 21-26 Totals				\$11,426,706	\$963,997	\$0	\$12,390,703			
Prior Years' Totals			\$899,677	\$75,900	\$0	\$975,577				
Estimated Project Cost (YOE\$)				\$12,326,383	\$1,039,897	\$0	\$13,366,280			



LEAD AGENCY		ODO.	Т							
PROJE	CT NAME	I-51: In	I-S: Interstate Bridge NB Electrical Components (Portland)							
Proj	ect IDs		Projec	t Description			Project Type			
ODOT KEY	22316		e the electrical components to	make the syster	m permanent ra	ather than a	Roadway and			
MTIP ID	71235	tempor	ary fix. (Bridge ID: 01377A)				bridge			
RTP ID	12092	-								
Pł	nase	Year	Fund Type	Federal	Minimum	Other	Total Amount			
				Amount	Local Match	Amount				
Preliminary	engineering	2021	HB2017	\$0	\$0	\$20,000	\$20,000			
Preliminary	engineering	2021	LOCAL	\$0	\$0	\$20,000	\$20,000			
Constructio	'n	2021	LOCAL	\$0	\$0	\$230,000	\$230,000			
Constructio	'n	2021	HB2017	\$0	\$0	\$230,000	\$230,000			
FY 21-26 Totals				\$0	\$0	\$500,000	\$500,000			
		E	Estimated Project Cost (YOE\$)	\$0	\$0	\$500,000	\$500,000			

LEAD	AGENCY	ODO.	ODOT							
PROJEC	CT NAME	I-B: Interstate Bridges Bearing Replacement (Portland)								
Proje	ect IDs		Projec	t Description			Project Type			
ODOT KEY	22317	-	e the bearings to allow the brid	ge to function a	as it was design	ed (Bridge ID:	Roadway and			
MTIP ID	71233	01377A	x & 07333)				bridge			
RTP ID	12092									
Pł	nase	Year	Fund Type	Federal Amount	Minimum Local Match	Other Amount	Total Amount			
Preliminary	engineering	2021	LOCAL	\$0	\$0	\$15,000	\$15,000			
Preliminary	engineering	2021	HB2017	\$0	\$0	\$15,000	\$15,000			
Constructio	n	2022	LOCAL	\$0	\$0	\$260,000	\$260,000			
Constructio	n	2022	HB2017	\$0	\$0	\$260,000	\$260,000			
FY 21-26 Totals				\$0	\$0	\$550,000	\$550,000			
		E	Estimated Project Cost (YOE\$)	\$0	\$0	\$550,000	\$550,000			



LEAD	AGENCY	ODO.	Т							
PROJEC	CT NAME	I-53: In	I-B: Interstate Bridges Control Equipment (Portland)							
Proje	ect IDs		Projec	t Description			Project Type			
ODOT KEY	22315		e the control system equipmen	er to ensure	Roadway and					
MTIP ID	71234	consiste	ent operation (Bridge ID: 01377	A & U/333)			bridge			
RTP ID	12092	-								
Pł	nase	Year	Fund Type	Federal	Minimum	Other	Total Amount			
				Amount	Local Match	Amount				
Preliminary	engineering	2021	HB2017	\$0	\$0	\$40,000	\$40,000			
Preliminary	engineering	2021	LOCAL	\$0	\$0	\$40,000	\$40,000			
Constructio	n	2022	LOCAL	\$0	\$0	\$460,000	\$460,000			
Constructio	n	2022	HB2017	\$0	\$0	\$460,000	\$460,000			
FY 21-26 Totals			\$0	\$0	\$1,000,000	\$1,000,000				
		E	Estimated Project Cost (YOE\$)	\$0	\$0	\$1,000,000	\$1,000,000			

LEAD	AGENCY	ODO	Т				
PROJEC		I-5: Ⅳ	<u> larquam Bridge - Capitol Highv</u>	vay (2)			
Proje	ect IDs		Projec	t Description			Project Type
ODOT KEY	21602		Variable Advisory Speed (VAS) a			rove safety by	Transportation
MTIP ID	71156	informi	ng drivers of expected downstr	eam conditions			System Management
RTP ID	11104						Operations
Pł	nase	Year	Fund Type	Federal	Minimum	Other	Total Amount
				Amount	Local Match	Amount	
Preliminary	engineering	2021	NHPP (92.22%)	\$845,192	\$71,303	\$0	\$916,495
Purchase rig	ght of way	2022	NHPP (92.22%)	\$18,544	\$1,564	\$0	\$20,108
Other		2023	NHPP (92.22%)	\$61,810	\$5,215	\$0	\$67,025
Constructio	n	2023	NHPP (92.22%)	\$6,361,843	\$536,707	\$0	\$6,898,550
FY 21-26 Totals			\$7,287,389	\$614,789	\$0	\$7,902,178	
		E	Estimated Project Cost (YOE\$)	\$7,287,389	\$614,789	\$0	\$7,902,178



LEAD	AGENCY	ODO.	Т							
PROJEC	CT NAME	I-84: I	I-84: Fairview - Marine Drive							
Proje	ect IDs		Projec	t Description			Project Type			
ODOT KEY	20298		e a section of I-84 between Fair		•	-	Roadway and			
MTIP ID	70939	damage 238th A	e and keep roadway safe. Instal Ave	l a full signal up	grade (includin	g ADA) at NE	bridge			
RTP ID	12095									
Pł	nase	Year	Fund Type	Federal	Minimum	Other	Total Amount			
				Amount	Local Match	Amount				
Purchase rig	ght of way	2021	STBG - STATE	\$2,366	\$271	\$0	\$2,637			
Constructio	n	2022	STBG - STATE	\$260,222	\$29,784	\$0	\$290,006			
Constructio	n	2022	NHPP (92.22%)	\$3,920,267	\$330,727	\$0	\$4,250,994			
FY 21-26 Totals				\$4,182,855	\$360,782	\$0	\$4,543,637			
Prior Years' Totals				\$850,204	\$71,726	\$0	\$921,930			
	Estimated Project Cost (YOE\$)				\$432,508	\$0	\$5,465,567			

LEAD AGENCY		ODOT									
PROJECT NAME		I-84: I-205 - NE 181st Avenue									
Project IDs			Project Type								
ODOT KEY	20410		On I-84 remove/replace asphalt surface to repair rutted pavement & seal the								
MTIP ID	70967	-	driving surface of four bridges (#07088A #07044A #07043A & #13514F) (HB2017 Project)								
RTP ID											
Phase		Year	Fund Type	Federal	Minimum	Other	Total Amount				
				Amount	Local Match	Amount					
Construction		2022	NHPP (92.22%)	\$7,657,518	\$646,015	\$0	\$8,303,533				
			FY 21-26 Totals	\$7,657,518	\$646,015	\$0	\$8,303,533				
			Prior Years' Totals	\$479,083	\$40,417	\$0	\$519,500				
		E	stimated Project Cost (YOE\$)	\$8,136,601	\$686,432	\$0	\$8,823,033				

LEAD AGENCY		ODOT								
PROJECT NAME		I-84: NE Martin Luther King Jr Blvd - I-205								
Project IDs			Project Type							
ODOT KEY	21800	Design	Design for a future pavement resurfacing project to repair ruts and surface wear. Roadway and							
MTIP ID	71200		bridge							
RTP ID										
Phase		Year	Fund Type	Federal	Minimum	Other	Total Amount			
				Amount	Local Match	Amount				
Preliminary engineering		2021	NHPP (92.22%)	\$922,200	\$77,800	\$0	\$1,000,000			
			FY 21-26 Totals	\$922,200	\$77,800	\$0	\$1,000,000			
		E	stimated Project Cost (YOE\$)	\$922,200	\$77,800	\$0	\$1,000,000			



LEAD	AGENCY	ODOT	Г				
PROJEC	CT NAME	NE Air	port Way Arterial Corridor Ma	anagement			
Proje	ect IDs		Projec	t Description			Project Type
ODOT KEY	21496		D child project to deploy ITS in		•		Transportation
MTIP ID	71076		Riverside Parkway including up nication etc.	date signal colle	ectors CCTV can	neras fiber	System Management
RTP ID	11104						Operations
Pł	nase	Year	Fund Type	Federal	Minimum	Other	Total Amount
				Amount	Local Match	Amount	
Other		2021	ATCMTD (100%)	\$50,000	\$0	\$0	\$50,000
Constructio	n	2021	ATCMTD (100%)	\$1,040,000	\$0	\$0	\$1,040,000
FY 21-26 Totals				\$1,090,000	\$0	\$0	\$1,090,000
			Prior Years' Totals	\$110,000	\$0	\$0	\$110,000
Estimated Project Cost (YOE\$)				\$1,200,000	\$0	\$0	\$1,200,000

LEAD	LEAD AGENCY		Т				
PROJEC	CT NAME	OR12	0: Columbia Slough Bridge				
Proje	ect IDs		Projec	t Description			Project Type
ODOT KEY	21709		to determine the alignment and			-	Roadway and
MTIP ID	71195		ment of the existing timber stru and can no longer support heav		osolete costly to	o continuously	bridge
RTP ID	12092		0 11				
Pł	nase	Year	Fund Type	Federal Amount	Minimum Local Match	Other Amount	Total Amount
Planning		2021	STBG - STATE	\$448,650	\$51,350	\$0	\$500,000
FY 21-26 Totals				\$448,650	\$51,350	\$0	\$500,000
		E	Estimated Project Cost (YOE\$)	\$448,650	\$51,350	\$0	\$500,000

LEAD A	AGENCY	ODO.	Г				
PROJEC	PROJECT NAME		1 (Hall Blvd): Scholls Ferry Rd -	Locust St			
Project IDs			Projec	t Description			Project Type
ODOT KEY	19267		verton on OR141 from Scholls F	Pedestrian			
MTIP ID	70806		ct and complete ADA curb and utton poles relocate signal junc	• •		•	
RTP ID	12095	-	e access.				
Ph	nase	Year	Fund Type	Federal	Minimum	Other	Total Amount
				Amount	Local Match	Amount	
Construction	n	2022	AC-STBGS	\$3,162,982	\$362,017	\$0	\$3,524,999
FY 21-26 Totals				\$3,162,982	\$362,017	\$0	\$3,524,999
			Prior Years' Totals \$2,126,338 \$243,369 \$0		\$2,369,707		
		E	Estimated Project Cost (YOE\$) \$5,289,320 \$605,386 \$0 \$5,894				\$5,894,706



LEAD	AGENCY	ODOT	-				
PROJEC							
Proje	ect IDs		Projec	t Description			Project Type
ODOT KEY	21495	-	ject will implement a variety o			-	Transportation
MTIP ID	71075	reliabilit (ATCMT	y along the congested industri D child)	al OR212/224 c	orridor in Clack	amas County	System Management
RTP ID	11104						Operations
Pł	nase	Year	Fund Type	Federal	Minimum	Other	Total Amount
				Amount	Local Match	Amount	
Other		2021	ATCMTD (100%)	\$75,000	\$0	\$0	\$75,000
Constructio	n	2021	ATCMTD (100%)	\$2,425,000	\$0	\$0	\$2,425,000
			FY 21-26 Totals	\$2,500,000	\$0	\$0	\$2,500,000
			Prior Years' Totals	\$300,000	\$0	\$0	\$300,000
		E	stimated Project Cost (YOE\$)	\$2,800,000	\$0	\$0	\$2,800,000

LEAD AGENCY		OD0	ODOT							
PROJEC		OR21	OR213 (82nd Ave): SE Foster Rd - SE Thompson Rd							
Proje	ect IDs		Projec	ct Description			Project Type			
ODOT KEY	21177		213 (82nd Ave) from SE Foster	•	• •		Roadway and			
MTIP ID	71035		e ADA ramps address drainage ssings (HB2017 \$9,200,000 ori	•	ace projection a	and enhance	bridge			
RTP ID	12092									
Pł	nase	Year	Fund Type	Federal	Minimum	Other	Total Amount			
				Amount	Local Match	Amount				
Constructio	n	2022	ACP0 - Advance CN	\$7,096,827	\$812,264	\$0	\$7,909,091			
Constructio	n	2022	STBG - STATE	\$1,731,123	\$198,135	\$0	\$1,929,258			
Constructio	n	2022	HSIP (92.22)	\$2,914,111	\$245,845	\$0	\$3,159,956			
			FY 21-26 Totals	\$11,742,061	\$1,256,244	\$0	\$12,998,305			
Prior Years' Totals				\$7,716,247	\$883,159	\$0	\$8,599,406			
		E	Estimated Project Cost (YOE\$) \$19,458,308 \$2,139,403 \$0 \$21,597,				\$21,597,711			

LEAD	AGENCY	ODO.	Т							
PROJEC	CT NAME	OR21	OR213 at NE Glisan St and NE Davis St							
Proje	ect IDs		Projec	t Description			Project Type			
ODOT KEY	21607		le the signal at the Glisan St int	Roadway and						
MTIP ID	71161	interse	ction to increase safety.				bridge			
RTP ID	11844									
Pł	nase	Year	Fund Type	Federal	Minimum	Other	Total Amount			
				Amount	Local Match	Amount				
Preliminary	engineering	2021	NHPP (Z001)	\$703,899	\$80,564	\$0	\$784,463			
Purchase rig	ght of way	2022	NHPP (Z001)	\$444,410	\$50,865	\$0	\$495,275			
Other		2023	NHPP (Z001)	\$130,919	\$14,984	\$0	\$145,903			
Constructio	n	2023	NHPP (Z001)	\$3,060,959	\$350,340	\$0	\$3,411,299			
FY 21-26 Totals			\$4,340,187	\$496,753	\$0	\$4,836,940				
		E	stimated Project Cost (YOE\$)	\$4,340,187	\$496,753	\$0	\$4,836,940			



LEAD	AGENCY	ODO.	ODOT							
PROJEC	CT NAME	OR213: I-205 - OR211								
Proje	ect IDs		Projec	t Description			Project Type			
ODOT KEY	21638		vements including signals reflect		Roadway and					
MTIP ID	71191	-	g signs flashing lights radar dete section of highway.	ection units and	stop bars to in	crease safety	bridge			
RTP ID	12095									
Pł	nase	Year	Fund Type	Federal	Minimum	Other	Total Amount			
				Amount	Local Match	Amount				
Preliminary	engineering	2021	SFLP	\$0	\$0	\$64,260	\$64,260			
Purchase rig	ght of way	2022	SFLP	\$0	\$0	\$48,255	\$48,255			
Other		2022	SFLP	\$0	\$0	\$15,090	\$15,090			
Constructio	n	2022	SFLP	\$0	\$0	\$409,142	\$409,142			
			FY 21-26 Totals	\$0	\$0	\$536,747	\$536,747			
		E	stimated Project Cost (YOE\$)	\$0	\$0	\$536,747	\$536,747			

LEAD	AGENCY	ODO.	Т							
PROJEC		OR21	OR217 Southbound: OR10 to OR99W							
Proje	ect IDs		Proje	ct Description			Project Type			
ODOT KEY	18841		217: OR10 to OR99W construc	-		-	Roadway and			
MTIP ID	70782	1.	ng a NB & SB 3rd through lane ng. (Combines Key 21179 2047	•			bridge			
RTP ID	11986	million	award)							
Pł	nase	Year	Fund Type	Federal	Minimum	Other	Total Amount			
				Amount	Local Match	Amount				
Constructio	n	2021	STBG - STATE	\$21,194,979	\$2,425,860	\$0	\$23,620,839			
Constructio	n	2021	BIKEWAYS	\$0	\$0	\$1,968,019	\$1,968,019			
Constructio	n	2021	AC-HB2017 (89.73%)	\$76,654,104	\$8,773,405	\$2,059,770	\$87,487,279			
FY 21-26 Totals \$97,849,083 \$11,199,265 \$4				\$4,027,789	\$113,076,137					
			Prior Years' Totals	\$19,781,195	\$2,019,823	\$3,846,158	\$25,647,176			
Estimated Project Cost (YOE\$) \$11				\$117,630,278	\$13,219,088	\$7,873,947	\$138,723,313			



LEAD AGENCY		ODO.	Т						
PROJEC	CT NAME	OR224 at SE Monroe St							
Proje	ect IDs		Project Description						
ODOT KEY	21606	-	nal upgrade to replace the sign			ction	Roadway and		
MTIP ID	71160	modific	ations to increase safety for pe	destrians and c	yclists.		bridge		
RTP ID	12095								
Pł	nase	Year	Fund Type	Federal	Minimum	Other	Total Amount		
				Amount	Local Match	Amount			
Preliminary	engineering	2021	NHPP (Z001)	\$298,728	\$34,191	\$0	\$332,919		
Preliminary	engineering	2021	AC-HSIP (92.22%)	\$553,161	\$46,667	\$0	\$599,828		
Purchase rig	ght of way	2022	AC-HSIP (92.22%)	\$13,081	\$1,104	\$0	\$14,185		
Other		2023	NHPP (Z001)	\$17,660	\$2,021	\$0	\$19,681		
Other		2023	AC-HSIP (92.22%)	\$19,976	\$1,685	\$0	\$21,661		
Constructio	n	2024	NHPP (Z001)	\$1,910,059	\$218,615	\$0	\$2,128,674		
Construction		2024	AC-HSIP (92.22%)	\$2,251,062	\$189,907	\$0	\$2,440,969		
FY 21-26 Totals				\$5,063,727	\$494,190	\$0	\$5,557,917		
		E	stimated Project Cost (YOE\$)	\$5,063,727	\$494,190	\$0	\$5,557,917		

LEAD	AGENCY	OD0	ODOT							
PROJE	CT NAME	OR22	OR224: SE 17th Ave - Rainbow Campground							
Proj	ect IDs		Projec	t Description			Project Type			
ODOT KEY	21612	-	vements including signs stop ba	-	-	orized back	Roadway and			
MTIP ID	71166	plates a	and lighting to increase safety o	n this section o	f nighway.		bridge			
RTP ID	12095			-						
Pł	Phase Year Fund Type				Minimum Local Match	Other Amount	Total Amount			
Preliminary	engineering	2022	HSIP (92.22)	\$303,067	\$25,568	\$0	\$328,635			
Purchase rig	ght of way	2023	HSIP (92.22)	\$12,341	\$1,041	\$0	\$13,382			
Other		2023	HSIP (92.22)	\$38,484	\$3,247	\$0	\$41,731			
Constructio	n	2024	HSIP (92.22)	\$1,366,197	\$115,257	\$0	\$1,481,454			
			FY 21-26 Totals	\$1,720,089	\$145,113	\$0	\$1,865,202			
		E	Estimated Project Cost (YOE\$)	\$1,720,089	\$145,113	\$0	\$1,865,202			



LEAD AGENCY		ODO.	Т								
PROJE	CT NAME	OR22	OR224: SE 17th Ave - SE Rusk Road								
Project IDs			Projec	t Description			Project Type				
ODOT KEY	21598	Design	for a future pavement resurfac	ing project to r	epair cracking r	utting and	Roadway and				
MTIP ID	71153	wear to	keep this section safe for trave	el.			bridge				
RTP ID	12094										
Pl	nase	Year	Fund Type	Federal	Minimum	Other	Total Amount				
				Amount	Local Match	Amount					
Preliminary	engineering	2021	NHPP (Z001)	\$2,263,649	\$259,085	\$0	\$2,522,734				
Purchase rig	ght of way	2022	AC-NHPP (89.73%)	\$85,243	\$9,756	\$0	\$94,999				
FY 21-26 Totals				\$2,348,892	\$268,841	\$0	\$2,617,733				
		E	stimated Project Cost (YOE\$)	\$2,348,892	\$268,841	\$0	\$2,617,733				

LEAD	AGENCY	ODO.	Г							
PROJE		OR8 a	OR8 at 174th Ave Armco Ave Main St and A&B Row							
Proj	ect IDs		Project Description							
ODOT KEY	21608	-	nal rebuild and sidewalk install				Roadway and			
MTIP ID	71162	flashing	lights at the other intersectior	is to increase sa	afety at these lo	cations.	bridge			
RTP ID	12095									
Phase Year			Fund Type	Federal Amount	Minimum Local Match	Other Amount	Total Amount			
Preliminary	engineering	2021	NHPP (Z001)	\$452,448	\$51,785	\$0	\$504,233			
Preliminary	engineering	2021	AC-HSIP (92.22%)	\$293,635	\$24,772	\$0	\$318,407			
Purchase rig	ght of way	2022	NHPP (Z001)	\$161,621	\$18,498	\$0	\$180,119			
Purchase rig	ght of way	2022	AC-HSIP (92.22%)	\$117,735	\$9,933	\$0	\$127,668			
Other		2022	NHPP (Z001)	\$59,455	\$6,805	\$0	\$66,260			
Other		2022	AC-HSIP (92.22%)	\$13,081	\$1,104	\$0	\$14,185			
Constructio	n	2023	AC-HSIP (92.22%)	\$1,338,111	\$112,888	\$0	\$1,450,999			
Construction		2023	NHPP (Z001)	\$2,267,849	\$259,565	\$0	\$2,527,414			
			FY 21-26 Totals	\$4,703,935	\$485,350	\$0	\$5,189,285			
		E	stimated Project Cost (YOE\$)	\$4,703,935	\$485,350	\$0	\$5,189,285			



LEAD	AGENCY	ODO.	Г							
PROJEC	CT NAME	OR8 a	OR8 at River Rd							
Proje	ect IDs		Projec	t Description			Project Type			
ODOT KEY	20451		uct full signal upgrade with illur				Roadway and			
MTIP ID	70996	Hillsbor	& signal modification at NW/NE o.	corner of UR8	and River Rd In	the City of	bridge			
RTP ID										
Ph	nase	Year	Fund Type	Federal	Minimum	Other	Total Amount			
				Amount	Local Match	Amount				
Purchase rig	ght of way	2021	AC-NHPP (92.22%)	\$71,009	\$5,991	\$0	\$77,000			
Constructio	n	2021	NHPP (Z001)	\$988,974	\$113,192	\$0	\$1,102,166			
FY 21-26 Totals				\$1,059,983	\$119,183	\$0	\$1,179,166			
			Prior Years' Totals	\$1,037,216	\$118,533	\$0	\$1,155,749			
		E	stimated Project Cost (YOE\$)	\$2,097,199	\$237,716	\$0	\$2,334,915			

LEAD	LEAD AGENCY		-							
PROJEC		OR8 C	OR8 Corridor Safety and Access to Transit II							
Proje	Project IDs		Projec	t Description			Project Type			
ODOT KEY	20328		e safety and access to transit for	•	•	-	Active			
MTIP ID	70945		bike lane from SW 182nd Ave ad walkway and bike lane acros		•	ossings and	Transportation			
RTP ID					-					
Pł	nase	Year	Fund Type	Federal Amount	Minimum Local Match	Other Amount	Total Amount			
Purchase rig	ght of way	2021	NHPP (Z001)	\$89,730	\$10,270	\$0	\$100,000			
Constructio	n	2022	NHPP (Z001)	\$2,097,964	\$240,121	\$0	\$2,338,085			
FY 21-26 Totals			\$2,187,694	\$250,391	\$0	\$2,438,085				
Prior Years' Totals			\$1,170,812	\$134,005	\$0	\$1,304,817				
Estimated Project Cost (YOE\$)				\$3,358,506	\$384,396	\$0	\$3,742,902			

LEAD	AGENCY	OD0	ODOT							
PROJEC	CT NAME	OR8 Curb Ramps (Cornelius and Forest Grove)								
Proje	ect IDs		Projec	t Description			Project Type			
ODOT KEY	22116	Pilot pr	oject to construct curb ramps t	mericans with	Roadway and					
MTIP ID	71220	Disabili	ties Act (ADA) standards. (PGB)				bridge			
RTP ID	12095									
Pł	nase	Year	Fund Type	Federal	Minimum	Other	Total Amount			
				Amount	Local Match	Amount				
Purchase rig	ght of way	2021	AC-STBGS	\$459,418	\$52,582	\$0	\$512,000			
Other		2021	AC-STBGS	\$57,427	\$6,573	\$0	\$64,000			
FY 21-26 Totals				\$516,845	\$59,155	\$0	\$576,000			
			Prior Years' Totals	\$1,776,798	\$203,362	\$0	\$1,980,160			
		E	stimated Project Cost (YOE\$)	\$2,293,643	\$262,517	\$0	\$2,556,160			



LEAD AGENCY		OD0	ODOT							
PROJEC	CT NAME	OR8:	OR8: SE Brookwood Ave - OR217							
Proje	ect IDs		Projec	t Description			Project Type			
ODOT KEY	21617		fiber optic cable where gaps ex	ontrol and	Roadway and					
MTIP ID	71171	monito	ring systems and rapidly respor	nd to incidents.			bridge			
RTP ID	12013									
Pł	nase	Year	Fund Type	Federal	Minimum	Other	Total Amount			
				Amount	Local Match	Amount				
Preliminary	engineering	2021	NHPP (Z001)	\$403,930	\$46,232	\$0	\$450,162			
Purchase rig	ght of way	2022	NHPP (Z001)	\$28,199	\$3,228	\$0	\$31,427			
Constructio	n	2023	NHPP (Z001)	\$3,091,714	\$353,861	\$0	\$3,445,575			
FY 21-26 Totals				\$3,523,843	\$403,321	\$0	\$3,927,164			
		E	stimated Project Cost (YOE\$)	\$3,523,843	\$403,321	\$0	\$3,927,164			

LEAD AGENCY		OD0	ODOT							
PROJEC	CT NAME	OR8: 3	OR8: SW Hocken Ave - SW Short St							
Proje	ect IDs		Projec	t Description			Project Type			
ODOT KEY	18758	Design	and construct streetscape safe	ty and operatio	nal improveme	ents	Roadway and			
MTIP ID	70757						bridge			
RTP ID	12043									
Pł	nase	Year	Fund Type	Federal	Minimum	Other	Total Amount			
				Amount	Local Match	Amount				
Constructio	n	2021	STP	\$1,974,955	\$226,042	\$0	\$2,200,997			
Constructio	n	2021	STBG - STATE	\$1,615,497	\$184,901	\$0	\$1,800,398			
Constructio	n	2021	OTHER - LOCAL	\$0	\$0	\$3,900,000	\$3,900,000			
FY 21-26 Totals			\$3,590,452	\$410,943	\$3,900,000	\$7,901,395				
			Prior Years' Totals	\$2,934,171	\$335,828	\$0	\$3,269,999			
Estimated Project Cost (YOE\$)				\$6,524,623	\$746,771	\$3,900,000	\$11,171,394			

LEAD A	AGENCY	OD0	Г							
PROJECT NAME		OR8:	SW Short Ave - SW 110th Ave	(Beaverton)						
Proje	Project IDs		Projec	t Description			Project Type			
ODOT KEY	DOT KEY 18794 Safety upgrades to install larger signal heads reflective backboards pedestrian					Roadway and				
MTIP ID	70766	countd	own signals and left turn phasir	ng where feasib	le		bridge			
RTP ID										
Ph	lase	Year	Fund Type	Federal	Minimum	Other	Total Amount			
				Amount	Local Match	Amount				
Construction	n	2021	ACP0 (100%)	\$2,163,084	\$0	\$50,323	\$2,213,407			
FY 21-26 Totals				\$2,163,084	\$0	\$50,323	\$2,213,407			
			Prior Years' Totals	\$816,500	\$0	\$0	\$816,500			
		E	stimated Project Cost (YOE\$)	\$2,979,584	\$0	\$50,323	\$3,029,907			



LEAD AGENCY		OD0	Т							
PROJEC	CT NAME	OR99	OR99E Over UPRR at Baldwin Street Bridge							
Proje	ect IDs		Projec	t Description			Project Type			
ODOT KEY	20487	Addres	s safety issues. Perform bridge	rail retrofit and	add protective	screening.	Roadway and			
MTIP ID	70978						bridge			
RTP ID	12092									
Ph	nase	Year	Fund Type	Federal	Minimum	Other	Total Amount			
				Amount	Local Match	Amount				
Constructio	n	2021	STBG - STATE	\$3,663,863	\$419,346	\$0	\$4,083,209			
			FY 21-26 Totals	\$3,663,863	\$419,346	\$0	\$4,083,209			
Prior Years' To				\$1,044,613	\$119,560	\$0	\$1,164,173			
		E	stimated Project Cost (YOE\$)	\$4,708,476	\$538,906	\$0	\$5,247,382			

LEAD	AGENCY	OD0	Т	ODOT						
PROJEC	CT NAME	OR99	OR99E: Clackamas River(McLoughlin) Bridge							
Proje	Project IDs		Project	t Description			Project Type			
ODOT KEY	20472	-	for a future project to repaint t	he bridge. The	paint is require	d to protect	Roadway and			
MTIP ID	71000	this stee	el structure from corrosion.				bridge			
RTP ID										
Pł	nase	Year	Fund Type	Federal Amount	Minimum Local Match	Other Amount	Total Amount			
Preliminary	engineering	2021	NHPP (Z001)	\$224,325	\$25,675	\$0	\$250,000			
FY 21-26 Totals				\$224,325	\$25,675	\$0	\$250,000			
			Estimated Project Cost (YOE\$) \$224,325 \$25,675 \$0				\$250,000			

LEAD /	AGENCY	ODO.	Г						
PROJEC	CT NAME	OR99	OR99W (Barbur Blvd) at SW Capitol Hwy						
Proje	ect IDs		Projec	t Description			Project Type		
ODOT KEY	20438		it NB left turns from OR99W on				Roadway and		
MTIP ID	70991		dle; Install EB right turn lane ar gaps and striping; Add/improv	-			bridge		
RTP ID				0 0 /		•			
Ph	lase	Year	Fund Type	Federal	Minimum	Other	Total Amount		
				Amount	Local Match	Amount			
Constructio	n	2021	HSIP (100%)	\$2,116,600	\$0	\$0	\$2,116,600		
FY 21-26 Totals \$2,116,					\$0	\$0	\$2,116,600		
			Prior Years' Totals	\$859,100	\$0	\$0	\$859,100		
		E	stimated Project Cost (YOE\$)	\$2,975,700	\$0	\$0	\$2,975,700		



LEAD AGENCY		ODOT	-							
PROJE	CT NAME	OR99\	OR99W: I-5 - McDonald St							
Proj	ect IDs		Projec	t Description			Project Type			
ODOT KEY	20435		roadway; upgrade ADA ramps				Roadway and			
MTIP ID	70988	-	ment; pedestrian improvemer al upgrade at Johnson/Main.	nts and address	drainage as neo	eded. Includes	bridge			
RTP ID	12095	Ĵ								
Pł	nase	Year	Fund Type	Federal	Minimum	Other	Total Amount			
				Amount	Local Match	Amount				
Constructio	n	2022	BIKEWAYS	\$0	\$0	\$3,000,000	\$3,000,000			
Constructio	n	2022	AC-NHPP (89.73%)	\$10,990,655	\$1,257,930	\$0	\$12,248,585			
FY 21-26 Totals			\$10,990,655	\$1,257,930	\$3,000,000	\$15,248,585				
Prior Years' Totals			\$7,832,749	\$896,493	\$82,641	\$8,811,883				
Estimated Project Cost (YOE\$)			\$18,823,404	\$2,154,423	\$3,082,641	\$24,060,468				

LEAD AGENCY		ODO.	ODOT							
PROJEC		OR99W: OR217 - SW Sunset Blvd & US30B: Kerby - 162nd Ave								
Proje	ect IDs		Projec	t Description			Project Type			
ODOT KEY	21616		le signals replace or modify sign		• •	hting and bike	Roadway and			
MTIP ID	71170	lane co	nflict markings to improve safe	ty on this sectio	n.		bridge			
RTP ID										
Pł	nase	Year	Fund Type	Federal	Minimum	Other	Total Amount			
				Amount	Local Match	Amount				
Preliminary	engineering	2021	HSIP (92.22)	\$429,860	\$36,264	\$0	\$466,124			
Purchase rig	ght of way	2022	HSIP (92.22)	\$69,856	\$5 <i>,</i> 893	\$0	\$75,749			
Other		2023	HSIP (92.22)	\$11,685	\$986	\$0	\$12,671			
Constructio	n	2023	HSIP (92.22)	\$1,790,224	\$151,030	\$0	\$1,941,254			
			FY 21-26 Totals	\$2,301,625	\$194,173	\$0	\$2,495,798			
		E	stimated Project Cost (YOE\$)	\$2,301,625	\$194,173	\$0	\$2,495,798			

LEAD	AGENCY	OD0	Т							
PROJEC		Orego	Oregon Transportation Network - TriMet FFY22							
Proje	ect IDs		Projec	t Description			Project Type			
ODOT KEY	22321		zed public transit capital fundir	Transit						
MTIP ID	71227		rred to FTA for delivery. Project requirements.	ts and programs	to be determi	ned based on				
RTP ID										
Pł	nase	Year	Fund Type	Federal	Minimum	Other	Total Amount			
				Amount	Local Match	Amount				
Transit		2022	STBG - STATE	\$3,735,416	\$427,535	\$0	\$4,162,951			
FY 21-26 Totals				\$3,735,416	\$427,535	\$0	\$4,162,951			
		E	stimated Project Cost (YOE\$)	\$3,735,416	\$427,535	\$0	\$4,162,951			



LEAD	AGENCY	ODOT					ODOT						
PROJEC	CT NAME	Oregon	Oregon Transportation Network-TriMet FFY23										
Proje	ect IDs		Projec	t Description			Project Type						
ODOT KEY 22322 Urbanized public transit capital funding for Federal fiscal year 2023. Funds w						Funds will be	Transit						
MTIP ID	71228		ed to FTA for delivery. Project equirements.	s and programs	s to be determir	ned based on							
RTP ID		Ŭ	1										
Pł	nase	Year	Fund Type	Federal	Minimum	Other	Total Amount						
				Amount	Local Match	Amount							
Transit		2023	STBG - STATE	\$3,735,416	\$427,535	\$0	\$4,162,951						
			FY 21-26 Totals	\$3,735,416	\$427,535	\$0	\$4,162,951						
Estimated Project Cost (YOE\$) \$3,735,416 \$427,535						\$0	\$4,162,951						

LEAD	AGENCY	ODOT	-						
PROJEC		Orego	Oregon Transportation Network-TriMet FFY24						
Proje	ect IDs		Projec	t Description			Project Type		
ODOT KEY									
MTIP ID	71229		red to FTA for delivery. Project requirements.	s and programs	s to bedetermin	ed based on			
RTP ID									
Pł	nase	Year	Fund Type	Federal Amount	Minimum Local Match	Other Amount	Total Amount		
Transit		2024	STBG - STATE	\$3,735,416	\$427,535	\$0	\$4,162,951		
			FY 21-26 Totals	\$3,735,416	\$427,535	\$0	\$4,162,951		
		Es	stimated Project Cost (YOE\$)	\$3,735,416	\$427,535	\$0	\$4,162,951		

LEAD	AGENCY	OD01	Г							
PROJEC	CT NAME	Portla	Portland Metro & Surrounding Area Audible Crosswalk Signals							
Proje	ect IDs		Projec	t Description			Project Type			
ODOT KEY 21618 Install audible crosswalk signals to assist accessibility for ped VATUR ID 71172 various locations throughout the ODOT Region 1 area located						0	Roadway and			
MTIP ID	71172	River M	bridge							
RTP ID	12095									
Pł	nase	Year	Fund Type	Federal	Minimum	Other	Total Amount			
				Amount	Local Match	Amount				
Constructio	n	2022	STATE-GEN	\$0	\$0	\$200,000	\$200,000			
			FY 21-26 Totals	\$0	\$0	\$200,000	\$200,000			
Estimated Project Cost (YOE\$)					\$0	\$200,000	\$200,000			



LEAD	AGENCY	ODO.	ODOT						
PROJEC	CT NAME	Portla	Portland Metro and Surrounding Area Operations						
Proje	ect IDs		Projec	t Description			Project Type		
ODOT KEY21611Operational improvements as needed at various locations to improve traffic flowAttributeTracethroughout the ODOT Region 1 area located in Clackamas Hood River Multhomah							Other		
MTIP ID	71165	-	iout the ODOT Region 1 area lo Ishington Counties.	cated in Clacka	mas Hood River	Nulthoman			
RTP ID	12095		Ũ						
Pł	nase	Year	Fund Type	Federal Amount	Minimum Local Match	Other Amount	Total Amount		
Other		2024	STBG - STATE	\$508,908	\$58,247	\$0	\$567,155		
FY 21-26 Totals \$508,908 \$58,247						\$0	\$567,155		
Estimated Project Cost (YOE\$) \$508,908 \$58,247 \$0						\$567,155			

LEAD	AGENCY	OD0	Г				ODOT						
PROJEC		Portla	Portland Metro and Surrounding Areas Pavement Marking										
Proje	ect IDs		Projec	t Description			Project Type						
ODOT KEY							Roadway and						
MTIP ID	71158		ensure continued visibility throughout the ODOT Region 1 area located in bridge kamas Hood River Multnomah and Washington Counties.										
RTP ID	12095			-									
Pł	nase	Year	Fund Type	Federal Amount	Minimum Local Match	Other Amount	Total Amount						
Constructio	n	2022	STATE-GEN	\$0	\$0	\$200,000	\$200,000						
FY 21-26 Totals				\$0	\$0	\$200,000	\$200,000						
		E	stimated Project Cost (YOE\$)	\$0	\$0	\$200,000	\$200,000						

LEAD	AGENCY	ODOT								
PROJEC	CT NAME	Portlan	Portland Metro and Surrounding Areas Signal Detection							
Proje	ect IDs		Projec	t Description			Project Type			
ODOT KEY 21605 Signal detection upgrades and replacements to respond to the identified need						Transportation				
MTIP ID	71159	througho	out the ODOT Region 1 area lo	cated in Clacka	mas Hood River	⁻ Multnomah	System			
	/1155	and Was	hington Counties.				Management			
RTP ID	12095						Operations			
Pł	nase	Year	Fund Type	Federal	Minimum	Other	Total Amount			
				Amount	Local Match	Amount				
Constructio	n	2022	STATE-GEN	\$0	\$0	\$200,000	\$200,000			
	FY 21-26 Totals \$0 \$0 \$200,000						\$200,000			
	Estimated Project Cost (YOE\$) \$0 \$0 \$200,000									



LEAD /	AGENCY	ODO.	Т							
PROJEC	CT NAME	Portla	Portland Metro and Surrounding Areas Traffic Monitoring Cameras							
Proje	ect IDs		Projec	t Description			Project Type			
ODOT KEY 21609 Install and replace damaged and obsolete traffic monitoring cameras						s so that	Transportation			
MTIP ID	71163	-	y conditions are continually mo esponse to incidents throughou			oriate and	System Management			
RTP ID	12095			L. L.			Operations			
Ph	nase	Year	Fund Type	Federal	Minimum	Other	Total Amount			
				Amount	Local Match	Amount				
Constructio	n	2022	STBG - STATE	\$578,759	\$66,242	\$0	\$645,001			
FY 21-26 Totals					\$66,242	\$0	\$645,001			
		E	Estimated Project Cost (YOE\$)	\$578,759	\$66,242	\$0	\$645,001			

LEAD /	AGENCY	ODO.	Т							
PROJEC	CT NAME	Portland Metro and Surrounding Areas Traffic Signal Upgrades								
Proje	ect IDs		Projec	t Description			Project Type			
ODOT KEY 21603 Replace signal heads with Light Emitting Diode (LED) fittings to increase safety by						ase safety by	Transportation			
MTIP ID	71157		ing visibility throughout the OD iver Multnomah and Washingto	-	ea located in Cla	ackamas	System Management			
RTP ID	12095						Operations			
Ph	nase	Year	Fund Type	Federal	Minimum	Other	Total Amount			
				Amount	Local Match	Amount				
Constructio	n	2022	STATE-GEN	\$0	\$0	\$200,000	\$200,000			
FY 21-26 Totals					\$0	\$200,000	\$200,000			
		E	stimated Project Cost (YOE\$)	\$0	\$0	\$200,000	\$200,000			

LEAD	AGENCY	ODO.	ODOT							
PROJEC	PROJECT NAME Portland Metro and Surrounding Areas Variable Message Signs									
Proje	ect IDs		Projec	t Description			Project Type			
ODOT KEY	21601		ement and installation of Varia	Transportation						
MTIP ID	71155		ons and provide real time trave ocated in Clackamas Hood Rive		-	•	System Management			
RTP ID	11104						Operations			
Pł	nase	Year	Fund Type	Federal	Minimum	Other	Total Amount			
				Amount	Local Match	Amount				
Preliminary	engineering	2022	STBG - STATE	\$294,707	\$33,731	\$0	\$328,438			
Constructio	n	2024	STBG - STATE	\$1,179,128	\$134,956	\$0	\$1,314,084			
			FY 21-26 Totals	\$1,473,835	\$168,687	\$0	\$1,642,522			
		E	stimated Project Cost (YOE\$)	\$1,473,835	\$168,687	\$0	\$1,642,522			



LEAD A	AGENCY	ODOT	ODOT						
PROJEC	CT NAME	Portland	Portland Metro/Surrounding Area Traffic Monitoring & Control						
Proje	ect IDs		Projec	t Description			Project Type		
ODOT KEY	21600	Purchase	traffic monitoring and control	ol systems equi	pment such as	cameras and	Transportation		
MTIP ID	71154	communio	cation infrastructure to impro	ove incident res	ponse within th	ne ODOT	System		
	71134	Region 1 a	area located in Clackamas Ho	od River Multn	omah and Wasl	hington	Management		
RTP ID		Counties					Operations		
Ph	lase	Year	Fund Type	Federal	Minimum	Other	Total Amount		
				Amount	Local Match	Amount			
Other		2022	STBG - STATE	\$628,110	\$71,890	\$0	\$700,000		
			FY 21-26 Totals	\$628,110	\$71,890	\$0	\$700,000		
		Est	imated Project Cost (YOE\$)	\$628,110	\$71,890	\$0	\$700,000		

LEAD	AGENCY	ODO.	Γ							
PROJE	CT NAME	Regio	Region 1 Bike Crossings							
Proj	ect IDs		Projec	t Description			Project Type			
ODOT KEY	20479		id pedestrian improvements at		•	•	Active			
MTIP ID	71005	-	ghlin (OR-99E) and OR8 at Adair alks; tree trimming/removal; A			mination;	Transportation			
RTP ID	12095	improv	ements.		-					
Pł	nase	Year	Fund Type	Federal	Minimum	Other	Total Amount			
				Amount	Local Match	Amount				
Constructio	n	2021	HSIP (100%)	\$654,599	\$0	\$0	\$654,599			
Constructio	n	2021	STBG - STATE	\$1,329,666	\$152,186	\$0	\$1,481,852			
FY 21-26 Totals				\$1,984,265	\$152,186	\$0	\$2,136,451			
Prior Years' Totals				\$1,272,442	\$64,158	\$0	\$1,336,600			
Estimated Project Cost (YOE\$)				\$3,256,707	\$216,344	\$0	\$3,473,051			

LEAD	AGENCY	OD0	Т							
PROJEC	CT NAME	Road	Road Safety Audit Implementation							
Proje	ect IDs		Projec	t Description			Project Type			
ODOT KEY 20414 Address unanticipated safety improvements as identified. 2018 RTP approved						Roadway and				
MTIP ID	70970	HSIP Sa	fety and Operations PGB				bridge			
RTP ID	12095									
Pł	nase	Year	Fund Type	Federal	Minimum	Other	Total Amount			
				Amount	Local Match	Amount				
Other		2024	HSIP (100%)	\$939,244	\$0	\$0	\$939,244			
			FY 21-26 Totals	\$939,244	\$0	\$0	\$939,244			
		E	Stimated Project Cost (YOE\$)	\$939,244	\$0	\$0	\$939,244			



LEAD	AGENCY	OD0	Г		ODOT							
PROJEC		Seven	ties Neighborhood Greenway									
Proje	ect IDs		Projec	t Description			Project Type					
ODOT KEY	20333	Traffic	calming and way-finding eleme	nts on local stre	eets; some pavi	ng; crossing	Active					
MTIP ID	70948		ements; and multi-use path thr n-south bicycle and pedestrian	•		address a gap	Transportation					
RTP ID												
Pł	nase	Year	Fund Type	Federal	Minimum	Other	Total Amount					
				Amount	Local Match	Amount						
Purchase rig	ght of way	2021	STBG - STATE	\$39,910	\$4,568	\$55,522	\$100,000					
Other		2021	STBG - STATE	\$19,955	\$2,284	\$27,761	\$50,000					
Constructio	n	2021	STBG - STATE	\$1,566,001	\$179,236	\$2,178,594	\$3,923,831					
			FY 21-26 Totals	\$1,625,866	\$186,088	\$2,261,877	\$4,073,831					
			Prior Years' Totals	\$373,949	\$42,800	\$520,126	\$936,875					
		E	stimated Project Cost (YOE\$)	\$1,999,815	\$228,888	\$2,782,003	\$5,010,706					

LEAD	AGENCY	ODOT								
PROJEC		Stark S	Stark Street Multimodal Connections							
Proje	ect IDs		Projec	t Description			Project Type			
ODOT KEY	20330		e existing east-west gap in bic	•	•	•	Active			
MTIP ID	70946		is and bike lanes on the north etween SW 257th Ave and S Tr		f the south side	of SE Stark	Transportation			
RTP ID										
Pł	nase	Year	Fund Type	Federal	Minimum	Other	Total Amount			
				Amount	Local Match	Amount				
Purchase rig	ght of way	2021	STBG - STATE	\$306,669	\$35,100	\$58,232	\$400,001			
Constructio	n	2021	STBG - STATE	\$2,519,127	\$288,325	\$478,343	\$3,285,795			
FY 21-26 Totals			\$2,825,796	\$323,425	\$536,575	\$3,685,796				
Prior Years' Totals				\$328,582	\$37,608	\$62,393	\$428,583			
Estimated Project Cost (YOE\$)				\$3,154,378	\$361,033	\$598 <i>,</i> 968	\$4,114,379			

LEAD	AGENCY	OD0	Г							
PROJEC	CT NAME	US26	US26 (Powell Blvd): SE 99th - East City Limits							
Proje	ect IDs		Projec	ct Description			Project Type			
ODOT KEY	21178		26 (Powell Blvd) in SE Portland			•	Roadway and			
MTIP ID	71033		urn lane) with sidewalks and b Add enhanced pedestrian and		nes or other enł	nanced bike	bridge			
RTP ID		,	ľ	0						
Pł	nase	Year	Fund Type	Federal	Minimum	Other	Total Amount			
				Amount	Local Match	Amount				
Other		2022	AC-HB2017 (89.73%)	\$2,691,900	\$308,100	\$0	\$3,000,000			
Constructio	n	2022	AC-HB2017 (89.73%)	\$54,555,840	\$6,244,160	\$0	\$60,800,000			
			FY 21-26 Totals	\$57,247,740	\$6,552,260	\$0	\$63,800,000			
			Prior Years' Totals	\$34,133,292	\$3,906,708	\$814,000	\$38,854,000			
Estimated Project Cost (YOE\$) \$91,381,032 \$10,458,968					\$10,458,968	\$814,000	\$102,654,000			



LEAD AGENCY		OD0	Г							
PROJE	CT NAME	US26/	US26/OR213 Curb Ramps							
Proj	ect IDs		Projec	t Description			Project Type			
ODOT KEY	21255	-	and construct curb ramps and				Pedestrian			
MTIP ID	71051	America	ans with Disabilities Act (ADA) s	tandards at mu	litiple locations					
RTP ID										
Pł	nase	Year	Fund Type	Federal	Minimum	Other	Total Amount			
				Amount	Local Match	Amount				
Purchase rig	ght of way	2022	ACP0 - Advance CN	\$94,217	\$10,784	\$0	\$105,001			
Other		2022	ACP0 - Advance CN	\$8,973	\$1,027	\$0	\$10,000			
Constructio	n	2023	STBG - STATE	\$1,000,490	\$114,511	\$0	\$1,115,001			
FY 21-26 Totals			\$1,103,680	\$126,322	\$0	\$1,230,002				
			Prior Years' Totals	\$336,488	\$38,513	\$0	\$375,001			
Estimated Project Cost (YOE\$)				\$1,440,168	\$164,835	\$0	\$1,605,003			

LEAD AGENCY		ODO.	Т							
PROJE	CT NAME	US26	US26: Glencoe Rd - Cornelius Pass Rd							
Proj	ect IDs		Projec	ct Description			Project Type			
ODOT KEY 21597 Pavement resurfacing and bridge wo					ng and wear in	order to keep	Roadway and			
MTIP ID	71152	this sec	tion of roadway safe for travel				bridge			
RTP ID	12094									
Pł	nase	Year	Fund Type	Federal	Minimum	Other	Total Amount			
				Amount	Local Match	Amount				
Preliminary	engineering	2022	NHPP (Z001)	\$1,627,675	\$186,295	\$0	\$1,813,970			
Constructio	n	2024	NHPP (Z001)	\$9,857,047	\$1,128,183	\$0	\$10,985,230			
FY 21-26 Totals			\$11,484,722	\$1,314,478	\$0	\$12,799,200				
		E	stimated Project Cost (YOE\$)	\$11,484,722	\$1,314,478	\$0	\$12,799,200			

LEAD	AGENCY	ODO.	Т							
PROJE	CT NAME	US26:	US26: SE 8th Ave - SE 87th Ave							
Proj	ect IDs		Projec	t Description			Project Type			
ODOT KEY	21614	-	e signals and improve intersecti	on warning sigr	hage to improve	e safety on	Roadway and			
MTIP ID	71168	this sec	tion of highway.				bridge			
RTP ID	12095									
Pł	nase	Year	Fund Type	Federal	Minimum	Other	Total Amount			
				Amount	Local Match	Amount				
Preliminary	engineering	2021	SFLP	\$0	\$0	\$22,626	\$22,626			
Purchase rig	ght of way	2022	SFLP	\$0	\$0	\$6,312	\$6,312			
Constructio	n	2022	SFLP	\$0	\$0	\$74,959	\$74,959			
			FY 21-26 Totals	\$0	\$0	\$103,897	\$103,897			
Estimated Project Cost (YOE\$)				\$0	\$0	\$103,897	\$103,897			



LEAD AGENCY		ODO.	Г						
PROJEC	CT NAME	US30	US30 at Bridge Ave Ramps						
Proje	ect IDs		Projec	t Description			Project Type		
ODOT KEY	20522	Design	for tree hazard removal and pi	nned mesh inst	allation.		Roadway and		
MTIP ID	70983						bridge		
RTP ID									
Ph	nase	Year	Fund Type	Federal	Minimum	Other	Total Amount		
				Amount	Local Match	Amount			
Construction	n	2021	STBG - STATE	\$2,518,003	\$288,197	\$0	\$2,806,200		
			FY 21-26 Totals	\$2,518,003	\$288,197	\$0	\$2,806,200		
Prior Years' To				\$589,978	\$67,526	\$0	\$657,504		
		E	stimated Project Cost (YOE\$)	\$3,107,981	\$355,723	\$0	\$3,463,704		

LEAD AGENCY		ODO.	Т							
PROJEC	PROJECT NAME		US30: NW Kittridge Ave - NW Bridge Ave							
Proje	ect IDs		Projec	t Description			Project Type			
ODOT KEY	20208	-	e roadway; upgrade ADA ramps		-		Roadway and			
MTIP ID	70938	manage lanes.	ement; and address drainage as	needed. Wider	n and pave exis	ting bike	bridge			
RTP ID	12095									
Pł	nase	Year	Fund Type	Federal	Minimum	Other	Total Amount			
				Amount	Local Match	Amount				
Other		2021	NHPP (Z001)	\$62,811	\$7,189	\$0	\$70,000			
Constructio	n	2021	NHPP (Z001)	\$7,066,046	\$808,741	\$1,000,000	\$8,874,787			
FY 21-26 Totals			\$7,128,857	\$815,930	\$1,000,000	\$8,944,787				
Prior Years' Totals			Prior Years' Totals	\$2,369,695	\$271,222	\$0	\$2,640,917			
Estimated Project Cost (YOE\$)				\$9,498,552	\$1,087,152	\$1,000,000	\$11,585,704			

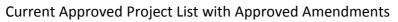
LEAD .	AGENCY	OD0	Т							
PROJE	CT NAME	US30	US30: Sandy River - OR35							
Proj	ect IDs		Projec	t Description			Project Type			
ODOT KEY	21613		e and signal improvements to in	ncrease the visil	oility of intersed	ctions and	Roadway and			
MTIP ID	71167	Improv	e safety along this highway.				bridge			
RTP ID	12095									
Pł	nase	Year	Fund Type	Federal	Minimum	Other	Total Amount			
				Amount	Local Match	Amount				
Preliminary	engineering	2022	HSIP (92.22)	\$128,470	\$10,838	\$0	\$139,308			
Purchase rig	ght of way	2023	HSIP (92.22)	\$6,541	\$552	\$0	\$7,093			
Other		2024	HSIP (92.22)	\$7,326	\$618	\$0	\$7,944			
Constructio	n	2024	HSIP (92.22)	\$390,231	\$32,921	\$0	\$423,152			
FY 21-26 Totals				\$532,568	\$44,929	\$0	\$577,497			
		E	Estimated Project Cost (YOE\$)	\$532,568	\$44,929	\$0	\$577,497			



LEAD AGENCY		ODO.	ODOT							
PROJEC	CT NAME	US30:	US30: Troutdale (Sandy River) Bridge							
Proje	ect IDs		Projec	t Description			Project Type			
ODOT KEY	21710		significant bridge footing erosi	on to protect th	e structure fror	n further	Roadway and			
MTIP ID	71196	damage	<u>.</u>				bridge			
RTP ID	12092	-								
Pł	nase	Year	Fund Type	Federal	Minimum	Other	Total Amount			
				Amount	Local Match	Amount				
Purchase rig	ght of way	2022	STBG - STATE	\$35,267	\$4,036	\$0	\$39,303			
Other		2023	STBG - STATE	\$103,460	\$11,841	\$0	\$115,301			
Constructio	n	2023	STBG - STATE	\$3,717,578	\$425,493	\$0	\$4,143,071			
FY 21-26 Totals				\$3,856,305	\$441,370	\$0	\$4,297,675			
			Prior Years' Totals	\$602,427	\$68,950	\$0	\$671,377			
Estimated Project Cost (YOE\$)				\$4,458,732	\$510,320	\$0	\$4,969,052			

LEAD	AGENCY	ODO	Т								
PROJE	CT NAME	US30	US30: Watson Rd - NW Hoge Ave								
Proj	ect IDs		Projec	t Description			Project Type				
ODOT KEY	21779	Repair	or replace culverts in poor con-	dition along thi	s corridor to en	sure to	Roadway and				
MTIP ID	71198	preven	t further damage and possible o	collapse.			bridge				
RTP ID	12093										
PI	nase	Year	Fund Type	Federal	Minimum	Other	Total Amount				
				Amount	Local Match	Amount					
Preliminary	engineering	2021	NHPP (Z001)	\$410,246	\$46,954	\$0	\$457,200				
Constructio	'n	2023	NHPP (Z001)	\$957,240	\$109,560	\$0	\$1,066,800				
FY 21-26 Totals			\$1,367,486	\$156,514	\$0	\$1,524,000					
		E	Estimated Project Cost (YOE\$)	\$1,367,486	\$156,514	\$0	\$1,524,000				

LEAD	AGENCY	OD0	Т						
PROJEC	CT NAME	US30	US30B: Bridge Over Private Driveway						
Proje	ect IDs		Projec	t Description			Project Type		
ODOT KEY	21704		s to prevent concrete fragment	•	•		Roadway and		
MTIP ID	71193	and deo the stru	ck pavement repair to restore t ucture.	he traveling sur	face and extend	d the life of	bridge		
RTP ID	12092								
Pł	nase	Year	Fund Type	Federal	Minimum	Other	Total Amount		
				Amount	Local Match	Amount			
Preliminary	engineering	2022	STBG - STATE	\$238,143	\$27,257	\$0	\$265,400		
Purchase rig	ght of way	2023	STBG - STATE	\$12,008	\$1,374	\$0	\$13,382		
Constructio	n	2024	STBG - STATE	\$1,494,233	\$171,022	\$0	\$1,665,255		
FY 21-26 Totals			\$1,744,384	\$199,653	\$0	\$1,944,037			
Estimated Project Cost (YOE\$)				\$1,744,384	\$199,653	\$0	\$1,944,037		





LEAD	AGENCY	ODOT	ODOT						
PROJEC		US30E	US30B: St. Johns Bridge						
Proje	ect IDs		Projec	t Description			Project Type		
ODOT KEY	21707		of the columns and arched co				Roadway and		
MTIP ID	71194	-	concrete fragments breaking will increase safety for those b	-			bridge		
RTP ID	12092								
Ph	nase	Year	Fund Type	Federal	Minimum	Other	Total Amount		
				Amount	Local Match	Amount			
Purchase rig	ght of way	2021	STBG - STATE	\$222,765	\$25,496	\$0	\$248,261		
Constructio	n	2022	STBG - STATE	\$10,225,975	\$1,170,409	\$0	\$11,396,384		
FY 21-26 Totals				\$10,448,740	\$1,195,905	\$0	\$11,644,645		
			Prior Years' Totals	\$1,471,587	\$168,430	\$0	\$1,640,017		
		E	stimated Project Cost (YOE\$)	\$11,920,327	\$1,364,335	\$0	\$13,284,662		

LEAD	LEAD AGENCY		Г				
PROJE	CT NAME	Wash	ington County Safety Bike and	Pedestrian Im	provements		
Proj	ect IDs		Projec	t Description			Project Type
ODOT KEY	21615		le street lighting signals signs si		Roadway and		
MTIP ID	71169	warning locatior	g system install bike lanes and f 1s.	lashing lights to	o increase safety	y at various	bridge
RTP ID	12095						
Phase Yea			Fund Type	Federal Amount	Minimum Local Match	Other Amount	Total Amount
Preliminary	engineering	2021	HSIP (92.22)	\$511,677	\$43,167	\$0	\$554,844
Preliminary	engineering	2021	AC-HSIP (92.22%)	\$156,750	\$13,224	\$0	\$169,974
Purchase rig	ght of way	2022	HSIP (92.22)	\$34,928	\$2,947	\$0	\$37,875
Purchase rig	ght of way	2022	AC-HSIP (92.22%)	\$52,327	\$4,414	\$0	\$56,741
Other		2023	AC-HSIP (92.22%)	\$13,913	\$1,174	\$0	\$15,087
Other		2023	HSIP (92.22)	\$51,349	\$4,332	\$0	\$55,681
Constructio	n	2023	HSIP (92.22)	\$2,052,054	\$173,118	\$0	\$2,225,172
Construction		2023	AC-HSIP (92.22%)	\$514,179	\$43,378	\$0	\$557,557
			FY 21-26 Totals	\$3,387,177	\$285,754	\$0	\$3,672,931
Estimated Project Cost (YOE\$)				\$3,387,177	\$285,754	\$0	\$3,672,931



LEAD	AGENCY	ODO.	Г						
PROJEC	CT NAME	West	West Systemic Signals and Illumination (ODOT)						
Proje	ect IDs		Projec	t Description			Project Type		
ODOT KEY	20376		ation intersection work bike an			Roadway and			
MTIP ID	70958	-	ork signs warnings striping me ements at various locations (PG		ocation and oth	er safety	bridge		
RTP ID	12095		· ·						
Pł	nase	Year	Fund Type	Federal	Minimum	Other	Total Amount		
				Amount	Local Match	Amount			
Purchase rig	ght of way	2021	AC-HSIP (92.22%)	\$112,324	\$9,476	\$0	\$121,800		
Constructio	n	2021	HSIP (92.22)	\$4,808,674	\$405,676	\$0	\$5,214,350		
FY 21-26 Totals				\$4,920,998	\$415,152	\$0	\$5,336,150		
			Prior Years' Totals	\$1,516,419	\$127,930	\$0	\$1,644,349		
		E	stimated Project Cost (YOE\$)	\$6,437,417	\$543,082	\$0	\$6,980,499		

LEAD AGENCY		OD0	Г							
PROJEC		Wests	Westside Corridor Multimodal Improvements Study							
Proje	ect IDs		Projec	t Description			Project Type			
ODOT KEY	TBD#2		Sunset Highway) corridor study		•	viation transit	System/corridor			
MTIP ID	71242	freight	auto etc.) needs challenges and	opportunities	in the corridor.		planning			
RTP ID	11664									
Pł	nase	Year	Fund Type	Federal Amount	Minimum Local Match	Other Amount	Total Amount			
Planning		2021	STBG - STATE	\$863,636	\$98,847	\$37,517	\$1,000,000			
FY 21-26 Totals				\$863,636	\$98,847	\$37,517	\$1,000,000			
Estimated Project Cost (YOE\$)				\$863,636	\$98,847	\$37,517	\$1,000,000			

LEAD AGENCY		Oreg	on City								
PROJE	CT NAME	Beave	Beavercreek Rd: Molalla Ave - S Maplelane Rd (Oregon City)								
Proj	ect IDs		Projec	t Description			Project Type				
ODOT KEY 21619 Improvements including signals signs					nd signal conne	ectivity	Roadway and				
MTIP ID	71173	improve	ements to increase safety on th	is road.			bridge				
RTP ID	12095	-									
Pł	nase	Year	Fund Type	Federal	Minimum	Other	Total Amount				
				Amount	Local Match	Amount					
Preliminary	engineering	2021	HSIP (92.22)	\$197,016	\$16,621	\$0	\$213,637				
Constructio	'n	2023	HSIP (92.22)	\$923,806	\$77,935	\$0	\$1,001,741				
FY 21-26 Totals			\$1,120,822	\$94,556	\$0	\$1,215,378					
		E	stimated Project Cost (YOE\$)	\$1,120,822	\$94,556	\$0	\$1,215,378				



LEAD	LEAD AGENCY		Oregon City						
PROJEC	CT NAME	Willar	Willamette Falls Path/OR 99E Enhance: 10th St - Railroad Ave						
Proje	ect IDs		Projec	t Description			Project Type		
ODOT KEY	22142		ete project development activit				Active		
MTIP ID	71088		Use Path and OR99E (McLough ements between 10th Street ar			d streetscape	Transportation		
RTP ID	10123								
Pł	nase	Year	Fund Type	Federal	Minimum	Other	Total Amount		
				Amount	Local Match	Amount			
Planning		2022	STBG-URBAN	\$673,000	\$77,028	\$0	\$750,028		
FY 21-26 Totals			FY 21-26 Totals	\$673,000	\$77,028	\$0	\$750,028		
		E	stimated Project Cost (YOE\$)	\$673,000	\$77,028	\$0	\$750,028		

LEAD /	AGENCY	Port	Port of Portland						
PROJEC		40 M	le Loop: Blue Lake Park - Sund	ial & Harlow Ro	1				
Proje	ect IDs		Projec	t Description			Project Type		
ODOT KEY	17270	The pr	oject consists of two approved	segments: (1) B	lue Lake Park to	o Sundial Rd	Throughways		
MTIP ID	70007		7 miles of mixed-trail improve nt 1 and includes 1900 ft runnin	• •					
RTP ID	10408	(2010-1	.3 RFFA Award)	-					
Ph	nase	Year	Fund Type	Federal	Minimum	Other	Total Amount		
				Amount	Local Match	Amount			
Constructio	n	2021	STP	\$2,004,083	\$229,376	\$0	\$2,233,459		
FY 21-26 Totals \$2,004				\$2,004,083	\$229,376	\$0	\$2,233,459		
			Prior Years' Totals	\$1,068,338	\$122,276	\$15,462	\$1,206,076		
		E	stimated Project Cost (YOE\$)	\$3,072,421	\$351,652	\$15,462	\$3,439,535		

LEAD	AGENCY	Port of	of Portland						
PROJEC	CT NAME	NE Co	NE Columbia Blvd: Cully Blvd and Alderwood Rd						
Proje	ect IDs		Projec	t Description			Project Type		
ODOT KEY	18837		or replace a signal and construc	Roadway and					
MTIP ID	70778		ood for future side-by-side left- ct sidewalks at the Columbia/A				bridge		
RTP ID									
Pł	nase	Year	Fund Type	Federal	Minimum	Other	Total Amount		
				Amount	Local Match	Amount			
Purchase rig	ght of way	2021	STBG - STATE	\$1,237,904	\$141,684	\$0	\$1,379,588		
Constructio	n	2022	STBG - STATE	\$2,585,775	\$295,954	\$0	\$2,881,729		
FY 21-26 Totals				\$3,823,679	\$437,638	\$0	\$4,261,317		
			Prior Years' Totals	\$715,177	\$81,855	\$0	\$797,032		
		E	stimated Project Cost (YOE\$)	\$4,538,856	\$519,493	\$0	\$5,058,349		



LEAD AGENCY		Port	and							
PROJEC	CT NAME	Brent	Brentwood Darlington Bike/Ped Improvements							
Proje	ect IDs		Projec	t Description			Project Type			
ODOT KEY	20812	Conne	ct to parks community gardens	and shopping.	Sidewalks fill ga	aps in the ped	Active			
MTIP ID	70877		k. Greenway provides connection r(2019-21 RFFA Award)	ons between bi	keways in Sprir	ngwater	Transportation			
RTP ID	11193		, , , , , , , , , , , , , , , , , , ,							
Pł	nase	Year	Fund Type	Federal	Minimum	Other	Total Amount			
				Amount	Local Match	Amount				
Purchase rig	ght of way	2021	TA - URBAN	\$153,025	\$17,514	\$135,511	\$306,050			
Other		2021	TA - URBAN	\$44,865	\$5,135	\$0	\$50,000			
Constructio	'n	2022	TA - URBAN	\$1,043,610	\$119,446	\$2,850,316	\$4,013,372			
FY 21-26 Totals				\$1,241,500	\$142,095	\$2,985,827	\$4,369,422			
			Prior Years' Totals	\$918,500	\$105,126	\$813,374	\$1,837,000			
		E	stimated Project Cost (YOE\$)	\$2,160,000	\$247,221	\$3,799,201	\$6,206,422			

LEAD	AGENCY	Portla	and							
PROJEC		Centr	Central City in Motion							
Proje	ect IDs		Projec	t Description			Project Type			
ODOT KEY	19299	The pro	pject will develop a strategy that	at identifies mul	timodal safety	projects and	Bike			
MTIP ID	70677	prioritiz	es investments in the Portland	Central City.						
RTP ID	10232									
Pł	nase	Year	Fund Type	Federal	Minimum	Other	Total Amount			
				Amount	Local Match	Amount				
Purchase rig	ght of way	2021	LOCAL	\$0	\$0	\$111,445	\$111,445			
Constructio	n	2021	LOCAL	\$0	\$0	\$4,346,372	\$4,346,372			
FY 21-26 Totals				\$0	\$0	\$4,457,817	\$4,457,817			
			Prior Years' Totals	\$852,000	\$97,515	\$722,166	\$1,671,681			
Estimated Project Cost (YO				\$852,000	\$97,515	\$5,179,983	\$6,129,498			

LEAD /	AGENCY	Portla	and						
PROJEC		Centra	Central Systemic Signal and Illumination (Portland)						
Proje	ect IDs		Projec	t Description			Project Type		
ODOT KEY	20334		ation; intersection work; bike a	•	•		Roadway and		
MTIP ID	70949		es; signal work; signs; warnings fety improvements.	; striping; media	ans; utility reloc	cation; and	bridge		
RTP ID	12095								
Pł	nase	Year	Fund Type	Federal	Minimum	Other	Total Amount		
				Amount	Local Match	Amount			
Purchase rig	ght of way	2021	HSIP (92.22)	\$57,315	\$4,835	\$0	\$62,150		
Other		2021	HSIP (92.22)	\$16,692	\$1,408	\$0	\$18,100		
Constructio	n	2021	HSIP (92.22)	\$735,233	\$62,027	\$0	\$797,260		
FY 21-26 Totals			FY 21-26 Totals	\$809,240	\$68,270	\$0	\$877,510		
			Prior Years' Totals	\$904,396	\$76,298	\$0	\$980,694		
Estimated Project Cost (Y				\$1,713,636	\$144,568	\$0	\$1,858,204		



LEAD	AGENCY	Portla	and							
PROJEC	CT NAME	City o	City of Portland Safety Project							
Proje	ect IDs		Projec	t Description			Project Type			
ODOT KEY	20304	Work n	nay include intersection improv	vements upgrac	le to ADA; utilit	y relocation;	Roadway and			
MTIP ID	70944	-	vork; medians; traffic seperator mprovements. (ARTS PGB)	s; striping; signi	ng; warnings ar	nd other	bridge			
RTP ID										
Pł	nase	Year	Fund Type	Federal	Minimum	Other	Total Amount			
				Amount	Local Match	Amount				
Purchase rig	ght of way	2022	HSIP	\$111,586	\$9,414	\$0	\$121,000			
Other		2023	HSIP	\$57,176	\$4,824	\$0	\$62,000			
Constructio	n	2023	HSIP	\$5,311,273	\$448,077	\$0	\$5,759,350			
FY 21-26 Totals				\$5,480,035	\$462,315	\$0	\$5,942,350			
			Prior Years' Totals	\$1,239,806	\$104,594	\$0	\$1,344,400			
		E	stimated Project Cost (YOE\$)	\$6,719,841	\$566,909	\$0	\$7,286,750			

LEAD	LEAD AGENCY		Portland						
PROJEC	CT NAME	Cully/Columbia & Columbia/Alderwood Improvements							
Proje	ect IDs		Projec	t Description			Project Type		
ODOT KEY	22132		uct intersection safety improve		Roadway and				
MTIP ID	71092		ng sidewalks curb and gutter im I crossing on Cully.	provements tre	e landscaping a	and new	bridge		
RTP ID	10336								
Pł	nase	Year	Fund Type	Federal	Minimum	Other	Total Amount		
				Amount	Local Match	Amount			
Preliminary	engineering	2022	STBG-URBAN	\$1,016,176	\$116,306	\$0	\$1,132,482		
Purchase rig	ght of way	2023	STBG-URBAN	\$193,304	\$22,125	\$0	\$215,429		
Other		2023	STBG-URBAN	\$44,865	\$5,135	\$0	\$50,000		
Constructio	n	2025	STBG-URBAN	\$2,179,847	\$249,493	\$1,256,942	\$3,686,282		
			FY 21-26 Totals	\$3,434,192	\$393,059	\$1,256,942	\$5,084,193		
		Estimated Project Cost (YOE\$) \$3,434,192 \$393,059 \$1,2				\$1,256,942	\$5,084,193		

LEAD	AGENCY	Portla	and							
PROJECT NAME		I-205	I-205 Overcrossing (Sullivans Gulch)							
Proj	ect IDs		Projec	t Description			Project Type			
ODOT KEY	20332	Provide	e safe access across I-205 for bi	cyclists and ped	lestrians by imp	proving local	Active			
MTIP ID	70947		orridors on the west side of I-2 lestrian overcrossing.	05 and construe	cting an east-w	est bicycle	Transportation			
RTP ID										
Pł	nase	Year	Fund Type	Federal	Minimum	Other	Total Amount			
				Amount	Local Match	Amount				
Purchase rig	ght of way	2022	OTHER - LOCAL	\$0	\$0	\$107,900	\$107,900			
Constructio	'n	2023	TA - STATE	\$1,682,468	\$192,566	\$645,047	\$2,520,081			
FY 21-26 Totals			FY 21-26 Totals	\$1,682,468	\$192,566	\$752,947	\$2,627,981			
			Prior Years' Totals	\$0	\$0	\$962,209	\$962,209			
Estimated Project			stimated Project Cost (YOE\$)	\$1,682,468	\$192,566	\$1,715,156	\$3,590,190			



LEAD AGENCY		Portla	and								
PROJEC		Jade a	Jade and Montavilla Multi-modal Improvements								
Proje	ect IDs		Projec	t Description			Project Type				
ODOT KEY	20814		uct multi-modal improvements	••	•		Active				
MTIP ID	70884	and cor RFFA A	necting to the Jade District and ward)	d Montavilla Ne	ighborhood Ce	nters. (19-21	Transportation				
RTP ID	11572										
Pł	nase	Year	Fund Type	Federal	Minimum	Other	Total Amount				
				Amount	Local Match	Amount					
Purchase rig	ght of way	2021	TA - URBAN	\$193,075	\$22,098	\$170,977	\$386,150				
Other		2021	OTHER - LOCAL	\$0	\$0	\$50,000	\$50,000				
Constructio	n	2023	STBG-URBAN	\$1,768,475	\$202,410	\$3,069,907	\$5,040,792				
FY 21-26 Totals				\$1,961,550	\$224,508	\$3,290,884	\$5,476,942				
			Prior Years' Totals	\$1,158,450	\$132,590	\$1,025,859	\$2,316,899				
		E	stimated Project Cost (YOE\$)	\$3,120,000	\$357,098	\$4,316,743	\$7,793,841				

LEAD /	AGENCY	Portla	and							
PROJEC		Local	Local Traffic Signal Controller Replacement							
Proje	ect IDs		Projec	t Description			Project Type			
ODOT KEY TBD#3 Purchase Advanced Transportation Controllers (ATCs hard					hardware and	software) and	Transportation			
MTIP ID	71243	convert Portlan	ing the existing traffic signal tin d.	ning at 141 traf	fic signals throu	Ighout	System Management			
RTP ID	11103						Operations			
Ph	lase	Year	Fund Type	Federal Amount	Minimum Local Match	Other Amount	Total Amount			
Other		2022	STBG-URBAN	\$840,435	\$96,192	\$0	\$936,627			
FY 21-26 Totals				\$840,435	\$96,192	\$0	\$936,627			
		E	stimated Project Cost (YOE\$)	\$840,435	\$96,192	\$0	\$936,627			

LEAD	AGENCY	Portl	and					
PROJEC	CT NAME	N Willamette Blvd ATC: N Rosa Parks Ave - N Richmond Ave						
Proje	ect IDs		Projec	t Description			Project Type	
ODOT KEY	22133		uct/Enhance existing bike lanes	Active				
MTIP ID	71127		extend bike lanes from Ida to I e pedestrian safety and transit			ements to	Transportation	
RTP ID	11842			_				
Pł	nase	Year	Fund Type	Federal	Minimum	Other	Total Amount	
				Amount	Local Match	Amount		
Preliminary	engineering	2022	STBG-URBAN	\$1,185,333	\$135,667	\$0	\$1,321,000	
Purchase rig	ght of way	2024	STBG-URBAN	\$44,865	\$5,135	\$0	\$50,000	
Other		2024	STBG-URBAN	\$44,865	\$5,135	\$0	\$50,000	
Construction 2026 STBC		STBG-URBAN	\$3,180,937	\$364,072	\$1,139,991	\$4,685,000		
FY 21-26 Totals				\$4,456,000	\$510,009	\$1,139,991	\$6,106,000	
		E	Stimated Project Cost (YOE\$)	\$4,456,000	\$510,009	\$1,139,991	\$6,106,000	



LEAD AGENCY		Portl	Portland							
PROJE	CT NAME	NE 12	NE 122nd Ave Safety & Access: Beech - Wasco							
Proj	ect IDs		Projec	t Description			Project Type			
ODOT KEY	22134		uct new enhanced and marked	-			Active			
MTIP ID	71098		ento/ NE Brazee NE Broadway/ mah St. (Transit: ETC)	' NE Hancock St	and NE Wasco	St/NE	Transportation			
RTP ID	11868		· · · ·							
Pł	nase	Year	Fund Type	Federal	Minimum	Other	Total Amount			
				Amount	Local Match	Amount				
Preliminary	engineering	2022	STBG-URBAN	\$908,740	\$104,009	\$713,627	\$1,726,376			
Other		2024	STBG-URBAN	\$89,730	\$10,270	\$0	\$100,000			
Constructio	'n	2026	STBG-URBAN	\$3,545,230	\$405,767	\$713,627	\$4,664,624			
FY 21-26			FY 21-26 Totals	\$4,543,700	\$520,046	\$1,427,254	\$6,491,000			
		E	stimated Project Cost (YOE\$)	\$4,543,700	\$520,046	\$1,427,254	\$6,491,000			

LEAD AGENCY		Portla	and						
PROJEC	CT NAME	NE 12	NE 12th Ave Over I-84 & Union Pacific RR Bridge (Portland)						
Proje	ect IDs		Projec	t Description			Project Type		
ODOT KEY	21283		12th Ave over I-84 construct pr		-	•	Roadway and		
MTIP ID	71054	-	safety to the traveling motoris d by HB2017.	t and to meet o	urrect safety st	andards as	bridge		
RTP ID									
Pł	nase	Year	Fund Type	Federal	Minimum	Other	Total Amount		
				Amount	Local Match	Amount			
Constructio	n	2022	STBG - STATE	\$1,589,049	\$181,874	\$0	\$1,770,923		
FY 21-26 Totals			FY 21-26 Totals	\$1,589,049	\$181,874	\$0	\$1,770,923		
			Prior Years' Totals	\$368,181	\$42,140	\$0	\$410,321		
			stimated Project Cost (YOE\$)	\$1,957,230	\$224,014	\$0	\$2,181,244		

LEAD .	AGENCY	Portla	ind							
PROJE	CT NAME	NE Fre	NE Fremont St: 102nd Ave - 122nd Ave (Portland)							
Proj	ect IDs		Projec	t Description			Project Type			
ODOT KEY	21631		peed bumps to reduce vehicle	speeds to 30 N	1PH to improve	safety on this	Roadway and bridge			
MTIP ID	71185	section.	ion.							
RTP ID	12095									
Pł	nase	Year	Fund Type	Federal	Minimum	Other	Total Amount			
				Amount	Local Match	Amount				
Preliminary	engineering	2021	HSIP (92.22)	\$30,869	\$2,604	\$0	\$33,473			
Constructio	n	2023	HSIP (92.22)	\$135,515	\$11,433	\$0	\$146,948			
FY 21-26 Totals			\$166,384	\$14,037	\$0	\$180,421				
		E	stimated Project Cost (YOE\$)	\$166,384	\$14,037	\$0	\$180,421			



LEAD /	LEAD AGENCY		and						
PROJEC	CT NAME	NE Ha	NE Halsey Street Bike/Ped/Transit Improvements						
Proje	ect IDs		Projec	t Description			Project Type		
ODOT KEY	20813	-	mprovements intersection red		-	-	Roadway and		
MTIP ID	70880		crossings on NE Halsey betwee ath from the 82nd Ave. MAX sta			n 65th to	bridge		
RTP ID	11559			-	-				
Ph	lase	Year	Fund Type	Federal	Minimum	Other	Total Amount		
				Amount	Local Match	Amount			
Purchase rig	ght of way	2022	STBG-URBAN	\$147,320	\$16,861	\$0	\$164,181		
Other		2022	STBG-URBAN	\$44,865	\$5,135	\$0	\$50,000		
Constructio	n	2022	STBG-URBAN	\$1,071,762	\$122,668	\$2,485,309	\$3,679,739		
Constructio	n	2022	TA - URBAN	\$250,598	\$28,682	\$0	\$279,280		
			FY 21-26 Totals	\$1,514,545	\$173,346	\$2,485,309	\$4,173,200		
	Prior Years' Totals				\$96,034	\$0	\$935,089		
		E	stimated Project Cost (YOE\$)	\$2,353,600	\$269,380	\$2,485,309	\$5,108,289		

LEAD AGENCY		Portla	and							
PROJE	CT NAME	NE Kil	NE Killingsworth St: MLK Jr Blvd - 33rd Ave (Portland)							
Proj	ect IDs		Projec	t Description			Project Type			
ODOT KEY	21626		stall pedestrian crossing islands to improve safety by reducing crossing distances Roads							
MTIP ID	71180		wing pedestrians to cross one e pedestrian signals to increase			ne. Install	bridge			
RTP ID	11846									
Pł	nase	Year	Fund Type	Federal Amount	Minimum Local Match	Other Amount	Total Amount			
Preliminary	engineering	2021	HSIP (92.22)	\$64,995	\$5,483	\$0	\$70,478			
Constructio	n	2023	HSIP (92.22)	\$314,834	\$26,560	\$0	\$341,394			
FY 21-26 Totals			\$379,829	\$32,043	\$0	\$411,872				
	Estimated Project Cost (YOE\$)				\$32,043	\$0	\$411,872			

LEAD	AGENCY	Portl	and					
PROJEC	CT NAME	NE M	NE MLK Blvd Safety & Access to Transit: Cook-Bighland					
Proje	ect IDs		Projec	t Description			Project Type	
ODOT KEY	22135	Constr	uct pedestrian crossing and inte	ersection chann	elization impro	ovements on	Active	
MTIP ID	71090		KBIvd at various locations betw Ipgrades at NE Fremont and NE		•		Transportation	
RTP ID	10302	at both	intersection	-				
Pł	nase	Year	Fund Type	Federal	Minimum	Other	Total Amount	
				Amount	Local Match	Amount		
Preliminary	engineering	2022	STBG-URBAN	\$987,030	\$112,970	\$0	\$1,100,000	
Purchase rig	ght of way	2024	STBG-URBAN	\$78,065	\$8,935	\$0	\$87,000	
Other		2024	STBG-URBAN	\$44,865	\$5,135	\$0	\$50,000	
Constructio	n	2026	STBG-URBAN	\$1,513,040	\$173,174	\$1,799,786	\$3,486,000	
FY 21-26 Totals				\$2,623,000	\$300,214	\$1,799,786	\$4,723,000	
		E	Estimated Project Cost (YOE\$)	\$2,623,000	\$300,214	\$1,799,786	\$4,723,000	



LEAD A	AGENCY	Portl	and						
PROJECT NAME		NW T	NW Thurman St Over Macleay Park						
Proje	ect IDs		Projec	t Description			Project Type		
ODOT KEY	20384	Paint t	he bridge to extend the life of t	he structure.			Roadway and		
MTIP ID	70960						bridge		
RTP ID									
Ph	lase	Year	Fund Type	Federal	Minimum	Other	Total Amount		
				Amount	Local Match	Amount			
Construction	n	2022	STBG - STATE	\$3,907,149	\$447,191	\$0	\$4,354,340		
			FY 21-26 Totals	\$3,907,149	\$447,191	\$0	\$4,354,340		
			Prior Years' Totals	\$476,421	\$54,529	\$0	\$530,950		
		E	Estimated Project Cost (YOE\$)	\$4,383,570	\$501,720	\$0	\$4,885,290		

LEAD	AGENCY	Portl	Portland						
PROJEC		OR99	W/Barbur Blvd Area: Sidewalk	Infill Projects					
Proje	ect IDs		Projec	t Description			Project Type		
ODOT KEY	21407	Comple	ete sidewalk projects at multipl	Pedestrian					
MTIP ID	71060		Blvd) install flashing lights at th St to create a safer environmen						
RTP ID	11564		ortation corridor		-				
Ph	nase	Year	Fund Type	Federal	Minimum	Other	Total Amount		
				Amount	Local Match	Amount			
Constructio	n	2021	STBG-URBAN	\$1,316,776	\$150,711	\$0	\$1,467,487		
	FY 21-26 Totals \$1,316,776 \$150,711 \$					\$0	\$1,467,487		
			Prior Years' Totals \$422,628			\$0	\$471,000		
		E	Estimated Project Cost (YOE\$) \$1,739,404 \$199,083 \$0 \$1,938,				\$1,938,487		

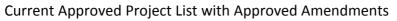
LEAD	AGENCY	Portl	and							
PROJE	CT NAME	Red E	Red Electric Trail: SW Bertha - SW Capitol Hwy							
Proj	ect IDs		Projec	t Description			Project Type			
ODOT KEY	17268		e east-west route for pedestria	Trail						
MTIP ID	70005	street t	rail and relocate water line as p	bart of project s	cope.					
RTP ID	10354	_								
Pł	nase	Year	Fund Type	Federal	Minimum	Other	Total Amount			
				Amount	Local Match	Amount				
Constructio	n	2021	STP	\$196,160	\$22,451	\$0	\$218,611			
Constructio	n	2021	CMAQ	\$1,359,410	\$155,591	\$0	\$1,515,001			
Constructio	n	2021	OTHER	\$0	\$0	\$1,727,616	\$1,727,616			
			FY 21-26 Totals	\$1,555,570	\$178,042	\$1,727,616	\$3,461,228			
			Prior Years' Totals	\$576,644	\$65,999	\$428,271	\$1,070,914			
		E	stimated Project Cost (YOE\$)	\$2,132,214	\$244,041	\$2,155,887	\$4,532,142			



LEAD	AGENCY	Portla	and							
PROJEC	CT NAME	SE Be	SE Belmont St: 7th Ave - 34th Ave (Portland)							
Project IDs			Projec	t Description			Project Type			
ODOT KEY	21627	Install I	ighting at 21 intersections to in	nprove visibility	and safety.		Roadway and			
MTIP ID	71181	_					bridge			
RTP ID	12095									
Pł	nase	Year	Fund Type	Federal	Minimum	Other	Total Amount			
				Amount	Local Match	Amount				
Preliminary	engineering	2021	HSIP (92.22)	\$48,902	\$4,126	\$0	\$53,028			
Constructio	n	2023	HSIP (92.22)	\$214,467	\$18,093	\$0	\$232,560			
	FY 21-26 Totals			\$263,369	\$22,219	\$0	\$285,588			
	Estimated Project Cost (YOE\$)				\$22,219	\$0	\$285,588			

LEAD AGENCY		Portla	Portland							
PROJE	CT NAME	SE Divi	SE Division St: 148th Ave - 174th Ave (Portland)							
Proj	Project IDs		Projec	t Description			Project Type			
ODOT KEY	21629		existing two-way left turn lan	edian to improv	e safety on	Roadway and				
MTIP ID	71183	this secti	ion.				bridge			
RTP ID	12095	_								
Pł	nase	Year	Fund Type	Federal Amount	Minimum Local Match	Other Amount	Total Amount			
Preliminary	engineering	2021	HSIP (92.22)	\$444,883	\$37,532	\$0	\$482,415			
Constructio	n	2023	HSIP (92.22)	\$1,949,044	\$164,428	\$0	\$2,113,472			
FY 21-26 Totals				\$2,393,927	\$201,960	\$0	\$2,595,887			
	Estimated Project Cost (YOE\$)				\$201,960	\$0	\$2,595,887			

LEAD	AGENCY	Portla	and	Portland							
PROJEC	CT NAME	SE Fla	SE Flavel St at 72nd Ave (Portland)								
Proje	ect IDs		Projec	t Description			Project Type				
ODOT KEY	21635		Rebuild the traffic signal adding left turn capability and add lighting to improve								
MTIP ID	71189	safety a	t this intersection.				bridge				
RTP ID	12095										
Pł	nase	Year	Fund Type	Federal	Minimum	Other	Total Amount				
				Amount	Local Match	Amount					
Preliminary	engineering	2021	HSIP (92.22)	\$164,154	\$13,849	\$0	\$178,003				
Constructio	n	2023	HSIP (92.22)	\$776,826	\$65 <i>,</i> 536	\$0	\$842,362				
FY 21-26 Totals				\$940,980	\$79,385	\$0	\$1,020,365				
	Estimated Project Cost (YOE\$)				\$79,385	\$0	\$1,020,365				





LEAD AGENCY		Portla	Portland							
PROJEC	CT NAME	SE Foster Rd: Barbara Welch Rd - Jenne Rd (Portland)								
Proje	ect IDs		Projec	t Description			Project Type			
ODOT KEY	21622	Install r	umble strips on this section of	Roadway and						
MTIP ID	71176						bridge			
RTP ID	11860									
Pł	nase	Year	Fund Type	Federal	Minimum	Other	Total Amount			
				Amount	Local Match	Amount				
Preliminary	engineering	2021	HSIP (92.22)	\$28,749	\$2,425	\$0	\$31,174			
Constructio	n	2023	HSIP (92.22)	\$128,434	\$10,835	\$0	\$139,269			
FY 21-26 Totals			\$157,183	\$13,260	\$0	\$170,443				
		E	stimated Project Cost (YOE\$)	\$157,183	\$13,260	\$0	\$170,443			

LEAD	AGENCY	Portla	and							
PROJEC	CT NAME	SE Gla	SE Gladstone St at Cesar Chavez Blvd (Portland)							
Proje	Project IDs		Projec	t Description			Project Type			
ODOT KEY					er heads and b	ackplates to	Roadway and			
MTIP ID	71188	improve	e safety at this intersection.		bridge					
RTP ID	12095									
Pł	nase	Year	Fund Type	Federal Amount	Minimum Local Match	Other Amount	Total Amount			
Preliminary	engineering	2021	HSIP (92.22)	\$167,598	\$14,139	\$0	\$181,737			
Constructio	n	2023	HSIP (92.22)	\$734,251	\$61,944	\$0	\$796,195			
		FY 21-26 Totals	\$901,849	\$76 <i>,</i> 083	\$0	\$977,932				
			stimated Project Cost (YOE\$)	\$901,849	\$76,083	\$0	\$977,932			

LEAD AGENCY		Portla	Portland							
PROJEC	CT NAME	SE Mt Scott Blvd: 101st Ave - 104th Ave (Portland)								
Proje	ect IDs		Projec	t Description			Project Type			
ODOT KEY	21620		guardrail and reflective delinea	Roadway and						
MTIP ID	71174	sarety c	on this section.		bridge					
RTP ID	12095									
Ph	nase	Year	Fund Type	Federal	Minimum	Other	Total Amount			
				Amount	Local Match	Amount				
Preliminary	engineering	2021	HSIP (92.22)	\$16,492	\$1,391	\$0	\$17,883			
Constructio	n	2023	HSIP (92.22)	\$73,829	\$6,228	\$0	\$80,057			
FY 21-26 Totals				\$90,321	\$7,619	\$0	\$97,940			
		E	stimated Project Cost (YOE\$)	\$90,321	\$7,619	\$0	\$97,940			



LEAD AGENCY		Portla	and					
PROJEC	CT NAME	SE Stark St: 148th Ave - 162nd Ave (Portland)						
Project IDs			Projec	t Description			Project Type	
ODOT KEY 21630 Convert existing two-way left turn lane				e to a raised me	edian to improv	e safety on	Roadway and	
MTIP ID	71184	this sec	tion.	bridge				
RTP ID	12095							
Pł	nase	Year	Fund Type	Federal	Minimum	Other	Total Amount	
				Amount	Local Match	Amount		
Preliminary	engineering	2021	HSIP (92.22)	\$241,415	\$20,367	\$0	\$261,782	
Constructio	n	2023	HSIP (92.22)	\$1,057,646	\$89,227	\$0	\$1,146,873	
FY 21-26 Tota			FY 21-26 Totals	\$1,299,061	\$109,594	\$0	\$1,408,655	
Estimated Project Cost (YOE\$)				\$1,299,061	\$109,594	\$0	\$1,408,655	

LEAD	AGENCY	Port	and						
PROJEC	CT NAME	Stark & Washington Safety: SE 92nd Ave - SE 109th Ave							
Proje	ect IDs		Projec	t Description			Project Type		
ODOT KEY	22138		uct protected bike lanes protec	Active					
MTIP ID	71091		to improve transit operations a e and signal controllerupgrades	-		-	Transportation		
RTP ID	10319								
Phase Year Fund Type				Federal Amount	Minimum Local Match	Other Amount	Total Amount		
Preliminary	engineering	2022	STBG-URBAN	\$585,040	\$66,960	\$0	\$652,000		
Purchase rig	ght of way	2024	STBG-URBAN	\$404,682	\$46,318	\$0	\$451,000		
Other		2024	STBG-URBAN	\$44,865	\$5,135	\$0	\$50,000		
Constructio	n	2026	STBG-URBAN	\$4,297,413	\$491,858	\$589,729	\$5,379,000		
			FY 21-26 Totals	\$5,332,000	\$610,271	\$589,729	\$6,532,000		
		E	stimated Project Cost (YOE\$)	\$5,332,000	\$610,271	\$589,729	\$6,532,000		

LEAD A	AGENCY	Portl					
PROJEC	CT NAME	SW B	arbur Blvd: SW Caruthers St - S	W Capitol Hwy			
Proje	ect IDs		Projec	t Description			Project Type
ODOT KEY	18316		e preliminary advanced and fina			. ,	Transportation
MTIP ID	70653		s moving one (1) CCTV camera iber Optic cable along Barbur B			0	System Management
RTP ID		just sou	ith of				Operations
Ph	nase	Year	Fund Type	Federal	Minimum	Other	Total Amount
				Amount	Local Match	Amount	
Construction	n	2023	STP	\$449,242	\$51 <i>,</i> 418	\$0	\$500,660
FY 21-26 Totals \$449,242 \$51,						\$0	\$500,660
			Prior Years' Totals	\$80,757	\$9,243	\$0	\$90,000
		E	Estimated Project Cost (YOE\$)	\$529,999	\$60,661	\$0	\$590,660



LEAD AGENCY		Portla	and						
PROJEC	CT NAME	SW Sh	SW Shattuck Rd at OR10 (Portland)						
Proje	ect IDs		Projec	t Description			Project Type		
ODOT KEY	21633		I traffic signal to increase visibi			signal heads	Roadway and		
MTIP ID	71187	and pha	ases on Shattuck Road to impro	ive safety at thi	s intersection.		bridge		
RTP ID	12095								
Pł	nase	Year	Fund Type	Federal	Minimum	Other	Total Amount		
				Amount	Local Match	Amount			
Preliminary	engineering	2021	HSIP (92.22)	\$180,655	\$15,241	\$0	\$195,896		
Purchase rig	ght of way	2022	HSIP (92.22)	\$33,764	\$2,848	\$0	\$36,612		
Constructio	n	2024	HSIP (92.22)	\$833,893	\$70,350	\$0	\$904,243		
FY 21-26 Totals				\$1,048,312	\$88,439	\$0	\$1,136,751		
		E	stimated Project Cost (YOE\$)	\$1,048,312	\$88,439	\$0	\$1,136,751		

LEAD	LEAD AGENCY		ind							
PROJEC	CT NAME	W Bur	W Burnside at SW St Clair Ave (Portland)							
Project IDs			Projec	t Description			Project Type			
ODOT KEY	21624	Install a	e pedestrian hybrid beacon to i	Roadway and						
MTIP ID	71178	-	bridg							
RTP ID	10250									
Pł	nase	Year	Fund Type	Federal Amount	Minimum Local Match	Other Amount	Total Amount			
Preliminary	engineering	2021	HSIP (92.22)	\$105,712	\$8,918	\$0	\$114,630			
Constructio	n	2023	HSIP (92.22)	\$463,176	\$39,075	\$0	\$502,251			
FY 21-26 Totals			\$568,888	\$47,993	\$0	\$616,881				
		E	stimated Project Cost (YOE\$)	\$568,888	\$47,993	\$0	\$616,881			

LEAD /	AGENCY	Sher	wood						
PROJEC		Ceda	Cedar Creek/Tonquin Trail: OR99W - SW Pine St						
Project IDs			Projec	t Description			Project Type		
ODOT KEY	18026	Constr	uct a multi-modal travel corrido	or within Sherw	ood between C	R99W and	Trail		
MTIP ID	70480	SW Pin	e Street.						
RTP ID	10701								
Ph	nase	Year	Fund Type	Federal	Minimum	Other	Total Amount		
				Amount	Local Match	Amount			
Constructio	n	2021	CMAQ	\$3,750,893	\$429,306	\$0	\$4,180,199		
FY 21-26 Totals			\$3,750,893	\$429,306	\$0	\$4,180,199			
			Prior Years' Totals	\$1,208,501	\$138,318	\$0	\$1,346,819		
			stimated Project Cost (YOE\$)	\$4,959,394	\$567,624	\$0	\$5,527,018		



LEAD AGENCY		SMA	RT						
PROJEC		SMA	SMART Bus and Bus Facilities (Capital) 2019						
Proje	ect IDs		Projec	t Description			Project Type		
ODOT KEY	20869		Γ's 5339 program supports the r	•					
MTIP ID	70899		ind related equipment and to co 's schedule scheduling software						
RTP ID	12097	amenit	ies vehicle replacement						
Pł	nase	Year	Fund Type	Federal	Minimum	Other	Total Amount		
				Amount	Local Match	Amount			
Transit		2021	5339 FTA Bus & Bus Facilities	\$70,000	\$17,500	\$0	\$87,500		
FY 21-26 Totals				\$70,000	\$17,500	\$0	\$87,500		
		E	Estimated Project Cost (YOE\$)	\$70,000	\$17,500	\$0	\$87,500		

LEAD	AGENCY	SMA	RT							
PROJEC	CT NAME	SMA	SMART Bus and Bus Facilities (Capital) 2020							
Proje	Project IDs		Project	Description			Project Type			
ODOT KEY	20870		rts replacement/rehab of buses							
MTIP ID	70900		ed facilities such as SMART's schedule scheduling software procurement rades to bus stop amenities such as bus shelters and signs and bus/support							
RTP ID	12097	vehicle	chicle replacement needs.							
Ph	nase	Year	Fund Type	Federal	Minimum	Other	Total Amount			
				Amount	Local Match	Amount				
Transit		2021	5339 FTA Bus & Bus Facilities	\$74,995	\$18,749	\$0	\$93,744			
FY 21-26 Total			FY 21-26 Totals	\$74,995	\$18,749	\$0	\$93,744			
		E	Estimated Project Cost (YOE\$)	\$74,995	\$18,749	\$0	\$93,744			

LEAD AGENCY		SMA	SMART							
PROJEC	CT NAME	SMA	SMART Bus and Bus Facilities (Capital) 2021							
Proje	Project IDs		Projec	t Description			Project Type			
ODOT KEY	20871	Bus an	d Bus Facility Upgrades		Transit					
MTIP ID	70901									
RTP ID		-								
Pł	nase	Year	Fund Type	Federal Amount	Minimum Local Match	Other Amount	Total Amount			
Transit		2021	5339 FTA Bus & Bus Facilities	\$80,000	\$20,000	\$0	\$100,000			
FY 21-26 Totals				\$80,000	\$20,000	\$0	\$100,000			
		E	Estimated Project Cost (YOE\$)	\$80,000	\$20,000	\$0	\$100,000			



LEAD AGENCY		SMA	SMART							
PROJEC	T NAME	SMA	SMART Bus and Bus Facilities (Capital) 2022							
Proje	ect IDs		Project	t Description			Project Type			
ODOT KEY	22191	Bus an	d Bus Facility Upgrades				Transit			
MTIP ID	71139									
RTP ID										
Ph	ase	Year	Fund Type	Federal	Minimum	Other	Total Amount			
				Amount	Local Match	Amount				
Transit		2022	5339 FTA Bus & Bus Facilities	\$80,000	\$20,000	\$0	\$100,000			
FY 21-26 Tot				\$80,000	\$20,000	\$0	\$100,000			
		E	Estimated Project Cost (YOE\$)	\$80,000	\$20,000	\$0	\$100,000			

LEAD	LEAD AGENCY		RT						
PROJEC	PROJECT NAME		RT Bus and Bus Facilities (Capita	al) 2023					
Proje	ect IDs		Project	t Description			Project Type		
ODOT KEY	22194	Bus an	d Bus Facility Upgrades		Transit				
MTIP ID	71140								
RTP ID									
Ph	nase	Year	Fund Type	Federal	Minimum	Other	Total Amount		
				Amount	Local Match	Amount			
Transit		2023	5339 FTA Bus & Bus Facilities	\$80,000	\$20,000	\$0	\$100,000		
FY 21-26 Totals				\$80,000	\$20,000	\$0	\$100,000		
		E	Estimated Project Cost (YOE\$)	\$80,000	\$20,000	\$0	\$100,000		

LEAD AGENCY		SMA	RT	SMART							
PROJEC	CT NAME	SMA	SMART Bus and Bus Facilities (Capital) 2024								
Proje	ect IDs		Projec	t Description			Project Type				
ODOT KEY	22197	Bus an	d Bus Facility Upgrades		Transit						
MTIP ID	71141	_									
RTP ID											
Pł	nase	Year	Fund Type	Federal Amount	Minimum Local Match	Other Amount	Total Amount				
Transit		2024	5339 FTA Bus & Bus Facilities	\$80,000	\$20,000	\$0	\$100,000				
FY 21-26 Totals				\$80,000	\$20,000	\$0	\$100,000				
			Estimated Project Cost (YOE\$)	\$80,000	\$20,000	\$0	\$100,000				



LEAD /	AGENCY	SMA	SMART						
PROJEC	CT NAME	SMAF	SMART Bus Purchase/PM/Amenities and Technology 2020						
Proje	ect IDs		Projec	t Description			Project Type		
ODOT KEY 20873 Maintenance and Bus Fleet Replacement and Software							Transit		
MTIP ID	70903								
RTP ID	11109								
Ph	nase	Year	Fund Type	Federal	Minimum	Other	Total Amount		
				Amount	Local Match	Amount			
Transit		2021	5307	\$417,404	\$104,351	\$0	\$521,755		
FY 21-26 Totals			\$417,404	\$104,351	\$0	\$521,755			
	Estimated Project Cost (YOE\$)				\$104,351	\$0	\$521,755		

LEAD	AGENCY	SMA	RT								
PROJE	PROJECT NAME		SMART Bus Purchase/PM/Amenities and Technology 2021								
Proj	ect IDs		Projec	t Description			Project Type				
ODOT KEY	20874	Mainte	nance and Bus Fleet Replaceme	ent and Softwa	re		Transit				
MTIP ID	70904										
RTP ID											
Pł	nase	Year	Fund Type	Federal Amount	Minimum Local Match	Other Amount	Total Amount				
Transit		2021	5307	\$298,758	\$74,690	\$0	\$373,448				
FY 21-26 Totals				\$298,758	\$74,690	\$0	\$373,448				
		E	stimated Project Cost (YOE\$)	\$298,758	\$74,690	\$0	\$373,448				

LEAD AGENCY		SMA	SMART							
PROJE	CT NAME	SMAF	SMART Bus Purchase/PM/Amenities and Technology 2022							
Proj	ect IDs		Projec	t Description			Project Type			
ODOT KEY	22192	Mainte	nance and Bus Fleet Replaceme		Transit					
MTIP ID	71144	-								
RTP ID		_								
Pł	nase	Year	Fund Type	Federal	Minimum	Other	Total Amount			
				Amount	Local Match	Amount				
Transit		2022	5307 (FF91 - 80/20)	\$298,758	\$74,690	\$0	\$373,448			
FY 21-26 Totals				\$298,758	\$74,690	\$0	\$373,448			
		E	stimated Project Cost (YOE\$)	\$298,758	\$74,690	\$0	\$373,448			



LEAD /	LEAD AGENCY		SMART							
PROJEC	CT NAME	SMAR	SMART Bus Purchase/PM/Amenities and Technology 2023							
Proje	Project IDs		Project	t Description			Project Type			
ODOT KEY 22195 Maintenance and Bus Fleet Replacement and Software							Transit			
MTIP ID	71145									
RTP ID										
Ph	nase	Year	Fund Type	Federal	Minimum	Other	Total Amount			
				Amount	Local Match	Amount				
Transit		2023	5307 (FF91 - 80/20)	\$298,758	\$74,690	\$0	\$373,448			
FY 21-26			FY 21-26 Totals	\$298,758	\$74,690	\$0	\$373,448			
		E	stimated Project Cost (YOE\$)	\$298,758	\$74,690	\$0	\$373,448			

LEAD AGENCY PROJECT NAME		SMAF	RT					
		SMAR	SMART Bus Purchase/PM/Amenities and Technology 2024					
Proj	ect IDs		Project	t Description			Project Type	
ODOT KEY	22198	Mainte	nance and Bus Fleet Replaceme	ent and Softwa	re		Transit	
MTIP ID	71146							
RTP ID								
Pł	Phase		Fund Type	Federal Amount	Minimum Local Match	Other Amount	Total Amount	
Transit		2024	5307 (FF91 - 80/20)	\$298,758	\$74,690	\$0	\$373,448	
			FY 21-26 Totals	\$298,758	\$74,690	\$0	\$373,448	
		E	stimated Project Cost (YOE\$)	\$298,758	\$74,690	\$0	\$373,448	

LEAD AGENCY		SMART							
PROJECT NAME		SMAF	SMART Senior and Disabled Program (2019)						
Proje	ect IDs		Projec	t Description			Project Type		
ODOT KEY	20866		e ADA paratransit services to im	•					
MTIP ID	70896		with disabilities such as Dial-A-Bide services RideWise Travel Training operating shared-Ede service for disabled people maintaining ADA buses and vans etc.						
RTP ID	11327								
Ph	nase	Year	Fund Type	Federal	Minimum	Other	Total Amount		
				Amount	Local Match	Amount			
Transit	Transit		5310 (80/20)	\$41,000	\$10,250	\$0	\$51,250		
			FY 21-26 Totals	\$41,000	\$10,250	\$0	\$51,250		
	Estimated Project Cost (YOE\$)				\$10,250	\$0	\$51,250		



LEAD AGENCY		SMART							
PROJEC	PROJECT NAME		SMART Senior and Disabled Program (2020)						
Proje	ect IDs		Projec	t Description			Project Type		
ODOT KEY	20867		rovide ADA paratransit services to improve mobility for seniors and individuals						
MTIP ID	70897		/ith disabilities such as Dial‪‮ide services RideWise Travel Training perating sharedâ€@de service for disabled people maintaining ADA buses and						
RTP ID	11327	-	vans etc.						
Pł	nase	Year	Fund Type	Federal	Minimum	Other	Total Amount		
				Amount	Local Match	Amount			
Transit		2021	5310 (80/20)	\$41,000	\$10,250	\$0	\$51,250		
			FY 21-26 Totals	\$41,000	\$10,250	\$0	\$51,250		
Estimated Project Cost (YOE\$)				\$41,000	\$10,250	\$0	\$51,250		

LEAD AGENCY PROJECT NAME		SMA	RT					
		SMAF	SMART Senior and Disabled Program (2021)					
Proje	ect IDs		Projec	t Description			Project Type	
ODOT KEY	20868	Service	s and Facility Improvements for	r Elderly and Di	sabled Custome	ers	Transit	
MTIP ID	70898							
RTP ID								
Pł	Phase		Fund Type	Federal Amount	Minimum Local Match	Other Amount	Total Amount	
Transit		2021	5310 (80/20)	\$41,000	\$10,250	\$0	\$51,250	
			FY 21-26 Totals	\$41,000	\$10,250	\$0	\$51,250	
				4	4	4	4	
		E	stimated Project Cost (YOE\$)	\$41,000	\$10,250	\$0	\$51,250	

LEAD AGENCY		SMART							
PROJECT NAME		SMAF	SMART Senior and Disabled Program (2022)						
Proje	ect IDs		Projec	t Description			Project Type		
ODOT KEY	22190	Service	s and Facility Improvements fo	r Elderly and Di	sabled Custome	ers	Transit		
MTIP ID	71134								
RTP ID									
Ph	nase	Year	Fund Type	Federal	Minimum	Other	Total Amount		
				Amount	Local Match	Amount			
Transit		2022	5310 (80/20)	\$41,000	\$10,250	\$0	\$51,250		
			FY 21-26 Totals	\$41,000	\$10,250	\$0	\$51,250		
		E	stimated Project Cost (YOE\$)	\$41,000	\$10,250	\$0	\$51,250		



LEAD AGENCY		SMART							
PROJECT NAME		SMAR	SMART Senior and Disabled Program (2023)						
Proje	ect IDs		Projec	t Description			Project Type		
ODOT KEY	22193	Service	s and Facility Improvements for	r Elderly and Di	sabled Custome	ers	Transit		
MTIP ID	71135	-							
RTP ID									
Ph	ase	Year	Fund Type	Federal	Minimum	Other	Total Amount		
				Amount	Local Match	Amount			
Transit		2023	5310 (80/20)	\$41,000	\$10,250	\$0	\$51,250		
			FY 21-26 Totals	\$41,000	\$10,250	\$0	\$51,250		
		E	stimated Project Cost (YOE\$)	\$41,000	\$10,250	\$0	\$51,250		

LEAD AGENCY PROJECT NAME		SMA	RT					
		SMAF	SMART Senior and Disabled Program (2024)					
Proj	ect IDs		Projec	t Description			Project Type	
ODOT KEY	22196	Service	s and Facility Improvements for	r Elderly and Di	sabled Custome	ers	Transit	
MTIP ID	71136							
RTP ID								
Pł	Phase		Fund Type	Federal Amount	Minimum Local Match	Other Amount	Total Amount	
Transit		2024	5310 (80/20)	\$41,000	\$10,250	\$0	\$51,250	
			FY 21-26 Totals	\$41,000	\$10,250	\$0	\$51,250	
		E	stimated Project Cost (YOE\$)	\$41,000	\$10,250	\$0	\$51,250	

LEAD AGENCY		Tigar	Tigard							
PROJECT NAME		Fanno	Fanno Crk Trail: Woodard Pk to Bonita Rd/85th Ave - Tualatin BR							
Proje	Project IDs		Project Description							
ODOT KEY	19327		Project Description Project Type This project will construct four sections of the Fanno Creek Trail from Woodward Trail Park to Bonita Road and 85th Avenue to Tualatin River Bridge in Tigard. Trail							
MTIP ID	70690	Park to								
RTP ID	10766									
Ph	nase	Year	Fund Type	Federal	Minimum	Other	Total Amount			
				Amount	Local Match	Amount				
Constructio	n	2021	OTHER - LOCAL	\$0	\$0	\$2,436,637	\$2,436,637			
Constructio	n	2021	CMAQ	\$3,000,000	\$343,363	\$0	\$3,343,363			
			FY 21-26 Totals	\$3,000,000	\$343,363	\$2,436,637	\$5,780,000			
			Prior Years' Totals	\$1,401,236	\$160,378	\$100,000	\$1,661,614			
	Estimated Project Cost (YOE\$) \$4,401,236 \$503,741 \$2,536,637									



LEAD AGENCY		Tigaro	t								
PROJE	CT NAME	North	North Dakota Street: Fanno Creek Bridge								
Proj	ect IDs		Projec	t Description			Project Type				
ODOT KEY	20488	Constru	uct a new single span bridge on	the same align	ment. Raise the	e vertical	Roadway and				
MTIP ID	70979	grade lii	ne to improve site distance app	proaching the ra	ailroad crossing		bridge				
RTP ID											
Pł	nase	Year	Fund Type	Federal	Minimum	Other	Total Amount				
				Amount	Local Match	Amount					
Purchase rig	ght of way	2022	AC-STBGS	\$385,839	\$44,161	\$0	\$430,000				
Constructio	'n	2023	AC-STBGS	\$2,170,524	\$248,426	\$907,940	\$3,326,890				
FY 21-26 Totals			FY 21-26 Totals	\$2,556,363	\$292,587	\$907,940	\$3,756,890				
Prior Years' Totals				\$1,435,680	\$164,320	\$0	\$1,600,000				
Estimated Project Cost (YOE\$)				\$3,992,043	\$456,907	\$907,940	\$5,356,890				

LEAD AGENCY		Tigar	Tigard						
PROJEC	CT NAME	Red R	Red Rock Creek Tr Alignment Study: Fanno Ck Tr-SW 64th						
Proje	ect IDs		Projec	t Description			Project Type		
ODOT KEY	22136		nent the Red Rock Trail alignme	•	•		Active		
MTIP ID	71100		i4th Street (approximately 2 mi ents easement requirements de				Transportation		
RTP ID	12008		·						
Pł	nase	Year	Fund Type	Federal Amount	Minimum Local Match	Other Amount	Total Amount		
Planning		2022	STBG-URBAN	\$314,055	\$35,945	\$0	\$350,000		
FY 21-26 Totals				\$314,055	\$35,945	\$0	\$350,000		
		E	stimated Project Cost (YOE\$)	\$314,055	\$35,945	\$0	\$350,000		

LEAD /	AGENCY	TriM	et						
PROJEC		5307	5307 Mass Transit Vehicle Replacement - FY 2020						
Proje	ect IDs		Projec	t Description			Project Type		
ODOT KEY	22363 The ODOT funding program will fund 3 replacement buses for TriMet to help						Transit		
MTIP ID	71232	ensure	the fleet is maintained in good	condition					
RTP ID	10928								
Ph	nase	Year	Fund Type	Federal	Minimum	Other	Total Amount		
				Amount	Local Match	Amount			
Transit		2021	STBG - STATE	\$1,564,939	\$179,114	\$0	\$1,744,053		
FY 21-26 Totals				\$1,564,939	\$179,114	\$0	\$1,744,053		
		E	Stimated Project Cost (YOE\$)	\$1,564,939	\$179,114	\$0	\$1,744,053		



LEAD /	AGENCY	TriMe	TriMet							
PROJEC	CT NAME	Bus a	Bus and Rail Preventive Maintenance (RFFA-2021)							
Proje	ect IDs		Projec	t Description			Project Type			
ODOT KEY	ODOT KEY 20842 Capital Maintenance For Bus and Rail (Regional Flexible Fund Allocation Fund									
MTIP ID	70928	Exchan	ge)							
RTP ID										
Ph	nase	Year	Fund Type	Federal	Minimum	Other	Total Amount			
				Amount	Local Match	Amount				
Transit		2021	STBG-URBAN	\$2,506,749	\$286,909	\$0	\$2,793,658			
FY 21-26 Totals \$2,5					\$286,909	\$0	\$2,793,658			
		E	stimated Project Cost (YOE\$)	\$2,506,749	\$286,909	\$0	\$2,793,658			

LEAD	AGENCY	TriM	et								
PROJEC	CT NAME	Electi	Electric Bus Purchase (Metro Fund Exchange)								
Proje	ect IDs		Projec	t Description			Project Type				
ODOT KEY	22188	Alterna	ative Fuel Transit Buses	Transit							
MTIP ID	71217										
RTP ID											
Ph	nase	Year	Fund Type	Federal	Minimum	Other	Total Amount				
				Amount	Local Match	Amount					
Transit		2023	CMAQ - URBAN	\$4,946,372	\$566,134	\$0	\$5,512,506				
FY 21-26 Totals				\$4,946,372	\$566,134	\$0	\$5,512,506				
		E	Estimated Project Cost (YOE\$)	\$4,946,372	\$566,134	\$0	\$5,512,506				

LEAD /	AGENCY	TriMe	TriMet							
PROJEC	CT NAME	HCT a	nd Project Development Bond	Payment (FFY	2021)					
Proje	ect IDs		Projec	t Description			Project Type			
ODOT KEY	20834		nd payment for 2020. Amount				Transit			
MTIP ID	70921		ion 08-3942 and 10-4185 17-48 90000 for 2021.	300 17-4848 WN	ich provide the	tederal total				
RTP ID										
Ph	nase	Year	Fund Type	Federal	Minimum	Other	Total Amount			
				Amount	Local Match	Amount				
Transit		2021	CMAQ - URBAN	\$11,000,000	\$1,258,999	\$0	\$12,258,999			
Transit		2021	STBG-URBAN	\$10,390,000	\$1,189,182	\$0	\$11,579,182			
			FY 21-26 Totals	\$21,390,000	\$2,448,181	\$0	\$23,838,181			
		E	stimated Project Cost (YOE\$)	\$21,390,000	\$2,448,181	\$0	\$23,838,181			



LEAD	LEAD AGENCY		t							
PROJE	CT NAME	HCT ar	HCT and Project Development Bond Payment (FFY 2022)							
Project IDs			Projec	ct Description			Project Type			
ODOT KEY	22148	Paymer	nt to a high capacity transit (He	CT) and project	development be	ond	Transit			
MTIP ID	71121	administ	tered by TriMet.							
RTP ID										
PI	hase	Year	Fund Type	Federal	Minimum	Other	Total Amount			
				Amount	Local Match	Amount				
Other		2022	CMAQ - URBAN	\$11,000,000	\$1,258,999	\$0	\$12,258,999			
Other		2022	STBG-URBAN	\$10,830,000	\$1,239,542	\$0	\$12,069,542			
			FY 21-26 Totals	\$21,830,000	\$2,498,541	\$0	\$24,328,541			
		Es	stimated Project Cost (YOE\$)	\$21,830,000	\$2,498,541	\$0	\$24,328,541			

LEAD AGENCY		TriMe	TriMet							
PROJEC		HCT and Project Development Bond Payment (FFY 2023)								
Proje	ect IDs		Projec	ct Description			Project Type			
ODOT KEY	22149	Paymer	nt to a high capacity transit (H	CT) and project	development b	ond	Transit			
MTIP ID	71122	adminis	tered by TriMet.							
RTP ID										
Pł	nase	Year	Fund Type	Federal Amount	Minimum Local Match	Other Amount	Total Amount			
Other		2023	STBG-URBAN	\$10,840,000	\$1,240,687	\$0	\$12,080,687			
Other		2023	CMAQ - URBAN	\$11,000,000	\$1,258,999	\$0	\$12,258,999			
			FY 21-26 Totals	\$21,840,000	\$2,499,686	\$0	\$24,339,686			
		E	stimated Project Cost (YOE\$)	\$21,840,000	\$2,499,686	\$0	\$24,339,686			

LEAD	AGENCY	TriMe	TriMet							
PROJEC	CT NAME	HCT a	HCT and Project Development Bond Payment (FFY 2024)							
Proje	ect IDs		Projec	ct Description			Project Type			
ODOT KEY	22150	Payme	nt to a high capacity transit (H	CT) and project	development be	ond	Transit			
MTIP ID	71123	adminis	stered by TriMet.							
RTP ID										
Pł	nase	Year	Fund Type	Federal	Minimum	Other	Total Amount			
				Amount	Local Match	Amount				
Other		2024	STBG-URBAN	\$10,800,000	\$1,236,108	\$0	\$12,036,108			
Other		2024	CMAQ - URBAN	\$11,000,000	\$1,258,999	\$0	\$12,258,999			
			FY 21-26 Totals	\$21,800,000	\$2,495,107	\$0	\$24,295,107			
		E	stimated Project Cost (YOE\$)	\$21,800,000	\$2,495,107	\$0	\$24,295,107			



LEAD	AGENCY	TriM	et							
PROJEC	CT NAME	MAX	MAX Red Line Extension & Reliability Improvements							
Proje	ect IDs		Proje	ct Description			Project Type			
ODOT KEY	20849		MAX Red Line from Beavertor		Transit					
MTIP ID	71230		ngle track sections near Gatew gured station plus construct ne			•				
RTP ID	10922	Gatewa	iy.							
Pł	nase	Year	Fund Type	Federal	Minimum	Other	Total Amount			
				Amount	Local Match	Amount				
Purchase rig	ght of way	2021	5309 (50/50)	\$765,435	\$765,435	\$0	\$1,530,870			
Preliminary	engineering	2021	STBG-URBAN	\$4,000,000	\$457,818	\$13,726,182	\$18,184,000			
Constructio	n	2021	Local - Port of Portland	\$0	\$0	\$1,000,000	\$1,000,000			
Constructio	n	2021	5309 (53.27%)	\$99,234,564	\$0	\$86,050,566	\$185,285,130			
			FY 21-26 Totals	\$103,999,999	\$1,223,253	100,776,748	\$206,000,000			
Prior Years' Totals \$0 \$0 \$10,499						\$10,499,072	\$10,499,072			
	Estimated Project Cost (YOE\$) \$103,999,999 \$1,223,253 111,275,820						\$216,499,072			

LEAD /	AGENCY	TriMe	et							
PROJEC		Portla	Portland Milwaukie Light Rail							
Proje	ect IDs		Projec	t Description			Project Type			
ODOT KEY	22187		ing funding for the 7.3 miles o	f double tracke	d light rail align	ment; per	Transit			
MTIP ID	71216	FFGA.								
RTP ID										
Ph	nase	Year	Fund Type	Federal Amount	Minimum Local Match	Other Amount	Total Amount			
Transit		2021	5309 (55.88%)	\$20,464,288	\$16,157,559	\$0	\$36,621,847			
			FY 21-26 Totals	\$20,464,288	\$16,157,559	\$0	\$36,621,847			
Estimated Project Cost (YO				\$20,464,288	\$16,157,559	\$0	\$36,621,847			

LEAD /	AGENCY	TriM	et						
PROJEC	CT NAME	Preve	Preventive Maintenance (2019 HIP Fund Exchange)						
Project IDs			Projec	t Description			Project Type		
ODOT KEY	22329	Metro	2019 HIP fund exchange with T	nance needs	Transit				
MTIP ID	71236		36755) MAX system track main nance Bus facility and MAX stat		, 0	0			
RTP ID	11335	facility	maintenance expenses.	·					
Ph	nase	Year	Fund Type	Federal	Minimum	Other	Total Amount		
				Amount	Local Match	Amount			
Transit		2021	STBG-URBAN	\$3,305,682	\$378,350	\$0	\$3,684,032		
FY 21-26 Totals				\$3,305,682	\$378,350	\$0	\$3,684,032		
		E	stimated Project Cost (YOE\$)	\$3,305,682	\$378,350	\$0	\$3,684,032		



LEAD /	AGENCY	TriMe	et					
PROJEC	CT NAME	Risk R	anking and Data Validation fo	r Grade Crossin	g			
Proje	ect IDs		Projec	t Description			Project Type	
ODOT KEY	22357	0	a risk ranking evaluation tool fo	0	, ,		Transit	
MTIP ID	71238		g upgrading cameras to docum light rail system.	ent risks and ir	icidents at grad	e crossings on		
RTP ID			0 1					
Ph	nase	Year	Fund Type	Federal	Minimum	Other	Total Amount	
				Amount	Local Match	Amount		
Transit		2021	5312 (80%)	\$825,506	\$206,377	\$43,623	\$1,075,506	
FY 21-26 Totals				\$825,506	\$206,377	\$43,623	\$1,075,506	
		Es	stimated Project Cost (YOE\$)	\$825,506	\$206,377	\$43,623	\$1,075,506	
		E	stimated Project Cost (YOE\$)	ş825,506	\$206,377	\$43,623	\$1,075,506	

LEAD /	AGENCY	TriM	et						
PROJEC		TriMe	TriMet Battery Electric Bus Purchases						
Proje	ect IDs		Projec	t Description			Project Type		
ODOT KEY TBD#1 Purchase five 40 ft expanded-range battery electric replacement vehicles for fix							Transit		
MTIP ID	71240		us service with transition to ba I route bus service within the T						
RTP ID									
Ph	iase	Year	Fund Type	Federal Amount	Minimum Local Match	Other Amount	Total Amount		
Transit		2022	CMAQ - URBAN	\$4,946,372	\$566,134	\$354,854	\$5,867,360		
			FY 21-26 Totals	\$4,946,372	\$566,134	\$354,854	\$5,867,360		
		E	stimated Project Cost (YOE\$)	\$4,946,372	\$566,134	\$354,854	\$5,867,360		



LEAD	AGENCY	TriMe	et						
PROJEC	CT NAME	TriMet Bus and Rail Preventive Maintenance (2021)							
Proje	ect IDs		Projec	t Description			Project Type		
ODOT KEY	20823	Capital	Maintenance For Bus And Rai				Transit		
MTIP ID	70910	-							
RTP ID									
Ph	nase	Year	Fund Type	Federal	Minimum	Other	Total Amount		
				Amount	Local Match	Amount			
Transit		2021	5307 (FF91 - 80/20)	\$41,348,348	\$10,337,087	\$0	\$51,685,435		
FY 21-26 Totals				\$41,348,348	\$10,337,087	\$0	\$51,685,435		
		E	stimated Project Cost (YOE\$)	\$41,348,348	\$10,337,087	\$0	\$51,685,435		

LEAD /	AGENCY	TriM	et							
PROJEC	PROJECT NAME		TriMet Bus and Rail Preventive Maintenance (2021)							
Proje	ect IDs		Projec	t Description			Project Type			
ODOT KEY 20829 Capital Maintenance For Bus And Rail							Transit			
MTIP ID	70916									
RTP ID										
Ph	lase	Year	Fund Type	Federal Amount	Minimum Local Match	Other Amount	Total Amount			
Transit		2021	5337	\$25,333,200	\$6,333,300	\$0	\$31,666,500			
			FY 21-26 Totals	\$25,333,200	\$6,333,300	\$0	\$31,666,500			
Estimated Project Cost (YOE\$)				\$25,333,200	\$6,333,300	\$0	\$31,666,500			



LEAD /	AGENCY	TriMe	et							
PROJEC	CT NAME	TriMe	TriMet Bus and Rail Preventive Maintenance (2022)							
Proje	ect IDs		Projec	ct Description			Project Type			
ODOT KEY	22177	Capital	Maintenance For Bus And Rail				Transit			
MTIP ID	71206	-								
RTP ID		_								
Ph	nase	Year	Fund Type	Federal	Minimum	Other	Total Amount			
				Amount	Local Match	Amount				
Transit		2022	5307 (FF91 - 80/20)	\$42,175,315	\$10,543,829	\$0	\$52,719,144			
			FY 21-26 Totals	\$42,175,315	\$10,543,829	\$0	\$52,719,144			
		E	stimated Project Cost (YOE\$)	\$42,175,315	\$10,543,829	\$0	\$52,719,144			

LEAD /	AGENCY	TriM	et							
PROJEC		TriMe	TriMet Bus and Rail Preventive Maintenance (2022)							
Proje	ect IDs		Projec	ct Description			Project Type			
ODOT KEY	DOT KEY 22180 Capital Maintenance For Bus And Rail						Transit			
MTIP ID	71209	-								
RTP ID		_								
Ph	nase	Year	Fund Type	Federal Amount	Minimum Local Match	Other Amount	Total Amount			
Transit		2022	5337	\$25,839,864	\$6,459,966	\$0	\$32,299,830			
		÷	FY 21-26 Totals	\$25,839,864	\$6,459,966	\$0	\$32,299,830			
		E	Estimated Project Cost (YOE\$)	\$25,839,864	\$6,459,966	\$0	\$32,299,830			



LEAD /	AGENCY	TriM	et							
PROJEC	CT NAME	TriMe	TriMet Bus and Rail Preventive Maintenance (2023)							
Proje	ect IDs		Projec	ct Description			Project Type			
ODOT KEY	22178	Capital	Maintenance For Bus And Rail	l			Transit			
MTIP ID	71207	-								
RTP ID										
Ph	lase	Year	Fund Type	Federal	Minimum	Other	Total Amount			
				Amount	Local Match	Amount				
Transit		2023	5307 (FF91 - 80/20)	\$43,018,821	\$10,754,705	\$0	\$53,773,526			
FY 21-26 Totals				\$43,018,821	\$10,754,705	\$0	\$53,773,526			
Estimated Project Cost (YOE\$				\$43,018,821	\$10,754,705	\$0	\$53,773,526			

LEAD /	AGENCY	TriM	et							
PROJEC	T NAME	TriMe	TriMet Bus and Rail Preventive Maintenance (2023)							
Proje	ect IDs		Projec	ct Description			Project Type			
ODOT KEY 22181 Capital Maintenance For Bus And Rail						Transit				
MTIP ID	71210	-								
RTP ID										
Ph	lase	Year	Fund Type	Federal Amount	Minimum Local Match	Other Amount	Total Amount			
Transit		2023	5337	\$26,356,662	\$6,589,166	\$0	\$32,945,828			
			FY 21-26 Totals	\$26,356,662	\$6,589,166	\$0	\$32,945,828			
Estimated Project Cost (YOE\$)				\$26,356,662	\$6,589,166	\$0	\$32,945,828			



LEAD A	AGENCY	TriM	TriMet							
PROJEC	CT NAME	TriMe	TriMet Bus and Rail Preventive Maintenance (2024)							
Proje	ect IDs		Projec	t Description			Project Type			
ODOT KEY	22179	Capital	Maintenance For Bus And Rail				Transit			
MTIP ID	71208									
RTP ID										
Ph	lase	Year	Fund Type	Federal	Minimum	Other	Total Amount			
				Amount	Local Match	Amount				
Transit		2024	5307 (FF91 - 80/20)	\$43,879,198	\$10,969,800	\$0	\$54,848,998			
FY 21-26 Totals				\$43,879,198	\$10,969,800	\$0	\$54,848,998			
		E	stimated Project Cost (YOE\$)	\$43,879,198	\$10,969,800	\$0	\$54,848,998			

LEAD AGENCY		TriMet							
PROJECT NAME		TriMet Bus and Rail Preventive Maintenance (2024)							
ect IDs		Projec	ct Description			Project Type			
ODOT KEY 22182 Capital Maintenance For Bus And Rail						Transit			
71211									
lase	Year	Fund Type	Federal Amount	Minimum Local Match	Other Amount	Total Amount			
	2024	5337	\$26,883,795	\$6,720,949	\$0	\$33,604,744			
		FY 21-26 Totals	\$26,883,795	\$6,720,949	\$0	\$33,604,744			
	F	Estimated Project Cost (YOES)	\$26 883 795	\$6 720 949	ŚŊ	\$33,604,744			
	T NAME ect IDs 22182 71211	T NAME TriMe ect IDs Capital 22182 Capital 71211 Year pase Year 2024	TriMet Bus and Rail Preventive Mai TriMet Bus and Rail Preventive Mai Project 22182 71211 Project Project <th< td=""><td>TriMet Bus and Rail Preventive Maintenance (2024 Project Description 22182 Capital Maintenance For Bus And Rail 71211 Federal Amount asse Year Fund Type 2024 5337 \$26,883,795 FY 21-26 Totals \$26,883,795</td><td>TriMet Bus and Rail Preventive Maintenance (2024) Project Description 22182 Capital Maintenance For Bus And Rail 71211 Federal Minimum Mase Year Fund Type Federal Minimum 2024 5337 \$26,883,795 \$6,720,949 FY 21-26 Totals \$26,883,795 \$6,720,949</td><td>TriMet Bus and Rail Preventive Maintenance (2024) Project Description 22182 Capital Maintenance For Bus And Rail 71211 asse Year Fund Type Federal Amount Minimum Local Match Other Amount 2024 5337 \$26,883,795 \$6,720,949 \$0 FY 21-26 Totals \$26,883,795 \$6,720,949 \$0</td></th<>	TriMet Bus and Rail Preventive Maintenance (2024 Project Description 22182 Capital Maintenance For Bus And Rail 71211 Federal Amount asse Year Fund Type 2024 5337 \$26,883,795 FY 21-26 Totals \$26,883,795	TriMet Bus and Rail Preventive Maintenance (2024) Project Description 22182 Capital Maintenance For Bus And Rail 71211 Federal Minimum Mase Year Fund Type Federal Minimum 2024 5337 \$26,883,795 \$6,720,949 FY 21-26 Totals \$26,883,795 \$6,720,949	TriMet Bus and Rail Preventive Maintenance (2024) Project Description 22182 Capital Maintenance For Bus And Rail 71211 asse Year Fund Type Federal Amount Minimum Local Match Other Amount 2024 5337 \$26,883,795 \$6,720,949 \$0 FY 21-26 Totals \$26,883,795 \$6,720,949 \$0			

LEAD AGENCY		TriM	et							
PROJEC	PROJECT NAME		TriMet Bus Purchase (2021)							
Proje	ect IDs		Projec	t Description			Project Type			
ODOT KEY	20820	Bus Pu	rchase				Transit			
MTIP ID	70907									
RTP ID										
Ph	lase	Year	Fund Type	Federal	Minimum	Other	Total Amount			
				Amount	Local Match	Amount				
Transit		2021	5339 FTA Bus & Bus Facilities	\$3,433,101	\$858,275	\$0	\$4,291,376			
			FY 21-26 Totals	\$3,433,101	\$858,275	\$0	\$4,291,376			
			Estimated Project Cost (YOE\$)	\$3,433,101	\$858,275	\$0	\$4,291,376			



LEAD AGENCY		TriM	et							
PROJEC	PROJECT NAME		TriMet Bus Purchase (2022)							
Proje	ect IDs		Project	Description			Project Type			
ODOT KEY	22174	Bus Pu	rchase				Transit			
MTIP ID	71203									
RTP ID										
Pł	nase	Year	Fund Type	Federal	Minimum	Other	Total Amount			
				Amount	Local Match	Amount				
Transit		2022	5339 FTA Bus & Bus Facilities	\$3,433,101	\$858,275	\$0	\$4,291,376			
FY 21-26 Totals			\$3,433,101	\$858,275	\$0	\$4,291,376				
Estimated Project Cost (YOE\$)				\$3,433,101	\$858,275	\$0	\$4,291,376			

LEAD	LEAD AGENCY PROJECT NAME		et							
PROJEC			TriMet Bus Purchase (2023)							
Proje	Project IDs		Project	t Description			Project Type			
ODOT KEY	22175	Bus Pu	rchase				Transit			
MTIP ID	71204									
RTP ID										
Pł	nase	Year	Fund Type	Federal	Minimum	Other	Total Amount			
				Amount	Local Match	Amount				
Transit		2023	5339 FTA Bus & Bus Facilities	\$3,433,101	\$858,275	\$0	\$4,291,376			
FY 21-26 Totals				\$3,433,101	\$858,275	\$0	\$4,291,376			
		E	Estimated Project Cost (YOE\$)	\$3,433,101	\$858,275	\$0	\$4,291,376			

LEAD A	LEAD AGENCY		et							
PROJEC	PROJECT NAME		TriMet Bus Purchase (2024)							
Proje	ect IDs		Projec	t Description			Project Type			
ODOT KEY	22176	Bus Pu	rchase				Transit			
MTIP ID	71205									
RTP ID										
Ph	lase	Year	Fund Type	Federal	Minimum	Other	Total Amount			
				Amount	Local Match	Amount				
Transit		2024	5339 FTA Bus & Bus Facilities	\$3,433,101	\$858,275	\$0	\$4,291,376			
			FY 21-26 Totals	\$3,433,101	\$858,275	\$0	\$4,291,376			
		E	Estimated Project Cost (YOE\$)	\$3,433,101	\$858,275	\$0	\$4,291,376			



LEAD A	AGENCY	TriMe	et					
PROJEC	T NAME	TriMet Elderly and Disabled Program (2021)						
Proje	ect IDs		Projec	t Description			Project Type	
ODOT KEY	20838	Service	es And Facility Improvements In	Excess Of ADA	Requirements		Transit	
MTIP ID	70925							
RTP ID								
Ph	lase	Year	Fund Type	Federal	Minimum	Other	Total Amount	
				Amount	Local Match	Amount		
Transit		2021	5310 (80/20)	\$1,350,863	\$337,716	\$0	\$1,688,579	
FY 21-26 Totals				\$1,350,863	\$337,716	\$0	\$1,688,579	
		E	Estimated Project Cost (YOE\$)	\$1,350,863	\$337,716	\$0	\$1,688,579	

LEAD	AGENCY	TriMe	et							
PROJEC	CT NAME	TriMe	TriMet Elderly and Disabled Program (2022)							
Proje	ect IDs		Projec	t Description			Project Type			
ODOT KEY	22183	Service	es And Facility Improvements In		Transit					
MTIP ID	71212									
RTP ID										
Pł	nase	Year	Fund Type	Federal Amount	Minimum Local Match	Other Amount	Total Amount			
Transit		2022	5310 (80/20)	\$1,377,880	\$344,470	\$0	\$1,722,350			
FY 21-26 Totals				\$1,377,880	\$344,470	\$0	\$1,722,350			
		E	stimated Project Cost (YOE\$)	\$1,377,880	\$344,470	\$0	\$1,722,350			

LEAD	LEAD AGENCY		et						
PROJEC	CT NAME	TriMe	TriMet Elderly and Disabled Program (2023)						
Proje	ect IDs		Projec	t Description			Project Type		
ODOT KEY	22184	Service	es And Facility Improvements In	Excess Of ADA	Requirements		Transit		
MTIP ID	71213								
RTP ID									
Pł	nase	Year	Fund Type	Federal	Minimum	Other	Total Amount		
				Amount	Local Match	Amount			
Transit		2023	5310 (80/20)	\$1,405,437	\$351,359	\$0	\$1,756,796		
FY 21-26 Totals				\$1,405,437	\$351,359	\$0	\$1,756,796		
		E	Estimated Project Cost (YOE\$)	\$1,405,437	\$351,359	\$0	\$1,756,796		



LEAD A	LEAD AGENCY		et						
PROJEC	T NAME	TriMet Elderly and Disabled Program (2024)							
Proje	ect IDs		Projec	t Description			Project Type		
ODOT KEY	DOT KEY 22185 Services And Facility Improvements In Excess Of ADA Requirements						Transit		
MTIP ID	71214								
RTP ID									
Ph	ase	Year	Fund Type	Federal	Minimum	Other	Total Amount		
				Amount	Local Match	Amount			
Transit		2024	5310 (80/20)	\$1,433,546	\$358,387	\$0	\$1,791,933		
FY 21-26 Totals				\$1,433,546	\$358,387	\$0	\$1,791,933		
Estimated Project Cost (Y				\$1,433,546	\$358,387	\$0	\$1,791,933		

LEAD	AGENCY	TriMe	et							
PROJEC	PROJECT NAME		TriMet Operator Safety & Rider Awareness							
Proje	ect IDs		Projec	t Description			Project Type			
ODOT KEY	22207		elop and disseminate educatior	Transit						
MTIP ID	71215		rt potential risks to riders and operators and install digital displays at key sit centers to share information on safety related topics.							
RTP ID	11016									
Pł	nase	Year	Fund Type	Federal Amount	Minimum Local Match	Other Amount	Total Amount			
Transit		2021	5312 (72.34%)	\$151,052	\$57,756	\$0	\$208,808			
FY 21-26 Totals			\$151,052	\$57,756	\$0	\$208,808				
Estimated Project Cost (YOE\$)				\$151,052	\$57,756	\$0	\$208,808			

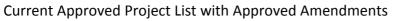
LEAD	AGENCY	TriM	et	TriMet						
PROJEC	CT NAME	TriMe	TriMet Preventive Maintenance (TOD) 2021							
Proje	ect IDs		Projec	t Description			Project Type			
ODOT KEY	21267	The fee	deral fund portion to the annua	d	Transit					
MTIP ID	71047		velopment (TOD) STP and Local funds exchange. The Metro STP supports Met's Preventive Maint 2021 program. 2019-21 RFFA TOD Allocation)							
RTP ID			1.0			,				
Pł	nase	Year	Fund Type	Federal	Minimum	Other	Total Amount			
				Amount	Local Match	Amount				
Other		2021	STBG-URBAN	\$3,393,696	\$388,424	\$0	\$3,782,120			
FY 21-26 Totals				\$3,393,696	\$388,424	\$0	\$3,782,120			
		E	stimated Project Cost (YOE\$)	\$3,393,696	\$388,424	\$0	\$3,782,120			



LEAD /	AGENCY	TriMe	TriMet							
PROJEC	CT NAME	TriMe	TriMet TOD Planning for the MAX Red Line Light Rail							
Proje	ect IDs		Projec	t Description			Project Type			
ODOT KEY	22328		Oriented Development (TOD)				System/corridor			
MTIP ID	MTIP ID 71231 7.8-mile 10-station west extension of the existing MAX R and the east portion of the same Red Line corridor.					rail project	planning			
RTP ID	10855									
Ph	lase	Year	Fund Type	Federal	Minimum	Other	Total Amount			
				Amount	Local Match	Amount				
Planning		2021	TOD Pilot-20005(b)	\$700,000	\$175,000	\$175,000	\$1,050,000			
FY 21-26 Totals				\$700,000	\$175,000	\$175,000	\$1,050,000			
		E	stimated Project Cost (YOE\$)	\$700,000	\$175,000	\$175,000	\$1,050,000			

LEAD AGENCY		Tuala	itin Hills PRD							
PROJEC	PROJECT NAME		Beaverton Creek Trail: Westside Trail - SW Hocken Ave							
Proje	ect IDs		Projec	t Description			Project Type			
ODOT KEY 19357 Construct a 1.5-mile long 12-foot wide regional						-	Trail			
MTIP ID	70689		/boardwalks lighting road right ion and bicycle/pedestrian ame			imental				
RTP ID	10811				-					
Pł	nase	Year	Fund Type	Federal	Minimum	Other	Total Amount			
				Amount	Local Match	Amount				
Preliminary	engineering	2022	STBG-URBAN	\$589,309	\$67,449	\$0	\$656,758			
Constructio	n	2026	STBG-URBAN	\$3,103,903	\$355,256	\$827,115	\$4,286,274			
			FY 21-26 Totals	\$3,693,212	\$422,705	\$827,115	\$4,943,032			
Prior Years' Totals			Prior Years' Totals	\$800,000	\$91,564	\$0	\$891,564			
Estimated Project Cost (YOE\$)				\$4,493,212	\$514,269	\$827,115	\$5,834,596			

LEAD .	AGENCY	Wash	nington County							
PROJE	CT NAME	Aloha	Aloha Access Improvements: OR8 Area Cornelius Pass-SW 160th							
Proj	ect IDs		Projec	t Description			Project Type			
ODOT KEY	22128	Constr	uct sidewalk infills. Add enhanc	ed pedestrian c	rossing on SW	185th Ave	Active			
MTIP ID	71095		d complete design realignment of SW Blanton St/SW 185th Ave intersection Trar th a new traffic signal (2022-24 RFFA award)							
RTP ID	10608			·						
Pł	nase	Year	Fund Type	Federal	Minimum	Other	Total Amount			
				Amount	Local Match	Amount				
Preliminary	engineering	2022	STBG-URBAN	\$1,871,768	\$214,232	\$0	\$2,086,000			
Purchase rig	ght of way	2024	STBG-URBAN	\$323,028	\$36,972	\$0	\$360,000			
Other		2024	STBG-URBAN	\$44,865	\$5,135	\$0	\$50,000			
Constructio	n	2026	STBG-URBAN	\$1,587,898	\$181,742	\$1,522,485	\$3,292,125			
FY 21-26 Totals				\$3,827,559	\$438,081	\$1,522,485	\$5,788,125			
		E	stimated Project Cost (YOE\$)	\$3,827,559	\$438,081	\$1,522,485	\$5,788,125			





LEAD AGENCY		Wash	Washington County							
PROJE	CT NAME	Basalt	Basalt Creek Ext: Grahams Ferry Rd - Boones Ferry Rd.							
Proj	ect IDs		Projec	t Description			Project Type			
ODOT KEY	19358		the new east-west arterial from	es Ferry Road	Roadway and					
MTIP ID	70789	and pro	vide access between I-5 and th	ie Basalt Creek i	ndustrial area.		bridge			
RTP ID	11470									
Pł	nase	Year	Fund Type	Federal	Minimum	Other	Total Amount			
				Amount	Local Match	Amount				
Purchase rig	ght of way	2023	STBG-URBAN	\$2,805,879	\$321,145	\$873,976	\$4,001,000			
Constructio	n	2026	Local (Wash Co)	\$28,173,000	\$0	\$0	\$28,173,000			
			FY 21-26 Totals	\$30,978,879	\$321,145	\$873,976	\$32,174,000			
			Prior Years' Totals	\$2,757,000	\$315,551	\$0	\$3,072,551			
Estimated Project Cost (YOE\$)				\$33,735,879	\$636,696	\$873,976	\$35,246,551			

LEAD AGENCY		Washington County								
PROJECT NAME		Durha	Durham Rd/Upper Boones Ferry Rd. OR99W - I-5							
Project IDs			Project Description							
ODOT KEY	18311	Traffic s	Traffic signal upgrades and communication infrastructure at the intersections of Transportation							
MTIP ID	70647		Durham Rd and Upper Boones Ferry Rd from OR99W to I-5 allowing integrationSystemnto the regional traffic signal management system and providing signal timingManagement							
RTP ID			changes. Operations							
Phase		Year	Fund Type	Federal Amount	Minimum Local Match	Other Amount	Total Amount			
Construction		2021	STP	\$206,938	\$23,685	\$719,377	\$950,000			
			FY 21-26 Totals	\$206,938	\$23,685	\$719,377	\$950,000			
			Prior Years' Totals	\$793,062	\$90,770	\$31,183	\$915,015			
		E	stimated Project Cost (YOE\$)	\$1,000,000	\$114,455	\$750,560	\$1,865,015			

LEAD AGENCY		Washington County							
PROJECT NAME		NW West Union Rd at Neakahnie Ave (Washington County)							
Project IDs			Project Type						
ODOT KEY	21632		Widen West Union at Neakahnie and install a left turn lane to allow throughRoadway and						
MTIP ID	71186		traffic to keep moving and give turning vehicle drivers more time to evaluate turns bridge thereby improving safety at this location.						
RTP ID		-	, , , , , , , , , , , , , , , , , , , ,						
Pł	Phase		Fund Type	Federal	Minimum	Other	Total Amount		
				Amount	Local Match	Amount			
Preliminary	engineering	2021	HSIP (92.22)	\$142,773	\$12,045	\$0	\$154,818		
Purchase right of way		2022	HSIP (92.22)	\$1,455	\$123	\$0	\$1,578		
Construction		2023	HSIP (92.22)	\$854,763	\$72,111	\$0	\$926,874		
			FY 21-26 Totals	\$998,991	\$84,279	\$0	\$1,083,270		
	Estimated Project Cost (YOE\$)				\$84,279	\$0	\$1,083,270		



LEAD AGENCY		Washington County								
PROJECT NAME		US26 at Cornelius Pass Rd: Bike/Ped Xing								
Project IDs			Project Type							
ODOT KEY	22140	On US	On US 26 just east of Cornelius Pass Rd IC complete pre-NEPA project							
MTIP ID	71099	develop US26.	development feasibility study for a future bike/ped bridge grade separation across Transportation JS26.							
RTP ID	11913									
Ph	Phase		Fund Type	Federal	Minimum	Other	Total Amount			
				Amount	Local Match	Amount				
Planning		2022	STBG-URBAN	\$628,110	\$71,890	\$0	\$700,000			
FY 21-26 Totals				\$628,110	\$71,890	\$0	\$700,000			
Estimated Project Cost (YOE\$)				\$628,110	\$71,890	\$0	\$700,000			

LEAD AGENCY		Washington County								
PROJECT NAME		Wash	Washington County Regional ATC Controller Project							
Project IDs			Project Type							
ODOT KEY	22407	Replac	Replace one hundred and sixty-Paree (163) older model 170/2070 traffic signal controllers to the latest Advanced Traffic Controllers (ATC) and include local System software and central signal system upgrades. Management							
MTIP ID	71241									
RTP ID	12074		Operations							
Phase		Year	Fund Type	Federal Amount	Minimum Local Match	Other Amount	Total Amount			
Other		2022	STBG-URBAN	\$1,151,936	\$131,844	\$0	\$1,283,780			
			FY 21-26 Totals	\$1,151,936	\$131,844	\$0	\$1,283,780			
Estimated Project Cost (YOE\$)				\$1,151,936	\$131,844	\$0	\$1,283,780			

LEAD AGENCY		West Linn								
PROJECT NAME		OR43	OR43: Marylhurst Dr - Hidden Springs Rd (West Linn)							
Project IDs			Project Type							
ODOT KEY	20329		Construct a new cycle track and sidewalk along OR-43 from Cedar Oaks to HiddenRoadwSprings Rd. Install a new traffic signal at OR43 and Hidden Springs Rd.bri							
MTIP ID	70882	Springs								
RTP ID	10127									
Pł	Phase		Fund Type	Federal	Minimum	Other	Total Amount			
				Amount	Local Match	Amount				
Purchase right of way		2021	TA - STATE	\$294,696	\$33,729	\$386,354	\$714,779			
Other		2022	CMAQ - URBAN	\$44,865	\$5,135	\$0	\$50,000			
Construction		2022	CMAQ - URBAN	\$2,709,586	\$310,124	\$1,095,511	\$4,115,221			
			FY 21-26 Totals	\$3,049,147	\$348,988	\$1,481,865	\$4,880,000			
	Prior Years' Totals				\$120,275	\$987,075	\$2,158,203			
		E	stimated Project Cost (YOE\$)	\$4,100,000	\$469,263	\$2,468,940	\$7,038,203			